

Automotive Gas Oil (Diesel) Price Watch (SEPTEMBER 2023)

Report Date: October 2023

Data Source: National Bureau of Statistics (NBS)

CONTENT

Methodology —	3
Executive Summary ————————————————————————————————————	4
Average Diesel Prices Across States ————————————————————————————————————	5
Average Diesel Prices Across Zones ————————————————————————————————————	6
12 Months Average Prices ————————————————————————————————————	7
Appendix ————————————————————————————————————	8
Contact ———————————————————————————————————	9

METHODOLOGY

The data collection was conducted in sample outlets spread across 774 local government areas in all the 36 states and the FCT, Abuja. The data was collected from over 10,000 respondents located in the outlets. The estimates were derived from the weights generated from household expenditure on fuel and the actual prices households bought those fuels. This data collection exercise was done by over 700 NBS staff in all the states and the FCT and were closely monitored by quality control officers with sophisticated monitoring guidelines.

The average prices are reported for each state and the FCT, Abuja accordingly.

EXECUTIVE SUMMARY

The average retail price of Automotive Gas Oil (Diesel) paid by consumers increased by 12.77% on a year-on-year basis from a lower cost of N789.90 per litre recorded in the corresponding month of last year to a higher cost of N890.80 per litre in September 2023.


On a month-on-month basis, an increase of 4.27% was recorded from N854.32 in the preceding month of August to an average of N890.80 in September 2023. Looking at the variations in the State prices, the top three State with the highest average price of the product in September 2023 include Kano State (N967.78), Anambra State (N950.95) and Niger State (N950.55). Furthermore, the top three lowest prices were recorded in the following State namely, Bayelsa State (N840.16), Katsina State (N840.55) and Rivers State (N840.82).

The Zonal representation of average price of Automotive Gas Oil (Diesel) shows that South East Zone has the highest price of N918.06 while South South Zone has the lowest price N863.97 when compared with other Zones.

AUTOMOTIVE GAS OIL (DIESEL) PRICE WATCH - SEPTEMBER 2023

Average Diesel Prices Across States





STATES WITH THE HIGHEST AVERAGE PRICES

STATES WITH THE LOWEST AVERAGE PRICES

KANO

←

N967.78

BAYELSA



N840.16

ANAMBRA→

N950.95

KATSINA



N840.55

NIGER

←

N950.55

RIVERS



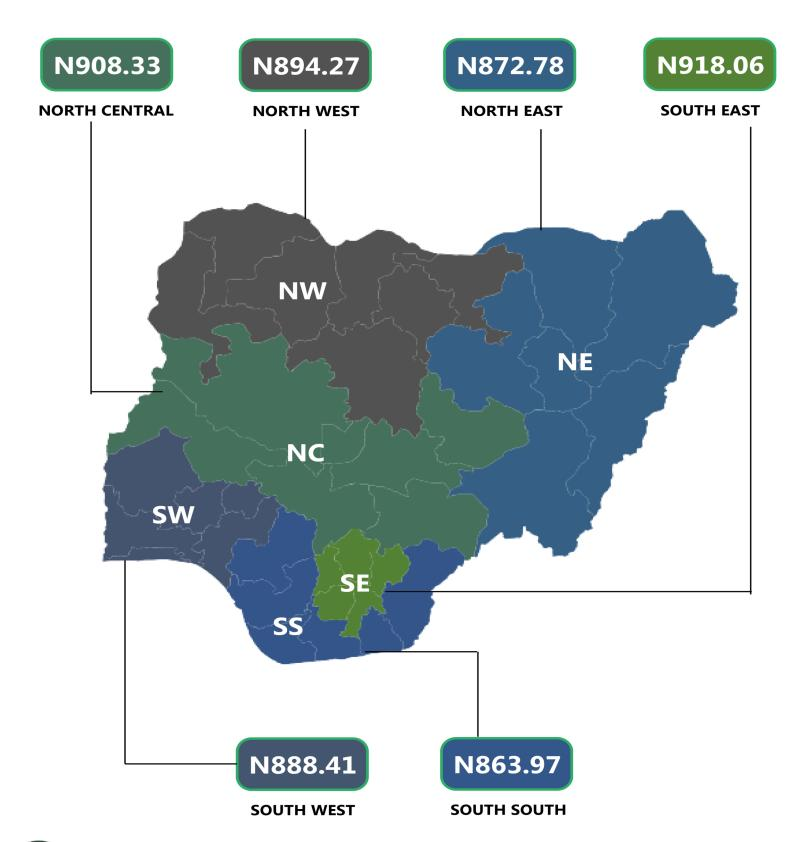
N840.82



AUTOMOTIVE GAS OIL (DIESEL) PRICE WATCH - SEPTEMBER 2023

Average Diesel Prices Across Zones



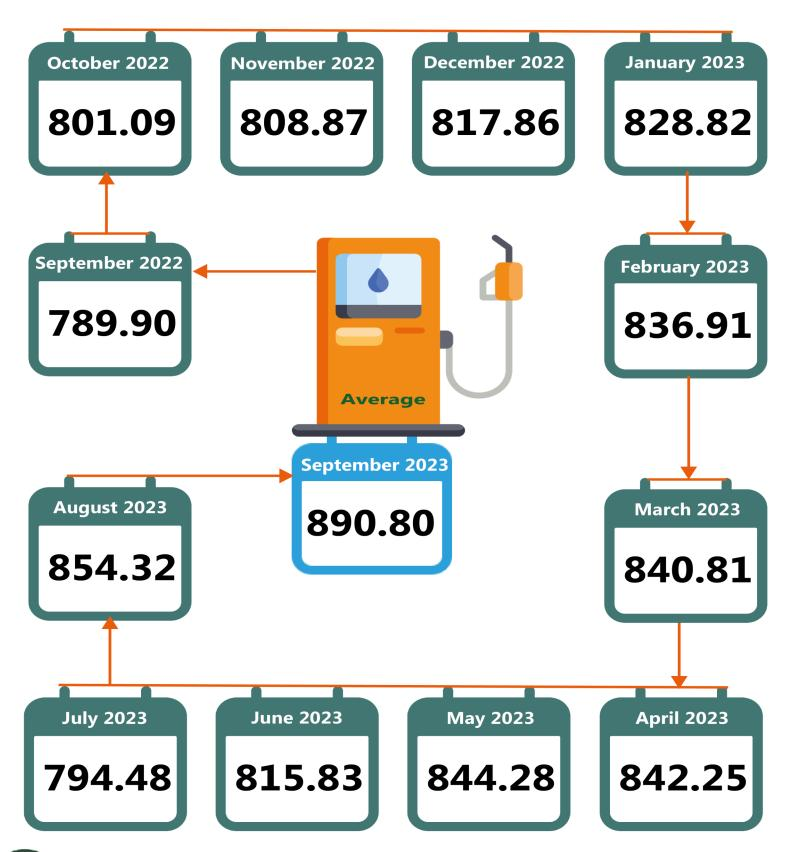




AUTOMOTIVE GAS OIL (DIESEL) PRICE WATCH - SEPTEMBER 2023

12 Months Average Prices





APPENDIX

	Average of Sep-22	Average of Aug-23	Average of Sep-23	MoM YoY		
NORTH CENTRAL	81	1.24	907.86	908.33	0.05	11.97
Abuja	81	6.00	950.22	950.36	0.01	16.47
Benue	75	0.00	900.55	900.42	-0.01	20.06
Kogi	81	4.44	904.29	906.33	0.23	11.28
Kwara	81	7.14	885.00	900.00	1.69	10.14
Nasarawa	80	6.92	875.00	874.96	0.00	8.43
Niger	84	1.67	960.14	950.55	-1.00	12.94
Plateau	83	2.50	879.80	875.66	-0.47	5.18
NORTH EAST	77	3.92	867.04	872.78	0.66	12.77
Adamawa	73	3.33	850.22	850.32	0.01	15.95
Bauchi	83	2.50	800.00	845.61	5.70	1.57
Borno	79	8.50	870.00	870.55	0.06	9.02
Gombe	76	6.67	850.00	870.22	2.38	13.51
Taraba	78	7.50	941.67	916.67	-2.65	16.40
Yobe	72	5.00	890.33	883.33	-0.79	21.84
NORTH WEST	77	7.70	840.16	894.27	6.44	14.99
Jigawa	78	2.00	840.55	930.00	10.64	18.93
Kaduna	78	0.91	775.42	860.75	11.00	10.22
Kano	83	5.00	875.00	967.78	10.60	15.90
Katsina	71	0.00	771.43	840.55	8.96	18.39
Kebbi	78	3.00	858.75	860.72	0.23	9.93
Sokoto	77	5.00	870.00	900.12	3.46	16.14
Zamfara	77	8.00	890.00	900.00	1.12	15.68
SOUTH EAST	80	4.32	862.96	918.06	6.39	14.14
Abia	78	4.58	970.00	885.32	-8.73	12.84
Anambra	79	2.67	800.00	950.95	18.87	19.97
Ebonyi	84	9.00	796.00	922.71	15.92	8.68
Enugu	79	8.33	910.21	940.38	3.31	17.79
Imo	79	7.00	838.57	890.94	6.24	11.79
SOUTH SOUTH	76	2.74	820.02	863.97	5.36	13.27
Akwa Ibom	73	2.78	888.89	891.88	0.34	21.71
Bayelsa	72	6.67	700.00	840.16	20.02	15.62
Cross River	75	9.38	878.57	875.51	-0.35	15.29
Delta	79	7.86	785.00	885.11	12.75	10.94
Edo	77	9.09	845.43	850.35	0.58	9.15
Rivers	78	0.67	822.22	840.82	2.26	7.71
SOUTH WEST	81	0.34	822.78	888.41	7.98	9.63
Ekiti	78	2.00	822.67	861.88	4.77	10.21
Lagos	74	2.14	875.00	866.01	-1.03	16.69
Ogun	82	9.67	818.33	910.83	11.30	9.78
Ondo	85	9.23	801.33	840.99	4.95	-2.12
Osun	83	5.45	800.00	928.33	16.04	11.12
Oyo	81	3.53	819.33	922.42	12.58	13.38
Grand Total	78	9.90	854.32	890.80	4.27	12.77

CONTACT



National Bureau of Statistics

Head Office

No 1, Wole Olanipekun Street, Formerly, Plot 762 Independence Avenue Off Constitution Avenue, CBD, Abuja, F. C. T.

Mr. Ichedi S.J

Information Desk

Head, Communication & Public Relations Department (C&PRD) Phone: +2348037051701 sjichedi@nigerianstat.gov.ng

Moses Mathew

Statistical Information Officer

Phone: +2347069071157 matmoses@nigerianstat.gov.ng

Dr A.A. Ayo

Head Prices Division

Phone: +2348036082904 anthonyayo@nigerianstat.gov.ng



@nbs_nigeria



NBSNigeria



Nbs_nigeria

