

Automotive Gas Oil

(Diesel) Price Watch

(OCTOBER 2023)

Report Date: November 2023

Data Source: National Bureau of Statistics (NBS)

CONTENT

Methodology	3
Executive Summary	4
Average Diesel Prices Across States	5
Average Diesel Prices Across Zones ————————	6
12 Months Average Prices	7
Appendix	8
Contact	9

METHODOLOGY

The data collection was conducted in sample outlets spread across 774 local government areas in all the 36 states and the FCT, Abuja. The data was collected from over 10,000 respondents located in the outlets. The estimates were derived from the weights generated from household expenditure on fuel and the actual prices households bought those fuels. This data collection exercise was done by over 700 NBS staff in all the states and the FCT and were closely monitored by quality control officers with sophisticated monitoring guidelines.

The average prices are reported for each state and the FCT, Abuja accordingly.

EXECUTIVE SUMMARY


The average retail price of Automotive Gas Oil (Diesel) paid by consumers increased by 25.45% on a year-on-year basis from a lower cost of N801.09 per liter recorded in the corresponding month of last year (October, 2022) to a higher cost of N1004.98 per liter in October 2023. On a month-on-month basis, an increase of 12.82% was recorded from N890.80 in the preceding month of September to an average of N1004.98 in October 2023. Looking at the variations in the State prices, the top three State with the highest average price of the product in October 2023 were all in North Central zone of the country, these include Plateau State (N1150.00), Nassaraw State (N1138.00) and Benue State (N1091.67). Furthermore, the least three states with lowest prices were Rivers State (N824.44), Borno State (N827.27) and Kebbi State (N845.00).

The Zonal representation of average price of Automotive Gas Oil (Diesel) shows that North Central Zone recorded the highest price of N1090.69 while North East Zone has the lowest price N947.32, while considering the zonal analysis.

4



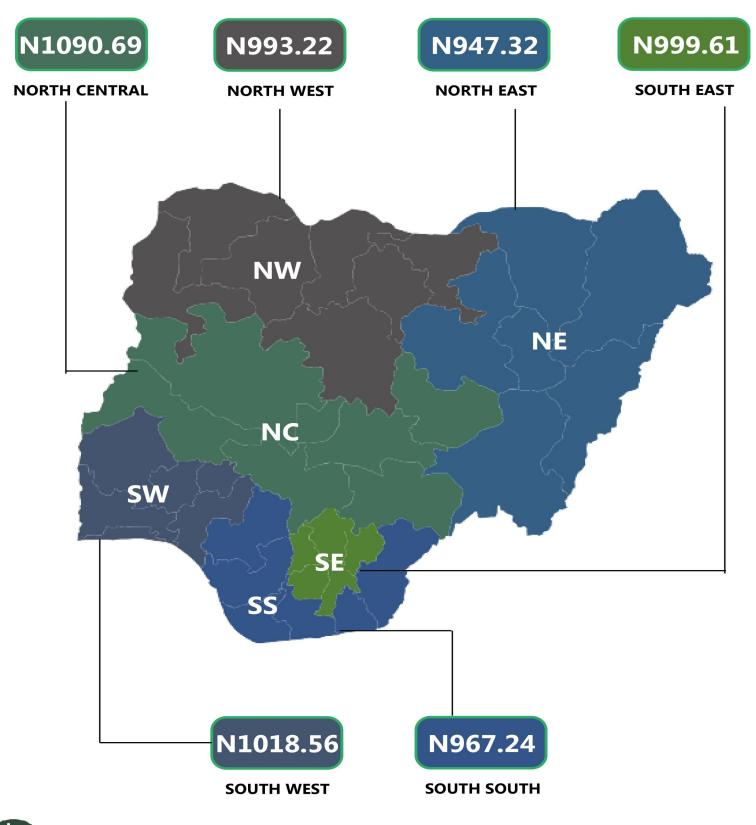
Average Diesel Prices Across States



AUTOMOTIVE GAS OIL (DIESEL) PRICE WATCH - OCTOBER 2023



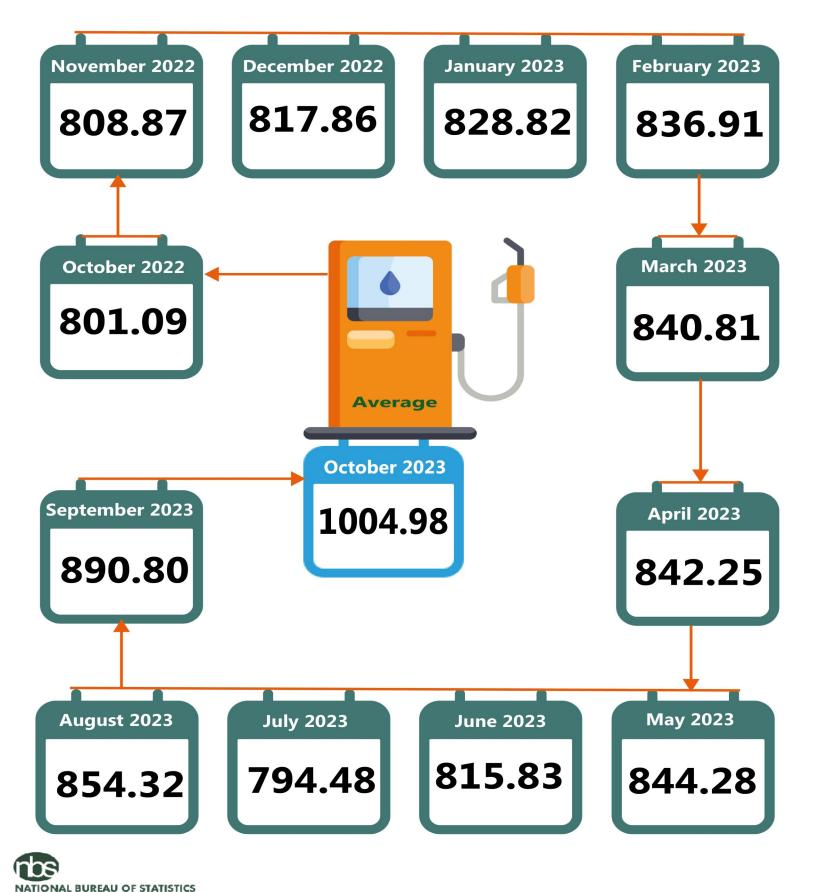
Average Diesel Prices Across Zones



AUTOMOTIVE GAS OIL (DIESEL) PRICE WATCH - OCTOBER 2023



12 Months Average Prices



APPENDIX

	Average Oct 22	Average Sept Oct 23	Average Oct 23	MoM	YoY
NORTH CENTRAL	818.41	908.33	1090.69	20.32	33.41
Abuja	818.00	950.36	1060.00	11.54	29.58
Benue	750.00	900.42	1091.67	21.24	45.56
Kogi	811.11	906.33	1083.33	19.53	33.56
Kwara	831.43	900.00	1083.29	20.37	30.29
Nassarawa	845.38	874.96	1138.00	30.06	34.61
Niger	816.67	950.55	1028.57	8.21	25.95
Plateau	856.25	875.66	1150.00	31.33	34.31
NORTH EAST	794.64	872.78	947.32	8.54	19.21
Adamawa	783.33	850.32	850.00	-0.04	8.51
Bauchi	857.50	845.61	1050.00	24.17	22.45
Borno	775.00	870.55	827.27	-4.97	6.74
Gombe	790.00	870.22	1075.00	23.53	36.08
Taraba	780.00	916.67	940.00	2.55	20.51
Yobe	782.00	883.33	941.67	6.60	20.42
NORTH WEST	795.09	894.27	993.22	11.06	24.92
Jigawa	784.00	930.00	918.17	-1.27	17.11
Kaduna	782.22	860.75	1004.00	16.64	28.35
Kano	838.89	967.78	986.25	1.91	17.57
Katsina	792.73	840.55	1091.64	29.87	37.71
Kebbi	787.78	860.72	845.00	-1.83	7.26
Sokoto	795.00	900.12	1050.00	16.65	32.08
Zamfara	785.00	900.00	1057.50	17.50	34.71
SOUTH EAST	809.31	918.06	999.61	8.88	23.51
Abia	800.00	885.32	947.71	7.05	18.46
Anambra	783.33	950.95	1070.33	12.55	36.64
Ebonyi	858.33	922.71	956.00	3.61	11.38
Enugu	800.00	940.38	1003.00	6.66	25.38
Imo	804.87	890.94	1021.00	14.60	26.85
SOUTH SOUTH	774.96	863.97	967.24	11.95	24.81
Akwa Ibom	748.18	891.88	977.78	9.63	30.69
Bayelsa	780.33	840.16	952.22	13.34	22.03
Cross River	796.15	875.51	1004.00	14.68	26.11
Delta	783.33	885.11	957.50	8.18	22.23
Edo	765.91	850.35	1087.50	27.89	41.99
Rivers	775.82	840.82	824.44	-1.95	6.27
SOUTH WEST	813.65	888.41	1018.56	14.65	25.18
Ekiti	797.00	861.88	960.71	11.47	20.54
Lagos	778.24	866.01	1039.21	20.00	33.53
Ogun	811.33	910.83	1050.00	15.28	29.42
Ondo	828.57	840.99	1010.91	20.20	22.01
Osun	828.00	928.33	1033.64	11.34	24.84
Оуо	838.75	922.42	1016.87	10.24	21.24
AVERAGE	801.09	890.80	1004.98	12.82	25.45

CONTACT



National Bureau of Statistics

Head Office

Plot 762 Independence Avenue, Central Business District, Garki Abuja. Mr. Wakili I.N.D. Information Desk

Head, Communication & Public Relations Department (C&PRD) Phone: +2348059170806 idwakili@nigerianstat.gov.ng Moses Mathew Statistical Information Officer

Phone: +2347069071157 matmoses@nigerianstat.gov.ng Dr A. A. Ayo Head Prices Division

Phone: +2348036082904 anthonyayo@nigerianstat.gov.ng



f

NBSNigeria



Nbs_nigeria

