# **Commodity Price** Indices and **Terms of Trade**

(Q1 2021)

Report Date: June 2021

Data Source: National Bureau of Statistics (NBS)

# CONTENTS

### Commodity Price Indices And Terms Of Trade - Q1 2021

Highlights 1
Term of Trade 1
Commodity Price Index January To March 2021 22
All Commodity Group Import Index 2
All Commodity Group Export Index 77
Terms of Trade by Commodity 12
All Region Group Export Index 13
All Region Group Import Index 19
Terms of Trade by Country (Regions)   21
Merchandise Trade By Top Five Partners and By Major Commodities
Appendix 40
Technical Notes 47
Acknowledgements/Contacts 48

#### **HIGHLIGHTS:**

Between Jan and Mar 2021 (Jan 2018=100):

- The All commodity group import index increased by 0.82% driven mainly by an increase in the prices of Mineral products, Live animals; animal products and Animal and Vegetable fats and oils and other Cleavage products.
- The All commodity group export index rose by 0.31% due to increases in the prices of Live animals; Animal product, Vegetable products as well as Animal and Vegetable fats and oil.
- The All products terms of trade (TOT) index on average decreased by 0.51% as a result of decreases in Boilers, machinery and chemical appliance, Base metals and articles of base metals and Mineral products.
- The All region group export index rose 0.31% due to increases in the prices of exports to all regions.
- The All region group import index decreased by 0.82% due to decreases in prices of imports from America and Oceania.
- The All region Terms of Trade, on average decreased by 0.51% due to unfavourable terms of trade in the regions of Asia and Oceania.
- The top five trading partners for Nigeria in Q12021 were India, Spain, China, the Netherlands and France.
- The major export was crude petroleum and natural gas
- The major imports from these countries were Motor spirits, motor cycles and antibiotics.

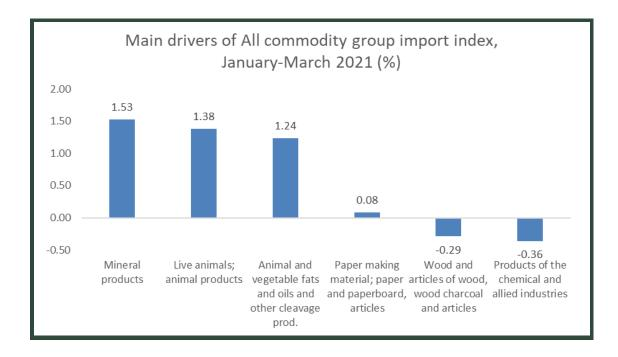
#### **Terms Of Trade**

The terms of trade (TOT) represent the ratio between a country's export prices and its import prices. The ratio is calculated by dividing the price of the exports by the price of the imports, usually in percentage terms. An increase in the terms of trade between two periods (or when TOT is greater than 100%) means that the value of exports is increasing relative to the value of imports, and the country can afford more imports for the same value of exports. For example, an increase in the price of oil between two periods (with oil production remaining the same) is likely to increase or improve the terms of trade for Nigeria and vice versa. The TOT is recorded as an index and can be used as an indicator of an economy's health.

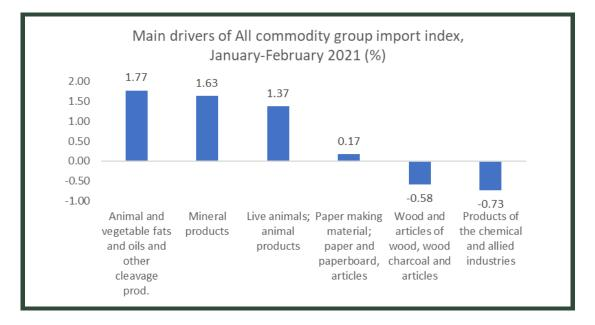
### **COMMODITY PRICE INDEX JANUARY TO MARCH 2021**

#### All commodity group import index (Table 1)

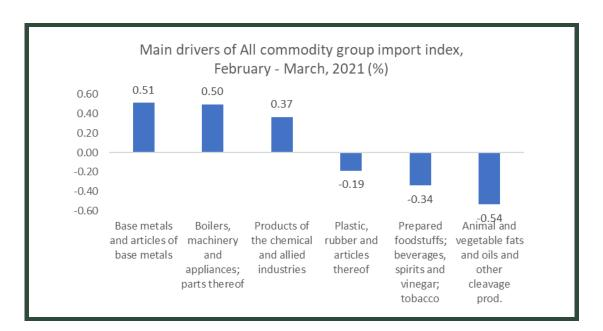
The All commodity group import index increased by 0.82% between January and March, 2021. This was driven mainly by an increase in the prices of Mineral products (1.53%), Live animals; animal products (1.38%) and Animal and Vegetable fats and oils and other Cleavage products (1.24%). However, the index was negatively affected by declines in the prices of products of the chemical and Allies industries (-0.36%) as well as Wood and articles of wood, wood charcoal and articles (-0.29%).



Between January and February 2021, the All commodity group import price index increased by 0.75%. This was driven by increases in the import prices of Animal and Vegetable fats and oils and other Cleavage (1.77%), Mineral Products (1.63%) and Live animals; animal products (1.37%). The increase was, however, offset by decline in the price of Products of the Chemical and Allied industries (-0.73%) and Wood and articles of wood, wood charcoal and articles (-0.58).



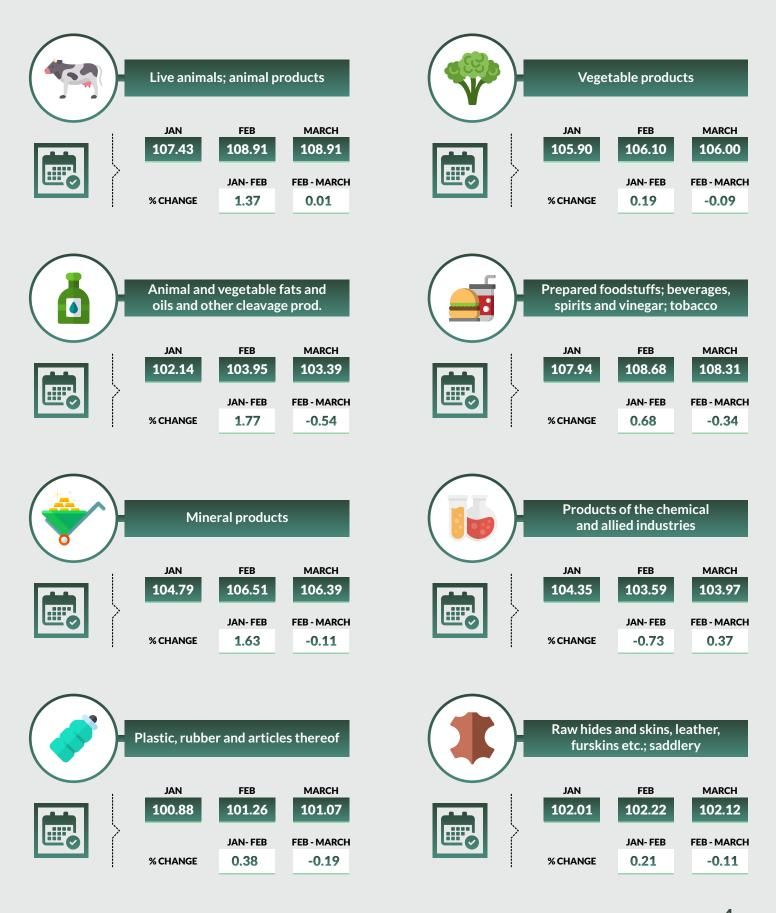
Between February and March, 2021, the All commodity group import index grew by 0.07%, driven by increase in the prices of Base metals and articles of Base metals (0.51%), Boilers, Machinery and Appliances (0.50%) etc. The index was negatively affected by decline in the prices of Animal and vegetable fats and oils and other cleavage (-0.54%), prepared foodstuffs; beverages, spirits and Vinegar (-0.34%) and Plastic rubber and articles thereof (-0.19%).






## COMMODITY PRICE INDICES AND TERM OF TRADE - Q1 2021

Import price indexes and percent changes of Commodity Groups



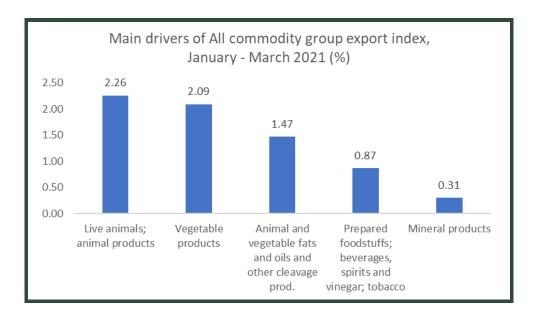
Import Price Indexes and Percent Changes of Commodity Groups



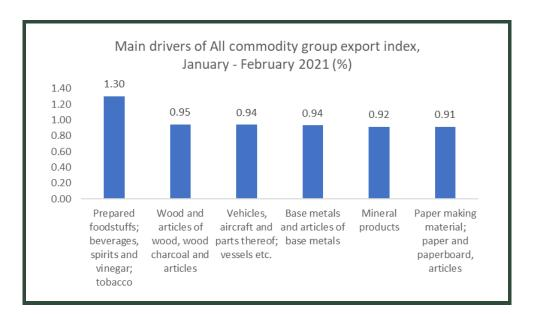
# Import Price Indexes and Percent Changes of Commodity Groups



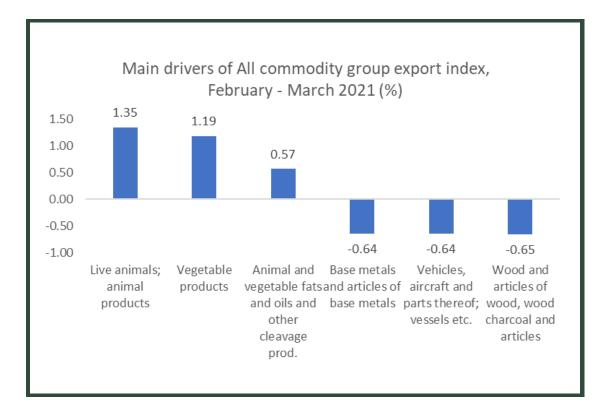
The All commodity group export index rose by 0.31% between January and March, 2021. This was due to increases in the prices of Live animals; Animal product (2.26%), Vegetable products (2.09%) as well as Animal and Vegetable fats and oil (1.47%).



Between January and February, 2021 the All commodity export price index rose by 0.92% as a result of marginal increases in the prices of prepared foodstuffs; beverages, spirits and Vinegar; tobacco (1.30\$%), wood and Articles of wood, wood charcoal and Articles (0.95%), Vehicles, aircraft and parts (0.94%), Base metals and articles (0.94%) etc




Between February and March, 2021, the All commodity group export index decreased marginally by 0.61%. This was driven by decreases in the prices of Wood and articles of wood, wood charcoal and articles (-0.65%), Vehicles, aircraft and parts thereof, (-0.64%), as well as base metals and articles of base metals (-0.64%). The index was driven in the positive direction by increases in the prices of Live animals; animal products (1.35%), Vegetable products (1.19%) and Animal and vegetable fats and oil (0.57%) amongst others.






## **COMMODITY PRICE INDICES AND TERM OF TRADE - Q1 2021**

**Export price indexes and percent changes of all Commodities** 



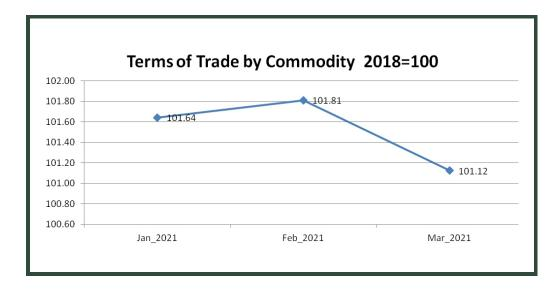
Export price indexes and percent changes of all Commodities



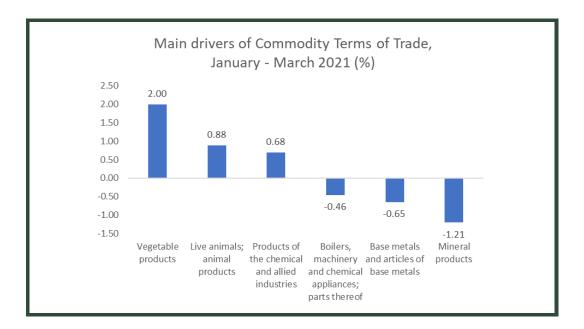
# Export price indexes and percent changes of all Commodities



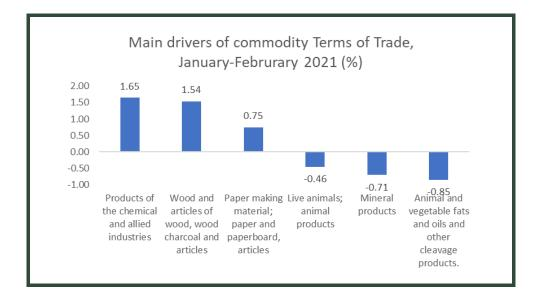
The All commodity Terms of Trade Index for January, February and March 2021 stood at 101.64, 101.81 and 101.12 respectively.



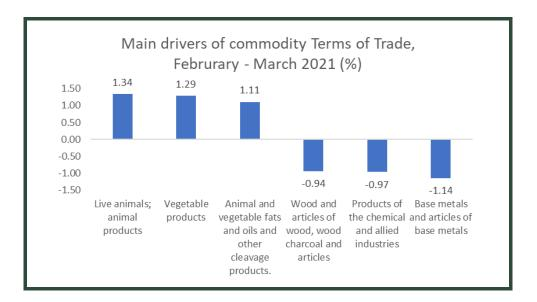
The All commodity group terms of trade increased by 0.17% in February but fell by 0.67% in March resulting in an average decline of 0.51% between January and March 2021. The decline was driven by decreases in the prices of Mineral products (-1.21%), base metals (-0.65%), and Boilers, machinery and chemical appliance (-0.46%) but was offset by increases in the prices of Vegetable products (2.0%), Live animals; animal products (0.88%) and Products of the chemical and allied industries (0.68%) respectively.



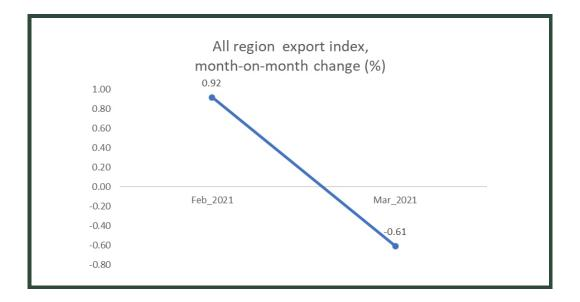
Between January and February 2021, the All commodity terms of trade increased by 0.17%. The products that contributed to the increase were Products of the chemical and allied industries (1.65%), Wood and articles of wood, wood charcoal and articles (1.54%) and, marginally, Paper making material; paper and paperboard, articles (0.75%). It was offset by declines in the prices of Animal and vegetable fats and oils and other cleavage products (-0.85%), Mineral products (-0.71%) and Live animals; animal products (-0.46%).



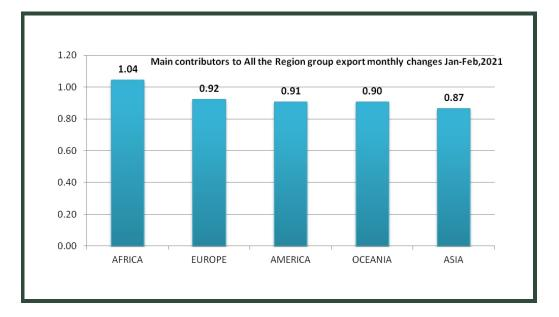
Between February and March, 2021 the All commodity terms of trade decreased by 0.67%. This was as a result of decreases in the prices of Base metals and articles of base metals (-1.14%), Products of the chemical and allied industries (-0.97)%, Wood and articles of wood (-0.94%). This was positively offset by Live animals; animal products (1.34%), Vegetable products (1.29%) and Animal and Vegetable fats and oils and other cleavage products (1.11%).



All Region export index increased by 0.31% between January and March 2021 due to marginal increases in prices of exports to all Regions as follow: Asia (0.33%), Europe (0.31%), Oceania (0.31%), America (0.31%), and Africa (0.26%). The month-on-month changes showed an increase of 0.92% in February and a decrease of 0.61% in March.



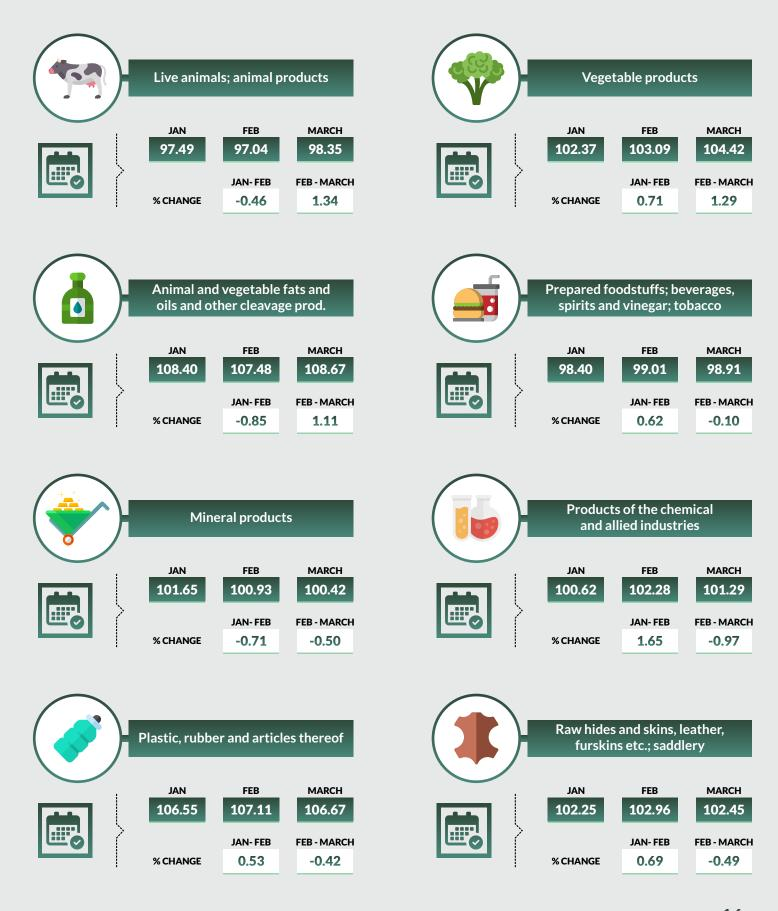
Between January and February 2021, the export index recorded an increase of 0.92% due to marginal increases in prices of exports to all regions: Africa (1.04%), Europe (0.92%), America (0.91%), Oceania (0.90%) and Asia (0.87%).




Between February and March 2021 the monthly change stood at -0.61%, driven by decreases in the prices of exports to all regions: Africa (-0.79%), America (-0.60%), Asia (0-53%), Europe (-0.61%) and Oceania (-0.59%).



## COMMODITY PRICE INDICES AND TERM OF TRADE – Q1 2021 Terms Of Trade by Commodity



### NATIONAL BUREAU OF STATISTICS Terms Of Trade by Commodity



### NATIONAL BUREAU OF STATISTICS Terms Of Trade by Commodity



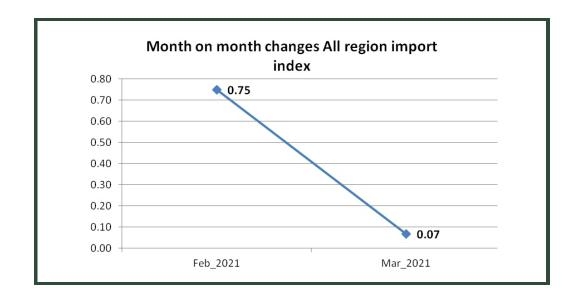


## COMMODITY PRICE INDICES AND TERM OF TRADE – Q1 2021 Export Price Indexes by Region

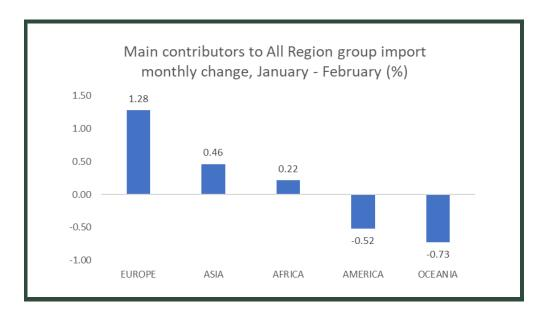
All Region Group Export Index		FEB 107.49 JAN - FEB 0.92	MARCH 106.84 FEB - MARCH -0.61
AFRICA	JAN 97.015 % CHANGE	FEB 98.029 JAN - FEB 1.04	MARCH 97.257 FEB - MARCH -0.79
AMERICA	JAN 102.547 % CHANGE	FEB 103.477 JAN - FEB 0.91	MARCH 102.859 FEB - MARCH -0.60
ASIA	JAN 112.266 % CHANGE	FEB 113.237 JAN - FEB 0.87	MARCH 112.635 FEB - MARCH -0.53
EUROPE	JAN 107.093 % CHANGE	FEB 108.081 JAN - FEB 0.92	MARCH 107.423 FEB - MARCH -0.61
ΟCEANIA	JAN 104.745 % CHANGE	FEB 105.692 JAN - FEB 0.90	MARCH 105.063 FEB - MARCH -0.59

#### All Region Group import index (Table 5)

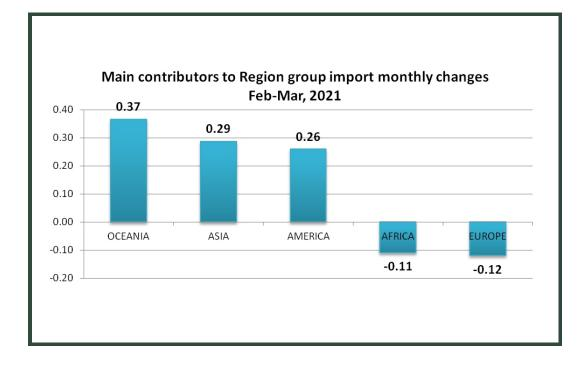
The All Region import index rose 0.82% between January and March 2021 due to marginal increases in prices of imports from some Regions: Europe (1.16%), Asia (0.75%) and Africa 0.11%). However, prices of imports from America and Oceania during the period recorded marginal decreases of 0.26% and 0.36% respectively. The month –on-month changes showed an increase of 0.75% in February and 0.07% in March.



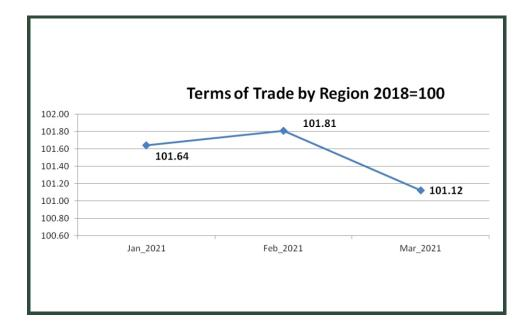
Between January and February 2021 the monthly change of 0.75% was due to increases in import prices from Europe (1.28%), Asia (0.46%) and Africa (0.22%), but was offset by declines in import prices from America (-0.52%) and Oceania (-0.73%).



Between February and March 2021, the All region import index recorded a slight increase of 0.07%, driven by higher prices of imports from Oceania (0.37%), Asia (0.29%) and America(0.26%). It was offset by decline in the prices of imports from Africa (-0.11%), and Europe (-0.12%).



The All Region group terms of trade index stood at 101.64 in January, 101.81 in February and 101.12 in March.



The terms of trade by region rose 0.17% in February but decreased by 0.67% in March. On average, the All region terms of trade decreased by 0.51% between January and March 2021 due to unfavourable terms of trade across all regions.





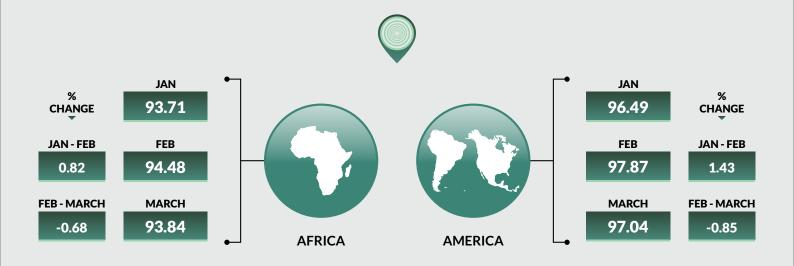
# COMMODITY PRICE INDICES AND TERM OF TRADE – Q1 2021

**Import Price Indexes by Region Percent Changes** 

All Region Group Import Index		FEB 105.58 JAN - FEB 0.75	MARCH 105.65 FEB - MARCH 0.07
AFRICA	JAN 103.53 % CHANGE	FEB 103.8 JAN - FEB 0.22	MARCH 103.6 FEB - MARCH -0.11
AMERICA	JAN 106.27 % CHANGE	FEB 105.7 JAN - FEB -0.52	MARCH 106.0 FEB - MARCH 0.26
ASIA	JAN 102.78 % CHANGE	FEB 103.3 JAN - FEB 0.46	MARCH 103.6 FEB - MARCH 0.29
EUROPE	JAN 105.96 % CHANGE	FEB 107.3 JAN - FEB 1.28	MARCH 107.2 FEB - MARCH -0.12
ΟCEANIA	JAN 108.14 % CHANGE	FEB 107.4 JAN - FEB -0.73	MARCH 107.7 FEB - MARCH 0.37



## COMMODITY PRICE INDICES AND TERM OF TRADE – Q1 2021 Terms of Trade by (REGIONS)





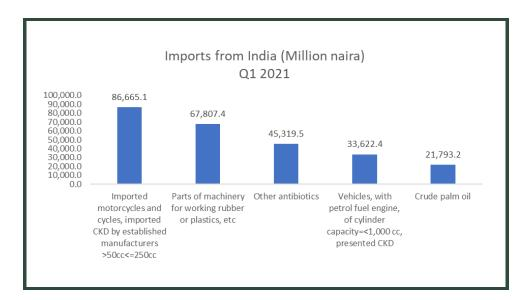


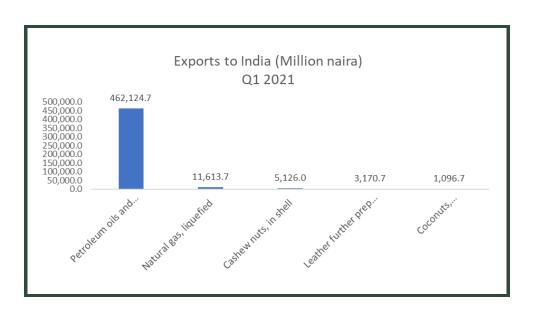
#### Merchandise Trade by Top Five Partners and by Major Commodities (N'million) Q1, 2021

#### INDIA

The total export to India in the period was valued at N488.1 billion or 16.8% of total export. The largest export commodity to India was Petroleum oils and oils obtained from bituminous minerals, crude valued at (N462.12 billion). This was followed by Natural gas liquefied, Cashew nuts in shell, Leather further prepared after tanning and Coconut valued at N11.61billion, N5.13billion, N3.17 billion and N1.10 billion respectively.

Imports from India was valued at N589.11billion, accounting for 8.6% of total import. Import trade during the period was dominated by imported motorcycles and cycles (N86.67 billion), followed by Parts of Machinery for working Rubber (N67.81 billion), Other Antibiotics (N45.32 billion) and others.

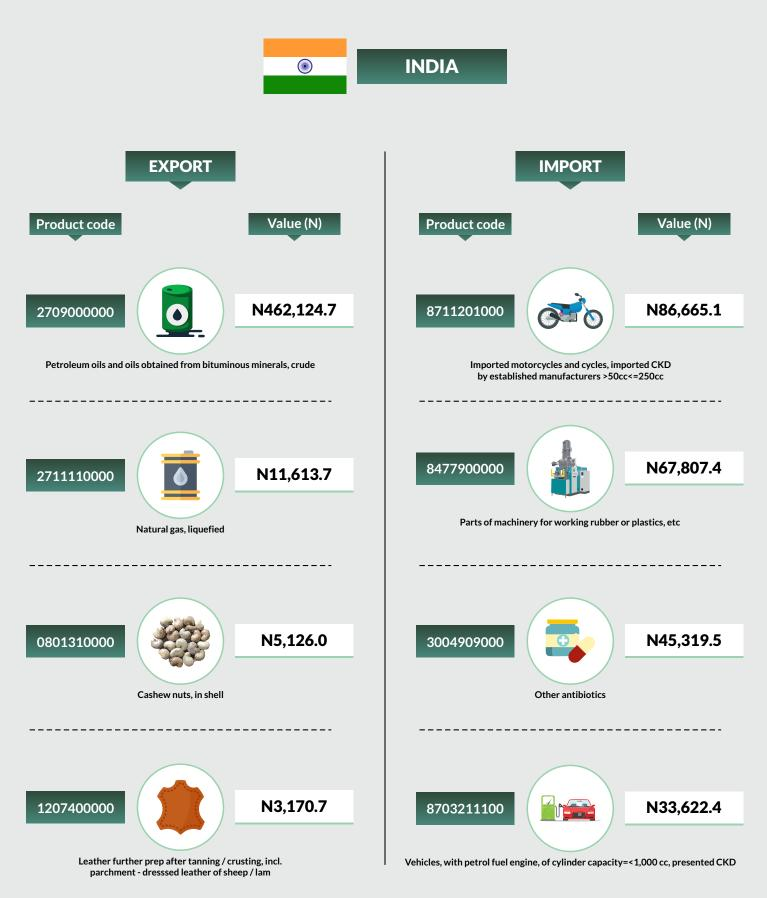


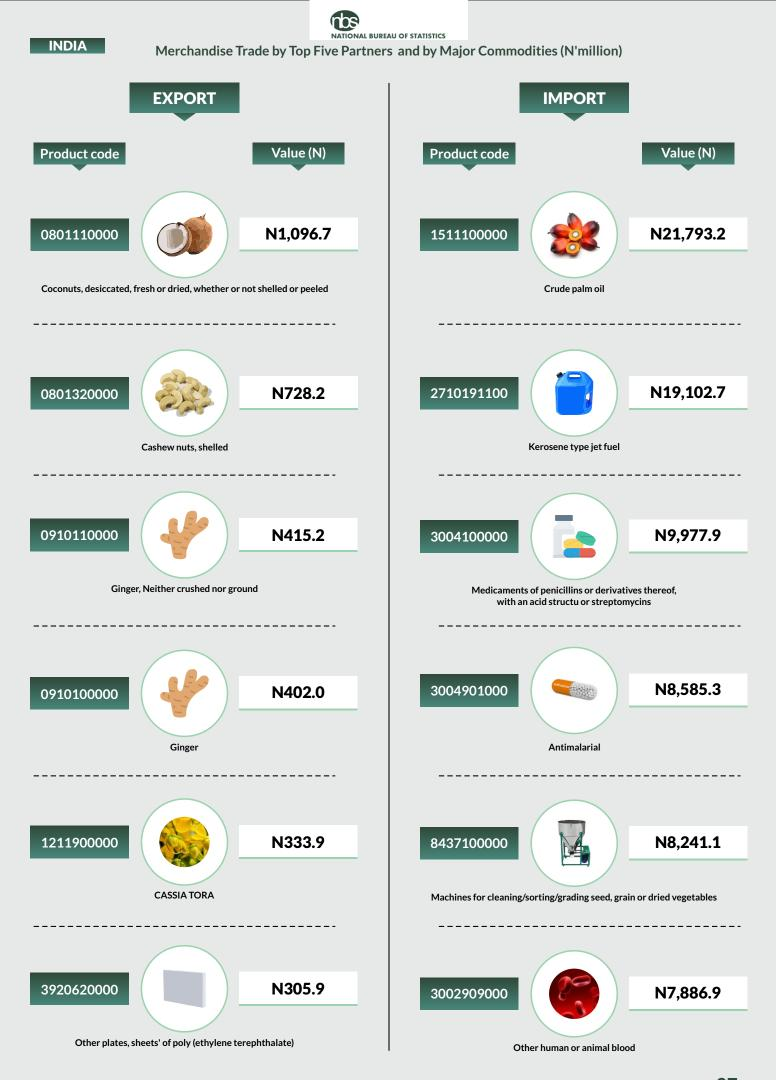




## COMMODITY PRICE INDICES AND TERM OF TRADE - Q1 2021

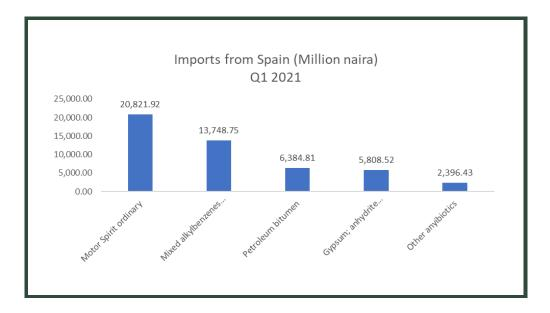
Merchandise Trade by Top Five Partners and by Major Commodities (N'million)

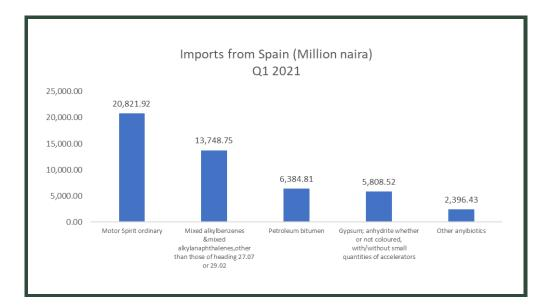




#### **SPAIN**

The value of total exports to Spain stood at N287.2billion or 9.9% of total export. The dominant export product was Petroleum oils and oils obtained from bituminous minerals, crude valued at N213.1billion. This was followed by Natural liquefied gas worth N62.3 billion and Leather further prepared after tanning valued at N8.6 billion. Others are good fermented Cocoa beans and Technical specified Natural Rubber valued at N1.2billion and N0.5 billion respectively. On the other hand, the value of imports from Spain during the quarter stood at N78.9billion. Motor Spirit (ordinary) ranked first in imports, valued at N20.82billion, and was followed by Mixed alkylbenzenes & mixed alkylanaphthalenes, valued at N13.75billion, Petroleum Bitumen (N6.38 billion) and Gypsum; anhydrite worth N5.81billion.

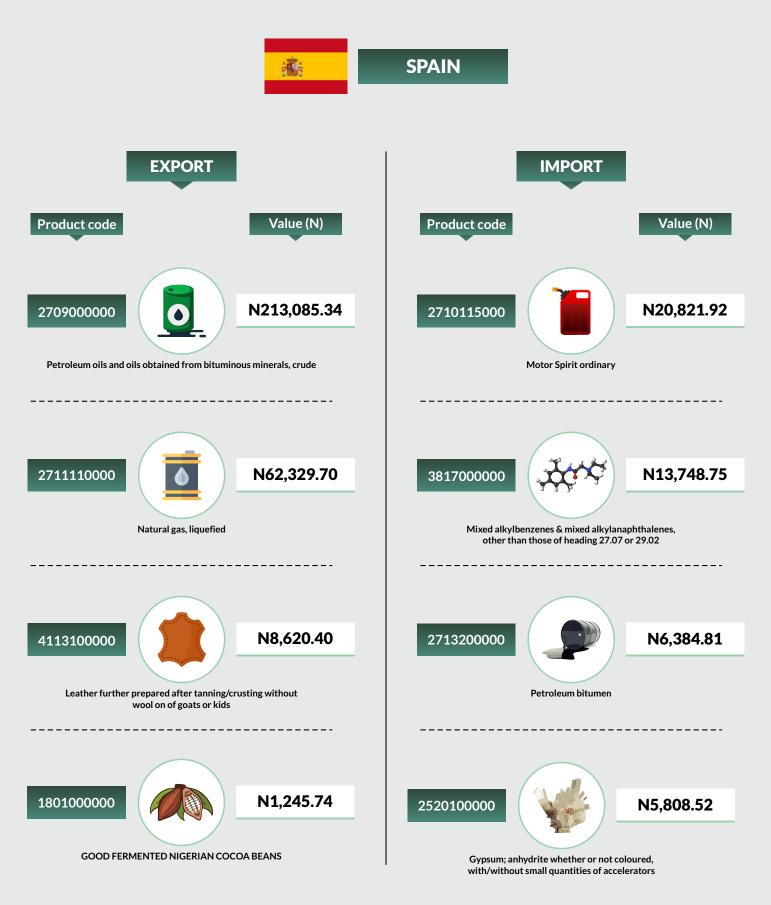






## COMMODITY PRICE INDICES AND TERM OF TRADE - Q1 2021

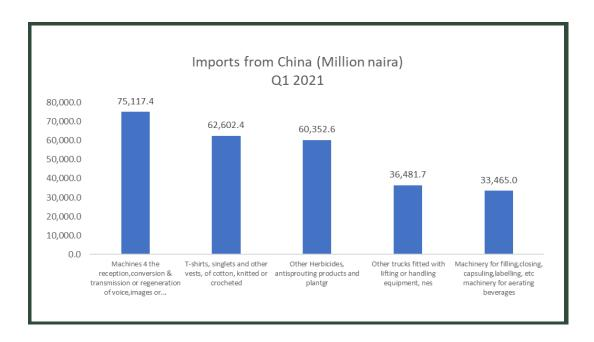
Merchandise Trade by Top Five Partners and by Major Commodities (N'million)

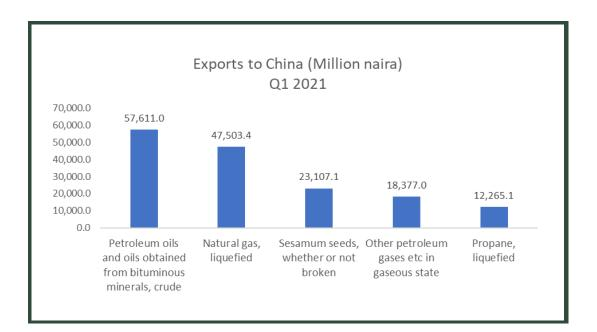




#### **CHINA**

Export to China was valued at N190.1billion or 6.5% of total export in the period. This was largely dominated by exports of Petroleum oils and oils obtained from bituminous minerals, crude (N57.61billion), Natural Gas liquefied (N47.50billion) and Sesamum seeds (N23.11billion). On the other hand, the value of imports from China stood at N2009.94billion representing 29.34% of total imports. The largest import commodity from China was Machines 4 the reception, conversion & transmission (N75.12 billion),T-shirts, Singlet and other Vests of Cotton (N62.60 billion),Other Herbicides (N60.35billion) and others.

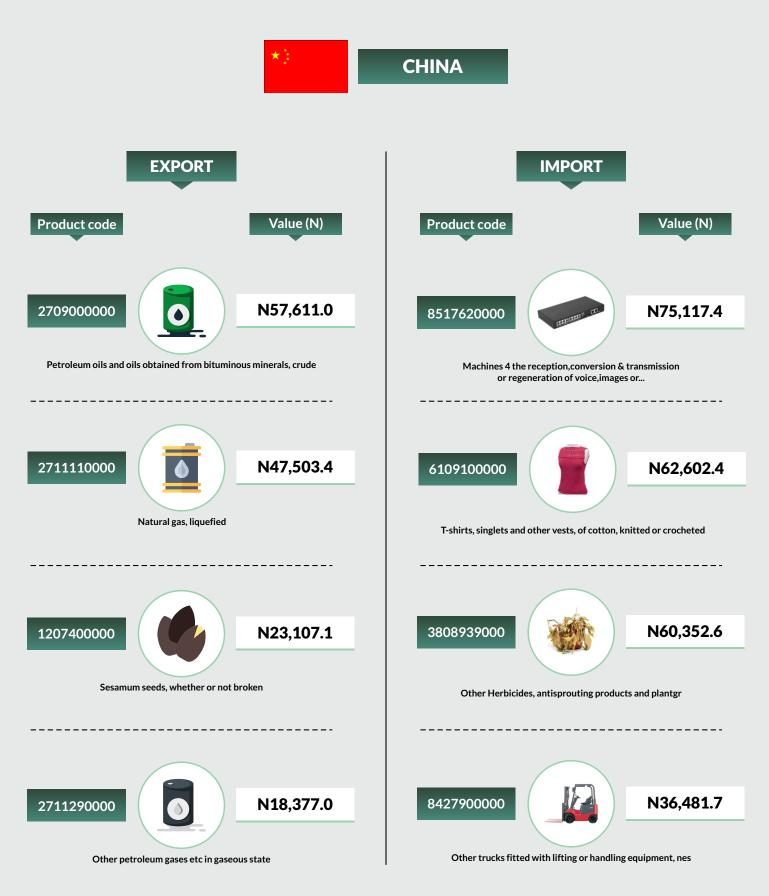


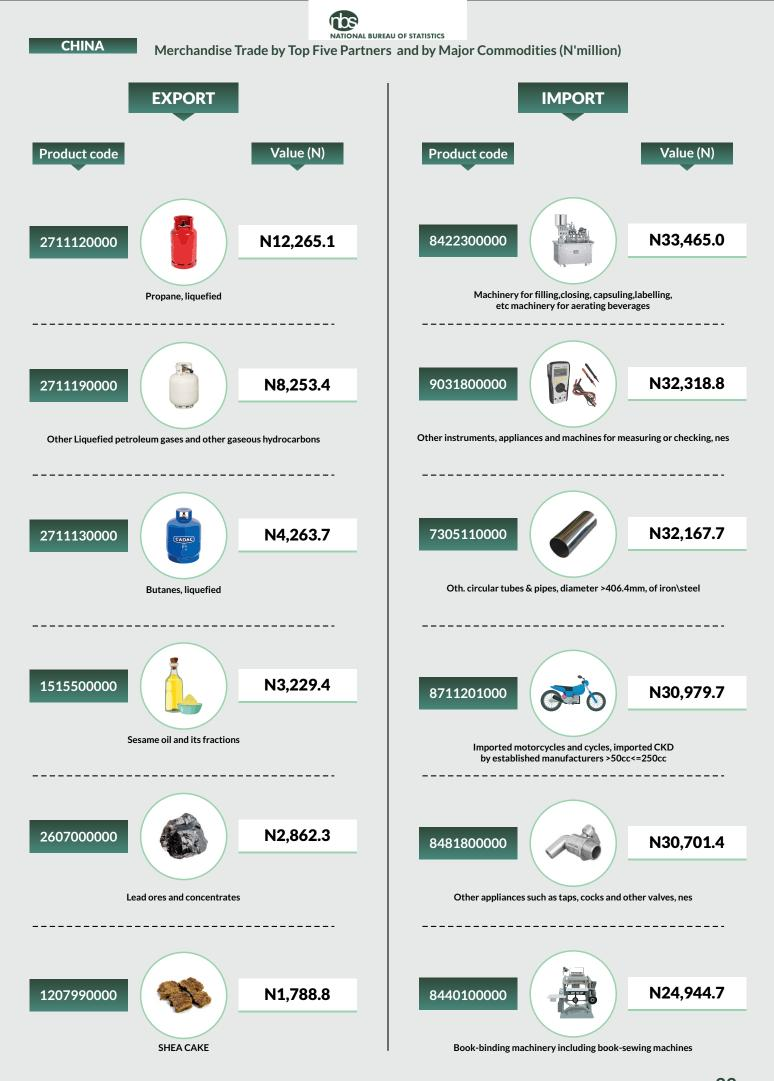




## COMMODITY PRICE INDICES AND TERM OF TRADE - Q1 2021

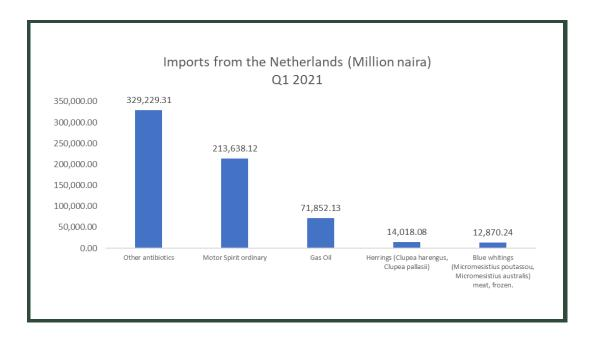
Merchandise Trade by Top Five Partners and by Major Commodities (N'million)

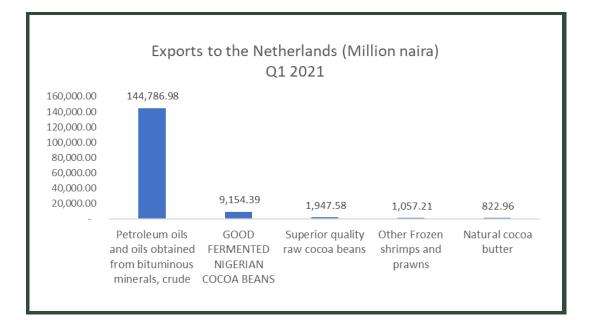




#### THE NETHERLANDS

Nigeria's export to the Netherlands in Q1, 2021 was valued at N160 billion or 5.5% of total export. Major export products were Petroleum oils and oils obtained from bituminous minerals, crude valued at N144.79billion. This was followed by Good Fermented Nigerian Cocoa Beans valued at N9.15billion, Superior quality Cocoa beans (N1.95billion) and other frozen shrimps (N1.06 billion). However, the value of import stood at N726.09, with commodities imported including antibiotics valued at N329.23billion, Motor Spirit ordinary valued at N213.64billion, Gas oil (N71.85billion) and others.

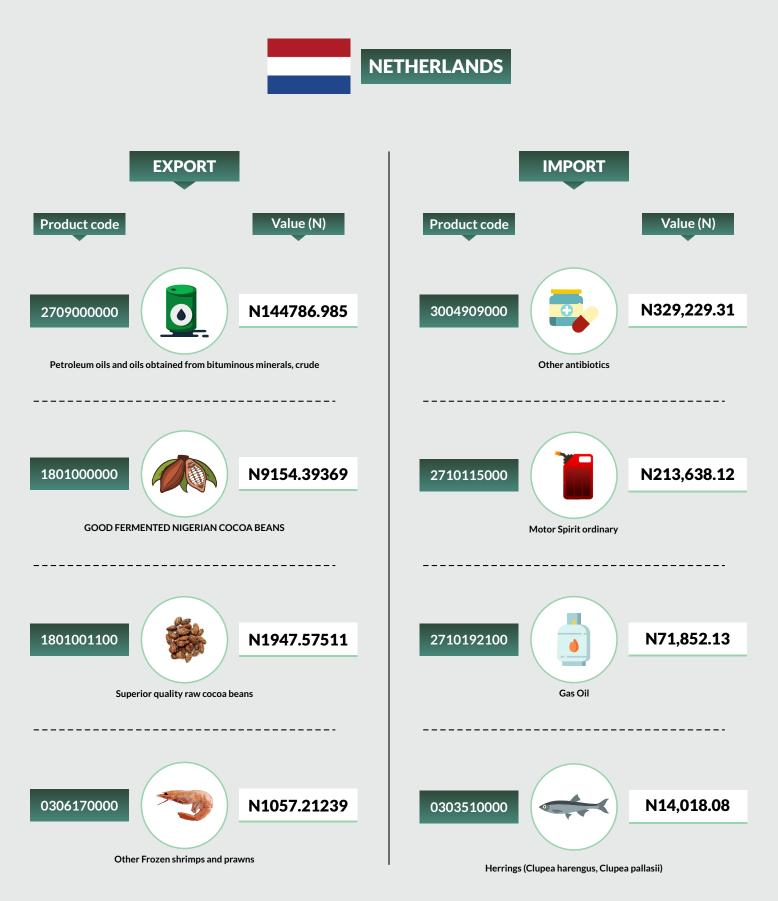


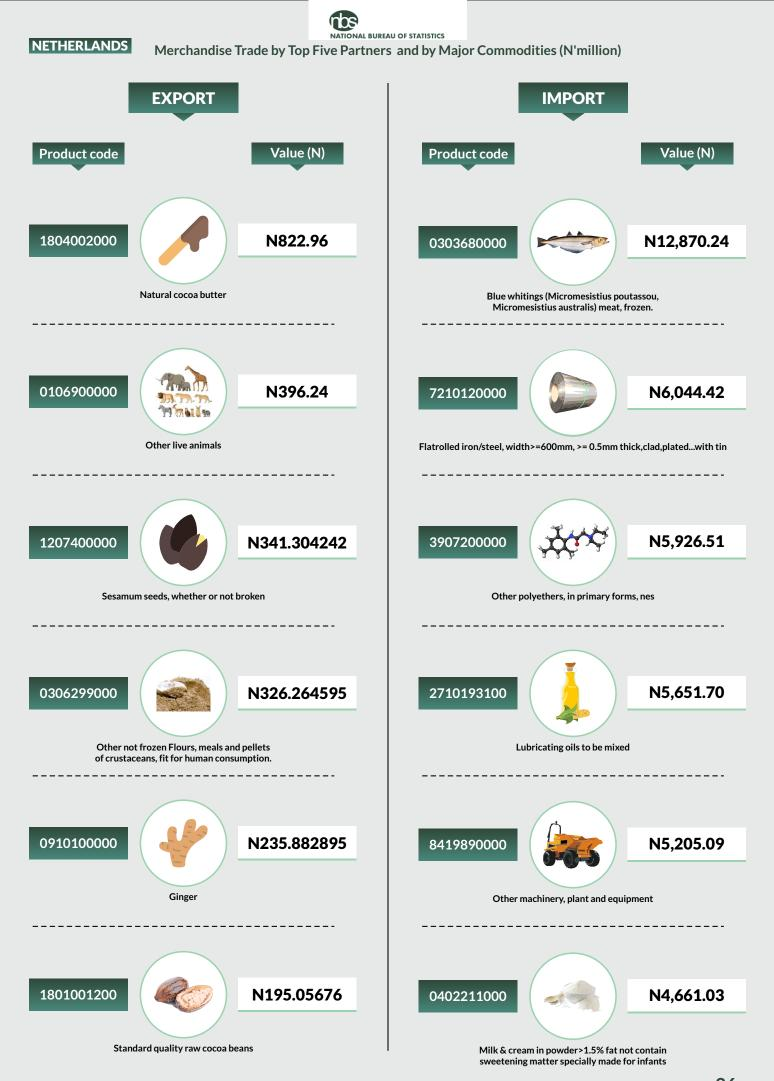




## COMMODITY PRICE INDICES AND TERM OF TRADE - Q1 2021

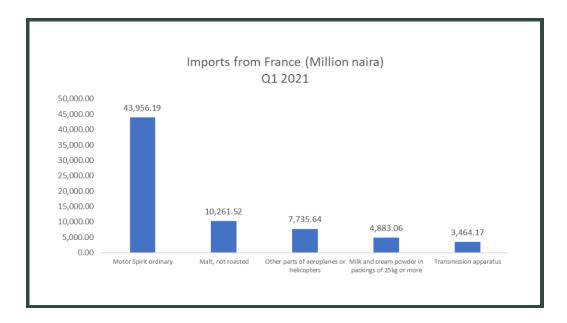
Merchandise Trade by Top Five Partners and by Major Commodities (N'million)

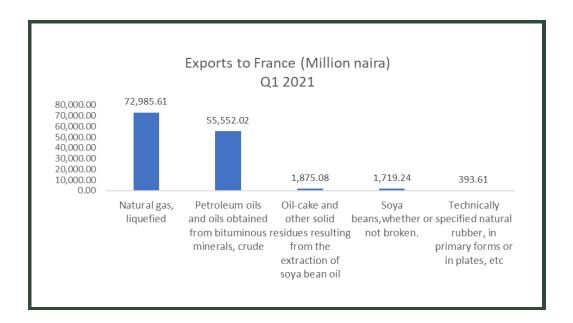




#### FRANCE

In Q1 2021, Nigeria's exports to France was valued at N133.4 billion, accounting for 4.6% of total export. Major commodities exported during the period were Natural gas, liquefied valued at N72.99 billion, Petroleum oils and oils obtained from bituminous minerals, crude (N55.55billion), Oil cake and other solid residues (N1.88 billion) and others. On the imports side, value of imports amounted to N128.41billion, with leading commodities including Motor spirit (N43.96billion), Malt not roasted (N10.26billion), Other parts of Aeroplanes and Helicopters (N7.74 billion). Other products imported were Milk and Cream powder (N4.88billion) and transmission apparatus (N3.46 billion).

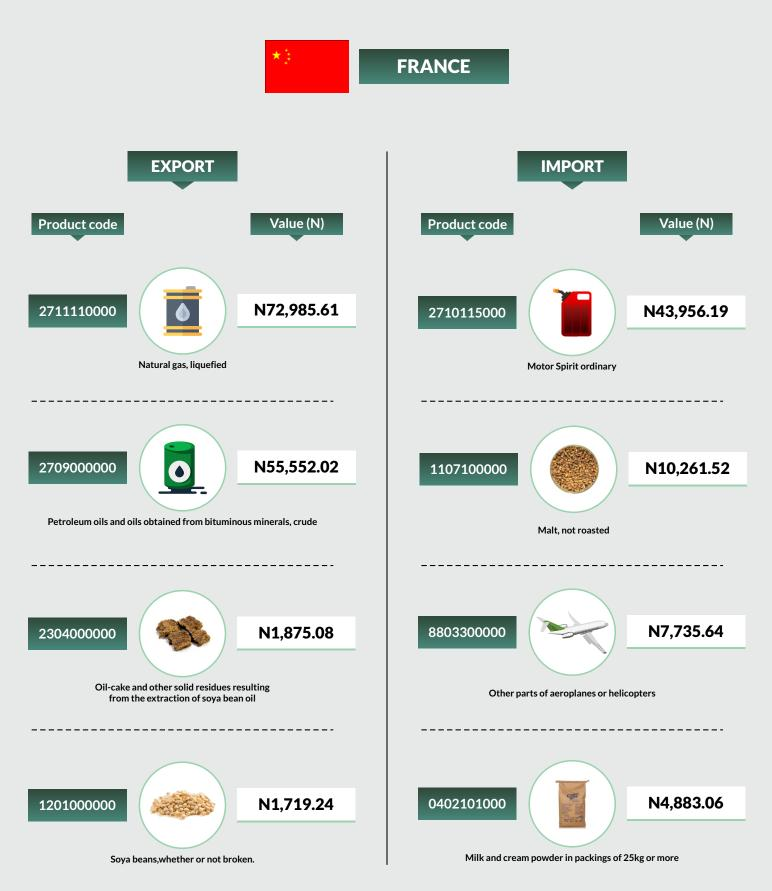






## COMMODITY PRICE INDICES AND TERM OF TRADE - Q1 2021

Merchandise Trade by Top Five Partners and by Major Commodities (N'million)





# Table 1 Import price indexes and percent changes of Commodity Groups:Jan-Mar 2021, [2018 Jan=100]

		Index		Percentage change (monthly)		
	JAN_2018	Jan_2021	Feb_2021	Mar_2021	1 0004	E 1 0001
				-	Jan_2021 to	Feb_2021 to
Description					Feb_2021	Mar_2021
Live animals; animal products	100	107.43	108.91	108.91	1.37	0.01
Vegetable products	100	105.90	106.10	106.00	0.19	-0.09
Animal and vegetable fats and oils and other cleavage prod.	100	102.14	103.95	103.39	1.77	-0.54
Prepared foodstuffs; beverages, spirits and vinegar; tobacco	100	107.94	108.68	108.31	0.68	-0.34
Mineral products	100	104.79	106.51	106.39	1.63	-0.11
Products of the chemical and allied industries	100	104.35	103.59	103.97	-0.73	0.37
Plastic, rubber and articles thereof	100	100.88	101.26	101.07	0.38	-0.19
Raw hides and skins, leather, furskins etc.; saddlery	100	102.01	102.22	102.12	0.21	-0.11
Wood and articles of wood, wood charcoal and articles	100	107.82	107.19	107.50	-0.58	0.29
Paper making material; paper and paperboard, articles	100	106.61	106.79	106.70	0.17	-0.08
Textiles and textile articles	100	104.07	104.29	104.18	0.21	-0.10
Footwear, headgear, umbrellas, sunshades, whips etc.	100	114.05	114.30	114.18	0.22	-0.11
Articles of stone, plaster, cement, asbestos, mica, ceramic	100	102.22	102.47	102.35	0.25	-0.12
Base metals and articles of base metals	100	105.14	105.61	106.14	0.44	0.51
Boilers, machinery and appliances; parts thereof	100	104.69	105.04	105.56	0.33	0.50
Vehicles, aircraft and parts thereof; vessels etc.	100	104.60	104.86	104.73	0.25	-0.12
Miscellaneous manufactured articles	100	105.42	105.63	105.53	0.20	-0.10
All commodity Group Import Price Index	100	104.79	105.58	105.65	0.75	0.07

#### Table 2 Export price indexes and percent changes of all Commodities: Jan-Mar 2021, [2018 Jan=100]

		Ind	ex		Percer	tage change (monthly)
Description	JAN_2018	Jan_2021	Feb_2021	Mar_2021		
					Jan_2021	Feb_2021
					to	to
					Feb_2021	Mar_2021
Live animals; animal products	100	104.74	105.69	107.11	0.91	1.35
Vegetable products	100	108.41	109.39	110.69	0.90	1.19
Animal and vegetable fats and oils and other cleavage prod.	100	110.72	111.73	112.36	0.91	0.57
Prepared foodstuffs; beverages, spirits and vinegar; tobacco	100	106.22	107.60	107.13	1.30	-0.43
Mineral products	100	106.52	107.49	106.84	0.92	-0.61
Products of the chemical and allied industries	100	104.99	105.95	105.31	0.91	-0.60
Plastic, rubber and articles thereof	100	107.49	108.46	107.81	0.91	-0.60
Raw hides and skins, leather, furskins etc.; saddlery	100	104.30	105.25	104.62	0.91	-0.60
Wood and articles of wood, wood charcoal and articles	100	102.18	103.14	102.47	0.95	-0.65
Paper making material; paper and paperboard, articles	100	98.48	99.38	98.78	0.91	-0.61
Textiles and textile articles	100	101.73	102.64	102.04	0.89	-0.58
Footwear, headgear, umbrellas, sunshades, whips etc.	100	102.25	103.18	102.56	0.91	-0.60
Articles of stone, plaster, cement, asbestos, mica, ceramic	100	105.58	106.54	105.90	0.91	-0.60
Base metals and articles of base metals	100	105.82	106.81	106.12	0.94	-0.64
Boilers, machinery and appliances; parts thereof	100	97.66	98.44	98.01	0.80	-0.44
Vehicles, aircraft and parts thereof; vessels etc.	100	103.70	104.67	104.00	0.94	-0.64
Miscellaneous manufactured articles	100	98.23	99.12	98.54	0.90	-0.59
All commodity Group Export Price Index	100	106.51	107.49	106.84	0.92	-0.61

### Table3 Terms Of Trade by commodity Jan-Mar 2021, [2018 Jan=100]

			Index		Percentage change (monthly)	
			Index		Jan_2021	Feb_2021
					to	to
Commodity Group	JAN_2018	Jan_2021	Feb_2021	Mar_2021	Feb_2021	Mar_2021
Live animals; animal products	100	97.49	97.04	98.35	-0.46	1.34
Vegetable products	100	102.37	103.09	104.42	0.71	1.29
Animal and vegetable fats and oils and other cleavage products.	100	108.40	107.48	108.67	-0.85	1.11
Prepared foodstuffs; beverages, spirits and vinegar; tobacco	100	98.40	99.01	98.91	0.62	-0.10
Mineral products	100	101.65	100.93	100.42	-0.71	-0.50
Products of the chemical and allied industries	100	100.62	102.28	101.29	1.65	-0.97
Plastic, rubber and articles thereof	100	106.55	107.11	106.67	0.53	-0.42
Raw hides and skins, leather, furskins etc.; saddlery	100	102.25	102.96	102.45	0.69	-0.49
Wood and articles of wood, wood charcoal and articles	100	94.77	96.22	95.31	1.54	-0.94
Paper making material; paper and paperboard, articles	100	92.37	93.06	92.57	0.75	-0.53
Textiles and textile articles	100	97.75	98.42	97.95	0.68	-0.47
Footwear, headgear, umbrellas, sunshades, whips etc.	100	89.65	90.27	89.82	0.69	-0.49
Articles of stone, plaster, cement, asbestos, mica, ceramic	100	103.29	103.97	103.47	0.65	-0.47
Base metals and articles of base metals	100	100.64	101.14	99.98	0.49	-1.14
Boilers, machinery and chemical appliances; parts thereof	100	93.28	93.72	92.85	0.47	-0.93
Vehicles, aircraft and parts thereof; vessels etc.	100	99.14	99.82	99.30	0.69	-0.52
Miscellaneous manufactured articles	100	93.18	93.83	93.38	0.70	-0.49
All Products Terms of Trade	100	101.64	101.81	101.12	0.17	-0.67

#### Table 4 Export price indexes by Region, all Regions – Jan-Mar 2021, [2018 Jan=100]

		Index			Percentage chang	e (monthly)
	JAN_2018	Jan_2021	Feb_2021	Mar_2021	Jan_2021	Feb_2021
					to	to
					Feb_2021	Mar_2021
REGION						
AFRICA	100	97.015	98.029	97.257	1.04	-0.79
AMERICA	100	102.547	103.477	102.859	0.91	-0.60
ASIA	100	112.266	113.237	112.635	0.87	-0.53
EUROPE	100	107.093	108.081	107.423	0.92	-0.61
OCEANIA	100	104.745	105.692	105.063	0.90	-0.59
All Region group Exportindex	100	106.51	107.49	106.84	0.92	-0.61

		Inde	K			
	JAN_2018	Jan_2021	Feb_2021	Mar_2021	Perce	entage change (monthly)
					Jan_2021	Feb_2021
					to	to
					Feb_2021	Mar_2021
REGION						
AFRICA	100	103.53	103.8	103.6	0.22	-0.11
AMERICA	100	106.27	105.7	106.0	-0.52	0.26
ASIA	100	102.78	103.3	103.6	0.46	0.29
EUROPE	100	105.96	107.3	107.2	1.28	-0.12
OCEANIA	100	108.14	107.4	107.7	-0.73	0.37
All Region group Import in	<b>dex</b> 100	104.79	105.58	105.65	0.75	0.07

#### Table 5 import price indexes by Region and percent changes: Jan-Mar 2021, [2018 Jan=100]

					Percentage	e change (monthly)
					Jan_2021	Feb_2021
					to	to
CONTINENT	JAN_2018	Jan_2021	Feb_2021	Mar_2021	Feb_2021	Mar_2021
AFRICA	100	93.71	94.48	93.84	0.82	-0.68
AMERICA	100	96.49	97.87	97.04	1.43	-0.85
ASIA	100	109.23	109.67	108.77	0.40	-0.82
EUROPE	100	101.07	100.71	100.21	-0.36	-0.49
OCEANIA	100	96.86	98.45	97.51	1.64	-0.96
All Region Terms of Trade	100	101.64	101.81	101.12	0.17	-0.67

#### Table 6 Terms Of Trade by (REGIONS) Jan-Mar 2021, [2018 Jan=100]

## Table 7 MERCHANDISE TRADE BY TOP FIVE PARTNERSAND BY MAJOR COMMODITIES (N'million) Q1, 2021

	-		INDIA		
EXPORT			IMPORT		IMPORT
Product code	Product description	Value (N)	Product code	Product description	Value (N)
270900000	Petroleum oils and oils obtained from bituminous minerals, crude		8711201000	Imported motorcycles and cycles, imported CKD by established manufacturers >50cc<=250cd	86,665.
2711110000 0801310000	Natural gas, liquefied Cashew nuts, in shell		8477900000 3004909000	Parts of machinery for working rubber or plastics, etc Other antibiotics	67,807.4
4112000000	Leather further prep after tanning/crusting,incl.parchment-dresssed leather of sheep/lam		8703211100	Vehicles, with petrol fuel engine, of cylinder capacity=<1,000 cc, presented CKD	33,622.4
0801110000	Coconuts, desiccated, fresh or dried, whether or not shelled or peeled	1,096.7		Crude palm oil	21,793.2
0801320000	Cashew nuts, shelled	728.2		Kerosene type jet fuel	19,102.7
0910110000	Ginger, Neither crushed nor ground		3004100000	Medicaments of penicillins or derivatives thereof, with an acid structu or streptomycins	9,977.9
0910100000	Ginger		3004901000	Antimalarial	8,585.3
1211900000	CASSIA TORA	333.9	8437100000	Machines for cleaning/sorting/grading seed, grain or dried vegetables	8,241.1
3920620000	Other plates, sheets' of poly (ethylene terephthalate)	305.9	3002909000	Other human or animal blood	7,886.9
	SPAIN	•		•	•
EXPORT			IMPORT		IMPORT
Product code	Product description	Value (N)	Product code	Product description	Value (N)
2709000000	Petroleum oils and oils obtained from bituminous minerals, crude		2710115000	Motor Spirit ordinary	20,821.92
2711110000	Natural gas, liquefied		3817000000	Mixed alkylbenzenes & mixed alkylanaphthalenes, other than those of heading 27.07 or 29.02	13,748.75
4113100000	Leather further prepared after tanning/crusting without wool on of goats or kids	8,620.40		Petroleum bitumen	6,384.81
180100000	GOOD FERMENTED NIGERIAN COCOA BEANS	1,245.74		Gypsum; anhydrite whether or not coloured, with/without small quantities of accelerators	5,808.52
4001220000	Technically specified natural rubber, in primary forms or in plates, etc		3004909000	Other anyibiotics	2,396.43
1803200000	Cocoa paste, wholly or partly defatted	318.52		Mixtures of odoriferous substances Of a kind used in the food or drink industries	2,329.32
7801100000	Refined lead, unwrought		7901110000	Zinc, not alloyed >=99.99% pure	2,130.38
7801990000	Unwrought lead (excl. refined and containing antimony)	148.94	3901100000	Polyethylene having a specific gravity <0.94, in primary forms	1,872.28
0910110000	Ginger, Neither crushed nor ground	111.12	3302909000	Mixtures of odoriferous substances used for other industries	1,704.97
0306110000	Frozen rock lobster and other sea crawfish (Palinurus spp., Panulirus spp., Jasus spp.)	111.03	2836200000	Disodium carbonate	1,622.04
	CHINA				
EXPORT			IMPORT		IMPORT
Product code	Product description	Value (N)	Product code	Product description	Value (N)
2709000000	Petroleum oils and oils obtained from bituminous minerals, crude		8517620000	Machines 4 the reception, conversion & transmission or regeneration of voice, images or	75,117.4
2711110000	Natural gas, liquefied	47,503.4		T-shirts, singlets and other vests, of cotton, knitted or crocheted	62,602.4
1207400000	Sesamum seeds, whether or not broken	23,107.1		Other Herbicides, antisprouting products and plantgr	60,352.6
2711290000	Other petroleum gases etc in gaseous state		8427900000	Other trucks fitted with lifting or handling equipment, nes	36,481.7
2711120000	Propane, liquefied	12,265.1		Machinery for filling,closing, capsuling,labelling, etc machinery for aerating beverages	33,465.0
2711190000	Other Liquefied petroleum gases and other gaseous hydrocarbons	8,253.4	9031800000	Other instruments, appliances and machines for measuring or checking, nes	32,318.8
2711130000	Butanes, liquefied	4,263.7	7305110000	Oth. circular tubes & pipes, diameter >406.4mm, of iron\steel	32,167.7
1515500000	Sesame oil and its fractions	3,229.4	8711201000	Imported motorcycles and cycles, imported CKD by established manufacturers >50cc<=250cd	30,979.7
2607000000	Lead ores and concentrates		0 404 000000		
		2,862.3	8481800000	Other appliances such as taps, cocks and other valves, nes	30,701.4
1207990000	SHEA CAKE	2,862.3	8440100000	Other appliances such as taps, cocks and other valves, nes Book-binding machinery including book-sewing machines	
1207990000					
1207990000					
1207990000			8440100000	Book-binding machinery including book-sewing machines	
			NETHERLANI	Book-binding machinery including book-sewing machines	
EXPORT	SHEA CAKE	1,788.6	NETHERLANI	Book-binding machinery including book-sewing machines	30,701.4 24,944.7
EXPORT Product code	SHEA CAKE	1,788.8	8440100000 NETHERLANI IMPORT Product code	Book-binding machinery including book-sewing machines  S Product description	24,944.7
EXPORT Product code 270900000	SHEA CAKE  Product description  Petroleum oils and oils obtained from bituminous minerals, crude	1,788.8	NETHERLANI IMPORT Product code 3004909000	Book-binding machinery including book-sewing machines  S Product description Other antibiotics	24,944.7
EXPORT Product code 270900000 1801000000	SHEA CAKE	1.788.8 Value (N) 144786.985 9154.393685	8440100000 NETHERLANI IMPORT Product code	Book-binding machinery including book-sewing machines  S  Product description Other antibiotics Motor Spirit ordinary	24,944.7
EXPORT Product code 270900000	SHEA CAKE  Product description Petroleum oils and oils obtained from bituminous minerals, crude GOOD FERMENTED NIGERIAN COCOA BEANS	1.788.8 Value (N) 144786.98 9154.33368 1947.575112	8440100000 NETHERLANI IMPORT Product code 3004909000 2710115000	Book-binding machinery including book-sewing machines  S  Product description Other antibiotics Motor Spirit ordinary Gas Oil	24,944.7
EXPORT Product code 270900000 180100000 1801001100	SHEA CAKE  Product description Petroleum oils and oils obtained from bituminous minerals, crude GOOD FERMENTED NIGERIAN COCOA BEANS Superfor quality raw cocoa beans	1.788.8 Value (N) 144786.98 9154.39368 1947.575112 1057.21238	8440100000 NETHERLANI IMPORT Product code 3004909000 2710115000 2710152100	Book-binding machinery including book-sewing machines  S  Product description Other antibiotics Motor Spirit ordinary	24,944.7
EXPORT Product code 270900000 180100000 1801001100 0306170000	SHEA CAKE  Product description Petroleum oils and oils obtained from bituminous minerals, crude GOOD FERMENTED NIGERIAN COCOA BEANS Superior quality raw cocoa beans Other Frozen shrimps and prawns	1.788.8 Value (N) 144786.98 9154.39368 1947.575112 1057.21238	8440100000 NETHERLANI IMPORT Product code 3004909000 2710115000 27101192100 0303510000 0303680000	Book-binding machinery including book-sewing machines  S  Product description Other antibiotics Motor Spirit ordinary Gas Oil Herrings (Clupea harengus, Clupea pallasii)	24,944,7 Value (N) 329,229,33 213,638,12 71,852,13 14,018,00 12,870,24
EXPORT Product code 270900000 180100100 0306170000 1804002000	SHEA CAKE  Product description Petroleum oils and oils obtained from bituminous minerals, crude GODD FRMENTED NIGERIAN COCOA BEANS Superior quality raw occaa beans Other Frozen shrimps and prawns Natural cocoa butter	1,788.8 Value (N) 144786.98 9154.39368 1947.57511 1057.21238 822.96 396.24	8440100000 NETHERLANI IMPORT Product code 3004909000 2710115000 2710192100 0303510000 0303680000	Book-binding machinery including book-sewing machines  S  Product description Other antibiotics Motor Spirit ordinary Gas Oil Herrings (Clupea harengus, Clupea pallasii) Blue whitings (Micromesistius poutassou, Micromesistius australis) meat, frozen.	24,944.7
EXPORT Product code 270900000 180100000 180100100 0306170000 1804002000 0106900000	SHEA CAKE  Product description  Petroleum oils and oils obtained from bituminous minerals, crude  GOOD FERMENTED NIGERIAN COCOA BEANS  Superior quality raw cocoa beans Other Frozen shrimps and prawns Natural cocoa butter Other live animals	1,788.8 Value (N) 144786.98 9154.39368 1947.57511 1057.21238 822.96 396.24 341.3042425	8440100000 NETHERLANI IMPORT Product code 3004909000 2710115000 2710192100 0303510000 7210120000	Book-binding machinery including book-sewing machines  S  Product description Other antibiotics Motor Spirit ordinary Gas Oil Herrings (Clupea harengus, Clupea pallasii) Blue whitings (Micromesistius poutasou, Micromesistius australis) meat, frozen. Flatrolled iron/steel, width>=600mm, >= 0.5mm thick,clad,plated_with tin	24,944,7 Value (N) 213,638,12 14,018,06 12,870,24 6,044,42 5,926,51
EXPORT Product code 270900000 180100000 180100100 0306170000 1804002000 0106900000 1207400000	SHEA CAKE  Product description  Petroleum oils and oils obtained from bituminous minerals, crude  GOOD FERMENTED NIGERIAN COCOA BEANS  Superior quality raw cocoa beans Other Frozen shrimps and prawns Natural cocoa butter Other live animals Sesamum seeds, whether or not broken	1,788.8	8440100000 NETHERLANI IMPORT Product code 3004909000 2710115000 2710192100 0303510000 0303680000 7210120000 3907200000	Book-binding machinery including book-sewing machines	24,944,7 Value (N) 213,638,12 14,018,06 12,870,24 6,044,42 5,926,51 5,651,70
EXPORT Product code 270900000 180100000 180100100 0306170000 1804002000 0106900000 1207400000 0306299000	SHEA CAKE   Product description  Petroleum oils and oils obtained from bituminous minerals, crude  GOOD FERMENTED NIGERIAN COCOA BEANS  Superior quality raw cocoa beans Other Frozen shrimps and prawns Natural cocoa butter Other live animals Sesamum seeds, whether or not broken Other not frozen Flours, meals and pellets of crustaceans, fit for human consumption.	1,788.8	8440100000  NETHERLANI  MPORT  Product code 3004909000 2710192100 0303510000 0303680000 7210120000 3907200000 2710193100	Book-binding machinery including book-sewing machines	24,944,7 Value (N) 213,638,12 71,852,13 14,018,06 12,870,24 6,044,42 5,926,51 5,651,70 5,205,05
EXPORT Product code 270900000 180100000 180100100 0306170000 1804002000 0106900000 1207400000 0306299000 0910100000	SHEA CAKE   Product description  Petroleum oils and oils obtained from bituminous minerals, crude  GOOD FERMENTED NIGERIAN COCOA BEANS  Superior quality raw cocoa beans Other Frozen shrimps and prawns Natural cocoa butter Other live animals Sesamum seeds, whether or not broken Other not frozen Flours, meals and pellets of crustaceans, fit for human consumption. Ginger	1,788.8	8440100000  NETHERLANI  MPORT  Product code 3004909000 2710192100 0303510000 0303680000 7210120000 3907200000 2710193100 8419890000	Book-binding machinery including book-sewing machines	24,944,7 Value (N) 213,638,12 71,852,13 14,018,06 12,870,24 6,044,42 5,926,51 5,651,70 5,205,05
EXPORT Product code 270900000 180100000 180100100 0306170000 1804002000 0106900000 1207400000 0306299000 0910100000	SHEA CAKE   Product description  Petroleum oils and oils obtained from bituminous minerals, crude  GOOD FERMENTED NIGERIAN COCOA BEANS  Superior quality raw cocoa beans Other Frozen shrimps and prawns Natural cocoa butter Other live animals Sesamum seeds, whether or not broken Other not frozen Flours, meals and pellets of crustaceans, fit for human consumption. Ginger	1,788.8	8440100000  NETHERLANI  MPORT  Product code 3004909000 2710192100 0303510000 0303680000 7210120000 3907200000 2710193100 8419890000	Book-binding machinery including book-sewing machines	24,944.7
EXPORT Product code 270900000 1801001100 0306170000 1804002000 0106900000 1207400000 0306299000 0910100000	SHEA CAKE   Product description  Petroleum oils and oils obtained from bituminous minerals, crude  GOOD FERMENTED NIGERIAN COCOA BEANS  Superior quality raw cocoa beans Other Frozen shrimps and prawns Natural cocoa butter Other live animals Sesamum seeds, whether or not broken Other not frozen Flours, meals and pellets of crustaceans, fit for human consumption. Ginger	1,788.8	8440100000  NETHERLANI IMPORT Product code 3004909000 2710115000 0303510000 0303680000 7210120000 3907200000 2710193100 8419890000 0402211000	Book-binding machinery including book-sewing machines	24,944,7 Value (N) 213,638,12 71,852,13 14,018,06 12,870,24 6,044,42 5,926,51 5,651,70 5,205,05
EXPORT Product code 270900000 180100000 180100100 0306170000 1804002000 0106900000 1207400000 0306299000 0910100000 1801001200	SHEA CAKE   Product description  Petroleum oils and oils obtained from bituminous minerals, crude  GOOD FERMENTED NIGERIAN COCOA BEANS  Superior quality raw cocoa beans Other Frozen shrimps and prawns Natural cocoa butter Other live animals Sesamum seeds, whether or not broken Other not frozen Flours, meals and pellets of crustaceans, fit for human consumption. Ginger	1,788.8	8440100000  NETHERLANI IMPORT Product code 3004909000 2710115000 2710192100 0303510000 0303680000 7210120000 3907200000 2710193100 8419890000 0402211000 FRANCE	Book-binding machinery including book-sewing machines	24,944,7 Value (N) 213,638.12 71,852.13 14,018.06 12,870.24 6,044.42 5,926.51 5,651.77 5,205.05 4,661.03 
EXPORT Product code 270900000 180100000 180100100 0306170000 10590000 120740000 0306299000 0910100000 1801001200 EXPORT	SHEA CAKE  Product description  Petroleum oils and oils obtained from bituminous minerals, crude  GOOD FERMENTED NIGERIAN COCOA BEANS  Superior quality raw cocoa beans Other Frozen shrimps and prawns Natural cocoa butter Other live animals Sesamum seeds, whether or not broken Other not frozen Flours, meals and pellets of crustaceans, fit for human consumption. Ginger Standard quality raw cocoa beans	1,788.8	8440100000  NETHERLANI IMPORT Product code 3004909000 2710115000 2710192100 0303510000 0303680000 7210120000 3907200000 2710193100 8419890000 0402211000 FRANCE IMPORT	Book-binding machinery including book-sewing machines  S  Product description Other antibiotics Motor Spirit ordinary Gas Oil Herrings (Clupea harengus, Clupea pallasii) Blue whitings (Micromesistius poutassou, Micromesistius australis) meat, frozen. Flatrolled iron/steel, width>=600mm, >= 0.5mm thick,clad,plated_with tin Other polyethers, in primary forms, nes Lubricating oils to be mixed Other machinery, plant and equipment Milk & cream in powder>1.5% fat not contain sweetening matter specially made for infants	24,944,7 Value (N) 213,638,12 71,852,13 14,018,06 12,870,24 6,044,42 5,926,51 5,651,77 5,205,05 4,661,03 MPORT
EXPORT  Product code 270900000 180100100 0306170000 1804002000 0106900000 1207400000 0306299000 0910100000 1801001200 EXPORT  Product code	SHEA CAKE	1,788.8	8440100000  NETHERLANI  MPORT  Product code  3004909000  2710192100  0303510000  2710192100  0303680000  7210120000  3907200000  2710193100  8419890000  6402211000  FRANCE  IMPORT  Product code	Book-binding machinery including book-sewing machines	24,944,7 Value (N) 213,638,12 14,018,06 12,870,24 6,044,42 5,926,51 5,651,70 5,205,05 4,661,05 1 IMPORT Value (N)
EXPORT  Product code 270900000 180100100 0306170000 1804002000 0106900000 1207400000 0306299000 0910100000 1801001200 EXPORT  Product code 2711110000	SHEACAKE         Product description         Product description         Petroleum oils and oils obtained from bituminous minerals, crude         GOOD FERMENTED NIGERIAN COCOA BEANS         Superior quality raw cocoa beans         Other Frozen shrimps and prawns         Natural cocoa butter         Other rot frozen Flours, meals and pellets of crustaceans, fit for human consumption.         Ginger         Standard quality raw cocoa beans         Product description         Natural gas, liquefied	1,788.8	8440100000  NETHERLANI  MPORT  Product code 3004909000 2710115000 2710192100 0303510000 0303680000 7210120000 2710193100 8419890000 0402211000 FRANCE IMPORT Product code 2710115000	Book-binding machinery including book-sewing machines	24,944,7
EXPORT  Product code 270900000 1801001100 0306170000 1804002000 0106900000 1207400000 0306299000 0910100000 1801001200 EXPORT  Product code 2711110000 2709000000	SHEACAKE         Product description         Petroleum oils and oils obtained from bituminous minerals, crude         GOOD FERMENTED NIGERIAN COCOA BEANS         Superior quality raw cocoa beans         Other Frozen shrimps and prawns         Natural cocoa butter         Other rote frozen Flours, meals and pellets of crustaceans, fit for human consumption.         Ginger         Standard quality raw cocoa beans         Product description         Natural gas, liquefied         Petroleum oils and oils obtained from bituminous minerals, crude	1,788.8	8440100000  NETHERLANI  MPORT  Product code 3004909000 2710192100 0303510000 0303680000 721012000 3907200000 2710193100 8419890000 0402211000 FRANCE IMPORT Product code 2710115000 1107100000	Book-binding machinery including book-sewing machines	24,944.7
EXPORT  Product code 2707900000 1801001100 0306170000 1804002000 010690000 1207400000 03062799000 0910100000 1801001200 EXPORT Product code 2711110000 270900000 2304000000	SHEACAKE         Product description         Petroleum oils and oils obtained from bituminous minerals, crude         GOOD FERMENTED NIGERIAN COCOA BEANS         Superior quality raw cocob beans         Other Frozen shrimps and prawns         Natural cocoa butter         Other Ive animals         Sesamum seeds, whether or not broken         Other not frozen Flours, meals and pellets of crustaceans, fit for human consumption.         Ginger         Standard quality raw cocoa beans         Product description         Natural gas, liquefied         Petroleum oils and oils obtained from bituminous minerals, crude         Oil-cake and other solid residues resulting from the extraction of soya bean oil	1,788.8 Value (N) 144786.98 9154.37368 1947.57511 1057.21238 822.92 396.24 341.3042422 326.264595 235.882894 195.05672 235.882894 195.05672 235.882894 195.05672 195.05572	8440100000  NETHERLANI  MPORT  Product code 3004909000 2710115000 2710192100 0303680000 721012000 3907200000 2710193100 8419890000 0402211000 FRANCE IMPORT Product code 2710115000 1107100000 8803300000	Book-binding machinery including book-sewing machines	24.944: Value (N) 229,229,3 213,638.1 71,852.1: 14,018.00 12,870.2 6,044.4; 5,926.5: 5,651.7: 5,205.0' 4,661.0: 10,261.5: 10,261.5: 7,735,6'
EXPORT  Product code 270900000 180100000 180100100 0306170000 1804002000 010690000 1207400000 0306299000 0910100000 1801001200 EXPORT  Product code 2711110000 270900000 230400000 120100000	SHEACAKE         Product description         Petroleum oils and oils obtained from bituminous minerals, crude         GOOD FERMENTED NIGERIAN COCOA BEANS         Superior quality raw cocoa beans         Other Frozen shrimps and prawns         Natural cocoa butter         Other Inve animals         Sesamum seeds, whether or not broken         Other not frozen Flours, meals and pellets of crustaceans, fit for human consumption.         Ginger         Standard quality raw cocoa beans         Product description         Natural gas, liquefied         Petroleum oils and oils obtained from bituminous minerals, crude         Oil: cake and other solid residues resulting from the extraction of soya bean oil         Soya beans.whether or not broken.	1,788.8 Value (N) 144786.985 9154.373685 1947.57511 1057.212387 822.96 396.24 341.3042425 326.2645957 235.8828945 195.056767 195.056767 195.056767 195.056767 195.055767 1	8440100000  NETHERLANI  MPORT  Product code 3004909000 2710115000 2710192100 030351000 0303680000 721012000 3907200000 2710193100 8419890000 0402211000 FRANCE IMPORT Product code 2710115000 1107100000 8803300000 0402101000	Book-binding machinery including book-sewing machines	24,944: Value (N) 229,229,3 213,638,1 71,852,1: 14,018,00 12,870,2 6,044,4; 5,926,5: 5,651,7: 5,205,0' 4,661,0: 10,261,5: 7,735,6' 4,883,000 4,883,000 4,883,000 4,883,00
EXPORT  Product code 270900000 180100000 180100100 0306170000 1804002000 010690000 1207400000 0306299000 0910100000 1801001200 EXPORT  Product code 2711110000 270900000 230400000 120100000	SHEACAKE         Product description         Petroleum oils and oils obtained from bituminous minerals, crude         GOOD FERMENTED NIGERIAN COCOA BEANS         Superior quality raw cocoa beans         Other Frozen shrimps and prawns         Natural cocoa butter         Other Inve animals         Sesamum seeds, whether or not broken         Other not frozen Flours, meals and pellets of crustaceans, fit for human consumption.         Ginger         Standard quality raw cocoa beans         Product description         Natural gas, liquefied         Petroleum oils and oils obtained from bituminous minerals, crude         Oil: cake and other solid residues resulting from the extraction of soya bean oil         Soya beans whether or not broken.         Technically specified natural rubber, in primary forms or in plates, etc	1,788.8 Value (N) 144786.983 9154.39368 1947.57511 1057.21238 822.96 396.24 341.3042425 326.2645955 235.8828945 195.05676 195.05576 195.05676 195.05576 195.05576 195.0576	8440100000  NETHERLANI IMPORT Product code 3004909000 2710115000 2710122100 030351000 0303680000 721012000 3907200000 2710123100 8419890000 0402211000 FRANCE IMPORT Product code 2710115000 1107100000 8803300000 040221000	Book-binding machinery including book-sewing machines	24,944: Value (N) 229,229,3 213,638,1 71,852,1 14,0180 12,870,2 6,044,4 5,926,5 5,651,7( 5,205,0' 4,661,0' 10,261,5 7,735,6' 4,883,0 3,464,1' 10,264,5' 10,264,
EXPORT  Product code 270700000 180100100 0306170000 1804002000 010690000 1207400000 0306299000 0910100000 1801001200  EXPORT  Product code 2711110000 270900000 120100000 12000000 120000000 1200000000	SHEACAKE         Product description         Petroleum oils and oils obtained from bituminous minerals, crude         GOOD FERMENTED NIGERIAN COCOA BEANS         Superior quility raw cocoa beans         Other Frozen shrimps and pravns         Natural cocoa butter         Other not frozen Flours, meals and pellets of crustaceans, fit for human consumption.         Ginger         Standard quality raw cocoa beans         Product description         Natural cocoa butter         Other not frozen Flours, meals and pellets of crustaceans, fit for human consumption.         Ginger         Standard quality raw cocoa beans         Product description         Natural gas, liquefied         Petroleum oils and oils obtained from bituminous minerals, crude         Oil-cake and other solid residues resulting from the extraction of soya bean oil         Soya beans,whether or not broken.         Technically specified natural rubber, in primary forms or in plates, etc         Natural cocoa butter	1,788.8 Value (N) 144786.983 9154.393685 1947.57511 1057.21238 822.96 396.24 341.3042425 326.2645955 235.8828945 195.05676 195.0576 195.05676 195.0576 195.05676 195.05676 195.0576 195.05676 195.05676 195.0576 195.	8440100000  NETHERLANI IMPORT Product code 3004909000 22700115000 2270015000 2270015000 2270012000 330580000 0303680000 0303680000 0402211000 0402211000 FRANCE IMPORT Product code 2710115000 1107100000 880330000 0402101000 88525500000 8481800000	Book-binding machinery including book-sewing machines  Product description Other antibiotics Motor Spirit ordinary Gas Oil Herrings (Clupea harengus, Clupea pallasii) Blue whitings (Micromesistius poutassou, Micromesistius australis) meat, frozen. Flatrolled iron/steel, width>=600mm, >= 0.5mm thick.clad.plated_with tin Other polyethers, in primary forms, nes Lubricating oils to be mixed Other machinery, plant and equipment Milk & cream in powder>1.5% fat not contain sweetening matter specially made for infants  Product description Motor Spirit ordinary Malt, not roasted Other parts of aeroplanes or helicopters Milk and cream powder in packings of 25kg or more Transmission apparatus Other appliances such as taps, cocks and other valves, nes	24,944. Value (N) 213,638.1 71,852.1 14,0180 12,870.2 6,044.4 5,926.5 5,651.7 5,205.0 4,661.0 10,261.5 7,735.6 4,883.0 3,464.1 2,547
EXPORT Product code 2707000000 180100000 180100000 1804002000 010690000 010690000 0100740000 0306299000 0910100000 1801001200 EXPORT Product code 2711110000 2709000000 120100000 12000000 120100000 120100000 120100000 120100000 120100000 120100000 120100000 12010000 12010000 12010000 12010000 12010000 12010000 12010000 1200000 1200000 120000 12000000 12000000 12000000 12000000 120000000 1200000000	SHEACAKE         Product description         Petroleum oils and oils obtained from bituminous minerals, crude         GOOD FERMENTED NIGERIAN COCOA BEANS         Superior quility raw cocoa beans         Other Frozen shrimps and pravns         Natural cocoa butter         Other not frozen Flours, meals and pellets of crustaceans, fit for human consumption.         Ginger         Standard quality raw cocoa beans         Product description         Natural gas, liquefied         Product description         Natural gas, liquefied         Petroleum oils and oils obtained from bituminous minerals, crude         Oil-cake and other solid residues resulting from the extraction of soya bean oil         Soya beans,whether or not broken.         Technically specified natural rubber, in primary forms or in plates, etc         Natural cocoa butter         GOOD FERMENTED NIGERIAN COCOA BEANS	1,788.8 Value (N) 144786.983 9154.393687 1947.575112 1057.212381 822.99 396.24 341.3042422 326.2645953 235.8828942 195.0567c 195.057c	8440100000  NETHERLANI IMPORT  Product code 3004909000 271015000 271015000 0303510000 0303680000 0303680000 0303680000 0303680000 0303680000 0402211000 8419890000 0402211000 FRANCE IMPORT  Product code 2710115000 1107100000 8803300000 0402101000 88525500000 8481800000 3302909000	Book-binding machinery including book-sewing machines  Product description Other antibiotics Motor Spirit ordinary Gas Oil Herrings (Clupea harengus, Clupea pallasii) Blue whitings (Micromesistius poutassou, Micromesistius australis) meat, frozen. Flatrolled iron/steel, width>=600mm, >= 0.5mm thick.clad.plated_with tin Other polyethers, in primary forms, nes Lubricating oils to be mixed Other machinery, plant and equipment Milk & cream in powder>1.5% fat not contain sweetening matter specially made for infants  Product description Motor Spirit ordinary Malt, not roasted Other parts of aeroplanes or helicopters Milk and cream powder in packings of 25kg or more Transmission apparatus Other appliances such as taps, cocks and other valves, nes Mixtures of odoriferous substances used for other industries	24,944.7
EXPORT  Product code 270700000 180100100 0306170000 1804002000 010690000 1207400000 0306299000 0910100000 1801001200  EXPORT  Product code 2711110000 270900000 120100000 12000000 120000000 1200000000	SHEACAKE         Product description         Petroleum oils and oils obtained from bituminous minerals, crude         GOOD FERMENTED NIGERIAN COCOA BEANS         Superior quility raw cocoa beans         Other Frozen shrimps and pravns         Natural cocoa butter         Other not frozen Flours, meals and pellets of crustaceans, fit for human consumption.         Ginger         Standard quality raw cocoa beans         Product description         Natural cocoa butter         Other not frozen Flours, meals and pellets of crustaceans, fit for human consumption.         Ginger         Standard quality raw cocoa beans         Product description         Natural gas, liquefied         Petroleum oils and oils obtained from bituminous minerals, crude         Oil-cake and other solid residues resulting from the extraction of soya bean oil         Soya beans,whether or not broken.         Technically specified natural rubber, in primary forms or in plates, etc         Natural cocoa butter	1,788.8 Value (N) 144786.983 9154.393687 1947.575112 1057.212381 822.99 396.24 341.3042422 326.2645953 235.8828942 195.0567c 195.057c	8440100000  NETHERLANI IMPORT  Product code 3004909000 2710112000 2720115000 2720112000 0303510000 0303680000 7210120000 2710120000 2710120000 271012000 271000 271000 2710000 2710000 2710000 2710000 2710000 2710000 2710000 2710000 2710000 2710000 2710000 2710000 2710000 2710000 2700000 270000 2700000 2700000 2700000 2700000 2700000 2700000 2700000 2700000 2700000 2700000 27000000 27000000 2700000000	Book-binding machinery including book-sewing machines  Product description Other antibiotics Motor Spirit ordinary Gas Oil Herrings (Clupea harengus, Clupea pallasii) Blue whitings (Micromesistius poutassou, Micromesistius australis) meat, frozen. Flatrolled iron/steel, width>=600mm, >= 0.5mm thick.clad.plated_with tin Other polyethers, in primary forms, nes Lubricating oils to be mixed Other machinery, plant and equipment Milk & cream in powder>1.5% fat not contain sweetening matter specially made for infants  Product description Motor Spirit ordinary Malt, not roasted Other parts of aeroplanes or helicopters Milk and cream powder in packings of 25kg or more Transmission apparatus Other appliances such as taps, cocks and other valves, nes	24,944,7 Value (N) 213,638,12 14,018,06 12,870,24 6,044,42 5,926,51 5,651,70 5,205,05 4,661,05 1 IMPORT Value (N)

#### **TECHNICAL NOTES**

**Terms of Trade:** The terms of trade for Nigeria are calculated as the value of its exports as percent of the value of its imports. An increase in the terms of trade means that the value of its export is increasing relative to the value of imports. The country can afford to buy more imports with the revenue from its exports. For example an increase in the price of oil increases (improves) the terms of Trade for the oil exporting Countries and lowers it for the other Countries.

**Commodity price:** A commodity price index is a weighted average of selected commodity prices. It is an index that tracks a basket of commodities to measure their performance. Export and Import Price Indices (XMPIs) measure the overall change in the prices of transactions in goods and services between the residents of an economic territory and residents of the rest of the world. A price index assumes a value of 100, in the reference period. The values of the index for other periods of time show the percentage change in prices from the reference period.

**Export price index:** The export price index (EPI) tracks changes in the prices that Nigerian firms receive for the products they export. Increases in the EPI are normally due to either stronger demand abroad or higher production costs in Nigeria. Generally only increases in the EPI due to robust international demand are beneficial to the Nigerian economy as a whole. Export Price Indexes - Products have been classified by the Harmonized Tariff Schedule.

**Import price index:** The import price index (IPI) tracks changes in the prices paid for goods imported to Nigeria. The import price index becomes useful in determining whether a change in import volume has actually sprung from a higher foreign demand or from a real increase in prices for foreign goods. Import Price Indexes - Products have been classified by the Harmonized Tariff Schedule.

**Data sources:** Trade in goods statistics compilation by NBS is largely from secondary data source which includes; the Nigerian Customs Service (NCS) through the Nigeria Integrated Customs Information System (NICIS), Nigerian National Petroleum Corporation (NNPC), Petroleum Products Pricing and Regulatory Agency (PPPRA), Nigeria Liquefied Natural Gas Ltd (NLNG), Central Bank of Nigeria (CBN), Cobalt International Services Ltd, Carmine Assayer Ltd Inspection Services, Nerolli Technology, Nigerian Export Processing Zone Agency (NEPZA), Oil and Gas Free Zone Agency (OGFZA), Nigerian Electricity Regulatory Commission (NERC), Federal Airports Authority of Nigeria (FAAN), Nigeria Civil Aviation Authority (NCAA) and Nigerian Ports Authority (NPA). They include government and non government shipment of goods, and exclude military, diplomatic and consular installations abroad, Nigeria goods returned to Nigeria by its Armed forces, Personal and household effects of travelers and in-transit shipments.

**The Laspeyers index** formula was used in the calculation of the import and export trade indices. The series use a base year of 2018 Jan = 100.

### ACKNOWLEDGEMENTS/CONTACTS

#### Acknowledgements

We acknowledge our technical partners, Proshare in the design, concept and production of this publication.

## proshare

