



Report Date: March 2020

Data Source: National Bureau of Statistics (NBS)

CONTENTS

Commodity Price Indices And Terms Of Trade - Q4 2019

| Highlights1 |
|---|
| Term of Trade1 |
| Commodity Price Index October To December, 2019 |
| All Commodity Group Import Index 2 |
| All Commodity Group Export Index 7 |
| Terms of Trade by Commodity 12 |
| All Region Group Export Index 13 |
| All Region Group Import Index 19 |
| Terms of Trade by Country (Regions) 20 |
| Merchandise Trade By Top Five Partners and By Major Commodities |
| Appendix 38 |
| Technical Notes 45 |
| Acknowledgements/Contacts 46 |

HIGHLIGHTS:

Between October and December 2019 (Jan 2018=100):

- The All commodity group import index fell by 3.27%. This was due to fall in the prices of Prepared foodstuffs, beverages, spirits; Miscellaneous manufactured articles, and Live animals and animal products.
- The All commodity group export price index decreased by 2.6 % due to declines in prices of Miscellaneous manufactured articles, Plastic, rubber and base metals and articles.
- The All commodity terms of trade (TOT) index had marginal increase of 0.81% as a result of
 increases in the prices of Vegetable products, Live animals, animal products and prepared
 foodstuffs.
- The All region group export index declined by 2.60% due to a fall in the prices of exports to all five regions.
- The All region group import index decreased by 3.27% due mainly to declines in the prices of goods from Europe and Asia.
- The All region terms of trade, on average, rose by 0.81% due to improved export prices to Asia.
- Nigeria's major trading partners in Q42019 were India, Spain, France, the Netherlands and China.
- The major exports to these countries were Crude petroleum and natural gas.
- The major imports from these countries were Motor spirits, motor cycles and electro diagnostic apparatus.

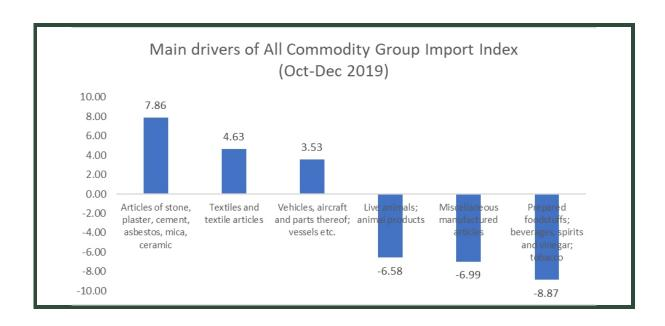
Terms Of Trade

The terms of trade (TOT) represent the ratio between a country's export prices and its import prices. The ratio is calculated by dividing the price of the exports by the price of the imports, usually in percentage terms. An increase in the terms of trade between two periods (or when TOT is greater than 100%) means that the value of exports is increasing relative to the value of imports, and the country can afford more imports for the same value of exports. For example, an increase in the price of oil between two periods (with oil production remaining the same) is likely to increase or improve the terms of trade for Nigeria and vice versa. The TOT is recorded as an index, and can be used as an indicator of an economy's health.

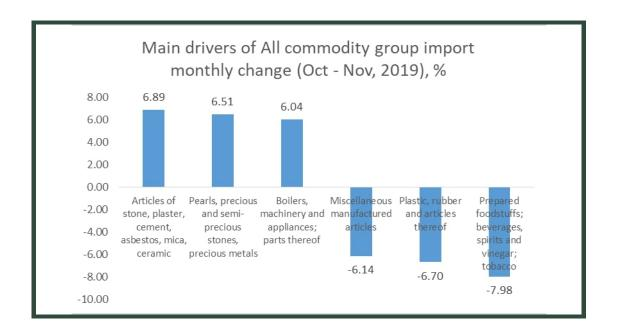
COMMODITY PRICE INDEX OCTOBER TO DECEMBER, 2019

All commodity group import index (Table 1)

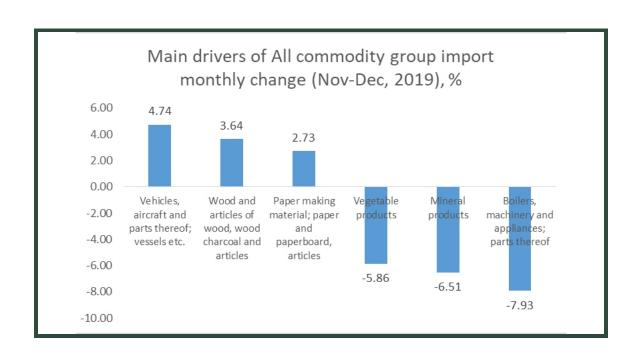
The All commodity group import index decreased by 3.27% on average between October and December. This was attributed to a drop in the prices of prepared foodstuffs (-8.87%), Miscellaneous manufactured articles (-6.99%) and Live animals, animal products (-6.58%). The decline was partially offset by increases in the prices of Articles of stone, plaster, cement (7.86%), Textile and Textile articles (4.63%) and Vehicles, aircraft and Parts (3.53%).



The month –on-month change in All Commodity group import prices showed that import prices rose by 0.81% in November when compared with October. This was driven by Articles of stone, plaster cement (6.89%), Pearls, precious and semi precious stones (6.51%) and Boilers, Machinery and appliances (6.04%). However, it was negatively affected by changes in the prices of prepared foodstuffs (-7.98%), Plastic Rubber and Articles (-6.70%), Miscellaneous Manufactured articles (-6.14%) and Paper making materials (-6.02%).



In December, the All commodity group import index decreased by 4.08% on average. The overall decrease was mainly due to a drop in import prices of Boilers, Machinery and Appliances (-7.93%), Mineral products (-6.51%) and Vegetable products (-5.86%). This was offset by higher prices of Vehicles, Aircraft and Parts (4.74%), wood and articles of wood (3.64%) and Paper making materials (2.73%).





COMMODITY PRICE INDICES AND TERM OF TRADE – Q4 2019

Import price indexes and percent changes of Commodity Groups



Live animals; animal products



NOV 103.54 DEC 99.56

% CHANGE

OCT- NOV -2.73 -3.85



Vegetable products



ост 108.79 NOV 109.81 DEC 103.38

% CHANGE

OCT- NOV 0.94 -5.86



Animal and vegetable fats and oils and other cleavage prod.

ост 105.77 NOV 103.95 DEC 103.05

% CHANGE

OCT- NOV -1.73 NOV - DEC -0.86

ост 109.98 NOV 101.21

Prepared foodstuffs; beverages,

spirits and vinegar; tobacco

DEC 100.31

% CHANGE

-7.98

-0.89



Mineral products



ост 103.18 NOV 104.95 DEC 98.11

% CHANGE

OCT- NOV 1.71 NOV - DEC -6.51



Products of the chemical and allied industries



ост 102.37 NOV 101.50 DEC 102.34

% CHANGE

OCT-NOV -0.85 NOV - DEC



Plastic, rubber and articles thereof



ост 105.25

% CHANGE

98.20

DEC 99.99

OCT- NOV -6.70 1.82



Raw hides and skins, leather, furskins etc.; saddlery



ост 100.76

100.46

NOV

0.46 103.01

% CHANGE

-0.29

NOV - DEC 2.54

DEC

Import Price Indexes and Percent Changes of Commodity Groups



Wood and articles of wood, wood charcoal and articles



OCT NOV DEC 104.06 100.27 103.92 OCT-NOV NOV-DEC 3.64 3.64



Paper making material; paper and paperboard, articles



OCT NOV DEC 108.01 101.51 104.28 OCT-NOV NOV-DEC 2.73



Textiles and textile articles



OCT NOV DEC
102.95 106.03 107.76

OCT-NOV NOV-DEC
% CHANGE 2.99 1.64



Footwear, headgear, umbrellas, sunshades, whips etc.



OCT NOV DEC 123.98 124.73 122.22 OCT-NOV NOV-DEC

0.61

% CHANGE

-2.01



Articles of stone, plaster, cement, asbestos, mica, ceramic



OCT NOV DEC 101.40 108.38 109.44 OCT-NOV NOV-DEC % CHANGE 6.89 0.98



Pearls, precious and semiprecious stones, precious metals



OCT NOV DEC
99.41 105.88 100.70

OCT-NOV NOV-DEC
% CHANGE 6.51 -4.89



Base metals and articles of base metals



OCT NOV DEC
106.24 104.92 101.75

OCT-NOV NOV-DEC
% CHANGE -1.25 -3.03



Boilers, machinery and appliances; parts thereof



104.03 110.31 101.57

OCT- NOV NOV - DEC
% CHANGE 6.04 -7.93

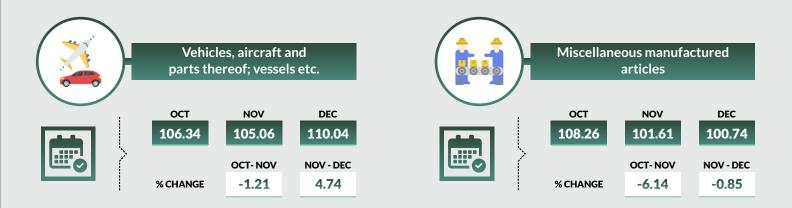
NOV

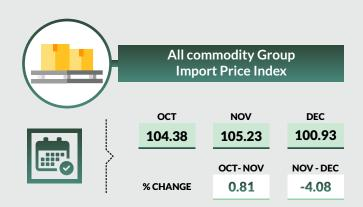
ОСТ

DEC



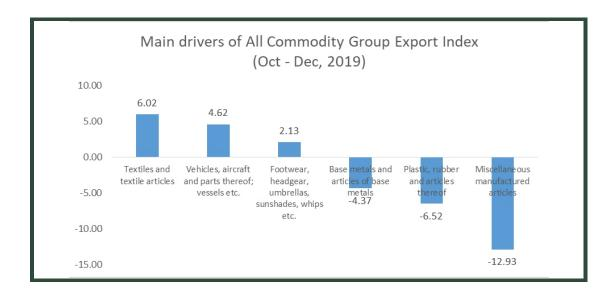
Import Price Indexes and Percent Changes of Commodity Groups



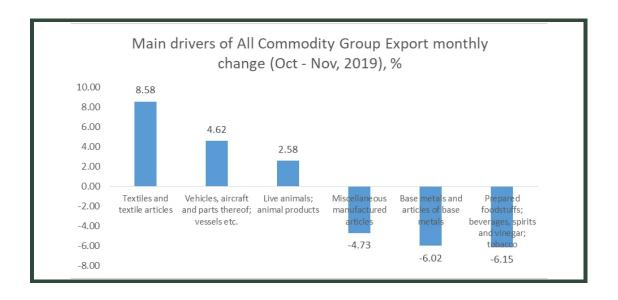


All commodity group export index (Table 2)

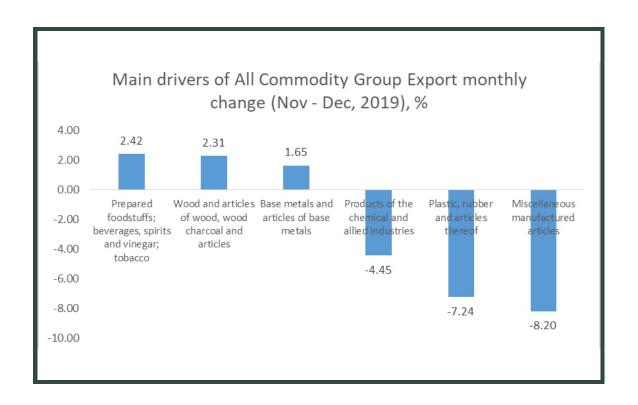
The All commodity group export price index decreased by 2.60% between October and December. This was as a result of decreases in the prices of Miscellaneous manufactured articles (-12.93%), Plastic rubber and articles thereof (-6.52%) and base metals (-4.37%) but positively offset by higher prices for Textile and textile articles (6.02%), vehicles, aircraft and parts (+4.62%) and footwear, head gear (2.13%).



In November 2019, the All commodity group export index decreased by 1.20%. This was as a result of decreases in the prices of Prepared foodstuffs, beverages, spirits (-6.15%), Base metals and Articles (-6.02%) and Miscellaneous manufactured articles (-4.73%). The decline was, however, offset by increases in the prices of Textile and Textile articles (8.58%), Vehicles, Aircraft and parts (4.62%), and Live animals; animal products (2.58%).



The monthly change in the All commodity export index stood at -1.40% in December. The decrease was due to declines in the prices of Miscellaneous manufactured articles (-8.20%), Plastic, rubber and articles (-7.24%) and Products of chemical and Allied industries (-4.45%). It was offset by Prepared foodstuffs (2.42%), Wood and Articles of wood (2.31%) and Base metals and Articles (1.65%).






COMMODITY PRICE INDICES AND TERM OF TRADE – Q4 2019

Export price indexes and percent changes of Commodity Groups



Live animals; animal products



| ОСТ | NOV | DEC |
|----------|----------|-----------|
| 105.00 | 107.71 | 104.24 |
| | OCT- NOV | NOV - DEC |
| % CHANGE | 2.58 | -3.22 |



Vegetable products



| 105.19 | 105.40 | 106.49 |
|----------|---------|-----------|
| | OCT-NOV | NOV - DEC |
| % CHANGE | 0.21 | 1.03 |

NOV



Animal and vegetable fats and oils and other cleavage prod.



| ОСТ | NOV | DEC |
|----------|----------|-----------|
| 108.16 | 110.07 | 108.01 |
| | OCT- NOV | NOV - DEC |
| % CHANGE | 1 77 | -1 97 |



Prepared foodstuffs; beverages, spirits and vinegar; tobacco

ОСТ

OCT

ОСТ



| 108.69 | 102.00 | 104.46 |
|----------|----------|-----------|
| | OCT- NOV | NOV - DEC |
| % CHANGE | -6.15 | 2.42 |

NOV

DEC

DEC



Mineral products



| ОСТ | NOV | DEC |
|----------|----------|-----------|
| 107.34 | 106.07 | 104.53 |
| | OCT- NOV | NOV - DEC |
| % CHANGE | -1.18 | -1.45 |



Products of the chemical and allied industries



| 108.06 | 109.72 | 104.84 |
|----------|---------|-----------|
| | OCT-NOV | NOV - DEC |
| % CHANGE | 1.53 | -4.45 |

NOV



Plastic, rubber and articles thereof



| ОСТ | NOV | DEC |
|----------|----------|-----------|
| 108.71 | 109.50 | 101.57 |
| | OCT- NOV | NOV - DEC |
| % CHANGE | 0.72 | -7.24 |



Raw hides and skins, leather, furskins etc.; saddlery



| 101.74 | 102.94 | 102.40 |
|----------|----------|-----------|
| | OCT- NOV | NOV - DEC |
| % CHANGE | 1.18 | -0.53 |

NOV

DEC

Export price indexes and percent changes of Commodity Groups



Wood and articles of wood, wood charcoal and articles



OCT NOV DEC 102.01 98.83 101.11 OCT-NOV NOV-DEC %CHANGE -3.13 2.31



Paper making material; paper and paperboard, articles

OCT



97.22 95.99 96.85

OCT- NOV NOV - DEC

**CHANGE -1.27 0.90

NOV

DEC



Textiles and textile articles



OCT NOV DEC

92.39 100.32 97.75

OCT-NOV NOV-DEC

% CHANGE 8.58 -2.56



Footwear, headgear, umbrellas, sunshades, whips etc.



OCT NOV DEC 101.15

OCT-NOV NOV-DEC 1.13



Articles of stone, plaster, cement, asbestos, mica, ceramic



OCT NOV DEC
104.01 103.51 103.81

OCT-NOV NOV-DEC
% CHANGE -0.48 0.29



Base metals and articles of base metals



OCT NOV DEC 99.23

OCT-NOV NOV-DEC 6.02 1.65



Boilers, machinery and appliances; parts thereof



OCT NOV DEC

102.36 101.06 99.92

OCT-NOV NOV-DEC

% CHANGE -1.27 -1.12



Vehicles, aircraft and parts thereof; vessels etc.

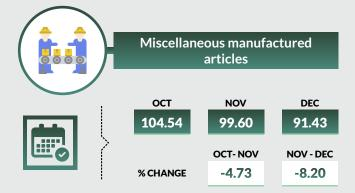


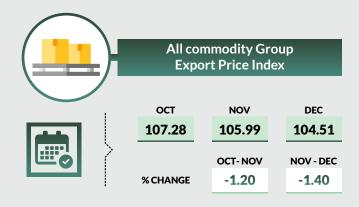
OCT NOV DEC
97.39 101.89 101.89

OCT-NOV NOV-DEC
% CHANGE 4.62 0.00



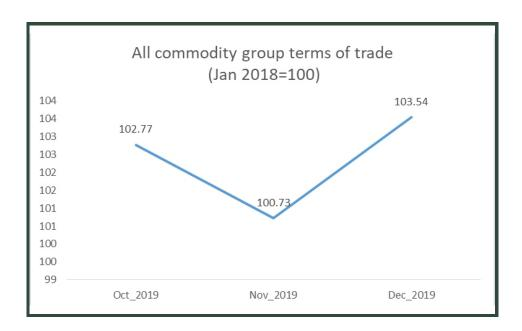
Export price indexes and percent changes of Commodity Groups



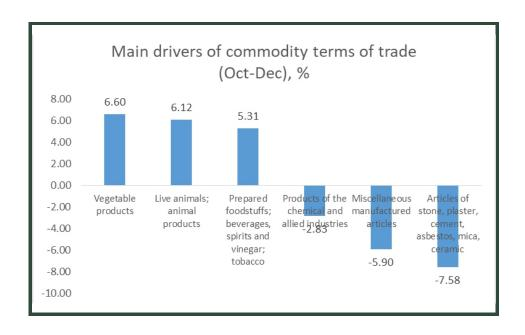


Terms of Trade by commodity (2018 Jan=100) (Table 3)

The All commodity group terms of trade index stood at 102.77 in October, 100.73 in November and 103.54 in December.

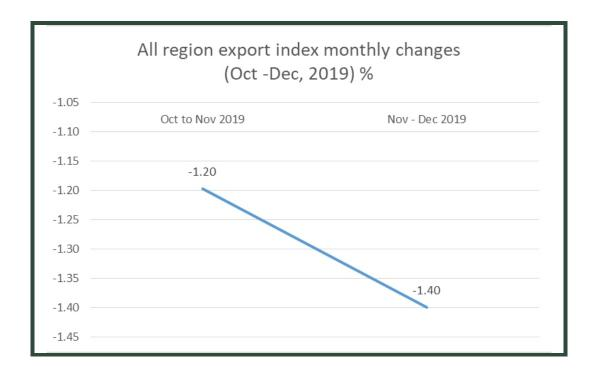


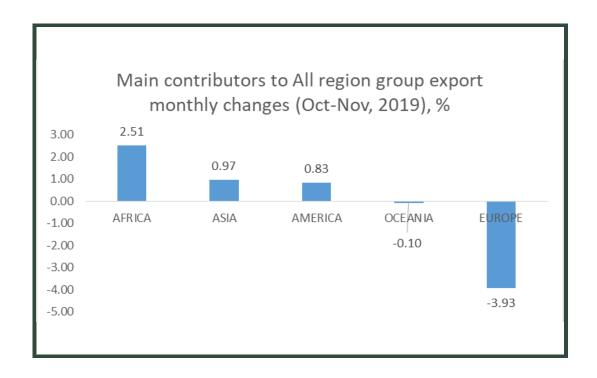
This shows overall decrease of 1.99% in November and increase of 2.80% in December. On average, the terms of trade rose 0.81% between October and December. This was a result of increases in the prices of vegetable products (6.60%), Live animals (6.12%) and Prepared foodstuffs (+5.31%). It was, however, negatively offset by Articles of stone (-7.58%), Miscellaneous manufactured (-5.9%) and Products of chemical and allied industries (-2.83%).



All Region Group export index (Table 4)

The All region group export index, on average, fell by 2.60% between October and December. This was largely attributed to lower export prices to all regions, especially Europe. Month on month, the index fell by -1.20% in November and by -1.40% in December.





Between October and November 2019, the monthly change in the All Region export index stood at -1.20%. This was a result of the decreases in export prices to Europe (-3.93%) and Oceania (-0.10%). Between November and December, the monthly change stood at -1.4%, attributable to decreases in the prices of exports to Africa (-2.54%) and America (-2.4%).



COMMODITY PRICE INDICES AND TERM OF TRADE - Q4 2019

Terms Of Trade by Commodity



Live animals; animal products



| ОСТ | NOV | DEC |
|-------|----------|-----------|
| 98.64 | 104.03 | 104.70 |
| | OCT- NOV | NOV - DEC |

5.46

0.65

% CHANGE



Vegetable products



| 96.69 | 95.98 | 103.02 |
|----------|----------|-----------|
| | OCT- NOV | NOV - DEC |
| % CHANGE | -0.73 | 7.33 |

NOV

DEC

DEC

DEC



Animal and vegetable fats and oils and other cleavage prod.



| ОСТ | NOV | DEC |
|----------|----------|-----------|
| 102.25 | 105.89 | 104.81 |
| | OCT- NOV | NOV - DEC |
| % CHANGE | 3.56 | -1.02 |



Prepared foodstuffs; beverages, spirits and vinegar; tobacco

ОСТ

ОСТ

ОСТ



| 98.82 | 100.78 | 104.14 |
|----------|----------|-----------|
| | OCT- NOV | NOV - DEC |
| % CHANGE | 1.98 | 3.33 |

NOV



Mineral products



| ОСТ | NOV | DEC |
|----------|----------|-----------|
| 104.03 | 101.07 | 106.54 |
| | OCT- NOV | NOV - DEC |
| % CHANGE | -2 85 | 5 42 |



Products of the chemical and allied industries



| 105.56 | 108.10 | 102.44 |
|----------|----------|-----------|
| | OCT- NOV | NOV - DEC |
| % CHANGE | 2.40 | -5.24 |

NOV



Plastic, rubber and articles thereof



| ОСТ | NOV | DEC |
|--------|----------|-----------|
| 103.29 | 111.51 | 101.58 |
| | | |
| | OCT- NOV | NOV - DEC |



Raw hides and skins, leather, furskins etc.; saddlery



| 100.98 | 102.47 | 99.41 |
|----------|---------|-----------|
| | OCT-NOV | NOV - DEC |
| % CHANGE | 1.48 | -2.99 |

NOV

DEC

NATIONAL BUREAU OF STATISTICS Terms Of Trade by Commodity



Wood and articles of wood, wood charcoal and articles



OCT NOV DEC
98.03 98.56 97.29

OCT-NOV NOV-DEC
% CHANGE 0.54 -1.28



Paper making material; paper and paperboard, articles

OCT

ОСТ

% CHANGE



90.01 94.56 92.87

OCT-NOV NOV-DEC

%CHANGE 5.05 -1.78

NOV

DEC

DEC

4.82



Textiles and textile articles



OCT NOV DEC 90.71

OCT-NOV NOV-DEC 6.43

**CHANGE 5.43



Footwear, headgear, umbrellas, sunshades, whips etc.



79.87 80.19 82.76

OCT-NOV NOV-DEC
% CHANGE 0.39 3.21

NOV



Articles of stone, plaster, cement, asbestos, mica, ceramic



OCT NOV DEC
102.58 95.51 94.85

OCT-NOV NOV-DEC
% CHANGE -6.89 -0.68



Base metals and articles of base metals



OCT NOV DEC 97.77 93.04 97.52 OCT-NOV NOV-DEC

-4.83



Boilers, machinery and appliances; parts thereof



OCT NOV DEC
98.39 91.61 98.38

OCT-NOV NOV-DEC
%CHANGE -6.89 7.39



Vehicles, aircraft and parts thereof; vessels etc.



OCT NOV DEC 91.58 96.98 92.59

OCT- NOV NOV - DEC 74.53



Miscellaneous manufactured

articles

NOV 98.02

DEC 90.76

% CHANGE

ОСТ

96.56

NOV - DEC OCT- NOV -7.41 1.51



All commodity Group **Export Price Index**

ОСТ NOV DEC 102.77 100.73 103.54 NOV - DEC OCT-NOV

-1.99

% CHANGE

2.80



COMMODITY PRICE INDICES AND TERM OF TRADE - Q4 2019

Export Price Indexes by Region





ост **107.28** NOV 105.99 DEC 104.51

% CHANGE

OCT-NOV -1.20 NOV - DEC

-1.40



AFRICA



ост 104.72 NOV 107.36 DEC 104.63

% CHANGE

OCT - NOV 2.51 NOV - DEC

-2.54



AMERICA



ост 101.18 102.0

DEC

102.01 99.57

% CHANGE

OCT - NOV 0.83 NOV - DEC

-2.40



ASIA



ОСТ

% CHANGE

108.17

NOV 109.21 DEC 107.26

OCT - NOV

0.97

NOV - DEC

. . .

-1.79



EUROPE



ост 109.21 NOV 104.91 DEC 104.29

% CHANGE

OCT - NOV -3.93 NOV - DEC

-0.59



OCEANIA



ост 103.02 NOV 102.93 DEC 102.93

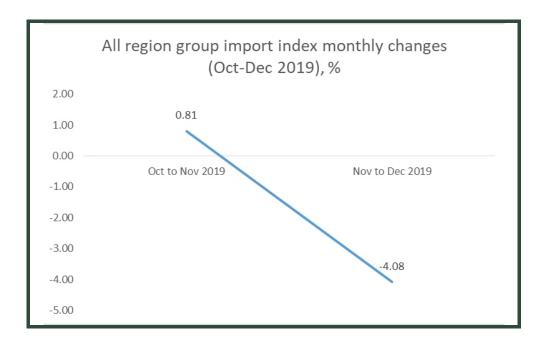
% CHANGE

OCT - NOV -0.10 NOV - DEC

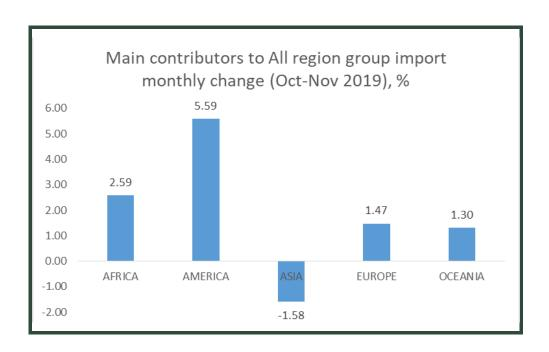
0.00

All Region Group import index (Table 5)

The All Region group import index, on average, decreased by 3.27%, indicated by a 0.81% increase between October and November which was followed by a decline of 4.08% in December.



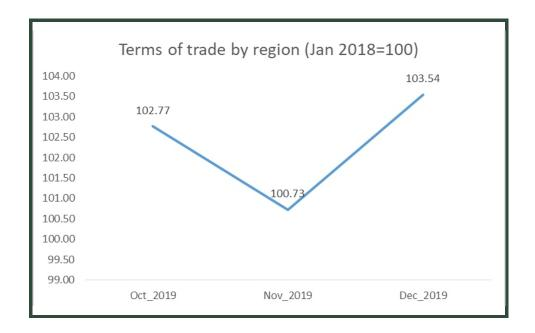
The slight growth in November was due to increases in import prices from America (5.59%) and Africa (2.59%).

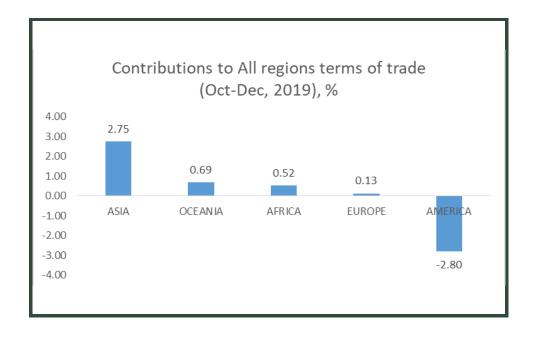


In December 2019, the All Region group import prices decreased by 4.08% due to declines in import prices across all 5 regions.

Terms of Trade by Country Regions [2018 Jan=100] (Table 6)

The All Region group terms of trade stood at 102.77 in October, 100.73 in November and 103.54 in December. This indicates a decrease of 1.99% in November but an increase of 2.80% in December. On average, the terms of trade rose by 0.81% between October and December. This increase is explained mainly by a rise in the prices of goods traded with Asia which rose 2.75%.







COMMODITY PRICE INDICES AND TERM OF TRADE – Q4 2019

Import Price Indexes by Region





ост 104.38

105.23

NOV

100.93

% CHANGE

OCT-NOV 0.81 -4.08



AFRICA



ост 104.57 NOV 107.3 DEC 103.9

% CHANGE

OCT - NOV 2.59 NOV - DEC

-3.11



AMERICA



ост 101.72

% CHANGE

NOV 107.4 DEC

'.4 103.1

OCT - NOV

5.59

NOV - DEC

-4.03



ASIA



ост 106.23 NOV 104.5 DEC 102.5

OCT - NOV -1.58 NOV - DEC

-1.94



EUROPE



ост 103.65

% CHANGE

NOV 105.2 DEC 99.1

% CHANGE

OCT - NOV 1.47 NOV - DEC

-5.74



OCEANIA



ост 101.17 NOV 102.5 DEC 100.4

% CHANGE


OCT - NOV 1.30 NOV - DEC

-2.03



COMMODITY PRICE INDICES AND TERM OF TRADE - Q4 2019

Terms of Trade by Region

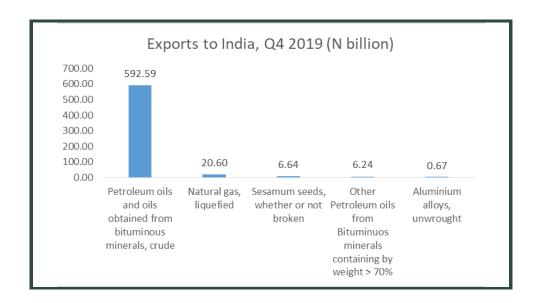


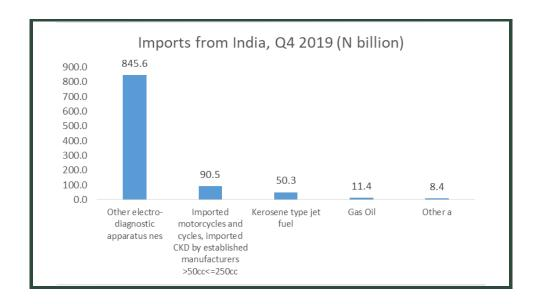
Merchandise Trade by Top Five Partners and by Major Commodities (N'million) Q4, 2019

INDIA

India remained Nigeria's leading trading partner in the fourth quarter of 2019 with total export valued at N628.5billion. The dominant export commodity to India was Petroleum oils and oils obtained from bituminous minerals, crude valued at N592.59 billion. This was followed by Natural gas, liquefied and Sesamum seeds, whether or not broken valued at N20.60 billion and N6.64 billion respectively.

The value of import trade from India was valued at N1,207.24 billion, accounting for 22.57% of total import. Import trade during the period was dominated by Other electro-diagnostic apparatus nes, (N845.61 billion), followed by Imported motorcycles and cycles, imported CKD by established manufacturers > 50cc <= 250cc (N90.52 billion) and Kerosene type jet fuel (N50.26 billion).








COMMODITY PRICE INDICES AND TERM OF TRADE – Q4 2019

Merchandise Trade by Top Five Partners and by Major Commodities (N'million)







Product code

Value (N)

7601200000



N670.11

Aluminium alloys, unwrought

4001220000



N384.41

 $\label{thm:continuous} \textbf{Technically specified natural rubber, in primary forms or in plates, etc}$

0801310000



N197.66

Cashew nuts, in shell

7403210000



N173.28

Brass, unwrought

4113100000



N161.96

Leather further prepared after tanning/crusting without wool on of goats or

0801320000



N139.28

Cashew nuts, shelled

IMPORT

Product code



3004909000



N8,443.7

Other antibiotics, nes

<u>85</u>44600000



N7,686.2

Other Electric conductors for a voltage exceeding 1000 V

2827200000



7,102.0

Calcium chloride

3002200000



N5,258.6

Vaccines for human medicine

8504409000



N4,850.3

Other static converters not specified

8544491000

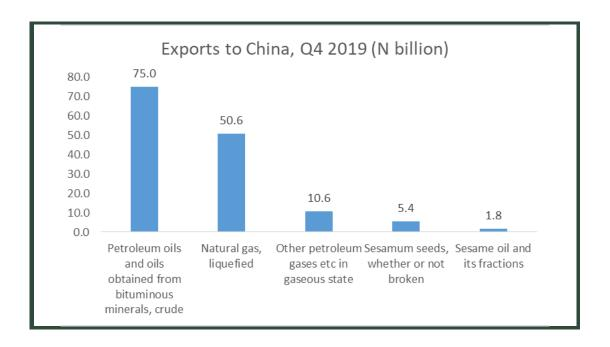


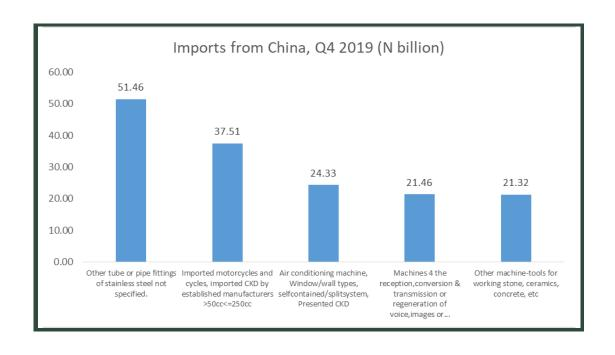
N4,796.9

Almenec insulated cables, metallic part made of 7 strands of diameter 3.15mm and 3.55mm

CHINA

Nigeria's total trade with China in the fourth quarter of 2019 stood at N1,243.49 billion. Exports to China was valued at N147.35 billion or 3.09% of total export during the quarter. Export trade was largely dominated by Crude petroleum oil (N74.95 billion), Natural Gas, liquefied (N50.65 billion) and Other petroleum gases etc in gaseous state (N10.59 billion). On the other hand, the value of imports from China stood at N1,096.14 billion representing 20.49% of total imports. The largest import commodities from China were Other tube or pipe fittings of stainless steel not specified; Imported motorcycles and cycles; imported CKD by established manufacturers >50cc<=250cc and Air conditioning machine, Window/wall types, self-contained/split system, Presented CKD, valued at N 51.46 billion, N37.51 billion and N24.33 billion respectively.



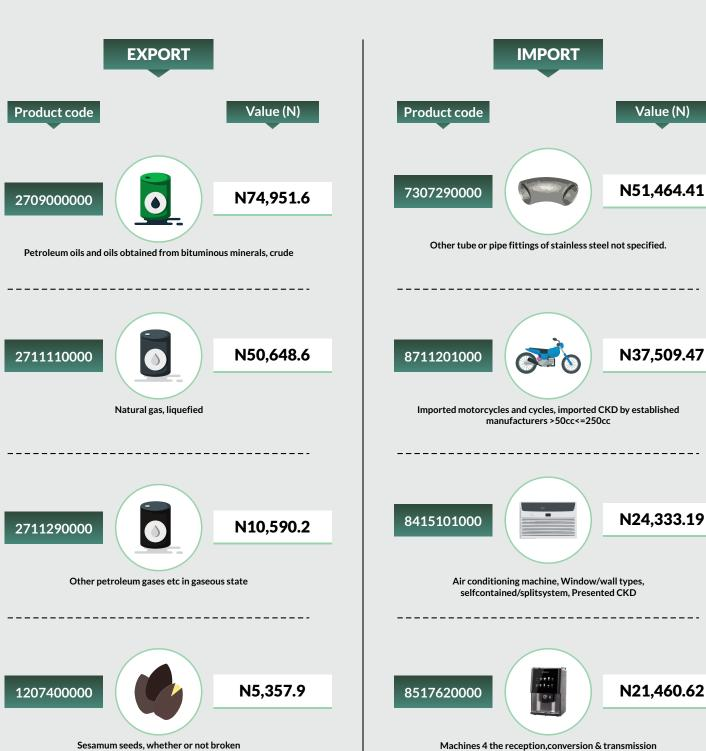




COMMODITY PRICE INDICES AND TERM OF TRADE – Q4 2019

Merchandise Trade by Top Five Partners and by Major Commodities (N'million)





or regeneration of voice,images or...





Product code

Value (N)

1515500000



N1,800.6

Sesame oil and its fractions

2607000000



N1,159.8

Lead ores and concentrates

2711120000



N1,025.7

Propane, liquefied

2608000000



N345.5

Zinc ores and concentrates

7403110000



N289.8

Cathodes and sections of cathodes of refined copper

4001220000



N226.5

Technically specified natural rubber, in primary forms or in plates, etc

IMPORT

Product code



8464900000



N21,318.36

Other machine-tools for working stone, ceramics, concrete, etc

8541401000



N18,182.61

Solar cells whether or not in modules or made up into panels

3907600061



N17,683.40

Amorphous PET chips

8706001100



N13,835.15

Chassis fitted with engines for assembly plants, of vehicles under subheading 870120

8452900000



N13,349.26

Other parts of sewing machines, nes

8422300000

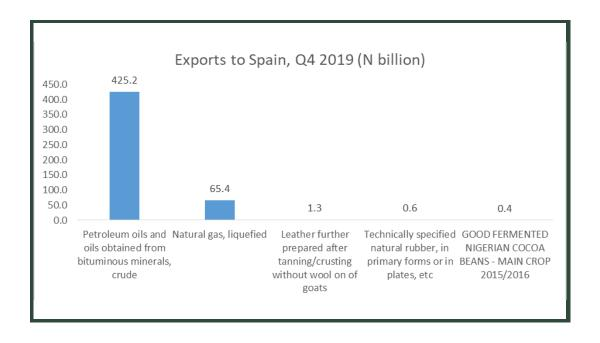


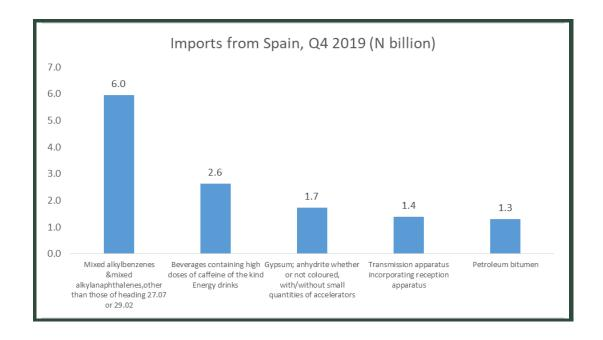
N13,174.52

Machinery for filling, closing, capsuling, labelling, etc machinery for aerating beverages

SPAIN

Nigeria's total export trade with Spain was valued N493.9 billion in the fourth quarter of 2019. The dominant export product was Petroleum oils and oils obtained from bituminous minerals, crude valued at N425.16 billion. This was followed by Natural liquefied gas worth N 65.42 billion and Leather further prepared after tanning/crusting without wool on of goats or kids valued at N1.30 billion. However, the value of imports from Spain during the quarter stood at N32.33 billion. Mixed alkylbenzenes & mixed alkylanaphthalenes, other than those of heading 27.07 or 29.02 valued at N5.95 billion ranked highest among imports. This was followed by Beverages containing high doses of caffeine of the kind for Energy drinks and Gypsum, anhydrite whether or not coloured, with/without small quantities of accelerators worth N2.62 billion and N1.73 billion respectively.







COMMODITY PRICE INDICES AND TERM OF TRADE - Q4 2019

Merchandise Trade by Top Five Partners and by Major Commodities (N'million)





Product code

Value (N)

2709000000



N425,160.4

Petroleum oils and oils obtained from bituminous minerals, crude

2711110000



N65,419.6

Natural gas, liquefied

4113100000



N1,298.6

Leather further prepared after tanning/crusting without wool on of goats

4001220000



N558.0

Technically specified natural rubber, in primary forms or in plates, etc

IMPORT

Product code



3817000000



N5,959.2

Mixed alkylbenzenes & mixed alkylanaphthalenes, other than those of heading 27.07 or 29.02

2202901000



N2,628.2

Beverages containing high doses of caffeine of the kind Energy drinks $\,$

2520100000



N1,733.0

Gypsum; anhydrite whether or not coloured, with/without small quantities of accelerators

8525600000



N1,391.7

Transmission apparatus incorporating reception apparatus





Product code

Value (N)

1801000000



N418.2

Good Fermented Nigerian Cocoa Beans - Main Crop 2015/2016

1803200000



N221.0

Cocoa paste, wholly or partly defatted

7403110000



N167.0

Cathodes and sections of cathodes of refined copper

1802000000



N113.7

Cocoa shells, husks, skins and other cocoa waste

0306170000



N112.6

Other Frozen shrimps and prawns

1804000000



N101.3

Cocoa butter, fat and oil

IMPORT

Product code



2713200000



N1,307.6

Petroleum bitumen

9026100000



N1,232.8

Instruments & apparatus for measuring/checking the flow or level of liquids

6908900000



N1,159.6

Glazed ceramic flags and paving, hearth or wall tiles, etc, nes

8441100000



N837.6

Cutting machines for paper pulp, paper or paperboard

8428100000



N695.9

Lifts and skip hoists

3302100000

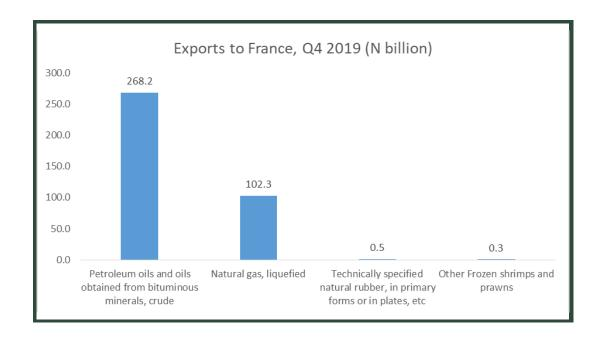


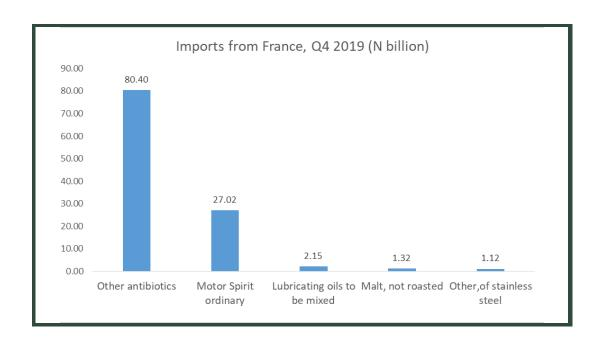
N675.1

Mixtures of odoriferous substances Of a kind used in the food or drink industries

FRANCE

In Q4 2019, Nigeria's exports to France was valued at N371.37 billion. Major commodities exported during the period were Petroleum oils and oils obtained from bituminous minerals and Natural gas valued at N268.2billion and N102.3 billion respectively. On the other hand, imports were valued at N149.18billion, of which the main commodities were Other antibiotics amounting to N80.4 billion, Motor spirits (N27.02 billion) and Lubricating oil (N2.15 billion).

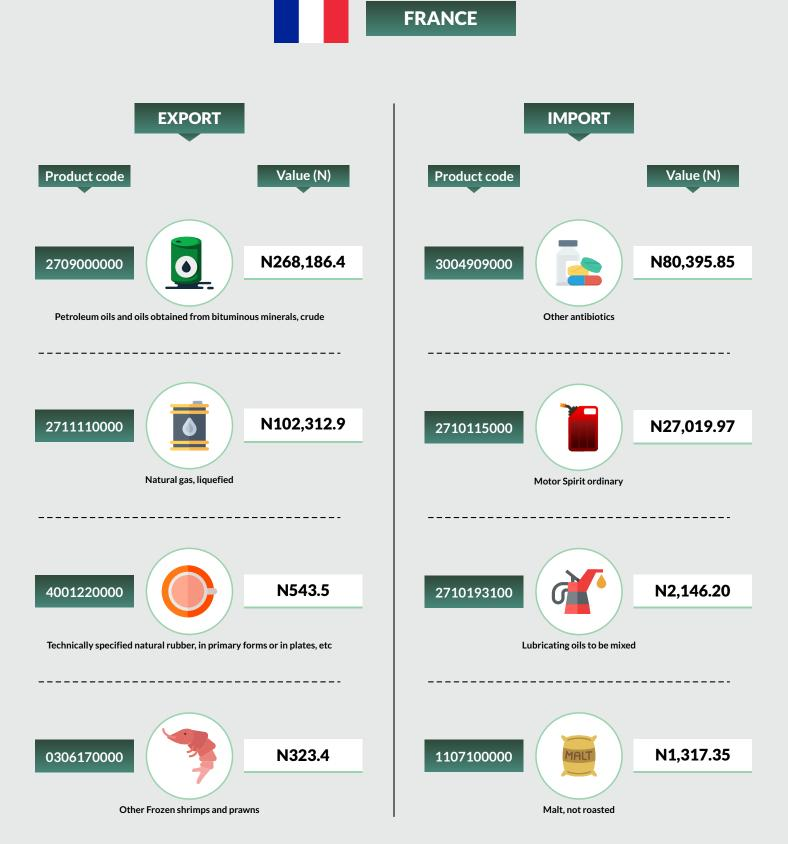




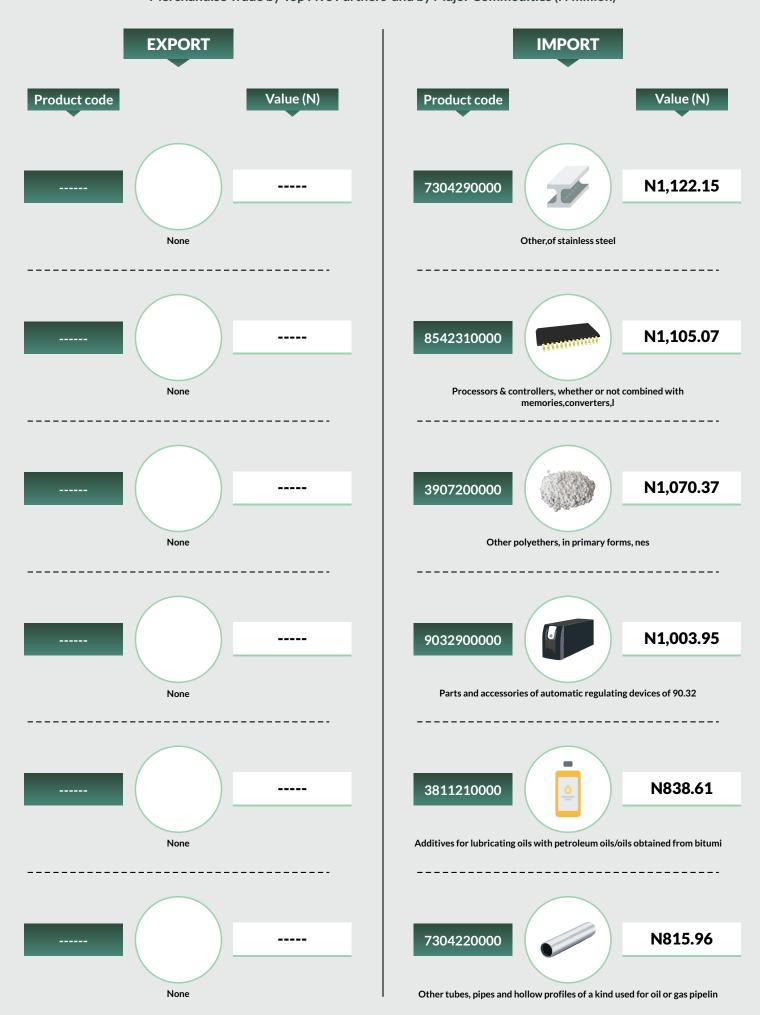


COMMODITY PRICE INDICES AND TERM OF TRADE – Q4 2019

Merchandise Trade by Top Five Partners and by Major Commodities (N'million)

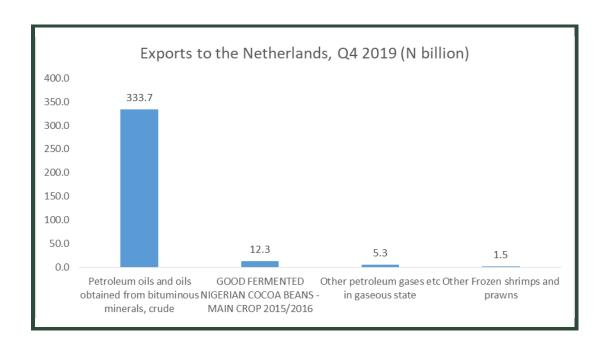


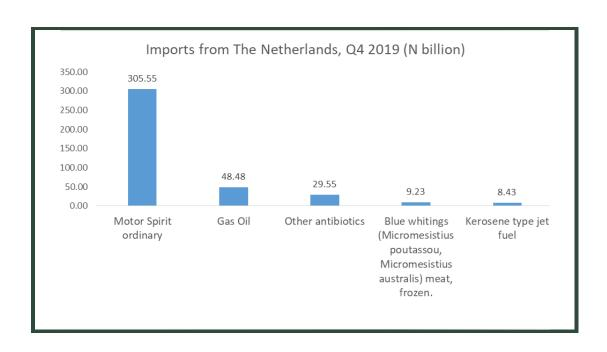




THE NETHERLANDS

Nigeria's trade with The Netherlands in Q4 2019 stood at N816.89 billion of which export was valued at N356.31 billion. Major export products were Petroleum oils and oils obtained from bituminous minerals, crude valued at N333.68 billion, followed by Good Fermented Nigerian Cocoa Beans and Other petroleum gases in gaseous state valued at N12.33 billion and N5.31 billion respectively. However, the value of imports stood at N460.58, with the main commodity being Motor Spirits, which amounted to N305.55 billion. Other products imported were Gas oils (N48.48billion) and Other Anti-malarials (N29.55 billion).



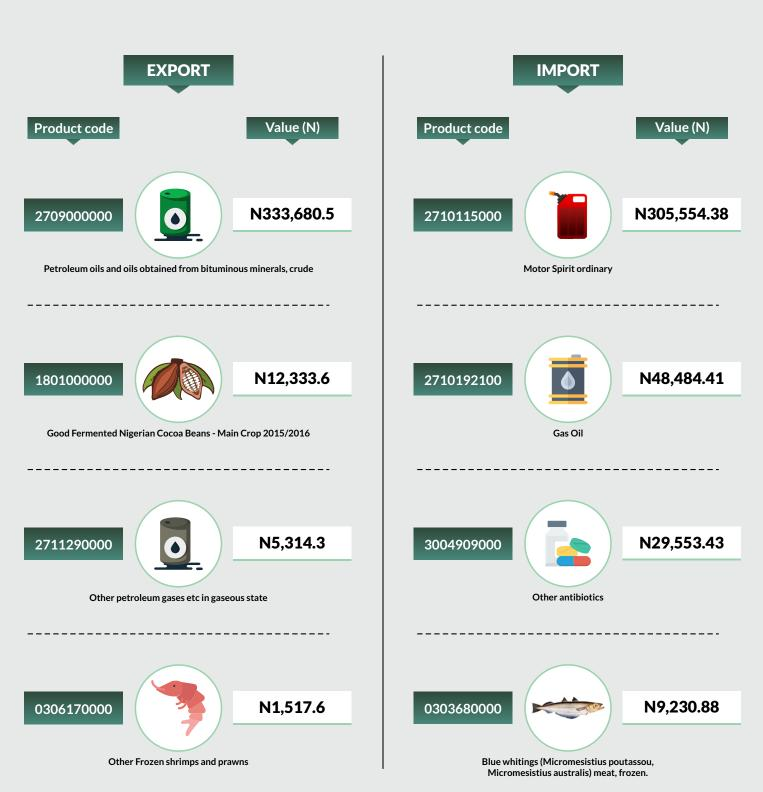




COMMODITY PRICE INDICES AND TERM OF TRADE - Q4 2019

Merchandise Trade by Top Five Partners and by Major Commodities (N'million)









Product code

Value (N)

1801001100



N1,447.5

Superior quality raw cocoa beans

1803200000



N863.8

Cocoa paste, wholly or partly defatted

1207400000



N348.5

Sesamum seeds, whether or not broken

1803100000



N229.1

Cocoa paste, not defatted

4001220000



N199.1

 $\label{thm:continuous} \textbf{Technically specified natural rubber, in primary forms or in plates, etc}$

1804000000



N135.1

Cocoa butter, fat and oil

IMPORT

Product code

Value (N)

2710191100



N8,434.67

Kerosene type jet fuel

0303510000



N5,616.08

Herrings (Clupea harengus, Clupea pallasii)

0402211000



N5,128.86

Milk & cream in powder>1.5% fat not contain sweetening matter specially made for infants

3815120000



N3,072.17

Supported catalysts with precious metal or its compounds as the active substance

2710193100



N2,908.67

Lubricating oils to be mixed

8419890000



N1,764.12

Other machinery, plant and equipment

Table 1 Import price indexes and percent changes of Commodity Groups: Oct-Dec 2019, [2018 Jan=100]

| | | 0.1.0040 | Index | D 0040 | Percentag | e change (monthly) |
|--|----------|----------|----------|----------|-----------|--------------------|
| Description | JAN_2018 | Oct_2019 | Nov_2019 | Dec_2019 | O-t 2010 | Nov. 2010 |
| | | | | | Oct_2019 | Nov_2019 |
| | | | | | to | to |
| | | | | | Nov_2019 | Dec_2019 |
| Live animals; animal products | 100 | 106.45 | 103.54 | 99.56 | -2.73 | -3.85 |
| Vegetable products | 100 | 108.79 | 109.81 | 103.38 | 0.94 | -5.86 |
| Animal and vegetable fats and oils and other cleavage prod. | 100 | 105.77 | 103.95 | 103.05 | -1.73 | -0.86 |
| Prepared foodstuffs; beverages, spirits and vinegar; tobacco | 100 | 109.98 | 101.21 | 100.31 | -7.98 | -0.89 |
| Mineral products | 100 | 103.18 | 104.95 | 98.11 | 1.71 | -6.51 |
| Products of the chemical and allied industries | 100 | 102.37 | 101.50 | 102.34 | -0.85 | 0.83 |
| Plastic, rubber and articles thereof | 100 | 105.25 | 98.20 | 99.99 | -6.70 | 1.82 |
| Raw hides and skins, leather, furskins etc.; saddlery | 100 | 100.76 | 100.46 | 103.01 | -0.29 | 2.54 |
| Wood and articles of wood, wood charcoal and articles | 100 | 104.06 | 100.27 | 103.92 | -3.64 | 3.64 |
| Paper making material; paper and paperboard, articles | 100 | 108.01 | 101.51 | 104.28 | -6.02 | 2.73 |
| Textiles and textile articles | 100 | 102.95 | 106.03 | 107.76 | 2.99 | 1.64 |
| Footwear, headgear, umbrellas, sunshades, whips etc. | 100 | 123.98 | 124.73 | 122.22 | 0.61 | -2.01 |
| Articles of stone, plaster, cement, asbestos, mica, ceramic | 100 | 101.40 | 108.38 | 109.44 | 6.89 | 0.98 |
| Pearls, precious and semi-precious stones, precious metals | 100 | 99.41 | 105.88 | 100.70 | 6.51 | -4.89 |
| Base metals and articles of base metals | 100 | 106.24 | 104.92 | 101.75 | -1.25 | -3.03 |
| Boilers, machinery and appliances; parts thereof | 100 | 104.03 | 110.31 | 101.57 | 6.04 | -7.93 |
| Vehicles, aircraft and parts thereof; vessels etc. | 100 | 106.34 | 105.06 | 110.04 | -1.21 | 4.74 |
| Miscellaneous manufactured articles | 100 | 108.26 | 101.61 | 100.74 | -6.14 | -0.85 |
| All commodity Group Import Price Index | 100 | 104.38 | 105.23 | 100.93 | 0.81 | -4.08 |

Table 2 Export price indexes and percent changes of all Commodities: Oct-Dec 2019, [2018 Jan=100]

| Description | JAN 2018 | Ind | lex Nov 2019 | Dec 2019 | Percentage change (monthly | | |
|--|---------------|----------|-----------------|-----------|----------------------------|----------|--|
| Description | 37 11 1_20 10 | 001_2017 | 1101_2017 | D CC_2017 | Oct_2019 | Nov_2019 | |
| | | | | | to | to | |
| | | | | | Nov_2019 | Dec_2019 | |
| Live animals; animal products | 100 | 105.00 | 107.71 | 104.24 | 2.58 | -3.22 | |
| Vegetable products | 100 | 105.19 | 105.40 | 106.49 | 0.21 | 1.03 | |
| Animal and vegetable fats and oils and other cleavage prod. | 100 | 108.16 | 110.07 | 108.01 | 1.77 | -1.87 | |
| Prepared foodstuffs; beverages, spirits and vinegar; tobacco | 100 | 108.69 | 102.00 | 104.46 | -6.15 | 2.42 | |
| Mineral products | 100 | 107.34 | 106.07 | 104.53 | -1.18 | -1.45 | |
| Products of the chemical and allied industries | 100 | 108.06 | 109.72 | 104.84 | 1.53 | -4.45 | |
| Plastic, rubber and articles thereof | 100 | 108.71 | 109.50 | 101.57 | 0.72 | -7.24 | |
| Raw hides and skins, leather, furskins etc.; saddlery | 100 | 101.74 | 102.94 | 102.40 | 1.18 | -0.53 | |
| Wood and articles of wood, wood charcoal and articles | 100 | 102.01 | 98.83 | 101.11 | -3.13 | 2.31 | |
| Paper making material; paper and paperboard, articles | 100 | 97.22 | 95.99 | 96.85 | -1.27 | 0.90 | |
| Textiles and textile articles | 100 | 92.39 | 100.32 | 97.75 | 8.58 | -2.56 | |
| Footwear, headgear, umbrellas, sunshades, whips etc. | 100 | 99.02 | 100.02 | 101.15 | 1.00 | 1.13 | |
| Articles of stone, plaster, cement, asbestos, mica, ceramic | 100 | 104.01 | 103.51 | 103.81 | -0.48 | 0.29 | |
| Base metals and articles of base metals | 100 | 103.87 | 97.62 | 99.23 | -6.02 | 1.65 | |
| Boilers, machinery and appliances; parts thereof | 100 | 102.36 | 101.06 | 99.92 | -1.27 | -1.12 | |
| Vehicles, aircraft and parts thereof; vessels etc. | 100 | 97.39 | 101.89 | 101.89 | 4.62 | 0.00 | |
| Miscellaneous manufactured articles | 100 | 104.54 | 99.60 | 91.43 | -4.73 | -8.20 | |
| All commodity Group Export Price Index | 100 | 107.28 | 105.99 | 104.51 | -1.20 | -1.40 | |

Table3 Terms Of Trade by commodity Oct-Dec 2019, [2018 Jan=100]

| | | | | Pe | rcentage change (month | ly) |
|---|----------|----------|----------|----------|------------------------|----------------------|
| Commodity Group | JAN_2018 | Oct_2019 | Nov_2019 | Dec_2019 | Oct_2019 to Nov_2019 | Nov_2019 to Dec_2019 |
| Live animals; animal products | 100 | 98.64 | 104.03 | 104.70 | 5.46 | 0.65 |
| Vegetable products | 100 | 96.69 | 95.98 | 103.02 | -0.73 | 7.33 |
| Animal and vegetable fats and oils and other cleavage products. | 100 | 102.25 | 105.89 | 104.81 | 3.56 | -1.02 |
| Prepared foodstuffs; beverages, spirits and vinegar; tobacco | 100 | 98.82 | 100.78 | 104.14 | 1.98 | 3.33 |
| Mineral products | 100 | 104.03 | 101.07 | 106.54 | -2.85 | 5.42 |
| Products of the chemical and allied industries | 100 | 105.56 | 108.10 | 102.44 | 2.40 | -5.24 |
| Plastic, rubber and articles thereof | 100 | 103.29 | 111.51 | 101.58 | 7.96 | -8.90 |
| Raw hides and skins, leather, furskins etc.; saddlery | 100 | 100.98 | 102.47 | 99.41 | 1.48 | -2.99 |
| Wood and articles of wood, wood charcoal and articles | 100 | 98.03 | 98.56 | 97.29 | 0.54 | -1.28 |
| Paper making material; paper and paperboard, articles | 100 | 90.01 | 94.56 | 92.87 | 5.05 | -1.78 |
| Textiles and textile articles | 100 | 89.74 | 94.62 | 90.71 | 5.43 | -4.13 |
| Footwear, headgear, umbrellas, sunshades, whips etc. | 100 | 79.87 | 80.19 | 82.76 | 0.39 | 3.21 |
| Articles of stone, plaster, cement, asbestos, mica, ceramic | 100 | 102.58 | 95.51 | 94.85 | -6.89 | -0.68 |
| Base metals and articles of base metals | 100 | 97.77 | 93.04 | 97.52 | -4.83 | 4.82 |
| Boilers, machinery and chemical appliances; parts thereof | 100 | 98.39 | 91.61 | 98.38 | -6.89 | 7.39 |
| Vehicles, aircraft and parts thereof; vessels etc. | 100 | 91.58 | 96.98 | 92.59 | 5.89 | -4.53 |
| Miscellaneous manufactured articles | 100 | 96.56 | 98.02 | 90.76 | 1.51 | -7.41 |
| All Products Terms of Trade | 100 | 102.77 | 100.73 | 103.54 | -1.99 | 2.80 |

Table 4 Export price indexes by Region, all Regions-Oct-Dec 2019, [2018 Jan=100]

| | | Index | | | | | |
|-------------------------------|----------|----------|----------|----------|----------------------|----------|--|
| REGION | JAN_2018 | Oct_2019 | Nov_2019 | Dec_2019 | Percentage (month | _ | |
| | | | | | Oct_2019 | Nov_2019 | |
| | | | | | to | to | |
| | | | | | Nov_2019 | Dec_2019 | |
| | | | | | | | |
| AFRICA | 100 | 104.72 | 107.36 | 104.63 | 2.51 | -2.54 | |
| AMERICA | 100 | 101.18 | 102.01 | 99.57 | 0.83 | -2.40 | |
| ASIA | 100 | 108.17 | 109.21 | 107.26 | 0.97 | -1.79 | |
| EUROPE | 100 | 109.21 | 104.91 | 104.29 | -3.93 | -0.59 | |
| OCEANIA | 100 | 103.02 | 102.93 | 102.93 | -0.10 | 0.00 | |
| All Region group Export index | 100 | 107.28 | 105.99 | 104.51 | -1.20 | -1.40 | |

Table 5 import price indexes by Region and percent changes: Oct-Dec 2019, [2018 Jan=100]

| | | Inde | | | | |
|-------------------------------|----------|----------|----------|----------|------------|------------------|
| | JAN_2018 | Oct_2019 | Nov_2019 | Dec_2019 | Percentage | change (monthly) |
| REGION | | | | | Oct_2019 | Nov_2019 |
| REGION | | | | | to | to |
| | | | | | Nov_2019 | Dec_2019 |
| | | | | | | |
| | | | | | | |
| AFRICA | 100 | 104.57 | 107.3 | 103.9 | 2.59 | -3.11 |
| AMERICA | 100 | 101.72 | 107.4 | 103.1 | 5.59 | -4.03 |
| ASIA | 100 | 106.23 | 104.5 | 102.5 | -1.58 | -1.94 |
| EUROPE | 100 | 103.65 | 105.2 | 99.1 | 1.47 | -5.74 |
| OCEANIA | 100 | 101.17 | 102.5 | 100.4 | 1.30 | -2.03 |
| All Region group Import index | 100 | 104.38 | 105.23 | 100.93 | 0.81 | -4.08 |

Table 6 Terms Of Trade by (REGIONS) Oct-Dec 2019, [2018 Jan=100]

| CONTINENT | JAN_2018 | Oct_2019 | Nov_2019 | Dec_2019 |
|---------------------------|----------|----------|----------|----------|
| AFRICA | 100 | 100.14 | 100.07 | 100.66 |
| AMERICA | 100 | 99.47 | 94.99 | 96.61 |
| ASIA | 100 | 101.83 | 104.46 | 104.63 |
| EUROPE | 100 | 105.36 | 99.75 | 105.19 |
| OCEANIA | 100 | 101.83 | 100.43 | 102.51 |
| All Region Terms of Trade | 100 | 102.77 | 100.73 | 103.54 |

Table 7 MERCHANDISE TRADE BY TOP FIVE PARTNERS AND BY MAJOR COMMODITIES (N'million) Q4, 2019

| | INDIA | | | | |
|---|---|---|--|--|--|
| | | EXPORT | | | IMPORT |
| Product code | Product description | Value (N) | Product code | Product description | Value (N) |
| 2709000000 | Petroleum oils and oils obtained from bituminous minerals, crude | 592,588.10 | 9018190000 | Other electro-diagnostic apparatus nes | 845,612.6 |
| 2711110000 | Natural gas, liquefied | 20,602.12 | 8711201000 | Imported motorcycles and cycles, imported CKD by established manufacturers >50cc<=250cc | 90,516.5 |
| 1207400000 | Sesamum seeds, whether or not broken | 6,644.34 | 2710191100 | Kerosene type jet fuel | 50,261.8 |
| 2710990000 | Other Petroleum oils from Bituminuos minerals containing by weight > 70% | 6,241.71 | 2710192100 | Gas Oil | 11,398.7 |
| 7601200000 | Aluminium alloys, unwrought | 670.11 | 3004909000 | Other a | 8,443.7 |
| 4001220000 | Technically specified natural rubber, in primary forms or in plates, etc | 384.41 | 8544600000 | Other Electric conductors for a voltage exceeding 1000 V | 7,686.2 |
| 0801310000 7403210000 | Cashew nuts, in shell Brass, unwrought | 197.66 173.28 | 2827200000 | Calcium chloride Vaccines for human medicine | 7,102.0 5,258.6 |
| 4113100000 | Leather further prepared after tanning/crusting without wool on of goats | 161.96 | 3002200000 8504409000 | Other static converters not specified | 4,850.3 |
| 0801320000 | Cashew nuts, shelled | 139.28 | 8544491000 | Almenec insulated cables, metallic part made of 7 strands of diameter 3.15mm and 3.55mm | 4,796.9 |
| 0001020000 | Casierrinas, sienea | 107.20 | 0511171000 | 7 interior installed cases, metallic partitioned of 7 studies of diameter of 25 interior of the cases | 1,770.7 |
| | | | | | |
| | CDAIN | | • | | |
| | SPAIN | | | | |
| | | EXPORT | | | IMPORT |
| Product code | Product description | Value (N) | Product code | Product description | Value (N) |
| 2709000000 | Petroleum oils and oils obtained from bituminous minerals, crude | 425,160.4 | 3817000000 | Mixed alkylbenzenes &mixed alkylanaphthalenes, other than those of heading 27.07 or 29.02 | 5,959.2 |
| 2711110000 | Natural gas, liquefied | 65,419.6 | 2202901000 | Beverages containing high doses of caffeine of the kind Energy drinks | 2,628.2 |
| 4113100000 | Leather further prepared after tanning/crusting without wool on of goats | 1,298.6 | 2520100000 | Gypsum; anhydrite whether or not coloured, with/without small quantities of accelerators | 1,733.0 |
| 4001220000 | Technically specified natural rubber, in primary forms or in plates, etc | 558.0 | 8525600000 | Transmission apparatus incorporating reception apparatus | 1,391.7 |
| 1801000000 | GOOD FERMENTED NIGERIAN COCOA BEANS - MAIN CROP 2015/2016 | 418.2 | 2713200000 | Petroleum bitumen | 1,307.6 |
| 1803200000 | Cocoa paste, wholly or partly defatted | 221.0 | 9026100000 | Instruments & apparatus for measuring/checking the flow or level of liquids | 1,232.8 |
| 7403110000 | Cathodes and sections of cathodes of refined copper | 167.0 | 6908900000 | Glazed ceramic flags and paving, hearth or wall tiles, etc, nes | 1,159.6 |
| 1802000000 | Cocoa shells, husks, skins and other cocoa waste | 113.7 | 8441100000 | Cutting machines for paper pulp, paper or paperboard | 837.6 |
| 0306170000 | Other Frozen shrimps and prawns | 112.6 | 8428100000 | Lifts and skip hoists | 695.9 |
| 1804000000 | Cocoa butter, fat and oil | 101.3 | 3302100000 | Mixtures of odoriferous substances Of a kind used in the food or drink industries | 675.1 |
| | | | | | |
| | | ļ | ļ | <u> </u> | |
| | FRANCE | | | | |
| | | EXPORT | | | IMPORT |
| Product code | Product description | Value (N) | Product code | Product description | Value (N) |
| 2709000000 | Petroleum oils and oils obtained from bituminous minerals, crude | 268,186.4 | 3004909000 | Other antibiotics | 80,395.85 |
| 2711110000 | Natural gas, liquefied | 102,312.9 | 2710115000 | Motor Spirit ordinary | 27,019.97 |
| 4001220000 | Technically specified natural rubber, in primary forms or in plates, etc | 543.5 | 2710193100 | Lubricating oils to be mixed | 2,146.20 |
| 0306170000 | Other Frozen shrimps and prawns | 323.4 | 1107100000 | Malt, not roasted | 1,317.35 |
| | | | 7304290000 | Other, of stainless steel | 1,122.15 |
| | | | 8542310000 | Processors & controllers, whether or not combined with memories, converters, I | 1,105.07 |
| | | | 3907200000 | Other polyethers, in primary forms, nes | 1,070.37 |
| | | | 9032900000 | Parts and accessories of automatic regulating devices of 90.32 | 1,003.95 |
| | | | 3811210000 | Additives for lubricating oils with petroleum oils/oils obtained from bitumi | 838.61 |
| | | | 7304220000 | Other tubes, pipes and hollow profiles of a kind used for oil or gas pipelin | |
| | | | | | 815.96 |
| | | | | | 815.96 |
| | | | | | 815.96 |
| | | | | | 815.96 |
| | | | | | 815.96 |
| | NETHERLANDS | | | | 815.96 |
| 1 | PETHERLANDS | | | | |
| , | | EXPORT | | | IMPORT |
| Product code | Product description | Value (N) | Product code | Product description | IMPORT Value (N) |
| 2709000000 | Product description Petroleum oils and oils obtained from bituminous minerals, crude | Value (N) 333,680.5 | 2710115000 | Motor Spirit ordinary | IMPORT Value (N) 305,554.38 |
| 2709000000 1801000000 | Product description Petroleum oils and oils obtained from bituminous minerals, crude GOOD FERMENTED NIGERIAN COCOA BEANS - MAIN CROP 2015/2016 | Value (N) 333,680.5 12,333.6 | 2710115000 2710192100 | Motor Spirit ordinary Gas Oil | IMPORT Value (N) 305,554.38 48,484.41 |
| 2709000000 1801000000 2711290000 | Product description Petroleum oils and oils obtained from bituminous minerals, crude GOOD FERMENTED NIGERIAN COCOA BEANS - MAIN CROP 2015/2016 Other petroleum gases etc in gaseous state | Value (N) 333,680.5 12,333.6 5,314.3 | 2710115000 2710192100 3004909000 | Motor Spirit ordinary Gas Oil Other antibiotics | IMPORT Value (N) 305,554.38 48,484.41 29,553.43 |
| 2709000000 1801000000 2711290000 0306170000 | Product description Petroleum oils and oils obtained from bituminous minerals, crude GOOD FERMENTED NIGERIAN COCOA BEANS - MAIN CROP 2015/2016 Other petroleum gases etc in gaseous state Other Frozen shrimps and prawns | Value (N) 333,680.5 12,333.6 5,314.3 1,517.6 | 2710115000 2710192100 3004909000 0303680000 | Motor Spirit ordinary Gas Oil Other antibiotics Blue whitings (Micromesistius poutassou, Micromesistius australis) meat, frozen. | IMPORT Value (N) 305,554.38 48,484.41 29,553.43 9,230.88 |
| 2709000000 1801000000 2711290000 0306170000 1801001100 | Product description Petroleum oils and oils obtained from bituminous minerals, crude GOOD FERMENTED NIGERIAN COCOA BEANS - MAIN CROP 2015/2016 Other petroleum gases etc in gaseous state Other Frozen shrimps and prawns Superior quality raw cocoa beans | Value (N) 333,680.5 12,333.6 5,314.3 1,517.6 1,447.5 | 2710115000 2710192100 3004909000 0303680000 2710191100 | Motor Spirit ordinary Gas Oil Other antibiotics Blue whitings (Micromesistius poutassou, Micromesistius australis) meat, frozen. Kerosene type jet fuel | IMPORT Value (N) 305,554.38 48,484.41 29,553.43 9,230.88 8,434.67 |
| 2709000000 1801000000 2711290000 0306170000 1801001100 1803200000 | Product description Petroleum oils and oils obtained from bituminous minerals, crude GOOD FERMENTED NIGERIAN COCOA BEANS - MAIN CROP 2015/2016 Other petroleum gases etc in gaseous state Other Frozen shrimps and prawns Superior quality raw cocoa beans Cocoa paste, wholly or partly defatted | Value (N) 333,680.5 12,333.6 5,314.3 1,517.6 1,447.5 863.8 | 2710115000 2710192100 3004909000 0303680000 2710191100 0303510000 | Motor Spirit ordinary Gas Oil Other antibiotics Blue whitings (Micromesistius poutassou, Micromesistius australis) meat, frozen. Kerosene type jet fuel Herrings (Clupea harengus, Clupea pallasii) | IMPORT Value (N) 305,554.38 48,484.41 29,553.43 9,230.88 8,434.67 5,616.08 |
| 2709000000 1801000000 2711290000 0306170000 1801001100 1803200000 1207400000 | Product description Petroleum oils and oils obtained from bituminous minerals, crude GOOD FERMENTED NIGERIAN COCOA BEANS - MAIN CROP 2015/2016 Other petroleum gases etc in gaseous state Other Frozen shrimps and prawns Superior quality raw cocoa beans Cocoa paste, wholly or partly defatted Sesamum seeds, whether or not broken | Value (N) 333,680.5 12,333.6 5,314.3 1,517.6 1,447.5 863.8 348.5 | 2710115000 2710192100 3004909000 0303680000 2710191100 0303510000 0402211000 | Motor Spirit ordinary Gas Oil Other antibiotics Blue whitings (Micromesistius poutassou, Micromesistius australis) meat, frozen. Kerosene type jet fuel Herrings (Clupea harengus, Clupea pallasii) Milk & cream in powder> 1.5% fat not contain sweetening matter specially made for infants | IMPORT Value (N) 305,554.38 48,484.41 29,553.43 9,230.88 8,434.67 5,616.08 5,128.86 |
| 2709000000 1801000000 2711290000 0306170000 1801001100 1803200000 1207400000 1803100000 | Product description Petroleum oils and oils obtained from bituminous minerals, crude GOOD FERMENTED NIGERIAN COCOA BEANS - MAIN CROP 2015/2016 Other petroleum gases etc in gaseous state Other Frozen shrimps and prawns Superior quality raw cocoa beans Cocoa paste, wholly or partly defatted Sesamum seeds, whether or not broken Cocoa paste, not defatted | Value (N) 333,680.5 12,333.6 5,314.3 1,517.6 1,447.5 863.8 348.5 229.1 | 2710115000 2710192100 3004909000 0303680000 2710191100 0303510000 0402211000 3815120000 | Motor Spirit ordinary Gas Oil Other antibiotics Blue whitings (Micromesistius poutassou, Micromesistius australis) meat, frozen. Kerosene type jet fuel Herrings (Clupea harengus, Clupea pallasii) Milk & cream in powder > 1.5% fat not contain sweetening matter specially made for infants Supported catalysts with precious metal or its compounds as the active substance | IMPORT Value (N) 305,554.38 48,484.41 29,553.43 9,230.88 8,434.67 5,616.08 5,128.86 3,072.17 |
| 270900000 1801000000 2711290000 0306170000 1801001100 1803200000 1207400000 1803100000 4001220000 | Product description Petroleum oils and oils obtained from bituminous minerals, crude GOOD FERMENTED NIGERIAN COCOA BEANS - MAIN CROP 2015/2016 Other petroleum gases etc in gaseous state Other Frozen shrimps and prawns Superior quality raw cocoa beans Cocoa paste, wholly or partly defatted Sesamum seeds, whether or not broken Cocoa paste, not defatted Technically specified natural rubber, in primary forms or in plates, etc | Value (N) 333,680.5 12,333.6 5,314.3 1,517.6 1,447.5 863.8 348.5 229.1 199.1 | 2710115000 2710192100 3004909000 0303680000 2710191100 0303510000 0402211000 3815120000 2710193100 | Motor Spirit ordinary Gas Oil Other antibiotics Blue whitings (Micromesistius poutassou, Micromesistius australis) meat, frozen. Kerosene type jet fuel Herrings (Clupea harengus, Clupea pallasii) Milk & cream in powder > 1.5% fat not contain sweetening matter specially made for infants Supported catalysts with precious metal or its compounds as the active substance Lubricating oils to be mixed | IMPORT Value (N) 305,554.38 48,484.41 29,553.43 9,230.88 8,434.67 5,616.08 5,128.86 3,072.17 2,908.67 |
| 2709000000 1801000000 2711290000 0306170000 1801001100 1803200000 1207400000 1803100000 | Product description Petroleum oils and oils obtained from bituminous minerals, crude GOOD FERMENTED NIGERIAN COCOA BEANS - MAIN CROP 2015/2016 Other petroleum gases etc in gaseous state Other Frozen shrimps and prawns Superior quality raw cocoa beans Cocoa paste, wholly or partly defatted Sesamum seeds, whether or not broken Cocoa paste, not defatted | Value (N) 333,680.5 12,333.6 5,314.3 1,517.6 1,447.5 863.8 348.5 229.1 | 2710115000 2710192100 3004909000 0303680000 2710191100 0303510000 0402211000 3815120000 | Motor Spirit ordinary Gas Oil Other antibiotics Blue whitings (Micromesistius poutassou, Micromesistius australis) meat, frozen. Kerosene type jet fuel Herrings (Clupea harengus, Clupea pallasii) Milk & cream in powder > 1.5% fat not contain sweetening matter specially made for infants Supported catalysts with precious metal or its compounds as the active substance | IMPORT Value (N) 305,554.38 48,484.41 29,553.43 9,230.88 8,434.67 5,616.08 5,128.86 3,072.17 |
| 270900000 1801000000 2711290000 0306170000 1801001100 1803200000 1207400000 1803100000 4001220000 | Product description Petroleum oils and oils obtained from bituminous minerals, crude GOOD FERMENTED NIGERIAN COCOA BEANS - MAIN CROP 2015/2016 Other petroleum gases etc in gaseous state Other Frozen shrimps and prawns Superior quality raw cocoa beans Cocoa paste, wholly or partly defatted Sesamum seeds, whether or not broken Cocoa paste, not defatted Technically specified natural rubber, in primary forms or in plates, etc | Value (N) 333,680.5 12,333.6 5,314.3 1,517.6 1,447.5 863.8 348.5 229.1 199.1 | 2710115000 2710192100 3004909000 0303680000 2710191100 0303510000 0402211000 3815120000 2710193100 | Motor Spirit ordinary Gas Oil Other antibiotics Blue whitings (Micromesistius poutassou, Micromesistius australis) meat, frozen. Kerosene type jet fuel Herrings (Clupea harengus, Clupea pallasii) Milk & cream in powder > 1.5% fat not contain sweetening matter specially made for infants Supported catalysts with precious metal or its compounds as the active substance Lubricating oils to be mixed | IMPORT Value (N) 305,554.38 48,484.41 29,553.43 9,230.88 8,434.67 5,616.08 5,128.86 3,072.17 2,908.67 |
| 270900000 1801000000 2711290000 0306170000 1801001100 1803200000 1207400000 1803100000 4001220000 | Product description Petroleum oils and oils obtained from bituminous minerals, crude GOOD FERMENTED NIGERIAN COCOA BEANS - MAIN CROP 2015/2016 Other petroleum gases etc in gaseous state Other Frozen shrimps and prawns Superior quality raw cocoa beans Cocoa paste, wholly or partly defatted Sesamum seeds, whether or not broken Cocoa paste, not defatted Technically specified natural rubber, in primary forms or in plates, etc | Value (N) 333,680.5 12,333.6 5,314.3 1,517.6 1,447.5 863.8 348.5 229.1 199.1 | 2710115000 2710192100 3004909000 0303680000 2710191100 0303510000 0402211000 3815120000 2710193100 | Motor Spirit ordinary Gas Oil Other antibiotics Blue whitings (Micromesistius poutassou, Micromesistius australis) meat, frozen. Kerosene type jet fuel Herrings (Clupea harengus, Clupea pallasii) Milk & cream in powder > 1.5% fat not contain sweetening matter specially made for infants Supported catalysts with precious metal or its compounds as the active substance Lubricating oils to be mixed | IMPORT Value (N) 305,554.38 48,484.41 29,553.43 9,230.88 8,434.67 5,616.08 5,128.86 3,072.17 2,908.67 |
| 270900000 1801000000 2711290000 0306170000 1801001100 1803200000 1207400000 1803100000 4001220000 | Product description Petroleum oils and oils obtained from bituminous minerals, crude GOOD FERMENTED NIGERIAN COCOA BEANS - MAIN CROP 2015/2016 Other petroleum gases etc in gaseous state Other Frozen shrimps and prawns Superior quality raw cocoa beans Cocoa paste, wholly or partly defatted Sesamum seeds, whether or not broken Cocoa paste, not defatted Technically specified natural rubber, in primary forms or in plates, etc | Value (N) 333,680.5 12,333.6 5,314.3 1,517.6 1,447.5 863.8 348.5 229.1 199.1 | 2710115000 2710192100 3004909000 0303680000 2710191100 0303510000 0402211000 3815120000 2710193100 | Motor Spirit ordinary Gas Oil Other antibiotics Blue whitings (Micromesistius poutassou, Micromesistius australis) meat, frozen. Kerosene type jet fuel Herrings (Clupea harengus, Clupea pallasii) Milk & cream in powder > 1.5% fat not contain sweetening matter specially made for infants Supported catalysts with precious metal or its compounds as the active substance Lubricating oils to be mixed | IMPORT Value (N) 305,554.38 48,484.41 29,553.43 9,230.88 8,434.67 5,616.08 5,128.86 3,072.17 2,908.67 |
| 270900000 1801000000 2711290000 0306170000 1801001100 1803200000 1207400000 1803100000 4001220000 | Product description Petroleum oils and oils obtained from bituminous minerals, crude GOOD FERMENTED NIGERIAN COCOA BEANS - MAIN CROP 2015/2016 Other petroleum gases etc in gaseous state Other Frozen shrimps and prawns Superior quality raw cocoa beans Cocoa paste, wholly or partly defatted Sesamum seeds, whether or not broken Cocoa paste, not defatted Technically specified natural rubber, in primary forms or in plates, etc Cocoa butter, fat and oil | Value (N) 333,680.5 12,333.6 5,314.3 1,517.6 1,447.5 863.8 348.5 229.1 199.1 | 2710115000 2710192100 3004909000 0303680000 2710191100 0303510000 0402211000 3815120000 2710193100 | Motor Spirit ordinary Gas Oil Other antibiotics Blue whitings (Micromesistius poutassou, Micromesistius australis) meat, frozen. Kerosene type jet fuel Herrings (Clupea harengus, Clupea pallasii) Milk & cream in powder > 1.5% fat not contain sweetening matter specially made for infants Supported catalysts with precious metal or its compounds as the active substance Lubricating oils to be mixed | IMPORT Value (N) 305,554.38 48,484.41 29,553.43 9,230.88 8,434.67 5,616.08 5,128.86 3,072.17 2,908.67 |
| 270900000 1801000000 2711290000 0306170000 1801001100 1803200000 1207400000 1803100000 4001220000 | Product description Petroleum oils and oils obtained from bituminous minerals, crude GOOD FERMENTED NIGERIAN COCOA BEANS - MAIN CROP 2015/2016 Other petroleum gases etc in gaseous state Other Frozen shrimps and prawns Superior quality raw cocoa beans Cocoa paste, wholly or partly defatted Sesamum seeds, whether or not broken Cocoa paste, not defatted Technically specified natural rubber, in primary forms or in plates, etc | Value (N) 333,680.5 12,333.6 5,314.3 1,517.6 1,447.5 863.8 348.5 229.1 199.1 | 2710115000 2710192100 3004909000 0303680000 2710191100 0303510000 0402211000 3815120000 2710193100 | Motor Spirit ordinary Gas Oil Other antibiotics Blue whitings (Micromesistius poutassou, Micromesistius australis) meat, frozen. Kerosene type jet fuel Herrings (Clupea harengus, Clupea pallasii) Milk & cream in powder > 1.5% fat not contain sweetening matter specially made for infants Supported catalysts with precious metal or its compounds as the active substance Lubricating oils to be mixed | IMPORT Value (N) 305,554.38 48,484.41 29,553.43 9,230.88 8,434.67 5,616.08 5,128.86 3,072.17 2,908.67 |
| 2709000000 1801000000 2711290000 0306170000 1801001100 1803200000 1207400000 1803100000 4001220000 | Product description Petroleum oils and oils obtained from bituminous minerals, crude GOOD FERMENTED NIGERIAN COCOA BEANS - MAIN CROP 2015/2016 Other petroleum gases etc in gaseous state Other Frozen shrimps and prawns Superior quality raw cocoa beans Cocoa paste, wholly or partly defatted Sesamum seeds, whether or not broken Cocoa paste, not defatted Technically specified natural rubber, in primary forms or in plates, etc Cocoa butter, fat and oil | Value (N) 333,680.5 12,333.6 5,314.3 1,517.6 1,447.5 863.8 348.5 229.1 199.1 | 2710115000 2710192100 3004909000 0303680000 2710191100 0303510000 0402211000 3815120000 2710193100 | Motor Spirit ordinary Gas Oil Other antibiotics Blue whitings (Micromesistius poutassou, Micromesistius australis) meat, frozen. Kerosene type jet fuel Herrings (Clupea harengus, Clupea pallasii) Milk & cream in powder > 1.5% fat not contain sweetening matter specially made for infants Supported catalysts with precious metal or its compounds as the active substance Lubricating oils to be mixed | IMPORT Value (N) 305,554.38 48,484.41 29,553.43 9,230.88 8,434.67 5,616.08 5,128.86 3,072.17 2,908.67 |
| 2709000000 1801000000 2711290000 0306170000 1801001100 1803200000 1207400000 1803100000 4001220000 | Product description Petroleum oils and oils obtained from bituminous minerals, crude GOOD FERMENTED NIGERIAN COCOA BEANS - MAIN CROP 2015/2016 Other petroleum gases etc in gaseous state Other Frozen shrimps and prawns Superior quality raw cocoa beans Cocoa paste, wholly or partly defatted Sesamum seeds, whether or not broken Cocoa paste, not defatted Technically specified natural rubber, in primary forms or in plates, etc Cocoa butter, fat and oil | Value (N) 333,680.5 12,333.6 5,314.3 1,517.6 1,447.5 863.8 348.5 229.1 199.1 | 2710115000 2710192100 3004909000 0303680000 2710191100 0303510000 0402211000 3815120000 2710193100 | Motor Spirit ordinary Gas Oil Other antibiotics Blue whitings (Micromesistius poutassou, Micromesistius australis) meat, frozen. Kerosene type jet fuel Herrings (Clupea harengus, Clupea pallasii) Milk & cream in powder > 1.5% fat not contain sweetening matter specially made for infants Supported catalysts with precious metal or its compounds as the active substance Lubricating oils to be mixed | IMPORT Value (N) 305,554.38 48,484.41 29,553.43 9,230.88 8,434.67 5,616.08 5,128.86 3,072.17 2,908.67 1,764.12 |
| 270900000 180100000 271129000 0306170000 1801001100 1207400000 1803100000 4001220000 180400000 | Product description Petroleum oils and oils obtained from bituminous minerals, crude GOOD FERMENTED NIGERIAN COCOA BEANS - MAIN CROP 2015/2016 Other petroleum gases etc in gaseous state Other Frozen shrimps and prawns Superior quality raw cocoa beans Cocoa paste, wholly or partly defatted Sesamum seeds, whether or not broken Cocoa paste, not defatted Technically specified natural rubber, in primary forms or in plates, etc Cocoa butter, fat and oil | Value (N) 333,680.5 12,333.6 5,314.3 1,517.6 1,447.5 863.8 348.5 229.1 199.1 135.1 | 2710115000 2710192100 3004909000 0303680000 2710191100 0303510000 0402211000 3815120000 2710193100 8419890000 | Motor Spirit ordinary Gas Oil Other antibiotics Blue whitings (Micromesistius poutassou, Micromesistius australis) meat, frozen. Kerosene type jet fuel Herrings (Clupea harengus, Clupea pallasii) Milk & cream in powder >1.5% fat not contain sweetening matter specially made for infants Supported catalysts with precious metal or its compounds as the active substance Lubricating oils to be mixed Other machinery, plant and equipment | IMPORT Value (N) 305,554.38 48,484.41 29,553.43 9,230.88 8,434.67 5,616.08 5,128.86 3,072.17 2,908.67 1,764.12 |
| 2709000000 1801000000 2711290000 0306170000 1801001100 1207400000 1803100000 4001220000 1804000000 | Product description Petroleum oils and oils obtained from bituminous minerals, crude GOOD FERMENTED NIGERIAN COCOA BEANS - MAIN CROP 2015/2016 Other petroleum gases etc in gaseous state Other Frozen shrimps and prawns Superior quality raw cocoa beans Cocoa paste, wholly or partly defatted Sesamum seeds, whether or not broken Cocoa paste, not defatted Technically specified natural rubber, in primary forms or in plates, etc Cocoa butter, fat and oil CHINA Product description | Value (N) 333,680.5 12,333.6 5,314.3 1,517.6 1,447.5 863.8 348.5 229.1 199.1 135.1 EXPORT Value (N) | 2710115000 2710192100 3004909000 0303680000 2710191100 0303510000 0402211000 3815120000 2710193100 8419890000 | Motor Spirit ordinary Gas Oil Other antibiotics Blue whitings (Micromesistius poutassou, Micromesistius australis) meat, frozen. Kerosene type jet fuel Herrings (Clupea harengus, Clupea pallasii) Milk & cream in powder >1.5% fat not contain sweetening matter specially made for infants Supported catalysts with precious metal or its compounds as the active substance Lubricating oils to be mixed Other machinery, plant and equipment | IMPORT Value (N) 305,554.38 48,484.41 29,553.43 9,230.88 8,434.67 5,616.08 5,128.86 3,072.17 2,908.67 1,764.12 |
| 270900000 1801000000 2711290000 0306170000 1801001100 1803200000 1207400000 1803100000 4001220000 1804000000 Product code 2709000000 | Product description Petroleum oils and oils obtained from bituminous minerals, crude GOOD FERMENTED NIGERIAN COCOA BEANS - MAIN CROP 2015/2016 Other petroleum gases etc in gaseous state Other Frozen shrimps and prawns Superior quality raw cocoa beans Cocoa paste, wholly or partly defatted Sesamum seeds, whether or not broken Cocoa paste, not defatted Technically specified natural rubber, in primary forms or in plates, etc Cocoa butter, fat and oil CHINA Product description Petroleum oils and oils obtained from bituminous minerals, crude | Value (N) 333,680.5 12,333.6 5,314.3 1,517.6 863.8 348.5 229.1 199.1 135.1 EXPORT Value (N) 74,951.6 | 2710115000 2710192100 3004909000 0303680000 2710191100 0303510000 0402211000 3815120000 2710193100 8419890000 | Motor Spirit ordinary Gas Oil Other antibiotics Blue whitings (Micromesistius poutassou, Micromesistius australis) meat, frozen. Kerosene type jet fuel Herrings (Clupea harengus, Clupea pallasii) Milk & cream in powder > 1.5% fat not contain sweetening matter specially made for infants Supported catalysts with precious metal or its compounds as the active substance Lubricating oils to be mixed Other machinery, plant and equipment Product description Other tube or pipe fittings of stainless steel not specified. | IMPORT Value (N) 305,554.38 48,484.41 29,553.43 9,230.88 8,434.67 5,616.08 5,128.86 3,072.17 2,908.67 1,764.12 IMPORT Value (N) 51,464.41 |
| 270900000 1801000000 2711290000 0306170000 1801001100 1803200000 1207400000 1803100000 4001220000 1804000000 Product code 2709000000 2711110000 | Product description Petroleum oils and oils obtained from bituminous minerals, crude GOOD FERMENTED NIGERIAN COCOA BEANS - MAIN CROP 2015/2016 Other petroleum gases etc in gaseous state Other Frozen shrimps and prawns Superior quality raw cocoa beans Cocoa paste, wholly or partly defatted Sesamum seeds, whether or not broken Cocoa paste, not defatted Technically specified natural rubber, in primary forms or in plates, etc Cocoa butter, fat and oil CHINA Product description Petroleum oils and oils obtained from bituminous minerals, crude Natural gas, liquefied | Value (N) 333,680.5 12,333.6 5,314.3 1,517.6 863.8 348.5 229.1 199.1 135.1 EXPORT Value (N) 74,951.6 50,648.6 | 2710115000 2710192100 3004909000 303680000 2710191100 0303510000 0402211000 3815120000 2710193100 8419890000 | Motor Spirit ordinary Gas Oil Other antibiotics Blue whitings (Micromesistius poutassou, Micromesistius australis) meat, frozen. Kerosene type jet fuel Herrings (Clupea harengus, Clupea pallasii) Milk & cream in powder > 1.5% fat not contain sweetening matter specially made for infants Supported catalysts with precious metal or its compounds as the active substance Lubricating oils to be mixed Other machinery, plant and equipment Product description Other tube or pipe fittings of stainless steel not specified. Imported motorcycles and cycles, imported CKD by established manufacturers > 50cc<=250cc | IMPORT Value (N) 305,554,38 48,484,41 29,553,43 9,230,88 8,434,67 5,616,08 5,128,86 3,072,17 2,908,67 1,764,12 IMPORT Value (N) 51,464,41 37,509,47 |
| 270900000 1801000000 2711290000 0306170000 1801001100 1803200000 1207400000 1803100000 4001220000 1804000000 Product code 2709000000 2711110000 2711290000 | Product description Petroleum oils and oils obtained from bituminous minerals, crude GOOD FERMENTED NIGERIAN COCOA BEANS - MAIN CROP 2015/2016 Other petroleum gases etc in gaseous state Other Frozen shrimps and prawns Superior quality raw cocoa beans Cocoa paste, wholly or partly defatted Sesamum seeds, whether or not broken Cocoa paste, not defatted Technically specified natural rubber, in primary forms or in plates, etc Cocoa butter, fat and oil CHINA Product description Petroleum oils and oils obtained from bituminous minerals, crude Natural gas, liquefied Other petroleum gases etc in gaseous state | Value (N) 333,680.5 12,333.6 5,314.3 1,517.6 1,447.5 863.8 348.5 229.1 199.1 135.1 EXPORT Value (N) 74,951.6 50,648.6 10,590.2 | 2710115000 2710192100 3004909000 0303680000 2710191100 0303510000 0402211000 3815120000 2710193100 8419890000 Product code 7307290000 8711201000 8415101000 | Motor Spirit ordinary Gas Oil Other antibiotics Blue whitings (Micromesistius poutassou, Micromesistius australis) meat, frozen. Kerosene type jet fuel Herrings (Clupea harengus, Clupea pallasii) Milk & cream in powder > 1.5% fat not contain sweetening matter specially made for infants Supported catalysts with precious metal or its compounds as the active substance Lubricating oils to be mixed Other machinery, plant and equipment Product description Other tube or pipe fittings of stainless steel not specified. Imported motorcycles and cycles, imported CKD by established manufacturers > 50cc<=250cc Air conditioning machine, Window/wall types, selfcontained/splitsystem, Presented CKD | IMPORT Value (N) 305,554.38 48,484.41 29,553.43 9,230.88 8,434.67 5,616.08 5,128.86 3,072.17 2,908.67 1,764.12 IMPORT Value (N) 51,464.41 37,509.47 24,333.19 |
| 2709000000 1801000000 27111290000 0306170000 1801001100 1803200000 1207400000 1803100000 4001220000 1804000000 Product code 2709000000 2711110000 27111290000 12074000000 | Product description Petroleum oils and oils obtained from bituminous minerals, crude GOOD FERMENTED NIGERIAN COCOA BEANS - MAIN CROP 2015/2016 Other petroleum gases etc in gaseous state Other Frozen shrimps and prawns Superior quality raw cocoa beans Cocoa paste, wholly or partly defatted Sesamum seeds, whether or not broken Cocoa paste, not defatted Technically specified natural rubber, in primary forms or in plates, etc Cocoa butter, fat and oil CHINA Product description Petroleum oils and oils obtained from bituminous minerals, crude Natural gas, liquefied Other petroleum gases etc in gaseous state Sesamum seeds, whether or not broken | Value (N) 333,680.5 12,333.6 5,314.3 1,517.6 1,447.5 863.8 348.5 229.1 199.1 135.1 EXPORT Value (N) 74,951.6 50,648.6 10,590.2 5,357.9 | 2710115000 2710192100 3004909000 0303680000 2710191100 0303510000 0402211000 3815120000 2710193100 8419890000 Product code 7307290000 8711201000 8415101000 8517620000 | Motor Spirit ordinary Gas Oil Other antibiotics Blue whitings (Micromesistius poutassou, Micromesistius australis) meat, frozen. Kerosene type jet fuel Herrings (Clupea harengus, Clupea pallasii) Milk & cream in powder > 1.5% fat not contain sweetening matter specially made for infants Supported catalysts with precious metal or its compounds as the active substance Lubricating oils to be mixed Other machinery, plant and equipment Product description Other tube or pipe fittings of stainless steel not specified. Imported motorcycles and cycles, imported CKD by established manufacturers > 50cc<=250cc Air conditioning machine, Window/wall types, selfcontained/splitsystem, Presented CKD Machines 4 the reception,conversion & transmission or regeneration of voice, images or | IMPORT Value (N) 305,554.38 48,484.41 29,553.43 9,230.88 8,434.67 5,616.08 5,128.86 3,072.17 2,908.67 1,764.12 IMPORT Value (N) 51,464.41 37,509.47 24,333.19 21,460.62 |
| 2709000000 1801000000 2711290000 0306170000 1801001100 1207400000 1803100000 1803100000 1804000000 1804000000 2711110000 2711110000 2711290000 1207400000 1207400000 | Product description Petroleum oils and oils obtained from bituminous minerals, crude GOOD FERMENTED NIGERIAN COCOA BEANS - MAIN CROP 2015/2016 Other petroleum gases etc in gaseous state Other Frozen shrimps and prawns Superior quality raw cocoa beans Cocoa paste, wholly or partly defatted Sesamum seeds, whether or not broken Cocoa paste, not defatted Technically specified natural rubber, in primary forms or in plates, etc Cocoa butter, fat and oil CHINA Product description Petroleum oils and oils obtained from bituminous minerals, crude Natural gas, liquefied Other petroleum gases etc in gaseous state Sesamum seeds, whether or not broken Sesame oil and its fractions | Value (N) 333,680.5 12,333.6 5,314.3 1,517.6 1,447.5 863.8 348.5 229.1 199.1 135.1 EXPORT Value (N) 74,951.6 50,648.6 10,590.2 5,357.9 1,800.6 | 2710115000 2710192100 3004909000 0303680000 2710191100 0303510000 0402211000 3815120000 2710193100 8419890000 Product code 7307290000 8415101000 8415101000 8517620000 8464900000 | Motor Spirit ordinary Gas Oil Other antibiotics Blue whitings (Micromesistius poutassou, Micromesistius australis) meat, frozen. Kerosene type jet fuel Herrings (Clupea harengus, Clupea pallasii) Milk & cream in powder >1.5% fat not contain sweetening matter specially made for infants Supported catalysts with precious metal or its compounds as the active substance Lubricating oils to be mixed Other machinery, plant and equipment Product description Other tube or pipe fittings of stainless steel not specified. Imported motorcycles and cycles, imported CKD by established manufacturers >50cc<=250cc Air conditioning machine, Window/wall types, selfcontained/splitsystem, Presented CKD Machines 4 the reception, conversion & transmission or regeneration of voice, images or Other machine-tools for working stone, ceramics, concrete, etc | IMPORT Value (N) 305,554.38 48,484.41 29,553.43 9,230.88 8,434.67 5,616.08 5,128.86 3,072.17 2,908.67 1,764.12 IMPORT Value (N) 51,464.41 37,509.47 24,333.19 21,460.62 21,318.36 |
| 270900000 180100000 2711290000 0306170000 1801001100 1207400000 1803100000 1803100000 4001220000 1804000000 1804000000 1804000000 1804000000 1804000000 1804000000 18040000000000 | Product description Petroleum oils and oils obtained from bituminous minerals, crude GOOD FERMENTED NIGERIAN COCOA BEANS - MAIN CROP 2015/2016 Other petroleum gases etc in gaseous state Other Frozen shrimps and prawns Superior quality raw cocoa beans Cocoa paste, wholly or partly defatted Sesamum seeds, whether or not broken Cocoa paste, not defatted Technically specified natural rubber, in primary forms or in plates, etc Cocoa butter, fat and oil CHINA Product description Petroleum oils and oils obtained from bituminous minerals, crude Natural gas, liquefied Other petroleum gases etc in gaseous state Sesamum seeds, whether or not broken Sesame oil and its fractions Lead ores and concentrates | Value (N) 333,680.5 12,333.6 5,314.3 1,517.6 1,447.5 863.8 348.5 229.1 199.1 135.1 EXPORT Value (N) 74,951.6 50,648.6 10,590.2 1,800.6 1,159.8 | 2710115000 2710192100 3004909000 0303680000 2710191100 0303510000 0402211000 3815120000 2710193100 8419890000 Product code 7307290000 8711201000 884154101000 88164900000 88464900000 88514401000 | Motor Spirit ordinary Gas Oil Other antibiotics Blue whitings (Micromesistius poutassou, Micromesistius australis) meat, frozen. Kerosene type jet fuel Herrings (Clupea harengus, Clupea pallasii) Milk & cream in powder >1.5% fat not contain sweetening matter specially made for infants Supported catalysts with precious metal or its compounds as the active substance Lubricating oils to be mixed Other machinery, plant and equipment Product description Other tube or pipe fittings of stainless steel not specified. Imported motorcycles and cycles, imported CKD by established manufacturers >50cc<=250cc Air conditioning machine, Window/wall types, selfcontained/splitsystem, Presented CKD Machines 4 the reception, conversion & transmission or regeneration of voice, images or Other machine-tools for working stone, ceramics, concrete, etc Solar cells whether or not in modules or made up into panels | IMPORT Value (N) 305,554.38 48,484.41 29,553.43 9,230.88 8,434.67 5,616.08 5,128.86 3,072.17 2,908.67 1,764.12 IMPORT Value (N) 51,464.41 37,509.47 24,333.19 21,460.62 21,318.36 18,182.61 |
| 270900000 1801000000 2711290000 0306170000 1801001100 1803200000 1207400000 1803100000 4001220000 1804000000 27111290000 27111290000 1207400000 2607000000 2711120000 | Product description Petroleum oils and oils obtained from bituminous minerals, crude GOOD FERMENTED NIGERIAN COCOA BEANS - MAIN CROP 2015/2016 Other petroleum gases etc in gaseous state Other Frozen shrimps and prawns Superior quality raw cocoa beans Cocoa paste, wholly or partly defatted Sesamum seeds, whether or not broken Cocoa paste, not defatted Technically specified natural rubber, in primary forms or in plates, etc Cocoa butter, fat and oil CHINA Product description Petroleum oils and oils obtained from bituminous minerals, crude Natural gas, liquefied Other petroleum gases etc in gaseous state Sesamum seeds, whether or not broken Sesame oil and its fractions Lead ores and concentrates Propane, liquefied | Value (N) 333,680.5 12,333.6 5,314.3 1,517.6 863.8 348.5 229.1 199.1 135.1 EXPORT Value (N) 74,951.6 50,648.6 10,590.2 5,357.9 1,800.6 1,159.8 1,025.7 | 2710115000 2710192100 3004909000 303680000 2710191100 0303510000 0402211000 3815120000 2710193100 8419890000 8711201000 8817620000 8817620000 88464900000 88464900000 8841401000 3907600061 | Motor Spirit ordinary Gas Oil Other antibiotics Blue whitings (Micromesistius poutassou, Micromesistius australis) meat, frozen. Kerosene type jet fuel Herrings (Clupea harengus, Clupea pallasii) Milk & cream in powder > 1.5% fat not contain sweetening matter specially made for infants Supported catalysts with precious metal or its compounds as the active substance Lubricating oils to be mixed Other machinery, plant and equipment Product description Other tube or pipe fittings of stainless steel not specified. Imported motorcycles and cycles, imported CKD by established manufacturers >50cc<=250cc Air conditioning machine, Window/wall types, selfcontained/splitsystem, Presented CKD Machines 4 the reception, conversion & transmission or regeneration of voice, images or Other machine-tools for working stone, ceramics, concrete, etc Solar cells whether or not in modules or made up into panels Amorphous PET chips | IMPORT Value (N) 305,554.38 48,484.41 29,553.43 9,230.88 8,434.67 5,616.08 5,128.86 3,072.17 2,908.67 1,764.12 IMPORT Value (N) 51,464.41 37,509.47 24,333.19 21,460.62 21,318.36 18,182.61 17,683.40 |

TECHNICAL NOTES

Terms of Trade: The terms of trade for Nigeria are calculated as the value of its exports as percent of the value of its imports. An increase in the terms of trade means that the value of its export is increasing relative to the value of imports. The country can afford to buy more imports with the revenue from its exports. For example an increase in the price of oil increases (improves) the terms of Trade for the oil exporting Countries and lowers it for the other Countries.

Commodity price: A commodity price index is a weighted average of selected commodity prices. It is an index that tracks a basket of commodities to measure their performance. Export and Import Price Indices (XMPIs) measure the overall change in the prices of transactions in goods and services between the residents of an economic territory and residents of the rest of the world. A price index assumes a value of 100, in the reference period. The values of the index for other periods of time show the percentage change in prices from the reference period.

Export price index: The export price index (EPI) tracks changes in the prices that Nigerian firms receive for the products they export. Increases in the EPI are normally due to either stronger demand abroad or higher production costs in Nigeria. Generally only increases in the EPI due to robust international demand are beneficial to the Nigerian economy as a whole. Export Price Indexes - Products have been classified by the Harmonized Tariff Schedule.

Import price index: The import price index (IPI) tracks changes in the prices paid for goods imported to Nigeria. The import price index becomes useful in determining whether a change in import volume has actually sprung from a higher foreign demand or from a real increase in prices for foreign goods. Import Price Indexes - Products have been classified by the Harmonized Tariff Schedule.

Data sources: Trade in goods statistics compilation by NBS is largely from secondary data source which includes; the Nigerian Customs Service (NCS) through the Nigeria Integrated Customs Information System (NICIS), Nigerian National Petroleum Corporation (NNPC), Petroleum Products Pricing and Regulatory Agency (PPPRA), Nigeria Liquefied Natural Gas Ltd (NLNG), Central Bank of Nigeria (CBN), Cobalt International Services Ltd, Carmine Assayer Ltd Inspection Services, Nerolli Technology, Nigerian Export Processing Zone Agency (NEPZA), Oil and Gas Free Zone Agency (OGFZA), Nigerian Electricity Regulatory Commission (NERC), Federal Airports Authority of Nigeria (FAAN), Nigeria Civil Aviation Authority (NCAA) and Nigerian Ports Authority (NPA). They include government and non government shipment of goods, and exclude military, diplomatic and consular installations abroad, Nigeria goods returned to Nigeria by its Armed forces, Personal and household effects of travelers and in-transit shipments.

The Laspeyers index formula was used in the calculation of the import and export trade indices. The series use a base year of 2018 Jan = 100.

ACKNOWLEDGEMENTS/CONTACTS

Acknowledgements

We acknowledge our technical partners, Proshare in the design, concept and production of this publication.



Contact Us

@nigerianstat

- **f** NBSNigeria
- www.nigerianstat.gov.ng

- Head Office Address

 Plot 762, Independence Avenue, Central Business District, FCT, Abuja Nigeria.
- +234 803 386 5388
- feedback@nigerianstat.gov.ng