Consumer Price Index March 2017

(BASE PERIOD NOVEMBER 2009= 100)

Report Date: April 2017

| | Data Source: National Bureau of Statistics | |
|-------------------|--|---|
| Brief Methodology | | 1 |
| | | |
| All Items Index | | _ |



Content

| Food Index | 6 |
|-----------------------------|----|
| All Items Less Farm Produce | 6 |
| Infographics | 8 |
| Statistical News | 12 |
| Acknowledgements/Contacts | 24 |

Brief Methodology

The CPI measures the average change over time in prices of goods and services consumed by people for dayto-day living. The construction of the CPI combines economic theory, sampling and other statistical techniques using data from other surveys to produce a weighted measure of average price changes in the Nigerian economy. The weighting occurs to capture the importance of the selected commodities in the entire index. The production of the CPI requires skills of economists, statisticians, computer scientists, data collectors and others.

Key in the construction of the price index is the selection of the market basket of goods and services. Every month, 10,534 informants spread across the country provide price data for the computation of the CPI. The market items currently comprise of 740 goods and services regularly priced.

The first stage in the calculation of the CPI is the collection of prices on each item (740 goods and services) from outlets in each sector (rural or urban) for each state. Prices are then averaged for each item per sector across the state. The next step is to use the average price to calculate the basic index for each commodity: The current year price of each commodity is compared with a base year's price to obtain a relative price.

Next we use the Laspeyres formula to compute an aggregated index for each class (which has a multitude of commodities which have similar consumption purposes): Here the sum of the product of weights (obtained from the expenditure survey) and relative prices for each item is divided by the sum of the weight of the items in that class, and the result multiplied by 100 gives the required index number. This index number is still classified according to the urban or rural classification sector for each of the 36 states and the FCT. This yields 85 classes then 48 groups which are then reclassified into 12 Divisions to derive:

- 1. The country composite index
- 2. The Urban National index
- 3. The Rural National index
- 4. The Combined Urban and Rural State Composite index

The survey methodology generates 3774 all items indices for all states and the FCT.

This edition of the Statistical News contains the revised Consumer Price Index (CPI) based on Nigeria Living Standard Survey (NLSS) 2003/2004. The consumption expenditure data were re-valued to November 2009, which is the base period for the revised CPI.

The May 2003 and September 1985 based indices are being continued using factors derived from the new CPI. These indices will yield the same price change for any commodity group contained in all the series.

A new sub index – Imported Food Index- is available in the revised CPI.

Note: The urban and rural indices were weighted with the ratio of their populations to the national i.e. 0.455 and 0.545 respectively to compute the composite indices at the 12 Classification of Individual Consumption by Purpose (COICOP) functions and all items levels. This may cause variance between a recalculated all items index using the weights published on table 2 and the published all items index because the published weights were computed only from consumption expenditure survey result. The following breakdown highlights a non-exhaustive listofthe components of thecurrent CPI:

The following breakdown highlights a non-exhaustive list of the components of the current CPI:

| FOOD AND NON-ALCOHOLIC | Food | Bread and cereals | Meat | Fish | Milk, cheese and eggs | Oils and fats |
|--|---------|-------------------|------------------------------|---------------------|-----------------------|---------------|
| BEVERAGES | Fruit | Vegetables | Potatoes, Yam & other tubers | Food products n.e.c | Coffee, tea and cocoa | Soft drinks |
| ALCOHOLIC BEVERAGES, TOBACCO AND KOLA | Spirits | Wi | ne | Tobacco | Narco | otics |







Motor cars



Motor cycles



Bicycl as



Vehicle spare parts



Fuels and lubricants for personal transportation



Maintenance and repair of personal transport



Passenger transport by road



Passenger transport by air



Passenger transport by sea and inland waterways

COMMUNICATION







Postal services



Audio-visual, photographic and information processing equipment





Photographic development





Telephone and telefax equipment



Musical instrument



Recreational and sporting services



Telephone and telefax services

Games of chance

EDUCATION

RESTAURANTS AND HOTELS



Books & stationery





Accommodation services

MISCELLANEOUS GOODS AND SERVICES



Hairdressing salons and personal grooming establishments



Appliances, articles and products for personal care



Jewellery, clocks and watches



Insurance



Other services

All Items Index

On a Headline basis, the Consumer Price Index (CPI) which measures inflation increased by 17.26 percent (year-on-year) albeit at a slower pace in March 2017, 0.52 percent points lower from the rate recorded in February (17.78) percent. This is the second consecutive month of a decline in the headline CPI on a year on year basis, representing the effects of stabilizing prices in already high food and non-food pricesas well asfavourable base effects over 2016prices. It is also indicative of early effects of a strengthened naira in the foreign exchange rate market.

Price Increases were recorded in all COICOP divisions that yield the Headline Index. However, the major divisions responsible for accelerating the pace of the increase in the headline index were Housing, Water, Electricity, Gas and Other Fuel, Education, Food and Alcholoic Beverages, Clothing and Footware and Transportation Services.

On a month-on-month basis, the Headline index increased by 1.72 percent in March 2017, 0.23 percent points higher from the rate recorded in February.

The Food Index increased by 18.44 percent (year-on-year) in March, slightly down 0.09 percent points from rate recorded in February (18.53) percent driven by increases in the prices of bread, cereals, meat, fish, potatoes, yams and other tubers and wine, while the slowest increase in food prices year on year were recorded by Soft Drinks, Fruits, Coffee, Tea and Cocoa.

It should be noted that the Headline Index is made up of the Core Index and Farm Produce items. As. Processed Foods are included in both the Core and Food sub-indices; this Implies that these sub-indices are not mutually-exclusive.

Price movements recorded by All Items less farm produce or Core sub-index rose by 15.40 percent (yearon-year) in March, down by 0.60 percent points from rate recorded in February (16.00) percent.

During the month, the highest increases were seen in Miscellaneous services relating to the dwelling, electricity, solid fuels, clothing materials and other articles of clothing, Liquid fuel, Spirits as well as Fuels and lubricants for personal transport equipment.

The Urban index rose by 18.27 percent (year-on-year) in March from 18.57 percent recorded in February, and the Rural index increased by 16.47 percent in March from 16.98 percent in February.

On month-on-month basis, the urban index rose by 1.76 percent in March from 1.52 percent recorded in February, while the rural index rose by 1.69 percent in March from 1.47 percent in February.

The corresponding twelve-month year-on-year average percentage change for the urban index increased from 18.42 percent in February to 18.79 percent in March, while the corresponding rural index also increased from 15.70 percent in February to 16.05 percent in March.

Core = All Items - FarmProduce

Food Index

COMPOSITION OF THE MAJOR INDEX AND SUB-INDICES

All Items = Farm Produce +Core index Food = Farm Produce +Processed Foods

The Composite Food Index rose by 18.44 percent in March 2017. The rise in the index was caused by increases in prices of Potatoes, yam and other tubers, Bread and cereals, Meat, Milk, cheese and eggs.

On a month-on-month basis, the Food sub-index increased by 2.21 percent in March, up by 0.22 percent points from 1.99 percent recorded in February.

The average annual rate of change of the Food sub-index for the twelve-month period ending in March 2017 over

All Items Less Farm Produce

the previous twelve-month average was 16.60 percent, 0.47 percent points from the average annual rate of change recorded in February (16.13 percent).

The "All Items Less Farm Produce" or Core sub-index, which excludes the prices of volatile agricultural produce eased by 15.4 percent during the month, 0.60 percent points from 16.00 percent recorded in March as all key divisions which contributes to the index increased.

On a month-on-month basis, the Core sub-index increased by 1.32 percent in March, 0.22 percent points higher from 1.10 percent recorded in February. The highest increases were recorded in Miscellaneous services relating

to the dwelling, electricity, books and stationaries, solid fuels, clothing materials and other articles of clothing, Liquid fuel, Spirits and Fuels and lubricants for personal transport equipment.

The average 12-month annual rate of rise of the index was recorded at 16.68 percent for the twelve-month period ending in March 2017, 0.24 percent points higher from the twelve-month rate of change recorded in February.



HEADLINE CPI IN MARCH 2017 ROSE BY

17.26%

1.72%

YEAR-ON-YEAR (FROM 17.78% IN FEBRUAR¥2017) MONTH-ON-MONTH (FROM 1.49% IN FEBRUAR)2017)

HIGHEST INCREASE RECORDED IN



Housing



Water



Electricity



Gas and Other fuel



Education



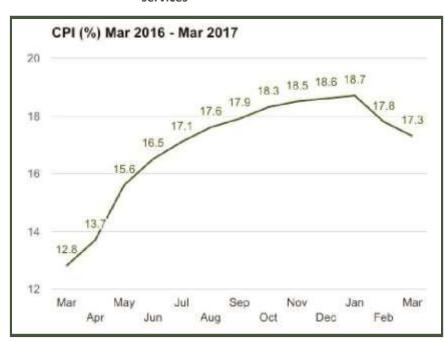
Food and Alcoholic Clothing and services



Transportation beverages



footwear





FOOD SUB-INDEX IN MARCH 2017 ROSE BY

18.44%

2.21%

YEAR-ON-YEAR (FROM 18.53% IN FEBRUAR¥2017) MONTH-ON-MONTH (FROM 1.99% IN FEBRUAR**½**017)

The CPI (Consumer Price Index) measures the average change over time in prices of goods and services consumed by people for day-to-day living i.e it measures the inflation rate

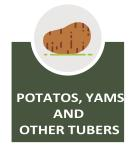
HIGHEST INCREASE RECORDED IN













SLOWEST INCREASES RECORDED IN



The CPI (Consumer Price Index) measures the average change over time in prices of goods and services consumed by people for day-to-day living i.e it measures the inflation rate



CORE SUB-INDEX IN MARCH 2017 ROSE BY

15.4%

YEAR-ON-YEAR (FROM 16.00% IN FEBRUAR¥2017) 1.32%


MONTH-ON-MONTH (FROM 1.10% IN FEBRUAR)2017)

HIGHEST INCREASE RECORDED IN




















URBAN INDEX IN MARCH 2017 ROSE BY



18.27%

YEAR-ON-YEAR (FROM 18.57% IN FEBRUAR¥2017) 1.76%

MONTH-ON-MONTH (FROM 1.52% IN FEBRUAR)2017)

The CPI (Consumer Price Index) measures the average change over time in prices of goods and services consumed by people for day-to-day living i.e it measures the inflation rate The CPI (Consumer Price Index) measures the average change over time in prices of goods and services consumed by people for day-to-day living i.e it measures the inflation rate

RURAL INDEX INMARCH 2017 ROSE BY



16.47%

YEAR-ON-YEAR (FROM 16.98% IN FEBRUAR¥2017) 1.69%

MONTH-ON-MONTH (FROM 1.47% IN FEBRUAR)2017)



| | | (Farm l | All Praduce + A | l Items Inde III Items Le | | oduce) | | ems Less F ludes Proc | | 200 | (Farm P | Food roduce + P | d rocessed F | ood) |
|-----------|------|---------|-------------------------|-------------------------------|------------------------------|-----------------------------------|---------|-------------------------------|------------------------------|-----------------------------------|---------|-------------------------------|--------------------------|-----------------------------------|
| | | Monthly | 12- Month Average | Manth- on change (%) | Year- on change (%) | Month average change (%) | Monthly | Month- on change (%) | Year- on change (%) | Month average change (%) | Monthly | Month- on change (%) | Year-on change (%) | Month average change (%) |
| Weights** | | 1000.0 | | | | | 513.10 | | | | 507.06 | | | |
| 2009 | Jan | 90.15 | 86.02 | 0.55 | 14.03 | 12.03 | 91.14 | -0.11 | 8.01 | 5.52 | Bg.46 | 0.92 | 28.44 | 16.54 |
| | Feb | 90:83 | 86.99 | 0.75 | 14.58 | 12.57 | 91.68 | 0.50 | 7.18 | 5-59 | 90.22 | 0.84 | 20.04 | 27.45 |
| | Mar | 91.36 | 87.94 | 0.59 | 14.37 | 13.10 | 91.98 | 0.33 | 11.84 | 6.51 | 90.94 | 0.81 | 16.23 | 17.74 |
| | Apr | 91.90 | 88.84 | 0.59 | 13.27 | 13.51 | 92.52 | 0.59 | 10.85 | 7.30 | 91.62 | 0.74 | 15.34 | 17.8 |
| | May | 93-59 | 89.75 | 1.84 | 13.21 | 13.79 | 94.19 | 1.80 | 9.88 | 7.85 | 93.50 | 2.05 | 25.74 | 17.9 |
| | June | 95.32 | 90.55 | 1.85 | 11.19 | 13.69 | 95.32 | 1.20 | 8.47 | 8.26 | 95.60 | 2.25 | 23.14 | 27.5 |
| | July | 97.29 | 91.36 | 2.07 | 11.09 | 23.44 | 96.80 | 2.55 | 8.28 | 8.55 | 97.87 | 2.37 | 12.87 | 16.8 |
| | Aug | 98.39 | 92.18 | 1.13 | 11.05 | 13.31 | 97.27 | 0.49 | 8.04 | 8.91 | 98.90 | 1.05 | 12.75 | 26.2 |
| | Sep | 98.88 | 92.95 | 0.50 | 10.39 | 13.07 | 98.09 | 0.85 | 7:43 | 8.94 | 99-49 | 0.60 | 22.47 | 15.8 |
| | Oct | 99:35 | 93.81 | 0.48 | 11.59 | 12.80 | 98.87 | 0.79 | 8.93 | 9.02 | 99.92 | 0.44 | 13.52 | 15.4 |
| | Nov | 100.00 | 94-73 | 0.65 | 12.37 | 12.61 | 100.00 | 1.14 | 10.70 | 9.14 | 100.00 | 0.08 | 13.48 | 15.0 |
| | Dec | 102.15 | 95:77 | 2.15 | 13.93 | 12.54 | 101.50 | 1.50 | 11.25 | 9.23 | 102.40 | 2.40 | 15.52 | 14.8 |
| 2010 | Jan | 103.13 | 96.85 | 0.96 | 14.40 | 12.59 | 102.14 | 0.63 | 12.06 | 9-57 | 103.70 | 1.27 | 15.92 | 14.6 |
| | Feb | 305.04 | 98.03 | 1.85 | 15.65 | 12.70 | 104.50 | 2.32 | 13.98 | 10.14 | 104.84 | 1.10 | 0 16.21 | 16.4 |
| | Mar | 104-90 | 99.16 | -0.14 | 14.81 | 12.76 | 104.31 | -0.37 | 13.18 | 10.27 | 105.30 | 0.44 | | 14-3 |
| | Apr | 105.72 | 100.31 | 0.79 | 15.04 | 12.92 | 104.41 | 0.28 | 12.84 | 10.44 | 106.56 | 1.19 | 16.31 | 14.4 |
| | May | 105.68 | 101.72 | -0.04 | 12.91 | 12.80 | 105.22 | 0.78 | 22.71 | 10.60 | 105.68 | -0.83 | 17.02 | 14.2 |



| | | (Farm | Al Produce + A | l Items Ind Il Items Le | Mark Committee of the C | oduce) | 100000000000000000000000000000000000000 | | arm Produ essed Food | | (Farm P | Faac raduce + P | f rocessed F | aad) |
|-----------|-----|---------|-------------------------|-------------------------------|--|-----------------------------------|---|-------------------------------|-------------------------------|-----------------------------------|---------|-------------------------------|--------------------------|-----------------------------------|
| | | Monthly | 12- Month Average | Month- on change (%) | Year- on change (%) | Month average change (%) | Monthly | Month- on change (%) | Year- on change (%6) | Month average change (%) | Monthly | Month- on change (%) | Year-on change (%) | Month average change (%) |
| Weights** | | 1000.0 | | | | | 513.10 | | | | 507.06 | | | |
| | Jun | 108,76 | 102.44 | 2.91 | 24.10 | 13.13 | 107.41 | 2.08 | 12.69 | 10.95 | 109.99 | 4.08 | 25.05 | 14.42 |
| | Jul | 109.94 | 103.50 | 1.08 | 13.00 | 13.28 | 107.72 | 0.29 | 11.29 | 11.19 | 111.61 | 1.47 | 14.04 | 14.51 |
| | Aug | 111.87 | 104.62 | 2.76 | 13.70 | 13.50 | 109.30 | 1.47 | 12.37 | 11.55 | 113.82 | 1.98 | 15.09 | 24.71 |
| | Sep | 112.38 | 105.74 | 0.46 | 13.65 | 13:76 | 110.68 | 1.26 | 12.83 | 12.00 | 113.98 | 0.24 | 14.57 | 14.87 |
| | Oct | 112.72 | 106.86 | 0,30 | 13.45 | 13.92 | 111.89 | 2,10 | 13.17 | 12,35 | 113.98 | 0,00 | 14.07 | 14.91 |
| | Nov | 312.77 | 107.92 | 0.04 | 22.77 | 13.93 | 111.75 | -0.13 | 12.75 | 12.62 | 114.35 | 0.33 | 14.35 | 14.97 |
| | Dec | 114.22 | 108.93 | 1.29 | 11.82 | 13.74 | 112.58 | 0.75 | 10.92 | 12.38 | 115.40 | 0.92 | 12.70 | 14.72 |
| 2011 | Jan | 115.59 | 109.97 | 1.20 | 12.08 | 13.54 | 314.51 | 1.72 | 12.12 | 12.39 | 114.33 | -0.93 | 10.26 | 14.23 |
| | Feb | 116.70 | 130.94 | 0.96 | 11.10 | 13.26 | 115.54 | 0.90 | 10.57 | 12.10 | 117.65 | 2.90 | 12.22 | 13.90 |
| | Mar | 118.30 | 112.05 | 1.37 | 12.78 | 13.00 | 117-45 | 1.65 | 12.81 | 12.08 | 118.12 | 0.40 | 12.17 | 13.61 |
| | Apr | 117.66 | 113.05 | -0.54 | 11.29 | 22.69 | 117.86 | 0.34 | 12.88 | 12.09 | 118.95 | 0.71 | 11.63 | 13.23 |
| | May | 118.73 | 114.14 | 0.91 | 22.35 | 12.65 | 118.90 | 0.89 | 13.01 | 12.20 | 118.55 | -0.34 | 22.18 | 13.15 |
| | Jun | 119.89 | 115.06 | 0.97 | 10.23 | 12.32 | 119.79 | 0.74 | 22.52 | 12.10 | 120.13 | 1.34 | 9.22 | 12.65 |
| | Jul | 120.27 | 115.93 | 0.32 | 9.40 | 12.01 | 120.08 | 0.24 | 12.47 | 12.11 | 120,40 | 0.23 | 7.88 | 12.22 |
| | Aug | 122.27 | 116.79 | 2.67 | 9.30 | 11.64 | 121.17 | 0.91 | 10.86 | 11.98 | 123,68 | 2.72 | 8.66 | 21.57 |



| | | (Farm | Al Produce + A | l Items Ind All Items Le | | oduce) | | | arm Produ essed Fooi | | (Farm P | Faar roduce + P | f rocessed F | ood) |
|-----------|-----|---------|-------------------------|-------------------------------|------------------------------|--|---------|-------------------------------|------------------------------|-----------------------------------|---------|-------------------------------|---------------------------|-----------------------------------|
| | | Monthly | 12- Month Average | Month- on change (%) | Year- on change (%) | 12- Month average change (%) | Monthly | Month- on change (%) | Year- on change (%) | Month average change (%) | Monthly | Month- on change (%) | Year-on change (96) | Month average change (%) |
| Weights** | | 1000.0 | | | | | 513.10 | | | | 507.06 | | | |
| | Sep | 124.00 | 117.76 | 1.41 | 10.34 | 11.36 | 223.48 | 1.91 | -11.57 | 11.88 | 124.78 | 0.89 | 9.48 | 22.15 |
| | Oct | 124.60 | 118.75 | 0.49 | 10.54 | 11.13 | 124.80 | 1.07 | 11.54 | 11.75 | 124.98 | 0.16 | 9.66 | 10.80 |
| | Nov | 134.65 | 119.74 | 0.04 | 10.54 | 10.95 | 124.55 | -0.20 | 11.46 | 11.72 | 125.35 | 0.30 | 9.62 | 10.41 |
| | Dec | 125.97 | 120.72 | 2.06 | 20.28 | 10.83 | 124.76 | 0.17 | 10.82 | 22.72 | 128.12 | 2.21 | 11.02 | 20.30 |
| 2012 | Jan | 130.19 | 122.94 | 3-35 | 12.63 | 10.89 | 129.11 | 3.48 | 12.75 | 11.77 | 129.26 | 0.89 | 13.05 | 10.54 |
| | Feb | 130.55 | 123.09 | 0.28 | 22.87 | 10.95 | 129.30 | 0.14 | 22.90 | 11.87 | 129.10 | -0.13 | 9.73 | 10.34 |
| | Mar | 132.63 | 124.28 | 1.59 | 22:11 | 20.91 | 135.06 | 4.46 | 15.00 | 22.07 | 132.11 | 2.34 | 11.85 | 10.33 |
| | Apr | 132.80 | 125.55 | 0.13 | 12.87 | 22.05 | 135.18 | 0.09 | 14.70 | 22.24 | 132.33 | 0.16 | 11.25 | 10.30 |
| | May | 133.80 | 126.80 | 0.75 | 22.69 | 21.10 | 136.65 | 1.08 | 24.93 | 22.42 | 133:89 | 1.18 | 22,94 | 30.39 |
| | Jun | 135.34 | 128.09 | 1.15 | 12.89 | 11.32 | 137.99 | 0.98 | 15.20 | 12.73 | 134-54 | 0.48 | 11.99 | 10.61 |
| | Jol | 135.66 | 129.37 | 0.24 | 22.80 | 22.60 | 138.14 | 0.11 | 15.04 | 23.03 | 134.96 | 0.32 | 22.09 | 20.96 |
| | Aug | 136.57 | 130.56 | 0.67 | 11.69 | 11.79 | 139.00 | 0.62 | 14.71 | 13-35 | 135-94 | 0.72 | 9.91 | 21.06 |
| | 5ep | 137.95 | 131.73 | 1.01 | 11.25 | 11.86 | 139.66 | 0.47 | 13.10 | 13.47 | 137-47 | 1:12 | 10.16 | 11.10 |
| | Oct | 139.17 | 132.94 | 0.88 | 11.69 | 22.95 | 140.28 | 0.44 | 12.40 | 13.53 | 138.81 | 0.98 | 11.06 | 11.22 |
| | Nov | 140.01 | 134-22 | 0.60 | 12.32 | 12.09 | 140.86 | 0.41 | 13.09 | 13.65 | 139.84 | 0.74 | 22,55 | 31.37 |



| | | /Farm | All Produce + A | l Items Ind | | advera . | | | arm Produ | | (Farm P | Faor roduce + P | d rocessed F | ood) |
|-----------|-----|---------|-------------------------|-------------------------------|------------------------------|--|---------|-------------------------------|------------------------------|--|---------|-------------------------------|--------------------------|-----------------------------------|
| | | Monthly | 12- Month Average | Month- on change (%) | Year- on change (%) | 12- Month average change (%) | Monthly | Month- on change (%) | Year- on change (%) | 12- Month average change (%) | Monthly | Month- on change (%) | Year-on change (%) | Month average change (%) |
| Weights** | | 1000.0 | | | | | 513.10 | | | | 507.06 | | | |
| | Dec | 141.06 | 135.48 | 0.75 | 11.98 | 12.22 | 141.84 | 0,70 | 13.69 | 13.87 | 141.19 | 0.97 | 10.20 | 11.30 |
| 2013 | Jan | 141.94 | 136.46 | p.62 | 9.03 | 11.91 | 143.75 | 1.35 | 21.34 | 13.74 | 142.32 | 0.80 | 10.11 | 11.05 |
| | Feb | 143.00 | 137.50 | 0.75 | 9.54 | 21.70 | 143.76 | 0.00 | 21.28 | 13.66 | 143.26 | 0.66 | 10.97 | 22.15 |
| | Mar | 144.02 | 138.44 | 0.71 | 8.59 | 11.39 | 144.76 | 0.70 | 7.18 | 12.96 | 144.64 | 0.96 | 9.48 | 10.95 |
| | Apr | 144.82 | 139.45 | 0.55 | 9.05 | 21.07 | 144.48 | -0.20 | 6.87 | 12,28 | 145.57 | 0.64 | 10.01 | 10.84 |
| | May | 145.79 | 140.45 | 0.67 | 8.96 | 10.76 | 145.16 | 0.47 | 6.23 | 21.53 | 146.37 | 0.55 | 9.32 | 10.55 |
| | Jun | 146.65 | 141.39 | 0.59 | 8.35 | 10.38 | 145-55 | 0.27 | 5-47 | 10.70 | 147.46 | 0.75 | 9.61 | 10.35 |
| | Jul | 147.44 | 142.37 | 0.54 | 8.68 | 10.05 | 147.23 | 1.16 | 6.58 | 10.01 | 148.45 | 0.67 | 9.99 | 10.19 |
| | Aug | 147.81 | 143.31 | 0.25 | 8.23 | 9.76 | 149.07 | 1.25 | 7.25 | 9.40 | 149.16 | 0.48 | 9.72 | 10.1) |
| | Sep | 148.92 | 144.22 | 0.75 | 7.95 | 9-49 | 150.01 | 0.63 | 7.41 | 8.94 | 150.44 | 0.86 | 9.44 | 10.10 |
| | Oct | 150.04 | 145.13 | 0.75 | 7.81 | 9.17 | 150.91 | 0.60 | 7.58 | 8.55 | 151.65 | 0.80 | 9.25 | 9.95 |
| | Nov | 151.11 | 146.05 | 0.72 | 7-93 | 8.82 | 151.77 | 0.57 | 7-75 | 8.14 | 152.86 | 0.80 | 9.31 | 9.77 |
| | Dec | 152.29 | 146.99 | 0.78 | 7.96 | 8.50 | 153.00 | 0.81 | 7.87 | 7.69 | 154.25 | 0.91 | 9.25 | 9.70 |
| 2014 | Jan | 153.26 | 147.93 | 0.64 | 7.98 | 8.42 | 153,31 | 0.20 | 6.65 | 7.32 | 155.52 | 0.82 | 9.27 | 9.63 |
| 3901150 | Feb | 154.03 | 148.85 | 0.50 | 7.71 | 8.26 8.19 | 154.06 | 0.49 | 7.17 6.84 | 7.00 6.98 | 156.45 | 0.60 | 9.21 | 9.46 |



| | | (Farm | Al Produce + A | l Items Ind All Items Le | | oduce) | | | arm Produ | | (Farm F | Faac Produce + P | | ood) |
|-----------|------|---------|-------------------------|-------------------------------|------------------------------|-----------------------------------|---------|-------------------------------|------------------------------|-----------------------------------|---------|-------------------------------|--------------------------|-----------------------------------|
| | | Manthly | 12- Month Average | Month- on change (%) | Year- on change (%) | Month average change (%) | Monthly | Month- on change (%) | Year- on change (%) | Month average change (%) | Monthly | Month- on change (%) | Year-on change (%) | Month average change (%) |
| Weights** | | 2000.0 | | | | | 513.10 | | | | 507.06 | | | |
| | Apr | 156.19 | 150.73 | 0.62 | 7.85 | 8.09 | 155.32 | 0.43 | 7.51 | 7.03 | 159.27 | 0.79 | 9.41 | 9.42 |
| | May | 157-41 | 151.70 | 0.78 | 7.96 | 8.01 | 156.33 | 0.65 | 7.69 | 7.15 | 160.56 | 0.81 | 9.70 | 9.45 |
| | Jun | 158.62 | 152.70 | 0.77 | 8.17 | 8.00 | 157-37 | 0.67 | 8.12 | 7:37 | 161.88 | 0.82 | 9.78 | 9.46 |
| | Jul | 159.65 | 153.71 | 0.65 | 8.28 | 7.97 | 157.71 | 0.22 | 7.12 | 7.41 | 163.11 | 0.77 | 9.88 | 9.46 |
| | Aug | 160.42 | 154.76 | 0.48 | 8.53 | 8.00 | 158.41 | 0.45 | 6.26 | 7-33 | 164.01 | 0.55 | 9.96 | 9.48 |
| | Sep | 161.31 | 155.80 | 0.55 | 8.32 | 8.03 | 159.43 | 0.64 | 6.28 | 7.23 | 165.00 | 0.60 | 9.68 | 9.50 |
| | Oct | 162.13 | 156.80 | 0.51 | 8.06 | 8.05 | 160.34 | 0.58 | 6.25 | 7.22 | 165.82 | 0.50 | 9.34 | 9.51 |
| | Nov | 163.09 | 157.80 | 0.59 | 7.93 | 8.05 | 161.27 | 0.58 | 6.26 | 6.99 | 166.84 | 0.62 | 9.74 | 9.49 |
| | Dec | 364.44 | 158.81 | 0.82 | 7.98 | 8.05 | 162-53 | 0.78 | 6.22 | 6.85 | 168.37 | 0.92 | 9.25 | 9.48 |
| 2015 | Jan | 165-77 | 159.86 | 0.81 | 8.26 | 8.06 | 163.72 | 0.73 | 6.79 | 6.86 | 169.85 | 0.88 | 9.21 | 9-67 |
| | Feb | 166.90 | 160.93 | 0.68 | 8.36 | 8.22 | 164.83 | 0.68 | 6.99 | 6.85 | 171.10 | 0.74 | 9.36 | 9.49 |
| | Mar | 168.42 | 162.03 | 0.91 | 8.49 | 8.28 | 166.19 | 0.83 | 7.46 | 6.91 | 172.84 | 1.02 | 9.38 | 9.49 |
| | Apr | 169.71 | 163.16 | a.76 | 8.66 | 8.24 | 167.22 | 0.62 | 7.66 | 6.92 | 174-39 | 0.90 | 9.49 | 9.50 |
| | May | 171.58 | 154.34 | 1.10 | 9.00 | 8.33 | 159.23 | 1.20 | 8.25 | 6.97 | 176.27 | 1.08 | 9.78 | 9.51 |
| | June | 173.17 | 165.55 | 0.93 | 9.17 | 8.42 | 170.59 | 0.80 | 8.40 | 7.01 | 178.13 | 1.06 | 10.04 | 9.53 |
| | July | 374-37 | 166.77 | 0.69 | 9.22 | 8.50 | 171.64 | 0.61 | 8.83 | 7.15 | 179.50 | 0.77 | 10.05 | 9.55 |
| | Aug | 175.40 | 168.02 | 0.59 | 9.34 | 8.57 | 172.69 | 0.61 | 9.01 | 7.38 | 180.63 | 0.63 | 20.23 | 9.57 |
| | Sep | 176.46 | 169.29 | 0.61 | 9-39 | 8.66 | 173.66 | 0.56 | 8.93 | 7.61 | 181.78 | 0.64 | 10.17 | 9.61 |
| | Oct | 177.20 | 270.54 | 0.42 | 9.30 | 8.76 | 174-36 | 0.40 | 8.74 | 7.81 | 182.61 | 0.45 | 10.13 | 9.68 |
| | Nov | 178.37 | 171.81 | 0.66 | 9-37 | 8.88 | 275-35 | 0.57 | 8.73 | 8.02 | 184.05 | 0.79 | 10.32 | 9.78 |
| | Dec | 186.10 | 172.12 | 0.99 | 9.55 | 9.01 | 176.71 | 0.78 | 8.73 | 8.22 | 186.20 | 1.16 | 10.59 | 9.90 |



| | | (Farm | Al Produce + A | l Items Ind All Items Le | | oduce) | | ems Less F ludes Proc | | | (Farm ! | Fooi Produce + P | | dod) |
|-----------|-----|---------|-------------------|-------------------------------|------------------------------|-----------------------------------|---------|-------------------------------|------------------------------|-----------------------------------|---------|-------------------------------|--------------------------|-----------------------------------|
| | | Monthly | Month Average | Month- on change (%) | Year- on change (%) | Month average change (%) | Monthly | Month- on change (%) | Year- on change (%) | Month average change (%) | Manthly | Month- on change (%) | Year-on change (%) | Month average change (%) |
| Weights** | | 1000.0 | | | | | 513.10 | | | 1170 | 507.06 | | | |
| 2016 | Jan | 181.71 | 274-45 | 0.87 | 9.62 | 9.23 | 178.19 | 0.84 | 8.84 | 8.39 | 187.92 | 0.93 | 10.64 | 10.02 |
| | Feb | 185.89 | 176.03 | 2.30 | 11.38 | 9.39 | 182.03 | 2.72 | 23.04 | 8.73 | 190.51 | 1.38 | 11.35 | 10.28 |
| | Mar | 189.96 | 177.83 | 2.17 | 12.77 | 9.75 | 186.42 | 1.85 | 12.17 | 9-13 | 194.87 | 2.29 | 12.74 | 30:47 |
| | Apr | 192.99 | 179.77 | 1.61 | 13.72 | 20.28 | 189.55 | 1.68 | 13-35 | 9.61 | 197.40 | 1.30 | 13.19 | 10.79 |
| | May | 198.30 | 182.00 | 2.75 | 15.58 | 20.75 | 294.70 | 2.72 | 25.05 | 10.20 | 202.46 | 2.57 | 14.86 | 11.22 |
| | Jon | 202.70 | 184.37 | 1.71 | 16.48 | 11.37 | 198.27 | 1.83 | 15.22 | 10.86 | 205.39 | 1.44 | 15.30 | 11.62 |
| | Jul | 204.23 | 186.86 | 1.25 | 17.13 | 12.04 | 200.69 | 1.22 | 26.93 | 11:55 | 207.87 | 1.22 | 15.80 | 12.16 |
| | Aug | 206.3 | 186.11 | 1.01 | 17.61 | 22.74 | 202.40 | 0.85 | 37.21 | 12.25 | 210.30 | 2,17 | 26.43 | 12.70 |
| | Sep | 208.0 | 192.1 | 0.8 | 17.85 | 17.5 | 206.3 | 1.0 | 17.7 | 12.98 | 212.0 | 0.8 | 16.62 | 17.74 |
| | Ott | 209.7 | 194.8 | 0.83 | 18.33 | 14.2 | 205.9 | 0.75 | 18.1 | 13.76 | 213.8 | 0.86 | 17.09 | 13.83 |
| | Nov | 211.3 | 197.5 | 0.78 | 18.48 | 15.0 | 207.3 | 0.71 | 28.2 | 14.54 | 215.7 | 0.88 | 17.19 | 14.39 |
| | Dec | 213.6 | 200.3 | 1.05 | 18.55 | 15.7 | 208.6 | 0.62 | 18.1 | 25.32 | 218.6 | 2.33 | 17.39 | 74.95 |
| | Jan | 225.7 | 203.1 | 1.01 | 18.72 | 16.4 | 210.0 | 0.68 | 17.9 | 15.04 | 221.4 | 1.29 | 17.82 | 15.54 |
| | Feb | 218.9 | 210.5 | 2.49 | 17.78 | 37.0 | 212.3 | 1,10 | 16.0 | 15.44 | 225.8 | 1.99 | 18.53 | 16.13 |
| | Mar | 222.7 | 208.6 | 1.72 | 17.26 | 17.3 | 215.1 | 1:32 | 35-4 | 16.68 | 230.8 | 2.22 | 18.44 | 16.60 |



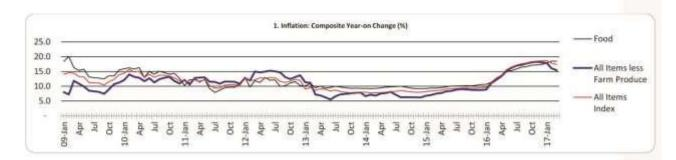




Table 2 Composite Consumer Price Index (Base November 2009 = 200)



| | | All thems | All trems Less Farm Produce. | All Rams Less Farm Produce, and Energy | Imported Food | Food | Food & Mrm. Alcoholic Sav. | Aktriholic Beverage. Tobacco and Kola | Clothing and Footweer | Housing Writer, Electricity, Gas and Other Fuel | Furnishings & Household Equipment Maintenance. | Health | Triensport | Communication | Recontrar & Culture. | Education | Restaurant & Horels | Miscellaneous Goods & Senices | Month-on Phy | Year-on (%) | (%) adicamp and co. |
|--------|-------|-----------|------------------------------|---|---------------|--------|----------------------------|--|-----------------------|--|---|----------|------------|---------------|----------------------|-----------|---------------------|-------------------------------|--------------|-------------|---------------------|
| Weg | pites | 4000 | | 428 s | 474.7 | 000.06 | Saft. | 10.87 | 76.5 | 167.1 | 90.26 | | E | 6.8 | 6.91 | - W. C. | -433 | 16.6 | | | |
| 10.001 | 17/2 | 1000 | 51).1 | 100000 | 132.5 | 907.06 | 1.000000 | 1000 | | 1883 | - | 30 | 65.1 | 77 (E.E.) | Hr.SQ1 | 39.44 | 12.1 | 7.537.5 | (1919) | 60090r | F/047605 |
| 2009 | Jan | 90.15 | 91.14 | 92.55 | | Hy 45 | 89.50 | 97.59 | 97.04 | 92.28 | 87.27 | 97.15 | 91.12 | 97.08 | 93.69 | 88.28 | 99:37 | 93.59 | 0.55 | 14.03 | 12.03 |
| | Feb | 96.83 | 91.68 | 92.55 | | 90.22 | 90.24 | 98.47 | 97.00 | 92.61 | 87.3B | gd-fis | 90:13 | 97.10 | 92.75 | 88.09 | 300.41 | 94-0fi | 9.75 | 14.58 | 12.57 |
| | Mar | 91.36 | 91.98 | 93.14 | | 90:94 | 90.99 | 98.47 | 97.06 | 92.55 | 87.87 | 99.01 | 90.96 | 97.09 | 92,65 | 89.91 | \$10.68 | 94-93 | 0.59 | 34-37 | 13.10 |
| | Apr | 91.00 | 92.52 | 94.06 | | 91.52 | 91.65 | 99.66 | 37.46 | 92.911 | 89.60 | 3111.311 | 94.36 | 97:09 | 53.42 | 89.32 | 101.32 | 95.43 | 0.59 | 13.27 | 13.51 |
| | May | 93.59 | 96-39 | 95.44 | | 93.50 | 93.12 | 99.48 | 95.69 | 66.36 | 88.77 | .99-15 | 95,96 | 97.09 | 54.55 | 92.26 | 300.23 | 94.48 | 1.84 | 13.21 | 13.79 |
| | June | 95.32 | 35.37 | 96.63 | | 95.50 | 95-59 | 99.71 | 97.08 | 96.17 | 89.59 | 100.11 | 94.04 | 97.09 | 95.05 | 92.57 | 303.09 | 97.78 | 1.81 | 31.19 | 13.69 |
| _ | hify | 97.19 | 96.80 | 98 45 | | 97.57 | 97.85 | 101.35 | 97.88 | 98.38 | 99.26 | 101.71 | 92.50 | 39-44 | 96.75 | 93/92 | 38.94 | 18.81 | 1.07 | 11.09 | 13.44 |
| | Aug | 98.39 | 37.27 | 97.74 | | 98.90 | 98.88 | 100.10 | 99.13 | 98.38 | 300:24 | 101.76 | 93.15 | 101.48 | 98.11 | 99.43 | 101.22 | 39.97 | 1.11 | 31.95 | 13.31 |
| | Sep. | g8.88 | 98.09 | 98.52 | | 99.49 | 99.45 | 99.77 | 99.06 | 98.73 | 98.71 | 101.55 | 94.93 | 301.39 | 97-57 | 99.63 | 99.95 | 100.13 | 0:50 | 10.39 | 13.07 |
| | Oct | 99.35 | 98.87 | 99.07 | - COLUMB | 99.92 | 99.93 | 99.68 | 99.62 | 99.51 | 99.08 | 102.32 | 95.99 | 100.47 | 97.54 | 97.73 | 98.99 | 99.72 | 0.48 | 11.59 | 12.60 |
| | Nov | 100.00 | 100.00 | 300.00 | 300.00 | 100,00 | 300.00 | 100.00 | 100.00 | 100.00 | 100.00 | 100.00 | 100.00 | 100.00 | 100.00 | 100.00 | 100.00 | 100.00 | 0.65 | 12.37 | 12.61 |
| | Dec | 103.45 | 101.50 | 101.94 | 101.49 | 103.40 | \$03.69 | 101.87 | 101.51 | 100.13 | 101.68 | 301.81 | 101.77 | 99.99 | 101.87 | 203.49 | 101.59 | 101.74 | 2.15 | 13.93 | 12.54 |
| 2020 | Jan | 103.13 | 302-34 | 102.55 | 101.67 | 103.70 | 103.95 | 102.30 | 307.37 | 100.57 | 203.01 | 102.99 | 103.05 | 99.58 | 102.99 | 103.11 | 106.75 | 103:30 | 0.96 | 14.40 | 12.59 |
| | Feb | 105.04 | 304.50 | 104.99 | 101.23 | 104.84 | 305.42 | 101.65 | 103.41 | 102.32 | 104.66 | 104.50 | 104.69 | 10031 | 39.44 | 106.00 | 106.35 | 105.90 | 1.81 | 15/65 | 11,70 |
| | Mar | 304.90 | 104.11 | 306.59 | 103.00 | 105.30 | 205.35 | 104-30 | 304.48 | 102.20 | 105.66 | 205.26 | 104 85 | 100.63 | 103.26 | 105.50 | 305.56 | 306.43 | 19.34 | 14.81 | 12.76 |
| | Apr | 105.72 | 104.41 | 105.14 | 103.91 | 106.56 | 106.66 | 104.81 | 105.06 | 302.75 | 103.77 | 104.91 | 106.76 | 100.35 | 103.08 | 105,58 | 109.73 | 106:16 | 0.79 | 15.04 | 12.92 |
| | May | 105.68 | 105.23 | 105.52 | 104.94 | 105.68 | 106.21 | 103.77 | 105.87 | 102.12 | 102.51 | 104.50 | 105.17 | 100.11 | 103.25 | 108.61 | 110.08 | 107.15 | -0.04 | 12.91 | 12.89 |
| | Jun | 108.75 | 307.41 | 108.61 | 109.55 | 109:99 | 110.15 | 34.60£ | 209.11 | 104.79 | 110.74 | 108.45 | 107.42 | 101.08 | 107.61 | 106.55 | 106.88 | 109.60 | 3.91 | 14.10 | 13.13 |
| | Jul | 109.94 | 3.07.72 | 50B.84 | 109.19 | 111.61 | 111.98 | 109.55 | 330.31 | 105:13 | 109.02 | 110.27 | 107-45 | 102.57 | 103.96 | 105.71 | 105.04 | 110-66 | 1.08 | 13.00 | 13:28 |
| | Aug | 111.87 | 109.30 | 110.45 | 109.29 | 113.83 | 114-13 | 813.38 | 117.75 | 105.20 | 110.27 | 112.32 | toff.yff | 100.60 | 105.03 | 106.03 | 107.32 | 111,16 | 1.76 | 13.70 | 13.50 |
| | 5ep | 112.38 | 110.68 | 331.71 | 113.55 | 113.98 | 113.53 | 108.95 | 112-41 | 109.88 | 133.30 | 411.97 | 311.18 | 101.82 | 108.35 | 208.36 | 107.11 | 331.76 | 0.46 | 13.65 | 43.76 |
| | Oct | 112.72 | 131.Bu | 111.00 | 114.00 | 113.98 | 114.02 | 111.25 | 112.83 | 110.97 | 213.22 | 114.78 | 307.05 | 307.90 | 109.57 | 110,11 | 108.30 | 110.64 | 0.30 | 12.45 | 13/91 |
| | Nov | 112.77 | 111.75 | 331.33 | 115.09 | 334-35 | 114.26 | 113.16 | 113.01 | 112.61 | 113.10 | 111.11 | 333,72 | 102.00 | 107.76 | 107.59 | 105.17 | 112.80 | 9.04 | 33.77 | 13.93 |



| | | | | | | | | Table 3 | Composi | te Consur | mer Price | index (Ba | se Noven | nber 3009 | × 100) | | | | - | | |
|------|-------|---------|------------------------------|--|----------------|----------|---------------------------|---|-----------------------|--|--|-----------|-----------|---------------|----------------------|-----------|---------------------|--------------------------------|--------------|-------------|----------------------|
| | | Alitems | All terms Leys Farm Produce. | All thems Less Farm Produce, and Energy | Proported Foot | Face | Food & Non Altoholy, Bev. | Alcoholic Beverage, Tobacco and Kole | Clothing and Footmear | Housing Water, Electricity, Gar- and Other Fuel | Furnishings & Pousehold Equipment Maintenance | Health | Transport | Communication | Recreit for & Collum | Etheatton | Restaurant & Horels | Miscellanerus Goods & Services | Month-on (N) | Fear-on (%) | 33-month average (%) |
| Weig | Mes | | | 100 | | | | | 14 | | . , | | 9 | | | | | | | | |
| | 46000 | 3000 | 513.1 | 638.3 | 132.5 | 507.06 | 518 | 10.87 | 76.5 | 107.3 | 100000 | 30 | 65.1 | 6.8 | fi.ga. | 39.44 | 12.1 | 25.6 | 000 | 127,000 | 1000 |
| | Det | 337.55 | 112.58 | 317.49 | 335.39 | 115.40 | 115.46 | 111.90 | 313.66 | 113,19 | 113.25 | 112.75 | 111.54 | 302.35 | 107.75 | 109.14 | 109.59 | 117.05 | 1.39 | 31.82 | 13.76 |
| 2011 | ilan | 115.59 | 334.53 | 133.03 | 96.04 | 114-33 | 118.69 | 110.64 | 114.40 | 113.86 | 113:55 | 111.35 | 109.23 | 103.62 | 35 800 | 130.22 | 110.48 | 113:45 | 1.20 | 12.08 | .43.54 |
| | Feb | 116.70 | 115.54 | 115 50 | 324.02 | 117.65 | 117.93 | 113 41 | 116.04 | 114.73 | 115.61 | 314,66 | 117-21 | 104.89 | 306.30 | 110.59 | 333.27 | 114.18 | 0.95 | 11.10 | 13.16 |
| | Mor | 118.30 | 317-45 | 117.47 | 119.41 | 118.11 | 118.18 | \$12.74 | 110.54 | 115.03 | 115.92 | 117.53 | 115.47 | 105.09 | 107.36 | 111.04 | 111.23 | 111.77 | 1.37 | 11.76 | 13.00 |
| | Apr | 117.66 | 117.86 | 117.94 | 119.17 | 118.95 | 117.99 | 314-51 | 116.18 | 121 02 | 115.44 | 817.20 | 319:77 | 105.07 | 307.06 | 111.37 | 815.35 | 314.73 | 4.54 | 11.29 | 12.69 |
| | May | 118.73 | 118.90 | 1111.98 | 130.55 | 118.55 | 118.49 | 115.0 | 11,8.11 | 321.38 | 116.36 | 116.63 | 115.74 | 105.69 | 107.39 | 111.50 | 113.77 | 115.59 | 0.91 | 13.35 | 12.65 |
| | Jun | 119.89 | 119.79 | 119.81 | 111.69 | 120-13 | 119:54 | 114.31 | 11H.00 | 123.58 | 116.30 | 119.85 | 218.48 | 105.64 | 107.93 | 111.20 | 334-47 | 117.93 | 0.97 | 10.23 | 12.33 |
| | Juli | 320.27 | 120.08 | 219.85 | 111.60 | 3.20, 40 | 110.13 | 111.36 | 117.66 | 322.47 | 117.56 | 118.31 | 120.73 | 206.37 | 111.09 | 111.64 | 315.03 | 119.63 | 9.31 | 9.40 | 12.01 |
| | Aug | 122.27 | 121.17 | 121.08 | 215:97 | 113.68 | 171.40 | 116.40 | 118.75 | 124.53 | 119.95 | 120.43 | 121.94 | 106.35 | 109.53 | 111.00 | 215.30 | 121.49 | 1.67 | 9.30 | 21.64 |
| | Sep | 134.00 | 123.48 | 122.67 | 117.63 | 124.78 | 134.33 | 446.03 | 119.93 | 125.10 | 219-21 | 122.34 | 122.28 | 106.30 | 109-76 | 143.77 | 115.69 | 131.96 | 1-61 | 10.34 | 11.36 |
| | Ort | 124/60 | 134.80 | 173.95 | 116.95 | 334.9E | 134.28 | 117.61 | 110.59 | 128.50 | 219-67 | 121.76 | 132.20 | 106.55 | 117-05 | 113.96 | 116.61 | 121.97 | 0.65 | 30.54 | 11.13 |
| | 140v | 124.65 | 174.55 | 123.49 | 134.21 | 115.35 | 125.12 | 118.94 | 111.86 | 118.88 | 110.14 | 111.68 | 123.29 | 80,708 | 335.72 | 114:17 | 116.85 | 125.48 | 0.04 | 30.54 | 10.95 |
| | Dec | 125.97 | 114.76 | 123.63 | 125.30 | 118.11 | 127.78 | 219.02 | 122.31 | 131.91 | 119.94 | 122.83 | 115.74 | 106.53 | 113.33 | 114.50 | 118.86 | 112.66 | 1.05 | 30.28 | 16.83 |
| 2012 | han | 130.19 | 129:21 | 129.22 | 131.59 | 129.26 | 1311.03 | 123.19 | 111.09 | 131.77 | 320.60 | 122.70 | 137.81 | 108.66 | 114 51 | 315.04 | 330.03 | 1.15/87 | 3.35 | 12.63 | 10.89 |
| | Feb | 139.55 | 139.30 | 129.37 | 133.66 | 129:10 | 129.08 | 313.70 | 121.12 | 131.83 | 170.61 | 122.7% | 177.05 | 105.66 | 114.51 | 335.06 | 120.04 | 125.88 | 0.28 | 13.07 | 10.95 |
| | Mai | 131.63 | 135.06 | 134-45 | 119.90 | 132:11 | 131-91 | 120.55 | 333.73 | 139.70 | 130.19 | 129.67 | 734-41 | 113.39 | 136.70 | 135.60 | 133.36 | 131-17 | 3.99 | 13.33 | 10.91 |
| | Apr | 132.80 | 135.18 | 134.70 | 231.29 | 131.33 | 137.13 | 321.33 | 134:11 | 139.51 | 130.74 | 130.15 | 134.61 | 33398 | 337.55 | 325.03 | 121.86 | 132.00 | 0.23 | 12.87 | 11.05 |
| | May | 133.50 | 136.61 | 136.30 | 137.53 | 133.89 | 131.67 | 131.97 | 134-67 | 139.75 | 131.09 | 130.78 | 135.11 | 114-35 | 118 41 | 139.50 | 122.60 | 132.55 | 0.75 | 12.69 | 11.30 |
| | Jun | 135-34 | 137.99 | ±36.22 | 137.59 | 134.54 | 134.31 | 122.48 | 234-79 | 146.48 | 131.25 | 131.08 | 135.50 | 134.81 | 128.51 | 125.69 | 123,07 | 132.87 | 1.25 | 53 Bg | 11.12 |
| | hit | 135.66 | 138.14 | 135.51 | 132.88 | 134.96 | 234.74 | 122.75 | 134.91 | 146.72 | 131.1) | 131.27 | 135.81 | 214.85 | 118.86 | 115.86 | 133.45 | 133.13 | 0.14 | 12 80 | 11.60 |
| | Acq | 136.47 | 139.00 | 117.06 | 134.18 | 135.94 | 135.74 | 123.34 | 135.65 | 147.85 | 131.99 | 131.95 | 1)6.55 | 115.21 | 119.37 | 126.38 | 124.36 | 135.73 | 0.61 | 11.69 | 11.79 |
| | Sep | 137:95 | 139.66 | 137.68 | 134.19 | 137-47 | 437.23 | 11381 | 136.52 | 155.10 | 132.89 | 132.40 | 432.30 | 115.55 | 110.55 | 126.69 | 124.98 | 134.35 | 3.04 | 31.25 | 11.86 |

Price Statistics March 2017



Statistical News

| - | | _ | | 100.0 | _ | | | | Composi | - Cometo | -1100 | 100 | 1144440 | 2009 | | | | 1 1 | - 1 | | |
|-------|------------|----------|-------------------------------|---|---------------|--------|---------------------------|---|-----------------------|---|---|------------------|-----------|---------------|----------------------|-----------|---------------------|--------------------------------|---------------|-----------------|----------------------|
| | | All lerm | All lights Less Farm Produce. | All hemiten farm Produce, and Energy | Imported Food | Food | Food & Non-Alcoholic Sev. | Alcoholic Beverage, Tobacco and Kola | Clotheng and Footaver | Housing Water, Electricity, Gas and Other Fuel | Furnishings & Household Equipment Maintenance. | Health | Transport | Communication | Recreation & Culture | Edication | Restaurant & Hotels | Miscellaneous Goods & Services | Month-ort (N) | Weiserman (Mil) | 12-month average (%) |
| Weig | http:// | | | . % | | | | | | 1 | | | | 100 | S | | | | | | |
| | dhire | 1000 | 513.1 | 418.1 | 132.5 | 507.05 | -51F | 10.87 | 76.5 | 167.3 | 50.26 | 30 | 65.1 | 6.8 | 6.91 | 39-64 | 31.1 | 26.6 | - 07 | (116 We) | 11.02 |
| - | Oct | 139.17 | 340.38 | 138.16 | 135.30 | 138.8s | 136.56 | 134-50 | 737-53 | 151.51 | 133.47 | 133.06 | 138.49 | 115.03 | 131.35 | 50.813 | 12543 | 135.32 | 6.88 | 11.69 | 71.95 |
| | Nov Dec | 140.01 | 140.86 | 138.24 | 136.34 | 139.84 | 139.58 | 125.30 | 138.18 | 152.16 | 134.09 | 133.62 | 138.89 | 116.16 | 131.83 | 128.81 | 135.70 | 135.60 | 11/50 | 12.32 | 12.09 |
| 1033 | Jan | 141.05 | 14174 | 139.64 | 137.51 | 141.19 | 140.92 | 126.13 | 139.09 | 153.21 | 536.37 136.38 | 133.88 | 34H39 | 116.63 | 122.07 | 129.07 | 126.43 | 135.98 136.28 | 0.75 n.6a | 11.95 | 12.22 |
| 109.5 | feb | 141.00 | 143.75 | 140.34 | 139-07 | 143.33 | 142.97 | 128.06 | 140.09 141.31 | 155.17 | 135.41 | 336.J9 335.46 | 141.88 | 116.90 | 123.26 | 139.27 | 127-69 | 737.46 | 0.75 | 9.03 | 11.91 |
| | Mar | 144-07 | 144.76 | 167.91 | 13930 | 144.64 | 346-34 | 128.73 | 141-77 | 155.86 | 136.90 | 336.44 | 147.40 | 117.30 | 123.74 | 131.21 | 127.66 | 118.77 | 0.71 | 8.99 | 11.39 |
| | Apr | 144.82 | 344.48 | 141.18 | 139.93 | 145.57 | 145.16 | 129.39 | 343.79 | 156.17 | 137.64 | 137.35 | 143.74 | 317.61 | 134.55 | 131.75 | 128.14 | 139.66 | 0.55 | 9.05 | 11.07 |
| | May | 145.79 | 345.15 | 141.96 | 140.05 | 146.37 | 146.06 | 130.13 | 344.00 | 157.48 | 139.30 | 138.61 | 164.68 | 117.85 | 125.80 | 333.21 | 119.13 | 140.64 | 0.67 | 8.96 | 30.75 |
| | hin | 146.65 | 145.55 | 147.10 | 141.37 | 147.40 | 347.34 | 130.67 | 144.58 | 157.99 | 139.89 | 139 40 | 344.9E | 118.17 | 126.29 | 131.77 | 129.60 | 141.14 | 0.59 | 0.35 | 30.38 |
| | - Jul | 347.64 | 147.13 | 145.99 | 142.33 | 148.45 | 348.83 | 131.26 | 345.20 | 158.75 | 348:17 | 139 98 | 145.54 | 119.67 | 126.66 | 133-53 | 130.11 | 141.48 | 10.54 | 8.68 | 50.05 |
| | Aug | 147.81 | 149.07 | 146.32 | 143.71 | 149.16 | 148.81 | 131.58 | 145-32 | 158.54 | 140.45 | 140.00 | 145.64 | 118.55 | 126.73 | 133.75 | 130.90 | 141.64 | 0.15 | 8.23 | 9.76 |
| | Sep | 54H-92 | 150.01 | 147.85 | 144.16 | 150.44 | 1511.10 | 532.42 | 145.33 | 159.44 | 141.79 | 140.88 | 149.66 | 119:17 | 127.46 | 134.87 | 131.51 | 342.58 | 0.75 | 7.95 | 9.49 |
| | Oct | 350:04 | 350.91 | 148.62 | 165-66 | 151.65 | 351.30 | 133:43 | 147.51 | 150:27 | 167.32 | 141.97 | 167.76 | 120.03 | 138 67 | 136.05 | 131.65 | 143.80 | 0.75 | 7.81 | 9.17 |
| | Nov | 151.11 | 151.77 | 149.54 | 145.34 | 152.06 | 152.51 | 134.15 | 348.67 | 160.46 | 143.16 | 142.69 | 348.61 | 120.45 | 189.47 | 136.96 | 133-57 | 144.91 | 0.71 | 7.93 | 8.02 |
| | Dec | 152.29 | 153.00 | 150.81 | 147.42 | 154-75 | 253.89 | 13475 | 149.75 | 165 sB | 144 [] | 143.52 | 149.59 | 120.93 | 130.08 | 1,37.88 | 134.47 | 145.94 | 0.78 | 7.96 | 8.50 |
| 1014 | Jan | 153.16 | 153-31 | 150.70 | 148.39 | 155.52 | 155.15 | 135.48 | 150.67 | s63.72 | 344.99 | 144.18 | 150.40 | 131,27 | 151.01 | 138.18 | 134-91 | 146.55 | 0:64 | 7.95 | 8.41 |
| | Feb | 154.03 | 154.06 | 151.78 | 149.12 | 156.45 | 195.09 | 136.00 | 151.35 | 163.31 | 145.51 | 345.00 | 351.01 | 111.57 | 131.97 | 138 67 | 135.31 | 146.88 | 0.50 | 7.71 | 8.26 |
| | Mar | 155.23 | 154.66 | 152.54 | 150.35 | 158.01 | 357.65 | 136.74 | 151.95 | 354.17 | 346.47 | 145.90 | 152.03 | 122.30 | 332.77 | 119-40 | 136-15 | 147.71 | 0.78 | 7.78 | II.19 |
| | Apr | 156.19 | 155-37 | 151.11 | 351-10 | 159.77 | 168.89 | 137.51 | 112.66 | 164 91 | 347.00 | 146.32 | 157.58 | 122.59 | 131-35 | 119.86 | 136.69 | 148.30 | 0.50 | y.8 c | 8.09 |
| | May | 157.41 | 156.33 | 154.00 | 152-37 | 160.56 | 160.17 | 138.)0 | 154.06 | 166.00 | 148-24 | 147.40 | 153.76 | 123.00 | 134-47 | 148.85 | 138.07 | 149.58 | 0.78 | 7.96 | 8.01 |
| | Jun | 158.61 | 157.37 | 154.99 | 153.43 | 161.88 | 161.48 | 139.33 | 355.29 | 167.33 | 145.30 | 52.828 | 154.83 | 123,71 | 135.30 | 361.33 | 139.17 | 150.67 | 0.77 | 8.17 | 8.00 |
| | Jul | 159.66 | 157.71 | 155:35 | 154.00 | 163.11 | 160,70 | 140.24 | 156.15 | 168.27 | 150.32 | 349.12 | 155.64 | 124.06 | 136.51 | 141.77 | 139.93 | 153-33 | 0.65 | 11.28 | 7.97 |




| | | | | 72 | | | | 111227 | 100110000 | | 95.36.61 | | - | nber 2009 | 1100 | | | - | | | |
|-------|--------|---|----------------------------|--|------------------|--------|---------------------------|---|-----------------------|---|--|------------------|-----------|---------------|----------------------|-----------|---------------------|--------------------------------|--------------|--------------|-------------------------|
| | | Allems | All Hems Less Farm Produce | All Bern Less Farm Produce, and Energy | Imported Food | Feed | Food & Non-Abscholic Bev. | Alcoholic Beverage: Tobacco and Kola | Clothing and Footweer | Housing Water, Electricity, Gas and Other Fuel | Furnishings & Housebold Equipment Maintenance | Health | Transport | Communication | Recreation & Culture | Education | Restaurant & Hotels | Miscellaneous Goods & Services | Manth-on (%) | Year-on (N) | (%) attender (protti-ex |
| Weig | Person | | | | | 0.2 | 12 | | | 72 | 120 | | 20 | 200 | 2 | | | 2. | | | |
| - | 400 | 1000 | 513.3 | 418.1 | 132.5 | 507.06 | 518 | 10.87 | 76.5 | 167.2 | 50.26 | 30 | 65.1 | 6.8 | E-91 | 39.44 | 12.3 | 36.6 | | 0.44 | 0.00 |
| | Aug | 150-47 | 158.41 | 156.04 | 154.08 | 164.01 | 163.58 | 140.96 | 196.81 | 168.71 | 151.10 | 169.91 | 156-25 | 134.23 | 137.40 | 141.64 | 140.51 | 152.04 | 0.48 | 0.53 | 8.00 |
| | Sep | 361-31 | 159-43 | 857.07 | 155-97 | 855.00 | 354.57 | 141.76 | 157/63 | 169:39 | 157.37 | 150.55 | 150.93 | 124.50 | 137.07 | 143.00 | 141.30 | 152.86 | 0.55 | 8.32 8.06 | 8.03 |
| | Det | 163.13 | 100.3E | 157-99 155-93 | 156.95 | 166.84 | 165.39 | 142.64 | 155.63 | 170.06 | 153.30 | 351.42 | 157.65 | 174/88 | 138.36 | 145.01 | 167-35 | 153.85 | 0.51 | | 8.05 |
| | Dec | 100000000000000000000000000000000000000 | 162.53 | - | and the same of | 168.17 | 167.94 | 143.37 | 159 R) | ment National | 156-21 | 357.41 | 159.69 | 135.37 | 138.91 | 146.98 | 143.15 | 156.87 | 0.59 0.82 | 7.93 | |
| 2005 | Jan | 165.77 | 163.71 | 160.74 | 159.45 160.84 | 169.85 | 169.40 | 144.74 145.66 | 162.66 | 171.78 | 155.47 156.89 | 253-54 354-74 | 150.77 | 115.64 | 139.54 | 148.11 | 144-59 145-80 | 157.36 | 0.81 | 8.16 | 8.05 8.06 |
| apes. | Feb | 166.40 | 154.51 | 161.53 | 162.31 | 371.10 | 370.64 | 145.00 | 163.76 | 11.17.17 | 158.00 | 135,86 | 161.75 | 125.06 | 141.18 | 145.04 | 146.86 | 158.41 | 0.68 | 8.36 | 8.12 |
| | Mar | 358.42 | 166.30 | 163.91 | 161.65 | 171.84 | 172.58 | 147.93 | 165.22 | 173-93 | 159.49 | 357-37 | 263.06 | 126.37 | 161.03 | 150.38 | 148.04 | 159.86 | 0.91 | 8.49 | 8.18 |
| | Apr | 369.71 | 167.22 | 164.87 | 165.01 | 174-39 | 173.97 | 148.90 | 366.23 | 176.33 | 160.34 | 15f 31 | 164.48 | 136.56 | 142.62 | 350.99 | 148 91 | 160.77 | 0.76 | 0.66 | 8.24 |
| | May | 171.58 | 169.23 | 156.75 | 166.89 | 376.27 | 175-79 | 150.48 | 168-14 | 178.24 | 161.04 | 160.18 | 166.52 | 126.88 | 143-73 | 151.69 | 150.43 | 162.57 | 1.10 | 3.00 | 8.33 |
| | Jun | 173.17 | 170.59 | 167.95 | 168.55 | 478.13 | 277.63 | 153.69 | 169.46 | 179.54 | 153.92 | 161.00 | 168.35 | 127.32 | 145.73 | 154.01 | 151.79 | 164.28 | 0.93 | 9.17 | 8.43 |
| | July | 174-37 | 373.54 | 168.91 | 159.98 | 179.50 | 178 99 | 152.76 | 170.69 | illo fin | 1fi3.50 | 162.02 | 169.66 | \$27.64 | 145.95 | 154.89 | 152.57 | 164.30 | n/59 | 9.72 | 8.50 |
| | Aug | 175-40 | 172.69 | 169.84 | 171-35 | 180.63 | 180.11 | 153.51 | 171,56 | 181.61 | zfi4.45 | 152.79 | 170.14 | 127.91 | 146.29 | 156.38 | 153.41 | 166.30 | 0.59 | 9.36 | 8.57 |
| | Sep | 175.46 | 173.66 | 170.95 | 171.80 | 181.78 | 181.26 | 154 fiz | 171.64 | 182.56 | 165.44 | 353.67 | 173.37 | 118:30 | 146.91 | 157.82 | 154.16 | 166.41 | 0.61 | 9.39 | 8.66 |
| | Oct | 177.20 | 376.35 | 171.51 | 373.66 | 182.63 | 182.09 | 155.33 | 173.51 | 181.04 | 165.74 | 364.13 | 377.13 | 128.39 | 347.30 | 158.97 | 154-79 | 167.49 | 0.47 | 9.30 | 8.76 |
| | Nov | 178.17 | 175 35 | 122.42 | 175.13 | 184.06 | 181.57 | 350.34 | 176.71 | 181.66 | 166.23 | 164.63 | 171.99 | 128.75 | 148.16 | 359.90 | 155-64 | 168.36 | 0.66 | 9.37 | 8.88 |
| | Dec | 180-15 | 176.71 | 173.76 | 377.0R | 186.20 | 185.64 | 157.Ex | 177.06 | 184.00 | 167.19 | a65.79 | 476.05 | 129.32 | 149.44 | 160.76 | 157.10 | 170.29 | 0.99 | 9-55 | 9.01 |
| 2015 | Jan | 181.71 | 178.49 | 175.18 | 178.89 | 187:02 | ally-35 | 159.34 | 138.61 | 189.73 | 168 12 | 167.24 | 177.87 | 129.83 | 150.39 | 161.93 | 15B.8q | 171.88 | 0.87 | 9.62 | 9.13 |
| - | Feb | 185.89 | 183.03 | 177.95 | 183.70 | 190.51 | 189.90 | 101.38 | 181.15 | 198.15 | 120.62 | 269.29 | 180.35 | 130.70 | 151.67 | 167.14 | 150.01 | 173.52 | 3.30 | 31.38 | 9.39 |
| | Mar | 189.94 | 186.42 | 180.84 | 18841 | 194.87 | 194.19 | 164.07 | 185.11 | 202.96 | 174.05 | 171.35 | 184.54 | 131.57 | 153.42 | 169.57 | 160.94 | 176.29 | 3.37 | 13.77 | 9.75 |
| | Apr | 197.98 | 189.55 | 182.66 | 191.95 | 197.40 | 196.70 | 165.50 | 187.19 | 209.68 | 175.77 | 172.60 | 187.47 | 137.77 | 154-95 | 172.04 | 151.50 | 177.76 | 1,61 | 13.77 | 10.18 |
| | May | 198 30 | 194.70 | 187.26 | 197.86 | 202.46 | 101.71 | 169.71 | 191.75 | 237.42 | 180.27 | 176.41 | 197.54 | 133.10 | 168.37 | 176.80 | 165.27 | 185.28 | 1.75 | 25.58 | 30.75 |

Price Statistics March 2017



Statestical News





Price Statistics

March 2017





| | | - | | | | | Table | 3 Urban C | omumer P | nce index (I | ione Niver | niter 2009 | * 100) | | | | | | | | |
|-------|--------|----------|-------------------------------|--|----------------|----------|---------------------------|------------------------------------|-----------------------|--|--|------------|-----------|----------------|-------------------|-----------|---------------------|------------------------------|--------------|-------------|-----------------------------|
| | | Altheren | All Nerro Less Ferro Produce. | All barrs Less Farm Populate and Energy | Imported Paint | Foots | Food 16 from Marketic Sex | Analuse Severage Tobassa and Kolla | Clathery and Footwear | Housey Water, Electroity, San and Other Fluid | Familiage & Household Equipment Maintenance | Health | Transport | Ciminouniation | Beneaton & Cohore | Education | Rectacion's Subbits | Macelameter Goods & Services | Mysth on (N) | Vest-on 196 | the property description of |
| Wen | uhts | 1000 | 575.13 | 140.93 | 153.13 | 476.01 | 499.59 | 21.19 | 655 | 191.51 | 49.74 | 12.4 | 24.54 | 1014 | 7.8 | 40.05 | 24.45 | 17.65 | | | |
| 2006 | an | sa fo | 96.59 | 97.7% | | 551.45 | 90.54 | 97.63 | 07.Rp | 96.37 | 96.16 | 95.18 | 94-911 | 95-30 | 42.80 | 91.17 | 303.03 | 35.97 | 0.04 | 10.66 | 11.04 |
| | FeB | 93.89 | 96.30 | 97.48 | | 91.98 | 0.E.04 | 98.60 | 98.10 | 95.68 | 96.11 | 41.50 | 93.00 | 193-30 | 07.77 | 90.93 | 1113.17 | 95.75 | 0.81 | 9.77 | 11,56 |
| | Mer. | 93.90 | 96.54 | 98.01 | | 91-37 | 8144 | 98.83 | 97.99 | 31.53 | 96.12 | 98.19 | 94:11 | 99-30 | 96.22 | 92.98 | 309.35 | 95.14 | 9.36 | 9.91 | 11.54 |
| | Apri | 04.34 | 101.96 | 98.84 | | 92.66 | 34.84 | 99-91 | 48.60 | 105.30 | 07.99 | 109.05 | 95.74 | 99.30 | 192.fto | 89.74 | 304.41 | 35.50 | 647 | 8.62 | 11.31 |
| | May | 99.57 | 98.11 | 98.69 | | bs.zff | 94-33 | 100.00 | 16.89 | uttor | 96.59 | 37.96 | 97.93 | 99.30 | 197.54 | 96.74 | 1014,12 | When | 147 | 938 | 11.29 |
| | -tire | 37.44 | 98.76 | 99.66 | | 96-27 | 96.11 | 400.65 | 107-04 | 98.55 | 97:35 | 99.56 | 96.07 | 99.38 | : 99 III | gri-riy | 105.16 | 98.06 | 1.5) | 3.47 | 61.04 |
| | July. | 98.87 | 39.45 | 100.31 | | 98.36 | 98.40 | 100.14 | 56.86 | 300.15 | 98:78 | 000.ft. | 95.45 | 100 A4 | 300.08 | 97.57 | 100.09 | 98.54 | 3,68 | 5.28 | 30,74 |
| | :Aug | 95.63 | 99.71 | 22-64 | | 50.28 | 99.37 | 100.66 | 99.86 | 100 ±3 | 55.67 | 100.33 | 9538 | .10131 | 3000.33 | 97:44 | 105.67 | 99.86 | 0.74 | 6.40 | : 10.47 |
| | Ser | 199.77 | 39.50 | 22:10 | | 99.81 | 99.Ex | 99.84 | 50.Fo | 100 35 | 101.13 | 198.80 | 95-97 | 101.51 | 100.47 | 99.48 | 39.68 | 101.50 | 616 | 6.07 | 9.97 |
| | Oct | 19.75 | 39.07 | 39.31 | | 99,61 | 19.67 | 99.78 | \$00.TJ | 100.75 | 100.02 | 99.95 | 90.79 | 200.93 | 200.06 | oft pg | 107/07 | 100.66 | 0.04 | E 10 | 8.54 |
| | Nov | 310.00 | 100.00 | 100.00 | \$50.00 | 100.00 | 100.00 | 200.00 | 3,000.000 | 100:00 | 100:00 | 380-06 | 100.00 | 300.00 | 300.00 | 103.00 | 300.00 | 101.00 | 2.24 | 8.78 | 9.28 |
| | Det | 301.48 | 101-51 | 101.76 | 100 54 | 300.01 | 1111 69 | 95-94 | 205.58 | 10147 | 100.81 | 300.55 | 101-98 | 99.71 | 314.14 | 100.74 | 20741 | 101.55 | 140 | 3.30 | 9.17 |
| 2010 | :Jan:: | 102.55 | -tru afi | 101.00 | 300.06 | 331.81 | ma fla | 100.71 | second | 000.80 | 101.00 | 2017/4 | 203.47 | 195.72 | 30527 | 200.53 | 108 29 | and the | 1:17 | 10.53 | 9.34 |
| | Feb. | 104.40 | 105.38 | 105.39 | 107.10 | 100.00 | 103.03 | 101.64 | 103,60 | 104.44 | 105.00 | 105.17 | 103.54 | 100.07 | 99-38 | sental. | 105.73 | 106.47 | 136 | 33.08 | 3.30 |
| | Mar | uns all | 305.75 | 105.93 | 103 (1 | 105.14 | 205.93 | 103.80 | 305.91 | mete | 106.00 | 306.63 | Bu Sag | 200 84 | 107/44 | 405.8s | 2007-4E | 101-09 | 3.01 | 11.86 | 0.55 |
| | Apr | 105.89 | 105.41 | 105% | 103.44 | 105.30 | 106.00 | 103.87 | 105.98 | 103.83 | 185 kg | 106.86 | 105.71 | 100.77 | 306.35 | 105.61 | 111.55 | 107.00 | 0.09 | 17.74 | 9.86 |
| | May: | 103 83 | 103.70 | 104.07 | 104.46 | 103.84 | 104.66 | 101.98 | 224,73 | 99.18 | 103.00 | 374,30 | 105.79 | 101-19 | 3195.00 | FP5.75 | 209:31 | 101.63 | 12.96 | 8.52 | 9.77 |
| | inn | 107.71 | 119 00 | security. | 109.07 | 108.50 | 118 43 | 100.79 | 908,78 | 205.13 | 100 re | 107.09 | 105.11 | 123.41 | 103.38 | 100.77 | 108.61 | 109:27 | 375 | 111.78 | 9.90 |
| | Jul . | 189.87 | 107.51 | 100.43 | 109.05 | 1117.339 | 110.55 | 109.18 | 110:42 | 103,33 | 108.37 | 112.55 | 109330 | 123.33 | 202.81 | 100.05 | 100.41 | 110-57 | 4.25 | 10.32 | 8-99 |
| | Aeg | 117.40 | 100 05 | 105.54 | 111.93 | 111.77 | 2117.05 | 105.98 | 317.10 | 101.96 | 1111.68 | 312.95 | 110.01 | 101.01 | 106:37 | 108.03 | 111.53 | 111.67 | 3.30 | 11:25 | \$2.20 |
| | :Sea | 110.65 | 109-61 | 110.57 | 111.95 | 111.62 | 111(4) | 416.63 | 1112.30 | 105.99 | 1201/46 | 110.06 | 31.135 | 1613k | 110.0% | 107.63 | 1117,37 | 105.74 | 8.(2 | 10.89 | 15.42 |
| | Oct | ittig | 110.01 | 130.10 | Tia-ji | 318.46 | 33332 | 109.63 | 111.56 | 130.75 | 609.37 | 110.76 | 105.81 | 361.41 | 309.03 | 398.43 | 105.58 | 110.62 | 931 | 11.48 | 10.69 |
| | Non | 111.71 | 111.39 | 111.09 | 113.65 | 322,7% | 111.03 | 130.00 | 111.10 | 111.04 | 111.11 | 111.64 | 110.39 | 101.15 | 219.68 | 107.95 | :01 Pg | 111108 | 6.01 | 11.25 | 10.03 |
| | Dec | 111.15 | 111.17 | 111.01 | 117.48 | 11743 | 113.36 | 109.71 | 111.78 | 111.81 | 311.53 | 212 95 | 111.55 | 28:85 | argati | 109.19 | 111.75 | 111.71 | 641 | 10.70 | 20.04 |
| evil. | Sec. | 110.67 | 108.52 | 105.96 | 67.19 | 313.70 | 106/03 | 400 Bu | 114,340 | 110.74 | 10.37 | 111.6% | 1108.28 | hou.#a | 108.14 | 434.42 | HELDE | 411.57 | 9.40 | 7.88 | 40.81 |



| | | | | | | | Table | g Urban C | onsumer P | rice Index (I | lane Naver | mber 2009 | 2 500) | | | | | | | | |
|------|---------|---------|------------------------------|---|---------------|--------|------------------------|--------------------------------------|-----------------------|--|---|-----------|-----------|------------|-------------------------|-----------|--------------------|-------------------------------|-----------------|-----------|----------------------|
| | | Altheni | All Benty Lins Fami Produce. | All hems Lens Farm Produces and Energy | Imported Food | Foot | Food & Non-Akubuh. Bez | Scatistic Beverage. Tabacco and Kole | Clothing and Footware | Housing Water, Electricing, Garand Other Fuel | Furnithings & Household Equipment. Monthmance. | Health | Transport | Commicabon | Recreation & California | Education | Reservort & Notets | Misorlaments Goods & Services | Mainth one (Ni) | Vas-cat/V | sa-moreh average (%) |
| W | ogliti | | | | | 851 | | | 33 | | | | | | | | | - 23 | | | |
| | 1 1 | 2000 | 575.33 | 44E30 | 255-13 | 476.84 | 690.59 | 11.19 | 65.5 | 150.52 | 49.74 | 25.4 | JA-54 | 30.16 | 7.8 | 40.05 | 34.49 | 17.65 | | | - |
| _ | Feb Mar | 114.74 | 314.13 | 114.35 | 137-57 | 195.51 | 100.16 | 390.35 | 135.13 | 111.13 | 336.44 | sid fix | 111.61 | 103.96 | 303.76 | 111.66 | 334,88 | 156.55 | 1.22 | 3.42 | 20:42 |
| | Apr | 114.98 | 114,88 | 334.TF | 118.03 | 116.00 | 115.05 | 109.84 | 115.69 | 118.34 | 315,77 | 117.16 | 111.93 | 101.81 | 105.10 | 111.6e | 115.93 | 133.84 | 0.6s | 8.50 | 10.00 |
| | May | 115.63 | 116 84 | 116.74 | 110.00 | 116.67 | 116.21 | 317.70 | 117.33 | 115.98 | 116.18 | 120.06 | 116.1B | 103.38 | 305.56 | 111.69 | 115.94 | 115.69 | 0.11 | 16.50 | 88.35 |
| | Art | 110.6a | 116.64 | 116.26 | 112.40 | 317-07 | 237-24 | 311.13 | 117.23 | 116 11 | 145.15 | 377.00 | 116.51 | 102.01 | 215.67 | 1111/11 | 115.84 | 114-71 | 11.75 | 8.48 | 10.07 |
| | · Jail | 116.28 | 105.77 | 115.56 | 334.72 | 118.05 | 137:57 | 3111.18 | 117.43 | lic for | 116.76 | 118.79 | 119.94 | 10535 | 304.53 | ELE GO | 11231 | 114.83 | 01-32 | 6-64 | 971 |
| | Aug | 118.29 | 338.67 | 112.01 | 33347 | 119.86 | 119.13 | 111.01 | 117.93 | 119-91 | 119.73 | 333.33 | 133.07 | 305.43 | 107.69 | 111.59 | 116.11 | 116.89 | 1.73 | 7:06 | 9.18 |
| - | -540 | 119.97 | 101133 | 119.95 | 485.53 | 110.68 | 119.75 | 316:16 | 119-37 | 134.9% | 120.33 | 123.95 | 121-36 | 109.73 | 90E 19 | 143.71 | 112.57 | V12.58 | 1.42 | 8.64 | 9.18 |
| | Oct | zi9.87 | 111138 | 119.16 | 115-53 | 120.91 | ti9.98 | 114.56 | 115.13 | 135.57 | 110.30 | 111.59 | 121.25 | 104.26 | 202.05 | 113.11 | n#-80 | 116 dz | 10.09 | 7.80 | £88 |
| | New | 119.98 | una | (18.9) | 118.97 | 120.85 | 119.75 | 115.51 | 120.93 | 135.54 | 119.73 | 123.31 | 112 84 | 104-96 | 306.61 | 143.69 | 118.98 | 120.47 | 0.09 | 7.36 | 8.62 |
| | Dec | 111.34 | 133.00 | 116.50 | 331.13 | 124-51 | 113.82 | 115.19 | 130.19 | 138.04 | 119.10 | 527.14 | 138.17 | 104-64 | 207.89 | 114.60 | 121.11 | 117 37 | 107 | 6.69 | 840 |
| 3013 | San | 138.87 | 128.11 | 127.40 | 113-45 | 125.45 | 127.09 | 119.33 | 110.67 | 135.40 | 110.61 | 153.38 | 127.66 | 305/86 | 208.92 | 114.86 | 449.37 | 119 92 | 534 | 1646 | 9.13 |
| | Feb | 119.13 | 108.43 | 117.50 | 113.60 | 110.56 | 125.13 | 119.33 | 119.59 | =H.48 | 120.51 | 141.45 | 127.67 | 105.96 | 306.51 | 114.88 | 173.07 | 119 91 | 0.18 | 13.15 | 244 |
| | Mar | 130.74 | 122.17 | 151.06 | 129.47 | 129.08 | 128 91 | 111.18 | 125.40 | zjó ge | 127.25 | 118.98 | 137.66 | 110.51 | :05:00 | 174.74 | 121.50 | tital | 2.17 | 12.70 | 9.70 |
| | Apr | | 131/40 | 152.50 | | | 119.71 | | 130.31 | 176.95 | 110.00 | | 137.98 | 221.38 | 200.40 | 134.44 | - | | - | | 20.26 |
| | May | 231.07 | | | 230.72 | 129.37 | | 314-59 | | | 115.41 | 119.25 | | | | - | 31710 | 192.27 | 0.25 n.ft. | 17-45 | - |
| | 1000 | 133.13 | 133.99 | 111.61 | 131.08 | 131.99 | cardo | 315.50 | 135.79 | thing | - | 138.89 | 155.16 | 111.75 | 117.76 | 175.31 | 113/41 | 125.88 | 1 | 14.47 | 111.50 |
| | - Aut | =34.05 | 235.84 | F33-97 | 131.06 | 170.43 | sgrafi | 116:00 | 137:04 | 148 51 | nill in | 230.41 | 138.49 | 111.14 | 217/62 | 135.46 | 123,72 | 123.39 | 137 | 15.01 | 12.05 |
| | Aug | 134.45 | 135.48 | 133.61 | 192.35 | 231.71 | 131.16 | 116.38 | 237.01 | 146.91 | 448 A7 | 190.79 | 13/1/17 | 31.1.19 | 118.35 | 125.00 | 324. sll | 133.713 | 0.83 | 15 fig | 33.5% |
| | | 135.39 | 335.72 | 334.31 | 333.76 | 131.57 | 191.35 | 337.03 | 137:90 | 14736 | 119.68 | 339.56 | 338.66 | 113,50 | 119.15 | 126.07 | 335.0% | 136 80 | 0.70 | 14.45 | 33.42 |
| | 540 | 136.95 | 127-66 | 335.60 | 133.93 | 134.15 | 133.97 | 137.34 | 138.91 | 354-07 | 139.33 | 137.39 | 14537 | 113.19 | 333,00 | 336.60 | 125.24 | 136.09 | 4.36 | 44.05 | 12.89 |
| | Oct | 138:10 | 138.31 | 435.64 | 134.48 | 135.30 | 135.10 | 337.64 | 139.67 | 151-64 | 130.12 | 137.99 | 165.55 | 143.65 | 1311.99 | 177.93 | 116.85 | 136.86 | 0.87 | JS-26 | 19:51 |
| | New | 138.95 | 138.89 | 136.05 | 134.55 | 136.19 | 135.97 | 338.07 | 140.07 | 154.18 | 331,78 | 133.25 | 16111 | 113.69 | 1117.61 | 128.61 | 127.16 | 135.65 | 0.59 | 15.84 | 14.30 |
| | Dec | 140.03 | 139 80 | 436 87 | 435.7N | 137.5B | 127:35 | 158.76 | 841-15 | 155.10 | 133 05 | 133.55 | 163.15 | 113.93 | 112.74 | 129.03 | 127.28 | 137.21 | 0.76 | 14.49 | 14.54 |
| 3013 | 200 | 140.75 | 147.34 | 437-91 | - 337.BA | 136.64 | 138.40 | 130.05 | 141.73 | 255.47 | 137.35 | 134.00 | :113.61 | 113.91 | 333.96 | 129.36 | 322.46 | 137.63 | 0.52 | 3.12 | 34.01 |

March 2017 Price Statistics



Statuteral Noise

| | | | | | | | Table | g Limbart C | onsumer P | rice Index (8 | Sase Nizzen | ndier 2009 | = 100) | | | | | | | | |
|------|--------|---------|-----------------------------|---|---------------|---------|----------------------------|---------------------------------------|----------------------|--|--|------------|------------|---------------|----------------------|-----------|----------------------------|--------------------------------|----------------|-------------|----------------------|
| 7. 7 | | Affens | All term Less Farm Produce. | Alternativa Pare Purchase and Energy | Unported Food | food | Front & Num-Aktobult. Res. | Absthule Boverage, Tuthesco and Soile | Cottes gant Forteese | Housing Wilder, Electroty, Gallard Other Fuel | Forvillings & Hoosefiski Egypment. Maintenance. | Hought | Townspiret | Commencention | Recognize & Culture. | Education | Mendant & Pranchet Periods | Muzefanistat Golssi & Sarrices | Moceto-ser (%) | Veneral (N) | Sa-month average (No |
| 394 | rights | 2000 | 19.01 | 44/49 | 155.15 | 4,6.81 | 497.03 | 11.29 | 955 | **** | 20000 | 12.4 | 24-54 | 10.14 | 10 | 49.05 | 1649 | 33.64 | | | |
| | Feb | 101.06 | 147.35 | (37.9) | 132.PS | 199.86 | 139 61 | 130.95 | 34374 | 191.51 | 49.74 133.18 | 135.29 | 164-55 | 114.35 | 114,05 | 130.50 | 119.61 | 138 91 | 0.86 | 0.85 | 13.70 |
| | Mar | 142.04 | 141.99 | 139.30 | 338-42 | 122.72 | 149.47 | 121.68 | 142.95 | 157.55 | 134.73 | 196.29 | 145 87 | 114.85 | 214.84 | 121.49 | 129.71 | 140 D.C | 0.62 | 0.75 | 12.30 |
| | Apr. | 143.72 | 142.58 | TAVE 13 | 538 fm | 141.07 | 141.70 | 111.42 | 744.73 | 162.32 | 134.74 | -10.69 | 146.27 | 114 (9) | 125.98 | 131.00 | 109.26 | 140:30 | 0.60 | u-66 | 12.97 |
| | May | 144.51 | 153.68 | 138.71 | 139.03 | 147.73 | TET 46 | 111.95 | 145.81 | 158.84 | 135.51 | 132 80 | 547.39 | 135.92 | 126.31 | 131.61 | 107.40 | 141.66 | 0.56 | 0.79 | 12 (5 |
| | Ase | 145-67 | 16310 | 130.00 | tun yil | 143.04 | 143.59 | 111.65 | 146-53 | 159.90 | 135.54 | 138.61 | 648.77 | 115.65 | 130.03 | 197.96 | 131.10 | 14111 | 11.6c | 1144 | 12.29 |
| | A.F | 146.95 | 141.40 | 141.00 | 343.45 | 334.96 | too file | 11194 | 347.35 | rio le | 135.15 | 125.14 | 148 92 | 125-06 | 123.58 | 1111.00 | 131.76 | 147.41 | 10.00 | 11.8% | 21.44 |
| | Aug | 145.81 | 147.57 | 344.12 | 141.54 | 345 fm | 145.49 | 324.25 | 147.45 | ado fix | 156.65 | 223.26 | 149.10 | 116.23 | 127.22 | 110.34 | 135.11 | tister | 0.31 | 842 | 10.95 |
| | Sep. | 147.96 | 147.73 | 16534 | 163.78 | 147.07 | 146.75 | 125.15 | ea Bac | 161.70 | 137.62 | 140.31 | 150.19 | 146.86 | 43ff 40 | 134.50 | 133.17 | 943.71 | 4.77 | fl ox | 10.44 |
| | Oct | 169.07 | 168.62 | 165.96 | 164.95 | 16/8:33 | 167:99 | 126.15 | 1/9.81 | 162.16 | 138.45 | 161.99 | 151.36 | 11/69 | 189-17 | 135.61 | 134.44 | 144.98 | 1007 | Y 98 | 9.85 |
| | Nov | 100.17 | 165.63 | 246.75 | 145.84 | 1435.50 | 149.25 | 147.04 | 452.05 | afg.ph | Lygon | 142.05 | 152.18 | 118.11 | 130.34 | syliding. | 415.43 | 145.85 | +31 | 0.ag | 9.14 |
| | Dec: | 151.40 | 150.55 | 147.75 | 246.72 | 151.00 | 150.65 | 122.04 | 151.19 | zfic.fls | 139.76 | 343.74 | 153.43 | 128.65 | 131.14 | 19774 | 235 Pa | 146.76 | 0.79 | 0.12 | 8.25 |
| amy. | Ser | rich by | 150/67 | 142.64 | 147.76 | 153.16 | 151.91 | 125.39 | 353.63 | 165.29 | 140.25 | 163.38 | 153.54 | 148.66 | 131.26 | 137.76 | upt.in | 147.06 | ash | 11.16 | 8.56 |
| | Feb | 353.65 | 15110 | 14,01.06 | 147.58 | 153.11 | 352 Fe | 125 00 | 162 Fe | 265.76 | 161.09 | 246.25 | 104.39 | 139.15 | 335.42 | 198.42 | 115.44 | 147.49 | 0.51 | 3.79 | E-69 |
| | War | 154.17 | 152.07 | 149.70 | 349.75 | 155.73 | 154-35 | 129.50 | 154-00 | 105.58 | 142.10 | 345.31 | 155.04 | 129.85 | 433.37 | 329.74 | 337.35 | 148.31 | 0.75 | 7.94 | 8,18 |
| | Apr | 155.14 | 152.63 | 150.00 | 150.06 | 195.07 | 156.68 | 139.26 | 154.72 | 182.40 | 142.88 | 145.51 | 155.67 | 100.21 | zja vři | 129/76 | 138,41 | 149.53 | 0.63 | 7.95 | 8.25 |
| | May | 195.37 | 253.64 | .150.B1 | 152.81 | 157.29 | 156.59 | 131.11 | 356.11 | 188 51 | 143.74 | 145-54 | 165.94 | 120 FE | 135.38 | 141.59 | 138.57 | 159.75 | 3.29 | 6.20 | 8.15 |
| | 240 | 357.83 | 154.61 | 19.01 | 151.76 | 105.76 | 158.15 | 138.95 | 157-46 | 165.66 | 146.89 | 142.77 | sg8 mg | 111.15 | 136.45 | 161.30 | tunific. | 151.81 | nh | 836 | 8.15 |
| | M | 158.71 | 355.00 | 152.20 | 363.03 | 192.11 | 159 fir | 133.48 | nutter | 170.69 | 144-17 | 140.53 | 11/0 03 | 121.50 | 138.0 | 163.93 | 16131 | 153.48 | 11.70 | 8.48 | E12 |
| | Aug | 109.64 | 166.09 | July arti | 154.16 | 161.68 | 160.64 | A12.93 | 61.826 | 131.15 | 147.13 | 149.35 | 169.92 | 123.00 | 339.39 | 143.77 | 141.00 | 163-85 | 0.51 | 8.67 | 8.14 |
| | 5ep | 160.50 | 195.88 | 153 fo | 155.50 | 161.67 | 101.52 | 134.76 | 159.15 | xyi-6i | 147.99 | 149.99 | 169.85 | 10339 | 139.72 | 343/91 | 143.04 | 153.fu | 448 | 0.36 | 8.17 |
| | Oct | 161.09 | 157.88 | 355,76 | 105.48 | 161.75 | 182.79 | 175.49 | 151.14 | 322.37 | 168.05 | 190.65 | 161,681 | 133.77 | 149.31 | 365.11 | 766.53 | 154.46 | 0.00 | 8.06 | 818 |
| | Têne | Bracke | 258.81 | 255.76 | 357.65 | 163.84 | 163.38 | 136.51 | 161.16 | 172.95 | 150.10 | 153.72 | 169.67 | 1313.23 | 140.85 | 346.83 | 245 00 | 155.68 | 462 | 7.95 | 8.17 |
| | Dec. | 35543 | 160.06 | 157.05 | 509-11 | 169, 19 | 164.92 | 158.00 | 163.88 | 133.81 | 181.95 | 152.74 | 163.69 | 11331 | 141.75 | 167-63 | 140-41 | 157.11 | 0.89 | 7.96 | 8.15 |

Price Statistics March 2017

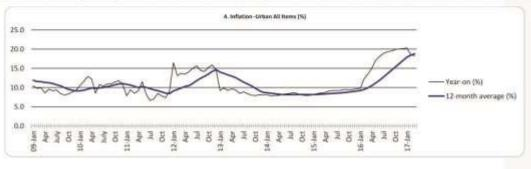


Statistical News

| | | | | | | | Table | g Urban C | ocsumer P | rice Index (I | lase Nover | nber 2009 | = 300) | | | | | | | | |
|------|--------|-----------|----------------------------|--|----------------|----------|--------------------------|------------------------------------|-----------------------|--|---|-----------|-----------|-------------|---------------------|-----------|---------------------|-----------------------------|---------------|-------------|----------------------|
| | | All Serve | All termiters Farm Floduce | All form Less familitadore and Energy | Impurted Folid | Feed | Food & Nam-Akobolic Bev. | Acchelic Beyonge, Tobacco and Kale | Chatters and Footwear | Housing Works, Bechnicky, Gas and Closer Fuel | Formularys & Hoysehold Equipment Miniterance | Heatm | Transport | Cermprinten | Remedian & Colline. | EIBALMANN | Restaulant & Hotels | Myelfareus Goots & Services | Month of Phil | Vege-un (N) | 12 month average (%) |
| We | rights | 2000 | 57533 | 647.93 | 283.11 | çifi.lir | 499.58 | 12.39 | 666 | 791.51 | 69.76 | 27.4 | 74:54 | 10.14 | 2.2 | 40.05 | 34-40 | 17.04 | | | |
| 2015 | Jan | 16474 | 160.38 | 148.13 | 180 86 | 166-90 | 166.44 | 138.69 | 164.15 | 174.89 | 162.97 | 153:54 | 164.16 | 20230 | 142.51 | 148.51 | 147.56 | 158 16 | 0.80 | B.in | 815 |
| - | Feb | 264.84 | 161.38 | 159.37 | 162.15 | 258:10 | 167.64 | 140.16 | 16511 | 135.79 | 154.10 | 155.0% | 266.56 | 114.06 | 243.54 | 149.30 | 148.68 | 159.35 | 0.30 | 8.41 | 8.11 |
| | Mar | 167-40 | 763.69 | 160.74 | 269.66 | 165-54 | 169.41 | 761-42 | 156.51 | 176.86 | 165.61 | 136.70 | 368.16 | 336.36 | 144.33 | 190.87 | 140.87 | riio ila | 0.01 | 6 48 | 826 |
| | Apr | 167.71 | 164.75 | 184.74 | 154.90 | 171.68 | 171.74 | 747.73 | 167.51 | 177.By | 158.44 | 137.70 | 189.00 | 334.56 | 144.90 | 151.61 | 150.76 | 163.79 | 0.76 | 674 | #.33 |
| | May. | 429.59 | 100.81 | 355.73 | 167.00 | 173.53 | 177-95 | 164.33 | 169.47 | 129.57 | 157.50 | 159.57 | 171-14 | 114.73 | 145 33 | 253.60 | 152.07 | 252.52 | 1.11 | 0.09 | 840 |
| | him | 172.10 | 165.19 | 163,92 | 168.64 | 175.30 | ary, Bri | 16538 | 170:14 | thing: | 158.61 | 160.51 | 176-43 | 115.35 | 247.19 | 154.54 | 155.48 | 155.00 | 0.91 | 9.43 | 848 |
| | July. | 175.90 | 169-18 | 164.84 | 260.00 | 116.71 | arrian. | 146.41 | 131.64 | shoot: | 159.40 | 151:40 | 175.58 | 115.66 | 148.35 | 255.6n | 193.61 | 155.75 | n.fe | 9.18 | 8.64 |
| | Aug | 174.30 | 170 38 | 166.70 | 575.31 | 177.85 | 177.26 | 346.94 | 177.42 | 182.91 | 1fi0.44 | 160.04 | 426.06 | 135.63 | 146.81 | 157.64 | 154.36 | 167-3a | 6.51 | 9.15 | ff.59 |
| | Sep | 175.41 | 171.75 | 197,86 | 111(8) | 0938 | 118.66 | 14/1/12 | 175.73 | 183.91 | 191.15 | 163.13 | 116 91 | 116.39 | 149.57 | 198.00 | 155.11 | 1167-87 | 0.56 | 9.46 | 8.68 |
| | Oct | 125.13 | 474-95 | 168.52 | 373.74 | 100.10 | 479-47 | 140.00 | 474-93 | ab. pt. | 363.79 | 165.90 | 427-93 | 130.63 | 199.11 | 159.36 | 155-19 | #58.kg | 0.44 | 9.60 | 8.79 |
| | Nov | 177.94 | 171.85 | 169.30 | 175.84 | 181.54 | Life By | 349.76 | 125.85 | affic git: | 161.34 | 164.46 | 129.98 | 226.80 | 199.40 | 100.14 | 105:30 | 168.gc | 0.50 | 944 | II ga |
| | Oes: | 179.11 | 174.30 | 120.71 | 1077.65 | 183,79 | diam | 151.53 | 126.51 | 185/88 | 163.37 | 165,64 | afteur | 347.16 | 252.13 | distri | 155.15 | 1211.76 | 1.10 | 9.87 | 9.05 |
| 2405 | Jan | 180.77 | 175.81 | 100.23 | 138 13 | 285,48 | 184.80 | 152.64 | 179.91 | 186.96 | 164-18 | 107.09 | 184.66 | 107.75 | 253.44 | 153.31 | 160.00 | 175.16 | 686 | 9.73 | 9:19 |
| | Feb | (86.11 | (81.18) | 174.95 | 183.44 | 187.79 | 187.06 | 104.78 | 165.41 | 105.61 | 157.33 | 169.18 | #16.8g | 116-41 | 354.39 | 167.43 | 165.80 | 376.60 | 5.00 | 11.25 | 9.53 |
| | Mar | alfig gar | 184 15 | STEAR | 187.81 | 197.11 | 191.30 | 337.75 | 186.13 | 108.79 | 120.53 | 371-34 | 332.61 | 319.26 | 155.87 | 169-31 | 161.04 | 176.60 | 1.61 | 13.45 | 4.93 |
| | Apr | 350.30 | 185.01 | 179.79 | 101.10 | 394.30 | 193.45 | 100.73 | atti kg | 227.14 | 374.30 | 171.68 | see off | 129.67 | 155 95 | 171.76 | 151 81 | 338.09 | 2.17 | 15.85 | 30.47 |
| | May | 196.54 | : 193.28 | 251.75 | 197,77 | 139.54 | 196.91 | 151.48 | 10.100 | 130.47 | 375.34 | imist | 359.91 | 338.46 | 160.30 | 125.0% | 165.43 | 183.70 | 2.06 | 17.16 | 11.15 |
| | him | 105.16 | 105.91 | 107.01 | 301.10 | 30304 | 383.06 | 155,60 | 105.07 | 135.55 | 119.50 | 138.92 | 304.48 | 135.10 | 153.13 | 127.38 | 186.95 | 185.48 | 1,75 | (8.22 | 11.93 |
| | dut | 205.30 | 195.73 | 109.12 | 205.18 | 305,73 | 204.68 | 168.44 | 239.50 | 139.15 | 180.53 | 179.5% | 83,804 | 131.70 | 252.07 | th 9 | 168.08 | 187.19 | 2.35 | 15-93 | 12.75 |
| | Aug | ante | 201-6 | 190-5 | 302-4 | 102.7 | 116.6 | 170.0 | 201.5 | 241.2 | 181.6 | 180 4 | myk | 197.1 | 362.8 | 184.9 | 4684 | SHLE | 0.91 | 19.33 | 13.60 |
| | Sep | 209.4 | 103.6 | 102-6 | 209.4 | 2054 | 3083 | 171-5 | 203.8 | 393.5 | 1818 | 181.1 | 133.2 | 132-6 | 1614 | 187.6 | 168.9 | 1886 | 9.79 | 10.48 | 39.55 |
| | Oct | 1113 | - 1051 | 101.6 | 311.2 | 1113 | 110.9 | 151.9 | 205.8 | 144.8 | then | 182.2 | 717.4 | THE | 164.4 | 296 E | utigs | 2912 | u.Br | 19-91 | 15.31 |
| | Her. | Jan 1 | - anti-y | 105.0 | 2112 | 2212 | 212.5 | :479.0 | 207.8 | 146.3 | 1853 | 1054 | 1116 | 3113 | 165.3 | 197.1 | 1/0.1 | 191.0 | 0.7E | 20 07 | 15.10 |



| | | | | | | Table | g Urben C | proumer P | vice trides (B | lase Nover | nber 1009 | * 100 | | | | | | | | |
|---------|---------|---------------------------|--|----------------|-------|--------------------------|------------------------------------|----------------------|---|--|-----------|---------|--------------------|------------------|-----------|--------------------|-------------------------------|---------------|-------------|----|
| | Albesta | Al fema Lam Serie Pondure | All term Long Ferri Fridace, and Energy | Amplithal Food | Form | First 5 Nov-Montrale Sey | Acadesic Bearings Teleatruand Sola | Cathing and Footness | Hesing Water, Dectroity, Serand Other Fuel | Funding & Household Engineer Markenance | Modelle | Torrgot | Correspondications | Recombod Collune | Education | Restaura & Pictria | Mocellaneous Goods & Services | Manth-sin (H) | The set (N) | |
| Weights | 3000 | 505.00 | 440.93 | 195.13 | 0634 | 690.59 | 11:39 | 65.5 | 191.51 | 19.04 | 104 | 74-54 | 2014 | 32 | 40.05 | 14.65 | 10.65 | | | |
| Dec | 2153 | 3461 | 997.S | 215.3 | 316.2 | 215.0 | 375 P | 310.1 | 347.7 | 489.0 | 184.4 | 215.7 | 133 s. | 186.5 | 194.4 | 121.2 | 1985 | a olf | 21112 | 97 |
| - Stee | 157.5 | 230.0 | 199.0 | 10.1 | 1351 | -117.9 | grin | 311.0 | 1633 | 100 1 | 1816 | inte | 333.6 | 107.1 | 1963 | 377-9 | 3963 | 1.01 | 0131 | |
| Feb | Bitts | 111.7 | 685 | 310.5 | 223.6 | 1111 | 127.6 | man fi | 355.5 | 399.9 | 187.1 | 111.0 | 134.0 | 169.0 | 198.4 | 174.3 | 195.1 | 133 | 10.57 | 11 |
| Nav | 1067 | 815.7 | 104.5 | 222.0 | 338.8 | 632.5 | 179.4 | 318.3 | 200 | 2997 | 189.1 | 3359 | 134.8 | 176.5 | 300.4 | 126.1 | 3053 | 106 | 18.00 | 18 |



Price Statistics March 2017

NATIONAL EURIAGO OF STATISTICS

Statistical News

| | | | | | | | | Table 4.Ru | nal Consun | er Pras In | des (Base) | Novemberado | 9 = 1000 | | | | | | | | |
|------|-------|--------|-------------------------|---|------------------|---------|---------------------------|--|-----------------------|---|--|-------------|----------|---------------|----------------------------|----------|-------------------|--------------------------------|------------|-------------|----------------------|
| | | Althem | Alitenstens Fam Pooker. | All barrs) ess Farm Produts, and Energy | linguorised Food | Feed | Fourt & Nov-Alcohole; Bev | Alcebrate Beverings Tablectoring Kole | Chittery and Footween | History Water, Electronic Ses and Other Fuel | Furnishings & Hoodelfield Equipment. Maintenance. | Health | Tampot | Communication | Representation & Cultures. | Esternon | Bedannan & Hatels | Miscellaneous Goods & Services | Mortham(N) | Vesi-on (N) | ES-marth average (%) |
| We | ghts: | 1900.0 | 505.1 | 437.4 | 1157 | 537.3 | 140.9 | 10.0 | 857 | 142.0 | 20.7 | js.s | 57.1 | 1.0 | 6) | 38.9 | 10.1 | 15.8 | | | |
| 2079 | - ben | 10.00 | HI SA | 99.83 | | 89.10 | Taxa . | 37.53 | 95.15 | 87.15 | 81.73 | 97.89 | 89.55 | 95.11 | 30.70 | 64,46 | 97.85 | 95.33 | 0.79 | 15.92 | 56.02 |
| | Eeti | 89.61 | Baut | 90:34 | | 89.60 | 89.60 | 9830 | 95,68 | Byas | 81.93 | 99.02 | 85.58 | 95.14 | 89.73 | 65.40 | 98.83 | 93.05 | 0.55 | 12:35 | 13.09 |
| | Stor | 201.16 | 89.61 | 39.75 | | 99.65 | -99.69 | 98.03 | 9636 | 118.84 | \$2.53 | 19551 | Ns.68 | 95.13 | 30.30 | 76 pt | 97.90 | 95.75 | 871 | :46.29 | 23.51 |
| | Apr | 99.71 | 90.21 | 91.76 | | 91.311 | 98.32 | 97:49 | 99.18 | 88.53 | 84.64 | 103.35 | 52.04 | 95.13 | 90.79 | 101.92 | 99.54 | uyat | ade | 45.72 | 14.64 |
| | May | 52.61 | \$2.26 | 93.81 | | 93.30 | 93.31 | 98.75 | 16.46 | 85.68 | 84.30 | 300.311 | 96.04 | 95.11 | 91-91 | 88.37 | 97.97 | 95.79 | 2.06 | 35.11 | 15.10 |
| | lune | 96.65 | BAST | 96.16 | | 93:37 | 85-14 | No Re | 97.11 | 3151 | Big. Dt. | ann aft | 89.61 | 95.13 | 01.11 | HII: 65 | 98.17 | 97.56 | 1.95 | 12.71 | 35-07 |
| | 3dy | 99-53 | 95.57 | 97.5% | | 97.74 | 97.46 | 100.36 | 95.75 | 95.94 | 39.56 | 301.48 | 82.21 | 48.17 | 95.75 | 90.44 | 98.18 | 99.115 | 2.25 | 11.97° | 14.43 |
| | Aug | 92.02 | y6.sx | 96.87 | | 198.77 | 98.75 | 99.65 | 98.33 | 95.59 | 300.59 | 502.99 | 39.09 | 300.45 | 96.34 | 301.34 | 98.95 | 300.05 | 1.32 | 22.7d | 14.80 |
| | Sep | sh Ne | 97.43 | glt.rs | | 59.1R | .99.33 | yll fer | 18.16 | 96.76 | 107.25 | 103.33 | 93.19 | 300.93 | 195.81 | 99.77 | 100.12 | 99.55 | =67 | 49.55 | 14.65 |
| | 0.0 | 99.16 | 107.10 | ykyt. | | 100.03 | 200.02 | 99.54 | uh Br | 12.91 | 37.95 | 374,38 | 39.51 | 300.00 | 30.00 | 99.55 | 99.35 | 98.93 | 871 | 13.64 | 14.45 |
| | Nicry | 100.00 | 100:00 | 900.00 | 100.00 | 100.00 | 200.00 | 100.00 | 100:30 | 101.00 | 100.00 | 220.00 | 300.00 | 300.00 | 100.00 | 200.00 | 300.00 | 600.00 | 0.05 | 14.16 | 14,37 |
| | Dec | 211.78 | 1011.66 | 313-19 | 200.29 | 103.00 | 393.53 | 303.48 | 101.01 | 59.74 | 102.40 | 203.03 | ana fa | 200 63 | 90.00 | 202.25 | 101.04 | 301.90 | 3.78 | 16.05 | 14,22 |
| 2008 | lan | 102.53 | 101.07 | 101.45 | 101.17 | 104.43 | 1114-87 | 103.61 | 101.77 | 98.07 | 103.91 | 103.48 | 101.70 | 39-47 | 100.67 | 203.39 | 305.49 | 103,70 | 8.70 | 16.55 | 14.33 |
| | Feb | 105.58 | 10176 | 104-86 | 307.37 | 100.44 | 306.92 | 103.44 | 195.77 | 300 55 | 105.54 | 104.51 | 105.11 | 100 52 | 90.50 | 104.34 | 200.03 | 305.58 | 1,02 | 27.92 | 15.49 |
| | Mir | 111.99 | 365.75 | 103.47 | 100.58 | 104-50 | 304,286 | 106.71 | 103.79 | 101.00 | 105 30 | 103.36 | 303.14 | 300.62 | 108-07 | 105.43 | 103.97 | 103.0% | -12-511 | 25.75 | 14.60 |
| | Apr | 195.53 | 22.06 | 376,73 | 100.61 | 1175.78 | 307.10 | 105.53 | 1114.29 | 105.84 | 107.36 | 103.19 | rofi fin | 370.00 | 198.73 | 259,77 | 518.15 | 105.45 | 1.54 | 16.17 | 14.47 |
| | May | 907.11 | 306.4R | 107:90 | triy.3% | \$27.30 | 307.51 | 405.25 | 100 Bu | 104.57 | 101.05 | 3175.38 | 306.61 | 99.43 | 90138 | 111.09 | 110.71 | 109.38 | 2.05 | 25.75 | 54.54 |

Price Stallslics March 2017



| | 211 | | | | | | | Table 4.Ro | rd Comun | er Price in | des dime t | koverniber 200 | 9 = 1001 | | | | | | | | |
|-------|-------|-----------|------------------------------|--|---------------|---------|----------------------------|--|------------------------|---|---|----------------|------------|-----------|----------------------|---------|---------------------|------------------------------|--------------|-------------|----------------------|
| | | All Merrs | All terms Less Farm Produce. | All herm Less Farm Produce and Energy | Imperted Food | Food | Fired & Non-Alcoholic Ben- | Alcoholic Benevarye Tohacccant Kolo | Clothing and Feotivear | Housing Water, Dectricity, Gas and Other five! | Furnishings & Hisatehtidd Equipment Maximienance | Heinelli | Stathagoat | Committee | Recreation & Culture | Chouses | Mestacrant & Potein | Macelannias Godili & Serater | Month-on Per | Vezr-on (N) | 12-month average (%) |
| Wei | ghts | 3000.0 | 903.1 | 437-6 | 113.7 | 235.3 | 549.9 | 31.5 | B5.7 | 347.1 | 30.7 | 39.3 | 573 | 48 | 5.7 | 38.9 | 20.1 | 25.8 | | | |
| | - Jun | 999.63 | 100:76 | 10935 | 109.20 | 111/33 | 31136 | 109:51 | 109-43 | 104.43 | 192.44 | 108.91 | x4.80x | 100.96 | 100.46 | 306.36 | 10543 | 109.87 | 3.74 | 16-13 | 14.7 |
| | Jul | 110.66 | 107.67 | 10939 | 109.48 | 100.54 | 113.16 | 209.85 | 339.11 | 105:18 | 109.56 | 309.20 | 105.94 | 201,39 | 109.09 | 304.91 | 103.88 | 130.24 | 0.94 | 14.61 | 150 |
| | Ayg | 333.03 | 105.50 | 338/83 | 111.36 | 114.60 | 235.19 | 214.21 | 113.35 | 160.91 | 105.53 | 223.79 | 301.96 | 200.38 | 101.86 | 104.31 | 385.73 | 199.74 | 110 | 15.16 | 15. |
| | Sep | 313.04 | 333.7% | 333.33 | 114.05 | 315.11 | 166.65 | 110.80 | 111.43 | 113.33 | 183.65 | 113.57 | 333.75 | 353.13 | 106.93 | anil gé | 105.95 | 113.03 | 0.77 | 15.62 | 15 |
| | Oct | 133.93 | 3357 | 170.57 | (63.90 | 104,40 | 334.53 | 113.51 | 113.00 | 117.16 | 115.43 | 107.14 | 30,500 | 50434 | 110.03 | 1115.51 | 110.00 | 110-90 | 0.6 | 14:35 | 75 |
| | Non | 113.62 | 111173 | 1111.53 | rafi.uh | 105.88 | 115.64 | 113.96 | 111.05 | 115.53 | 334.25 | 1101-00 | 111.82 | 301.73 | 105.15 | 307.69 | ant ye | 333.52 | 4.77 | 13.42 | 257 |
| | Dec | 131,77 | 111,76 | 113.71 | 116.98 | 127.00 | 337.29 | 113.71 | 113.57 | 114-33 | statig | 332.61 | 114,00 | 303,61 | 105.57 | 3193.04 | 316.17 | 333.63 | 1.39 | 1174 | 45.3 |
| PPAL. | Jan | 139.70 | 119.51 | 358.90 | 130.03 | 116.13 | 130.50 | 113.01 | 115.98 | 115.45 | 114.53 | 111.04 | 110.03 | 20179 | 108.53 | 109.43 | 108.18 | 114.97 | 3.30 | 15.55 | -85 |
| | Feb | 338.25 | 336.73 | 335.65 | 129.40 | 179.46 | 130.74 | 115.05 | 135.75 | 114.08 | 316.63 | 331-36 | 131.66 | 107.37 | 308.44 | 109,70 | 310.30 | 113.8% | -0.79 | 37.48 | 14.1 |
| | Myr | 333,07 | 119.60 | 110.13 | 120,58 | 119.51 | 109.79 | 135.35 | 117.26 | 134.35 | 776-98 | 115.04 | 118.41 | 307.83 | 109.33 | 1107,57 | 10534 | 111,88 | 3.86 | 16.43 | 14.5 |
| | Apr | 375.44 | 139.37 | 335.63 | 111.65 | 111.09 | 120.50 | 11631 | 116.11 | 125.13 | 31/5-03 | 336.73 | 116.84 | 207.23 | 107.64 | 333.08 | 111.88 | 114-09 | 16.25 | 13:12 | 34.5 |
| | May | 311-11 | 330.54 | 310.83 | 124-35 | 310:11 | 130.40 | 116.54 | 119.04 | 115.52 | 336.75 | 311.79 | 115.37 | 108.12 | 100.03 | 111.00 | 111.96 | 116.37 | 1.40 | 13.04 | 14-1 |
| | Jen | 222-20 | 113-41 | 133.77 | 111.47 | 333-93 | 111-1/5 | 115.95 | 118.64 | 195.97 | 117.09 | 11H16 | 710-13 | 308.66 | 109.16 | 111.60 | 333.53 | 130-51 | 1.15 | 11.83 | 24. |
| | Jul | 133.81 | 331.84 | 103.44 | TEST | 133.37 | 117.45 | 117,51 | 117.01 | 195.97 | 110.14 | 117.90 | 137.14 | 108 53 | 155.14 | 111.75 | 332.63 | 133.17 | 0.85 | 31.70 | 13.1 |
| | Aug | 325.50 | 115.11 | 123 fit | talling | 176.80 | 116.07 | 118.57 | 139.43 | 118 16 | 12014 | 319,86 | 121.83 | unf.fla | 1111.69 | 113.96 | 116.16 | 125.36 | 1.61 | 11:13 | 33.4 |
| | Sep | 117.35 | THE | 125.17 | 315 4/7 | 125.13 | 117:97 | 312.97 | 111.14 | 147.16 | 115.27 | 3031 | 172.05 | 508.43 | 111.01 | 156-56 | 114,03 | 252.13 | 1.41 | 11-20 | , 33.2 |
| | Oct | 228.55 | 317.93 | 137.57 | 118.15 | 118.18 | 117.85 | 130.15 | 111.81 | 130.95 | 358.78 | 12182 | 111 99 | 108.64 | 111.05 | 154.57 | 314.79 | 115-33 | 0.94 | 13.78 | 221 |
| | Nev | 318.55 | 11741 | 117.35 | 128 35 | 120.13 | 139,62 | 223.86 | 111.54 | 136.52 | 120.57 | 222.16 | 123.66 | 105.56 | units | 214,58 | 115.08 | 129.67 | 11.00 | 17.15 | 22.5 |
| | Dec | 135.00 | 127/07 | 127.00 | 118.81 | 131.7) | 13103 | 122.21 | 124.09 | 135.14 | 120.55 | 12141 | \$19,22 | 308.33 | 11/81 | 314,60 | 115.99 | KIZ-HIE | 11.7K | 11.11 | 22.7 |
| 2002 | Ján | 231.28 | 125/81 | 130.76 | 12f 39 | 112 41 | 21) 95 | 226.43 | 111.35 | 11874 | 120.59 | 333.33 | 128.25 | 222 (0) | 119.17 | 23(2) | 317.25 | 131.84 | 1.77 | 9.68 | 12. |
| | Feb | 331.5% | 330.03 | 330.89 | 225.43 | 132.15 | 332.76 | 325.43 | 111.31 | saft fin | 330.53 | 111.31 | 115.17 | 333.00 | 110.17 | 155.72 | 337.45 | 231.81 | n-aft | 20.86 | 22.2 |
| | Mor | 534-40 | 107.14 | 116.01 | 131.16 | 134.90 | 134,69 | 127.43 | 137.33 | 343.68 | 333.25 | 136.11 | trage | 115.07 | \$17,93 | 136.73 | 129.35 | 132.74 | 2.09 | 11.01 | ¥1.7 |
| | .A421 | 334.43 | 132.01 | 3.25.48 | 133.77 | 235-111 | 134.61 | 1437.79 | 133.00 | 142.22 | 333.59 | 130.71 | E30.33 | \$25,10 | 448.35 | 145.68 | 110 115 | kjr.fti | 111.03 | 17:54 | 11. |

Price Statistics March 2017



Statistical News

| | | 911 | . :- | | | | | Tible 4 Ru | ral Consum | ser Price in | des (Bine) | invente zur | 9 = 3000 | | | | | | | | |
|------|------|----------|------------------------------|--|---------------|--------|----------------------------|---|------------------------|---|---|-------------|-----------|-------------|----------------------|-----------|--------------------|------------------------------|-------------|--------------|-------------------------|
| | | All bens | All tems Less Farm Populate. | Althemstess Farm Pubbocs and Energy | Amperted Food | Food | Food is Non-Alcoholic Bev. | Alcoholic Beverage. Tabacco and Kola | Chethery and Fuctories | Housing Water, Bischnoty, Sas and Other Fuel | Farmfrings & Hasperoot Egapment Mantenance | Headille | Transport | Commissions | Reconstrar & Culture | Education | Hestacourt & Hutsh | Mazetimenus Goods & Services | Monthanolis | Visit do Phi | this absent process (8) |
| We | ghin | U000.0 | 9014 | 627.4 | 113.7 | 552-3 | 540.9 | 20.6 | By 2 | 347.8 | 50.7 | 37.5 | 57.2 | 4.0 | E.F. | 18.1 | 10.3 | 2531 | | | |
| | May | 615.41 | 19831 | 198.65 | 111.51 | 105.55 | 136.33 | sultas | 192.61 | 147.57 | 133.94 | 431.48 | 130,66 | 115.25 | 146.77 | 125,65 | 111.07 | 133.74 | 274 | 11.75 | 11.1 |
| | Am | 13633 | 125.75 | 138 to | 12101 | 227.44 | 112.11 | 110 40 | 131.64 | 146.17 | 114-33 | 131.57 | 131.18 | 115.72 | 119.04 | 125.88 | 111.57 | 110.47 | a fig. | 11.95 | 11. |
| | plyf | 136.87 | 340.37 | 116 92 | 111.70 | 127.98 | 137.7% | riff.95 | 137.91 | 145.38 | 134.71 | 131.61 | 231,65 | 110.76 | 119.07 | 125.05 | 123.89 | 332.73 | 0.25 | 30.73 | 13, |
| | Aug | 237.76 | 141.91 | 135.76 | 434.53 | 339.10 | 138.67 | 129.41 | 133 45 | 147.38 | 134.69 | 233.21 | 132.13 | miles. | ing.rd | 236.63 | 122.99 | nga Ng | 0.65 | 9.68 | 31 |
| | Sep | 138.93 | 343-34 | 139.58 | 134.40 | 140.55 | 448.31 | 136.00 | 134-75 | 44H 92 | 135.68 | 137.29 | 132.52 | 118.25 | 119.99 | 336.76 | 123.06 | 132.90 | 0.85 | 9.17 | 34 |
| | Det | 349.61 | 143.37 | 140.35 | 135.99 | 167.02 | 141.77 | 131.13 | 335.43 | 149.00 | 135.99 | 171.05 | 113.98 | 116.64 | sacily. | 115.10 | 144.31 | 134.73 | 0.89 | 9.02 | 10 |
| | Nov | 14/1/10 | 147.50 | 140 98 | 132.65 | 343.79 | 147.93 | 101.67 | 13630 | 150.36 | 136.68 | 133.79 | 154,18 | 116.85 | 120.81 | 116.99 | 119-51 | 135.58 | 0.63 | 9.76 | 10 |
| | Dec | 142.13 | 143:54 | 161.90 | 138.33 | 384.51 | 366.76 | 131.84 | 137.11 | 151.95 | 136.95 | 136.11 | 135 67 | 107.43 | 331.73 | 129.10 | 125.30 | 134.96 | 0.72 | 30.48 | 10. |
| (19) | 389 | 143:17 | 144-93 | 167.37 | 139-16 | 14571 | 145-53 | 133.62 | 138-51 | 133.98 | 1085 | 334.40 | 136:12 | 107.13 | 171/6 | 119.19 | 125.64 | 135.15 | 0.73 | 9.05 | 10 |
| | Feb | 194.10 | 144.55 | 162.68 | 140.20 | 145.41 | 345.54 | 134.71 | 139.66 | 153.57 | 139.20 | 135.57 | 157.35 | 127,60 | 112.57 | 119.93 | 116.61 | 135.23 | 0.63 | 9.49 | 10. |
| | Mar | 145.78 | 142.08 | 145.92 | 140.00 | 14.84 | 142.94 | 135.40 | 139.75 | 157.58 | 139.80 | 135.54 | 417.55 | 147.84 | 333.62 | 130.97 | 126.52 | 137.79 | n.fiz | H.09 | 10. |
| | Apr | 146.38 | 11/6-51 | 144.29 | 240.49 | 145.15 | 148.85 | 136.17 | 141.11 | 154.67 | 143.17 | 137.93 | 139.00 | 115.03 | 114.4E | 151.77 | 127.27 | 139.11 | 0.26 | F.81 | 9.7 |
| | May | 147.11 | 347-23 | 144.48 | 11/1/92 | 345.75 | 149-19 | 127.12 | 141.31 | 155.16 | 753.73 | 135.73 | 135-34 | 118.43 | 125.05 | 10334 | 118.17 | 136.07 | 431 | 865 | 9- |
| | jun. | 397.90 | 157.55 | 366.77 | 147.20 | 130.82 | 157.53 | 337.55 | 342.25 | 355.701 | 165.94 | 140.01 | 140.16 | \$10.73 | zasile. | 111.63 | 128.42 | 140.31 | 254 | 8.22 | 9.7 |
| _ | M | 168.54 | 148.76 | 116.01 | 163.67 | 352.75 | 351-43 | 138.40 | 36337 | 115.18 | 144.75 | 140.53 | 140.16 | 139-01 | D25.98 | 111.85 | 135.17 | 140.59 | 4.11 | 8.60 | 9.5 |
| | Aug | HIR GC | 153.35 | 14.17.15 | 143.70 | 352.35 | 153.03 | 138.80 | 143.58 | 155.11 | 154.70 | 140.66 | 340.39 | 119.05 | 116:11 | 136.30 | 125.21 | 140.77 | 0.28 | Rap | 8. |
| | Sep | 150.04 | 151-91 | 145.94 | 144.70 | 353.65 | 153.31 | 139.51 | 164.75 | 157-14 | 145.01 | 161.45 | 141.50 | 119.57 | 156.55 | 135.18 | 139.19 | 141.64 | 774 | 7.95 | 8.1 |
| | Oct | 151.14 | 151.81 | 150.84 | 145.88 | 151.82 | 154.57 | 140.65 | 145.36 | 157.90 | 146.71 | 143:48 | 142.50 | 120-47 | 327-62 | 136.43 | 131.22 | 142.80 | 11.73 | 7.79 | -2. |
| | Nec | 353.17 | 19375 | 151.99 | 145:76 | 155.99 | 155.65 | 14131 | 345.45 | 158.77 | 147.31 | 143.00 | 143.15 | 120-38 | okg | 137.19 | 132.08 | 144.13 | 0.68 | 7.65 | 8.4 |
| 000 | Dec | 353.33 | 155.19 | 153.07 | 148.03 | 157.36 | 167.61 | 161.96 | 347.47 | 159.54 | 145.48 | 346.56 | 165,08 | 121.31 | 118.98 | 138.00 | 133.77 | 145.23 | 0.76 | 2.88 | 8, |
| 2014 | 241 | 151.38 | 155-51 | 153.76 | 148.95 | 198.61 | 158.17 | 143.67 | 148.43 | 160.16 | 145.20 | 166.94 | 165.36 | 123.10 | 130.0€ | 138.71 | 133:55 | 146:11 | 0.68 | 9.83 | 83 |
| | Feb | 155.13 | 155.15 | 154.12 | 140.57 | 199.54 | 259.20 | 143.10 | 145.15 | 160.71 | 1435.87 | 165.63 | 145,87 | 311.31 | 131-33 | 136.86 | 134.39 | 345.35 | 8.49 | 7.66 | 5.1 |
| | Mar | 156.39 | 255 fts. | 154.97 | 150.67 | 163.36 | 150.81 | 244.00 | 349.94 | 101.58 | 250.78 | 146:57 | 146.89 | 122:80 | 131.fla | 139.54 | 335.4ff | 147.19 | 0.61 | 246 | 8,0 |



| | | | | | | | | Table 4 Hz | rof Carrown | w Prick in | der (Back) | iovenile: Im | (odx = p | | | | | | | | |
|------|-------|----------|------------------------------|---|----------------|---------|-------------------------|--------------------------------------|----------------------|---|---|--------------|-----------|------------|----------------------|---------|----------------------|----------------------------|--------------|-------------|----------------------|
| | | AS Herri | All heres Less Form Produce. | All term Less Pain Protices and Energy | Anymeted Found | Fissel | Food & Non-Akohahi, Bes | Alcoholic Beverage Tobacco and Rulls | Outhing and flushman | Houng Water, Bethoriz Gas and Other Fool | Funditing & Household Egyptem Mantenance | Health | Transport | Commercial | Rectacion & Culture. | Founten | Bestlacrant & Hornic | Michlangov Goods & Seniess | Month-on (%) | Vegroe (14) | as-month average (%) |
| Wie | gfm | 30000 | 511.1 | 437-4 | 1117 | 518.3 | 544.9 | 311.6 | 857 | 147.3 | 50.7 | 33.2 | 57.3 | 4.0 | 6.7 | 38.9 | 10.4 | 45.0 | | | |
| | Apr | 957.34 | 157.57 | 755.74 | 151.46 | 164.11 | 16:00 | 344.74 | 150.70 | 351.34 | 151-28 | 146.88 | 147.57 | 141.45 | 137-54 | 139.96 | 135.67 | 347.65 | 0.50 | 7.47 | 7.97 |
| | May | 158-53 | 199.60 | 150,60 | 151.85 | 103.99 | 163.23 | 145.66 | 151.01 | 163.47 | 151.58 | 148.01 | 148.62 | 124.00 | 133.48 | 149.99 | 135-00 | 168.55 | =77 | 3.76 | 7.90 |
| | Art | 159.71 | 159.57 | 157-65 | 153.99 | 164.85 | 354.49 | 146.60 | 353.00 | 164.75 | 153.66 | 140.86 | 149.61 | 114.66 | 134.30 | 163.36 | 137.83 | 149.71 | 274 | 1.98 | 7.8 |
| | All | 160.66 | 155.76 | 157.96 | 154.99 | 105-01 | 165.61 | 147.68 | 154.10 | 165.75 | 154.24 | 559.50 | 150-01 | 124,80 | 136-91 | 141.62 | 138.69 | 100.95 | 0.60 | Ross | 2.8 |
| | Aug | 191.41 | 150.35 | 158.52 | 15514 | 166.84 | 166.47 | 148.11 | 154.98 | 166.79 | 154.95 | 153:79 | 150.66 | 135.00 | 135.50 | 143-55 | 130.16 | 151.30 | 8.47 | 8.37 | 7.0 |
| | - Sep | 161.41 | 161.51 | ua fo | 155.48 | 107-90 | 167.53 | 148.99 | 155.05 | 107.05 | 19631 | 139.96 | 353-37 | 125.17 | 116.04 | made | 139.91 | 151.00 | 0.62 | H.24 | 218 |
| | Oct | 163.25 | 162.40 | 160.68 | 157:34 | 168.76 | 168.18 | 149.8s | 452.07 | 167.75 | 357.22 | 152.00 | 151.75 | 10571 | 136 48 | 164.83 | 164.00 | 153.25 | 032 | Ber. | 7.90 |
| | Nev | 164-19 | 163.30 | 161.59 | 158 34 | 169.71 | 169.33 | 150.47 | 458.76 | 968.63 | 158.20 | 553.99 | 152.77 | 135.04 | 130105 | 145.61 | 141.87 | 154.19 | 0.57 | 7.90 | 7.9 |
| | Dec | 165.53 | 164.59 | 162.90 | 159.66 | 179.34 | cyclis. | 151.63 | 159.64 | 159.67 | 459-36 | 154.22 | 153:43 | 126.19 | 137.56 | 146.61 | 143.33 | 155.43 | or the | 7.96 | 7.9 |
| 2005 | Jan | 066:30 | 165.81 | 154.15 | 160.00 | 172.67 | 171.18 | 152.59 | 193.14 | 100.91 | 161.78 | 355.49 | 154.18 | 126.39 | 118.81 | 147.74 | 144.40 | 105.52 | 0.81 | 8.16 | 3.5 |
| | Firb | 168.00 | 165.88 | 165.48 | x12.50 | 175.87 | 175 48 | 153:53 | 161.39 | 121.86 | 261.76 | 196.62 | 155.07 | 126.76 | 135.15 | 140.81 | 145.63 | 19.61 | 0.00 | 8.29 | 7-95 |
| | Mar | 359-33 | 358.3B | 255,09 | 359,65 | \$75.65 | 325.23 | 254.62 | 353.79 | 375.04 | 263.30 | 255.05 | 235.35 | 127,01 | 119.91 | 249.38 | 145.33 | 259.45 | 0.01 | 8.40 | 8.0 |
| | Apr | 120.78 | 169.29 | 157.48 | 165,00 | 127.31 | 175.71 | 355.43 | 164.71 | 374.65 | 154.20 | 210.01 | 352'43 | 192301 | 140.91 | 150.46 | 147.48 | 159.95 | 8.7% | 8.66 | 8.1 |
| | May | 572.65 | 171.25 | 159-27 | 166.511 | 178 93 | 128.51 | 250.00 | 356.75 | 176.84 | afig.ga. | 260.76 | 159.13 | 127.61 | 141.66 | 101.86 | 149.10 | a64.26 | 164.1 | Right. | 8.5 |
| | Arr | 179.44 | 178.59 | 120 48 | 158.47 | 180.79 | 180.36 | aut au | 168.31 | 177.87 | 152.09 | 261.48 | ato uti | 127.95 | 161.01 | 213.25 | 150.61 | 161.61 | max | 8.20 | 6.7 |
| | Subj | 175.50 | 373.70 | 171.54 | 100.07 | 382.20 | 5fix.79 | 350.79 | 169.61 | 379.84 | 167.74 | 161.50 | sta to | 118.31 | \$43.77 | 154.79 | 151.78 | 354.52 | 4.73 | 9.74 | 8.4 |
| | Aug | 176.55 | 174-78 | 177.46 | 171.34 | 18331 | 181.86 | 150.13 | 170.98 | situ 23 | 158 41 | 163.30 | 161.40 | 118-58 | 143.94 | 155.05 | 157.71 | 105.44 | u to | 9.30 | 8.5 |
| | Sep | 177.52 | 175.67 | 17534 | App. dat | 184-33 | 18390 | 181.17 | 171.66 | string | 169.48 | 145.86 | 163.28 | 118.72 | 344.45 | 157.50 | 153.65 | 166-11 | 0.55 | 9.30 | 8.6 |
| | Det | 126.43 | 176.37 | 134-04 | 173.94 | illsof | 184.64 | 163.06 | 171.37 | 181.54 | 165.68 | 16431 | 164.19 | 11911 | 144.01 | 108.65 | 154.31 | 106.94 | 0.39 | 9.16 | 8.7 |
| | Mos. | 179.40 | 177.64 | 125.03 | 175.14 | 186.53 | 186.07 | 161.94 | 173.45 | 182.30 | 170.11 | 164.82 | 165.83 | 12935 | 145/64 | 159.43 | 154-99 | 167.93 | 0.66 | 9.26 | 8.8 |
| | Dec | 181.11 | 128.21 | 126.30 | 177.01 | 188.57 | 188.11 | 164.37 | 175.54 | 183.16 | .125.11. | 165.96 | 167,49 | 139.03 | 146.95 | 160.41 | 156 63 | 169.93 | 0.95 | 341 | 8.9 |
| 2016 | 300 | 181.69 | 180.16 | 177.64 | 138.86 | 190.31 | 189.85 | 166.07 | 177.23 | 184.37 | 172.05 | 167.38 | p68.90 | 130:57 | 147.81 | 161.60 | 157.98 | 171.60 | 0.88 | 9.48 | 9.0 |
| | Feb | 185.06 | MLO | 180.45 | 181,46 | 293.16 | 141.6c | 168:15 | 129.73 | 190/88 | 374.23 | 164.48 | 131.48 | 141.65 | 149.19 | 167.17 | 159.48 | 272.81 | 1.79 | 10.64 | 4.2 |

Price Statistics March 2017



Statistical News

| | | | | | | | Table 4 Ru | nel Entern | ne Proce to | ties (Base) | imember 200 | 9 = 3000 | | | | | | | | |
|---------|-----------|-----------------------------|--|----------------|--------|----------------------------|---|-----------------------|--|--|-------------|----------|--------------|-----------------------|----------|--------------------|-------------------------------|--------------|--------------|-------------------|
| | All berni | All bens tons Parm Produce. | Abhem Lein Farm Produce, and Energy | Imported Fouri | food | Front & Ham Alceholy, Sen. | Akatedic Besenage. Tobacco and Kriss | Clothing and Footwear | Hussing Water, Decrepty, Gar and Other Ford | Formshings & Hopeahold Equipment Memoranics | Health | Thinkson | Commentation | Recreatury & Culture. | Discrim | Restactor & Potels | Macedanesus Espots & Services | Month-on (%) | Vegr-ce (19) | sameth semage (N) |
| Weights | 1000.0 | 509.9 | 417.6 | 143.7 | 231.3 | Sea 9 | 10.5 | W52 | 167.5 | 99.7 | 35.5 | 57.4 | 4.0 | 6.7 | 18.0 | 30.7 | 15.6 | | | |
| Har | 185.31 | affy.92 | ufgay. | 486 ya | 250.5L | :395.9f | 1,70,55 | 485.85 | 295(3). | -xccalii | 171/30 | 1275,227 | 33233 | - 25± 96 | 169.47 | 360.32 | 476.eg | 3.14 | 22.0% | 2.5 |
| Apr | 191.19 | 196.81 | 186.47 | 192.43 | 300.30 | 199.73 | 122.29 | 185,89 | 198.41 | 179.96 | 123.52 | 136.51 | 133.52 | 151.98 | 331.31 | 160.67 | 177.55 | 1.40 | 11.37 | 9. |
| May | 197-61 | 155.51 | 19119 | 297.99 | 104.95 | nest | 196.37 | 190-17 | MARS. | 186.40 | 176.33 | 182.75 | 194.75 | 155-44 | 177.68 | 365.35 | 182.94 | 2.50 | 14-35 | 14 |
| JUH. | 300.5 | 199.35 | 193.08 | 202.63 | 307.64 | 307.93 | 179.47 | 196.31 | 2111.25 | 186.62 | 128.55 | 185.35 | 135.10 | 157.38 | site yit | 188.40c | 184.71 | 1.58 | 15.00 | 20 |
| 201 | 101.77 | 201.49 | 19633 | 214.25 | 109.95 | 109.31 | 181.08 | 196.38 | 313,77 | 187.76 | 179.98 | 100.000 | 115/01 | 158.10 | 18300 | philos: | 181.74 | 1.11 | 15-57 | 11 |
| Aug | EDS II | 305.4 | 195 ft | 205.2 | mr) | 232.0 | 183.4 | 197.4 | 235.6 | 1883 | 180.6 | 188.4 | 135.0 | 159.0 | 185.6 | 168.4 | 186.5 | 1.09 | 16.25 | 13 |
| 5ep | 106.7 | 205.0 | 997.1 | 208.3 | 114.4 | 213.7 | 183.8 | 206.5 | 217.4 | 189.6 | 181.6 | 189.0 | 136.4 | 155.9 | 389.0 | 168.8 | 187.4 | 0.00 | 36.42 | 112 |
| Oct | 100.4 | 106.5 | 1988 | 109.9 | 136.1 | 116.5 | 1853 | 291.7 | 119.1 | 190.6 | 182.5 | 190 / | 136.6 | 160.8 | 251.4 | 169.1 | 388.4 | 0.84 | 16:55 | 13 |
| New | 210.1 | R ros | 200.3 | 213.6 | 110.0 | 237.3 | 106.2 | 305.9 | 230.€ | 191.5 | 1836 | 197.0 | 137.0 | 161.7 | 394.4 | 16g.6 | stos | 9.79 | 13.10 | 13 |
| Dec | 141.1 | 300.7 | 100.9 | 633.7 | Butt | 200.3 | 187.4 | 105.9 | 275.7 | 193.4 | 184.8 | 203.0 | 137.4 | 1646 | 396.4 | 570 E | 190.5 | t-04 | 32.00 | 14 |
| Set: | 216.6 | 240.0 | 102.0 | 2357 | 123.6 | 3118 | 188.4 | 218.7 | 215.0 | 194.8 | 185.7 | 205.8 | 1374 | 463.5 | 307.9 | 131.7 | 191.4 | 1.00 | 12.3a | 15 |
| Feb | 217.5 | 1111 | 203.5 | BBs | 118.0 | 227.3 | 1893 | 2165 | 2157 | 195.8 | 188.1 | 199.4 | 197.5 | 164.1 | 199.8 | 1072.2 | 190.4 | 1.47 | 25.98 | 15. |
| Mar | 2.815 | 255.5 | 206.2 | 221.4 | 431.8 | 231.9 | 190.9 | 213.4 | 418.6 | .ygK.e. | 188.5 | 6984 | Tara | 155.2 | 8.200 | 173.5 | 1944 | 1.69 | 35.47 | - 95 |



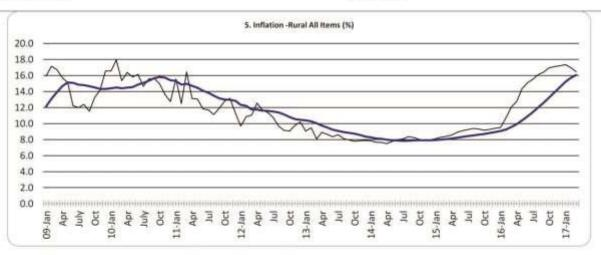


Table 5 Combined Urban and Rural State Consumer Price Index (Base Period: November 2009 = 100)

| | Mai | r-16 | Feb | -17 | Ma | r-17 |
|-------------|-------|-------|-------|-------|-------|--------------|
| State | Food | All | Food | All | Food | All Items |
| Abia | 206.1 | 194.8 | 232.5 | 221.5 | 238.9 | 226.0 |
| Abuja | 189.3 | 189.7 | 218.0 | 217.1 | 222.8 | 220.5 |
| Adamawa | 189.7 | 185.1 | 219.5 | 211.5 | 225.4 | 215.0 |
| Akwa Ibom | 200.8 | 189.5 | 230.0 | 218.1 | 234.4 | 221.3 |
| Anambra | 195.2 | 189.4 | 232.4 | 221.8 | 235.7 | 225.2 |
| Bauchi | 189.4 | 191.4 | 221.8 | 224.1 | 225.2 | 230.9 |
| Bayelsa | 213.9 | 205.5 | 227.9 | 220.6 | 234.0 | 225.5 |
| Benue | 206.6 | 194.9 | 234.0 | 220.7 | 240,1 | 225.0 |
| Borno | 197.7 | 186.6 | 227.6 | 216.7 | 231.2 | 219.9 |
| Cross River | 192.6 | 186.4 | 226.5 | 213.4 | 231.0 | 216.9 |

| The same | | |
|----------|-----------|------------|
| MATIONAL | BUREAU OF | STATISTICS |

Statistical News

| Delta | 191.8 | 188.9 | 227.3 | 219.4 | 234.0 | 222.1 |
|-----------|-------|-------|-------|-------|-------|-------|
| Ebonyi | 186.9 | 183.8 | 223.0 | 215.6 | 230.2 | 221.1 |
| Edo | 188.9 | 201,0 | 226.6 | 230.1 | 231.2 | 233.0 |
| Ekiti | 184.1 | 177.5 | 216.6 | 205.3 | 221.8 | 208.4 |
| Enugu | 194.2 | 183.2 | 223.1 | 209.8 | 225.9 | 212.7 |
| Gombe | 194.4 | 189.3 | 221.7 | 214.8 | 226.7 | 218.7 |
| Imo | 195.7 | 184.2 | 224.0 | 207.2 | 227.9 | 210.0 |
| Jigawa | 194.2 | 189.7 | 222.2 | 215.8 | 227.3 | 219.6 |
| Kaduna | 197.4 | 193.4 | 222.6 | 218.7 | 228.1 | 223.3 |
| Kano | 190.2 | 188,1 | 223.8 | 218.9 | 228.6 | 222.6 |
| Katsina | 196.4 | 177.7 | 226.7 | 204.7 | 232.5 | 207.9 |
| Kebbi | 184.1 | 185.3 | 216.7 | 215.2 | 221.6 | 219.0 |
| Kogi | 239.3 | 228.1 | 235,9 | 231.5 | 244.6 | 238.1 |
| Kwara | 191.7 | 229.6 | 216.3 | 280.2 | 227.2 | 287.2 |
| Lagos | 204.2 | 202.1 | 229.0 | 227.3 | 233.0 | 231.1 |
| Nassarawa | 182.8 | 185.2 | 218.4 | 216.2 | 224.0 | 220.5 |
| Niger | 184.5 | 190.1 | 219.2 | 221.0 | 225.5 | 225.1 |
| Ogun | 198.6 | 200.1 | 232.7 | 236.6 | 238.5 | 241.4 |
| Ondo | 197.5 | 192.0 | 227.1 | 221.1 | 232.3 | 225.6 |
| Osun | 188.4 | 188.6 | 224.1 | 221.4 | 229.2 | 224.9 |
| Oyo | 204.9 | 200.4 | 229.6 | 227.8 | 234.7 | 232.0 |
| Plateau | 192.7 | 191.9 | 226.9 | 221.4 | 232.2 | 226.0 |
| Rivers | 196.8 | 185.3 | 227.9 | 213.5 | 231.6 | 216.5 |
| Sokoto | 184.0 | 182.1 | 223.7 | 218.0 | 228.8 | 222.2 |
| Taraba | 193.0 | 185.4 | 219.7 | 208.9 | 224.9 | 212.2 |
| Yobe | 199.2 | 193.8 | 219.2 | 216.1 | 224.9 | 220.3 |
| Zamfara | 190.2 | 185.4 | 222.8 | 215.5 | 227.6 | 219.6 |

Note: Indices may not be used for inter-state price comparison because market baskets differ from State to State

Acknowledgements/Contacts

Acknowledgements
We acknowledge our technical partners, Proshare in the design, concept and production of this publication.



Contact Us

@nigerianstat



www.nigerianstat.gov.ng



Office Addressfeedback@nigerianstat.gov.ng 803 5388 386 Plot

762,IndependenceAvenue,Central Business