Consumer Price Index September 2017 (BASE PERIOD NOVEMBER 2009= 100)

Report Date: October 2017

Data Source: National Bureau of Statistics



Content

Brief Methodology		1
All Items Index		5
Food Index		6
All Items Less Farm Produce .		7
Infographics		9
Statistical News		13
Acknowledgements/Co	ntacts	22

Brief Methodology

The CPI measures the average change over time in prices of goods and services consumed by people for day-to-day living. The construction of the CPI combines economic theory, sampling and other statistical techniques using data from other surveys to produce a weighted measure of average price changes in the Nigerian economy. The weighting occurs to capture the importance of the selected commodities in the entire index. The production of the CPI requires skills of economists, statisticians, computer scientists, data collectors and others.

Key in the construction of the price index is the selection of the market basket of goods and services. Every month, 10,534 informants spread across the country provide price data for the computation of the CPI. The market items currently comprise of 740 goods and services regularly priced.

The first stage in the calculation of the CPI is the collection of prices on each item (740 goods and services) from outlets in each sector (rural or urban) for each state. Prices are then averaged for each item per sector across the state. The next step is to use the average price to calculate the basic index for each commodity: The current year price of each commodity is compared with a base year's price to obtain a relative price.

Next we use the Laspeyres formula to compute an aggregated index for each class (which has a multitude of commodities which have similar consumption purposes): Here the sum of the product of weights (obtained from the expenditure survey) and relative prices for each item is divided by the sum of the weight of the items in that class, and the result multiplied by 100 gives the required index number. This index number is still classified according to the urban or rural classification sector for each of the 36 states and the FCT. This yields 85 classes then 48 groups which are then reclassified into 12 Divisions to derive:

- 1. The country composite index
- 2. The Urban National index
- 3. The Rural National index
- 4. The Combined Urban and Rural State Composite index

The survey methodology generates 3774 all items indices for all states and the FCT.

This edition of the Statistical News contains the revised Consumer Price Index (CPI) based on Nigeria Living Standard Survey (NLSS) 2003/2004. The consumption expenditure data were re-valued to November 2009, which is the base period for the revised CPI.

The May 2003 and September 1985 based indices are being continued using factors derived from the new CPI. These indices will yield the same price change for any commodity group contained in all the series.

A new sub index – Imported Food Index- is available in the revised CPI.

Note: The urban and rural indices were weighted with the ratio of their populations to the national i.e. 0.455 and 0.545 respectively to compute the composite indices at the 12 Classification of Individual Consumption by Purpose (COICOP) functions and all items levels. This may cause variance between a recalculated all items index using the weights published on table 2 and the published all items index because the published weights were computed only from consumption expenditure survey result. The following breakdown highlights a non-exhaustive list of the components of the current CPI:

The following breakdown highlights a non-exhaustive list of the components of the current CPI:

			;	:		
FOOD AND NON-ALCOHOLIC	Food	Bread and cereals	Meat	Fish	Milk, cheese and eggs	Oils and fats
BEVERAGES	Fruit	Vegetables	Potatoes, Yam & other tubers	Food products n.e.c	Coffee, tea and cocoa	Soft drinks
ALCOHOLIC BEVERAGES, TOBACCO AND KOLA	Spirits	Wi	ne	Tobacco	Narco	otics







Motor cars



Motor cycles



Bicycl as



Vehicle spare parts



Fuels and lubricants for personal transportation



Maintenance and repair of personal transport



Passenger transport by road



Passenger transport by air



Passenger transport by sea and inland waterways

COMMUNICATION

RECREATION AND CULTURE





Audio-visual, photographic and information processing equipment



Postal services



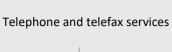
Photographic development



Telephone and telefax equipment



Musical instrument





Recreational and sporting services



Games of chance

EDUCATION

RESTAURANTS AND HOTELS



Books & stationery





Accommodation services

MISCELLANEOUS GOODS AND SERVICES



Hairdressing salons and personal grooming establishments



Appliances, articles and products for personal care



Jewellery, clocks and watches



Insurance



Other services

All Items Index

The Consumer Price Index (CPI) which measures inflation increased by 15.98 percent (year-on-year) in September 2017. This was 0.03 percent points lower than the rate recorded in August (16.01) percent making it the eighth consecutive decline in the rate of headline year on year inflation since January 2017.

Increases were recorded in all COICOP divisions that yield the Headline Index.

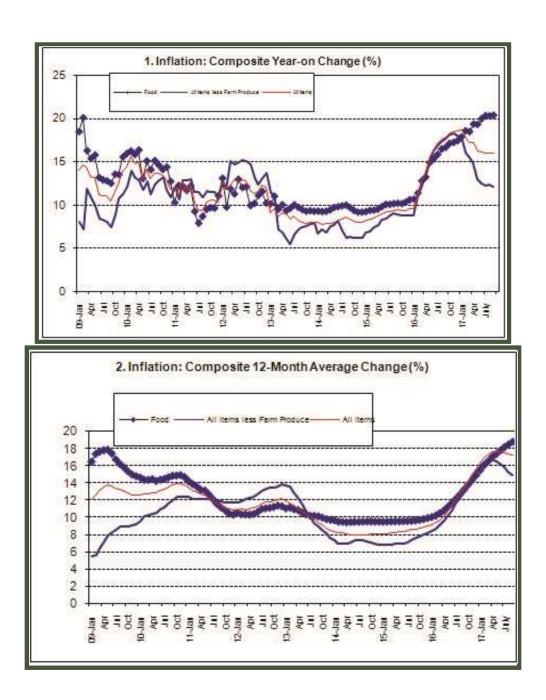
On a month-on-month basis, the Headline index increased by 0.78 percent in September 2017, 0.19 percent points lower from the rate of 0.97percent recorded in August.

The percentage change in the average composite CPI for the twelve-month period ending in September 2017 over the average of the CPI for the previous twelve-month period was 17.17 percent, showing 0.16 percent point lower from 17.33 percent percent are 2017.

The Urban index rose by 16.18 percent (year-on-year) in September2017, up by 0.05 percent point from 16.13 percent recorded in August and the Rural index increased by 15.81 percent in September downfrom 15.91 percent in August.

On month-on-month basis, the urban index rose by 0.84 percent in September 2017, down from 0.99 percent recorded in August, while the rural index rose by 0.74 percent in September 2017, down from 0.95 percent in August.

The corresponding twelve-month year-on-year average percentage change for the urban index decreased from 18.15 percent in August to 17.87 percent in September, while the corresponding rural inflation rate in September was 16.52 percent compared to 16.58 percent recorded in August 2017.



Food price pressure continued into September as all major food sub-indexes increased. The Food Index increased by 20.32 percent (year-on-year) in September, up marginally by 0.07 percent points from the rate recorded in August (20.25 percent).

All Items Less Farm Produce (core) Index)

The rise in the index was caused by increases in prices of potatoes, yams and other tubers, milk cheese and eggs, bread and cereals, coffee tea and cocoa, soft drinks, fish, meat and oil and fats.

On a month-on-month basis, the Food sub-index increased by 0.87 percent in September, downfrom 1.14percent recorded in August.

The average annual rate of change of the Food sub-index for the twelve-month period ending in September 2017 over the previous twelve month average was 18.88 percent, 0.31 percent points from the average annual rate of change recorded in August (18.57) percent.

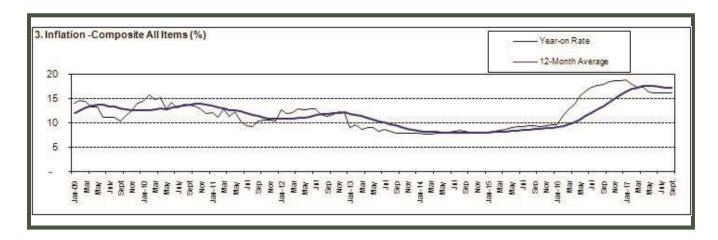
The "All Items less Farm Produce" or Core sub-index, which excludes the prices of volatile agricultural produce eased further during the month of September to 12.10 percent points from 12.30 percent recorded in Augustas

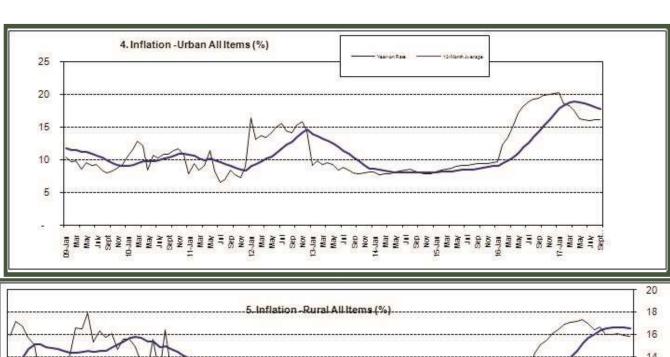
Food Index

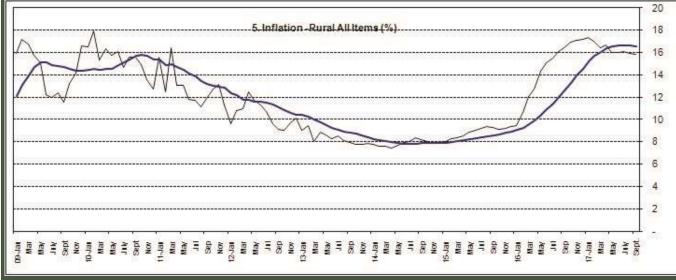
all key divisions which contributes to the index increased.

On a month-on-month basis, the Core sub-index increased by 0.80 percent in September, lower from 0.93 percent recorded in August. The highest increases were recorded in clothing materials and articles of clothing, solid fuels, garments, passenger transport by air, motorcycles, shoes and other footwear, furniture and furnishing and non-durable household goods.

The average 12 month annual rate of change of the index was 14.90 percent for the twelve-month period ending in September 2017, this is 0.47 percent points lower than 15.37 percent recorded in August.









HEADLINE CPI IN SEPTEMBER 2017 ROSE BY

15.98%

0.78%

YEAR-ON-YEAR (FROM 16.01% IN AUGUST2017) MONTH-ON-MONTH (FROM 0.97% IN AUGUST2017)

HIGHEST INCREASE RECORDED IN









Potatoes, Yams & Other Tubers

Milk Cheese & Eggs,

Bread & Cereals

Coffee Tea & Cocoa





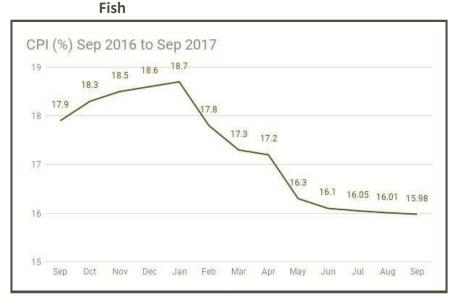




Soft Drinks

Meat

Oil & Fats



The CPI (Consumer Price Index) measures the average change over time in prices of goods and services consumed by people for day-to-day living i.e it measures the inflation rate



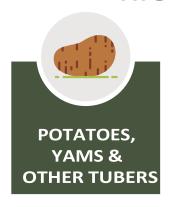
FOOD SUB-INDEX IN SEPTEMBER 2017 ROSE BY

20.32%

YEAR-ON-YEAR (FROM 20.25% IN AUGUST2017) 0.87%

MONTH-ON-MONTH (FROM 1.14% IN AUGUST2017)

HIGHEST INCREASE RECORDED IN















The CPI (Consumer Price Index) measures the average change over time in prices of goods and services consumed by people for day-to-day living i.e it measures the inflation



CORE SUB-INDEX IN SEPTEMBER 2017 ROSE BY

12.10%

YEAR-ON-YEAR (FROM 12.30% IN AUGUST2017) 0.80%

MONTH-ON-MONTH (FROM 0.93% IN AUGUST2017)

HIGHEST INCREASE RECORDED IN



















URBAN INDEX IN SEPTEMBER 2017 ROSE BY



16.18%

YEAR-ON-YEAR (FROM 16.13% IN AUGUST2017) 0.84%

MONTH-ON-MONTH (FROM 0.99% IN AUGUST2017)

The CPI (Consumer Price Index) measures the average change over time in prices of goods and services consumed by people for day-to-day living i.e it measures the inflation rate

RURAL INDEX IN SEPTEMBER 2017 ROSE BY



15.81%

YEAR-ON-YEAR (FROM 15.91% IN AUGUST2017) 0.74%

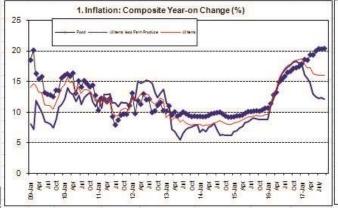
MONTH-ON-MONTH (FROM 0.95% IN AUGUST2017)

The CPI (Consumer Price Index) measures the average change over time in prices of goods and services consumed by people for day-to-day living i.e it measures the inflation rate

lable	1 C	omposi			ce Index (20000				
	8	Monthly	Month-	ems Index Year-on	12-Month	Monthly	Month-	s Farm F	Produce 12-Month	Monthly	12-	Food Month-	Year-on	12-		
		Monthly	on change (%)	change (%)	average change (%)	Montally	on	on change (%)	average change (%)	Monthly	Month Average	on	change (%)	Month average change		
Weights		1000.00				513.10				507.06				(%)		
2009 J		90.2	0.5	14.0	12.0	91.1	-0.1	8.0	5.5	89.5	84.6	0.9	18.4	16.5	09-Jan	
	eb	90.8	0.7	14.6	12.6	91.7	0.6	7.2	5.6	90.2		0.8	20.0	17.5	Feb	
N	lar	91.4	0.6	14.4	13.1	92.0	0.3	11.8	6.5	90.9	86.9	0.8	16.2	17.7	Mar	
	pr	91.9	0.6	13.3	13.5	92.5	0.6	10.9	7.3	91.6	87.9	0.7	15.3	17.9	Apr	
	lay	93.6	1.8	13.2	13.8	94.2		9.9	7.8	93.5		2.0	15.7	17.9	May	
	une	95.3 97.3	1.8	11.2 11.1	13.7	95.3 96.8	1.2	8.5	8.3	95.6		2.2	13.1	17.5 16.8	June	
	uly	98.4	2.1	11.0	13.4	97.3	0.5	8.3 8.0	8.6 8.9	97.9 98.9		2.4 1.1	12.9 12.7	16.3	Jul Aug	
	ер	98.9	0.5	10.4	13.1	98.1	0.8	7.4	8.9	99.5		0.6	12.5	15.9	Sep	
)ct	99.4	0.5	11.6	12.8	98.9	0.8	8.9	9.0	99.9	93.7	0.4	13.5	15.4	Oct	
N	lov	100.0	0.7	12.4	12.6	100.0	1.1	10.7	9.1	100.0	94.7	0.1	13.5	15.0	Nov	
D	ec	102.2	2.2	13.9	12.5	101.5	1.5	11.2	9.2	102.4	95.8	2.4	15.5	14.8	Dec	
2010 J	an	103.1	1.0	14.4	12.6	102.1	0.6	12.1	9.6	103.7	97.0	1.3	15.9	14.7	10-Jan	
F	eb	105.0	1.9	15.6	12.7	104.5	2.3	14.0	10.1	104.8	98.2	1.1	16.2	14.4	Feb	
N	lar	104.9	-0.1	14.8	12.8	104.1	-0.4	13.2	10.3	105.3	99.4	0.4	15.8	14.4	Mar	
А	pr	105.7	0.8	15.0	12.9	104.4	0,3	12.8	10.4	106.6	100.7	1.2	16.3	14.5	Apr	
N	lay	105.7	-0.04	12.9	12.9	105.2	0.8	11.7	10.6	105.7	101.7	-0.8	13.0	14.3	May	
J	un	108.8	2.91	14.1	13.1	107.4	2.1	12.7	10.9	110.0	102.9	4.1	15.1	14.4	Jun	
J	ul	109.9	1.08	13.0	13.3	107.7	0.3	11.3	11.2	111.6	104.0	1.5	14.0	14.5	Jul	
А	ug	111.9	1.76	13.7	13.5	109.3	1.5	12.4	11.5	113.8	105.3	2.0	15.1	14.7	Aug	
	ер	112.4	0.46	13.6	13.8	110.7	1.3	12.8	12.0	114.0		0.1	14.6	14.9	Sep	
)ct	112.7	0.30	13.4	13.9	111.9	1.1	13.2	12.3	114.0	107.7	-0.0	14.1	14.9	Oct	
N	lov	112.8	0.04	12.8	13.9	111.7	-0.1	11.7	12.4	114.4	108.9	0.3	14.4	15.0	Nov	
D	ec	114.2	1.29	11.8	13.7	112.6	0.7	10.9	12.4	115.4	109.9	0.9	12.7	14.7	Dec	
2011 J		115.6	1.20	12.1	13.5	114.5	1.7	12.1	12.4	114.3		-0.9	10.3	14.2	11-Jan	
	eb	116.7	0.96	11.1	13.2	115.5		10.6	12.1	117.7	111.9	2.9	12.2	13.9	Feb	
	lar	118.3	1.37	12.8	13.0	117.5	1.7	12.8	12.1	118.1	113.0	0.4	12.2	13.6	Mar	
	pr	117.7	-0.54	11.3	12.7	117.9	0.3	12.9	12.1	119.0		0.7	11.6	13.2	Apr	
	lay	118.7	0.91	12.4	12.6	118.9	0.9	13.0	12.2	118.5		-0.3	12.2	13.2	May	
	un	119.9	0.97	10.2	12.3	119.8	0.7	11.5	12.1	120.1	115.9	1.3	9.2	12.7	Jun	
	ul	120.3	0.32	9.4	12.0	120.1	0.2	11.5	12.1	120.4		0.2	7.9	12.1	Jul	
	ug	122.3	1.67	9.3	11.6	121.2		10.9	12.0	123.7	117.5	2.7	8.7	11.6	Aug	
	ep	124.0	1.41	10.3	11.4	123.5		11.6	11.9	124.8		0.9	9.5	11.2		
)ct	124.6	0.49	10.5		124.8	1.1	11.5	11.7	125.0		0.9		10.8	Sep	
		124.0	0.04	10.5	11.1	124.6	-0.2	11.5	11.7	125.4			9.7	10.4	Oct	
	lov				11.0							0.3			Nov	
	ec	126.0	1.06	10.3	10.8	124.8	0.2	10.8	11.7	128.1	121.3		11.0	10.3	Dec	
2012 J		130.2	3.35	12.6	10.9	129.1	3.5	12.7	11.8	129.3		0.9	13.1	10.5	12-Jan	
	eb	130.5	0.28	11.9	11.0	129.3		11.9	11.9	129.1			9.7	10.3	12-Feb	
	lar	132.6	1.59	12.1	10.9	135.1	4.5	15.0	12.1	132.1	124.6	2.3	11.8	10.3	12-Mar	
	pr	132.8	0.13	12.9	11.1	135.2		14.7	12.2	132.3		0.2	11.2	10.3	Apr	
	lay	133.8	0.75	12.7	11.1	136.7		14.9	12.4	133.9		1.2	12.9	10.4	May	
	un	135.3	1.15	12.9	11.3	138.0		15.2	12.7	134.5		0.5	12.0	10.6	Jun	
	ul	135.7	0.24	12.8	11.6	138.1	0.1	15.0	13.0	135.0		0.3	12.1	11.0	Jul	
	ug	136.6	0.67	11.7	11.8	139.0		14.7	13.3	135.9		0.7	9.9	11.1	Aug	
	ер	138.0	1.01	11.3	11.9	139.7	0.5	13.1	13.5	137.5			10.2	11.1	Sep	
)ct	139.2	0.88	11.7	11.9	140.3		12.4	13.5	138.8		1.0	11.1	11.2	Oct	
	lov	140.0	0.60	12.3	12.1	140.9	0.4	13.1	13.6	139.8		0.7	11.6	11.4	Nov	
	ec	141.1	0.75	12.0	12.2	141.8		13.7	13.9	141.2		1.0	10.2	11.3	Dec	
2013 J		141.9	0.62	9.0	11.9	143.8		11.3	13.7	142.3		0.8	10.1	11.1	13-Jan	
F	eb	143.0	0.75	9.5	11.7	143.8	0.0	11.2	13.7	143.3	137.2	0.7	11.0	11.2	Feb	
N	lar	144.0	0.71	8.6	11.4	144.8	0.7	7.2	13.0	144.6	138.3	1.0	9.5	11.0	Mar	
А	pr	144.8	0.55	9.1	11.1	144.5	-0.2	6.9	12.3	145.6	139.4	0.6	10.0	10.8	Apr	
N	lay	145.8	0.67	9.0	10.8	145.2	0.5	6.2	11.5	146.4	140.4	0.5	9.3	10.5	May	
J	un	146.6	0.59	8.4	10.4	145.5	0.3	5.5	10.7	147.5	141.5	0.7	9.6	10.4	Jun	
J	ul	147.4	0.54	8.7	10.0	147.2	1.2	6.6	10.0	148.4	142.6	0.7	10.0	10.2	Jul	
А	ug	147.8	0.25	8.2	9.8	149.1	1.3	7.2	9.4	149.2	143.7	0.5	9.7	10.2	Aug	
	ер	148.9	0.75	8.0	9.5	150.0		7.4	8.9	150.4		0.9	9.4	10.1	Sep	
)ct	150.0	0.75	7.8	9.2	150.9		7.6	8.6	151.6		0.8	9.2	10.0	Oct	
	lov	151.1	0.72	7.9	8.8	151.8		7.8	8.1	152.9		0.8	9.31	9.8	Nov	
	70.00	1750015550		8.0	8.5	153.0		7.9	7.7	154.3		0.9	9.25	9.7	172.0	

C

	Septi	241.2	0.78	15.98	17.17	229.1	0.80	12.1	14.90	255.1	233.9	0.87	20.32	18.88	September
	Augu	239.3	0.97	16.01	17.33	227.3	0.93	12.3	15.37	252.9	230.4	1.14	20.25	18.57	August
	July	237.0	1.21	16.05	17.47	225.2	1.00	12.2	15.80	250.0	226.8	1.52	20.28	18.25	July
	June	234.2	1.58	16.10	17.58	223.0	1.32	12.5	16.22	246.3	223.3	1.99	19.91	17.87	June
	May	230.5	1.88	16.25	17.63	220.0	1.17	13.0	16.57	241.5	219.9	2.54	19.27	17.48	May
	Apr	226.3	1.60	17.24	17.6	217.5	1.10	14.8	16.77	235.5	216.6	2.04	19.30	17.11	Apr
	Mar	222.7	1.72	17.26	17.3	215.1	1.32	15.4	16.68	230.8	213.5	2.21	18.44	16.60	Mar
	Feb	218.9	1.49	17.78	17.0	212.3	1.10	16.0	16.44	225.8	210.5	1.99	18.53	16.13	Feb
01/	7 Jan	215.7	1.01	18.72	16.4	210.0	0.68	17.9	16.04	221.4	207.5	1.29	17.82	15.54	17-Jan
0047	Dec 7 Jan														Dec 47 to-
		211.3	1.06	18.55	15.7	207.3	0.62	18.1	15.31	218.6	202.0	1.33	17.19	14.39	Nov
	Nov	211.3	0.78	18.48	15.0	207.3	0.71	18.2	14.54	215.7	202.0	0.88	17.19	14.39	
	Oct	209.7	0.83	18.33	14.2	205.9	0.75	18.1	13.76	213.8	199.4	0.86	17.09	13.82	Oct
	Sep	208.0	0.81	17.85	13.5	204.3	0.96	17.7	12.98	212.0	196.8	0.81	16.62	13.24	Sep
	Aug	206.3	1.01	17.61	12.7	202.4	0.85	17.2	12.25	210.3	194.3	1.17	16.43	12.70	Aug
	Jul	204.2	1.25	17.13	12.0	200.7	1.22	16.9	11.55	207.9	191.8	1.21	15.80	12.16	Jul
	Jun	201.7	1.71	16.48	11.4	198.3	1.83	16.2	10.86	205.4	189.4	1.44	15.30	11.67	Jun
	May	198.3	2.8	15.58	10.7	194.7	2.7	15.1	10.20	202.5	187.2	2.6	14.86	11.22	May
	Apr	193.0	1.6	13.72	10.2	189.5	1.7	13.4	9.61	197.4	185.0	1.3	13.19	10.79	Арг
	Mar	189.9	2.2	12.77	9.8	186.4	1.9	12.2	9.13	194.9	183.1	2.3	12.74	10.47	Mar
	Feb	185.9	2.3	11.38	9.4	183.0	2.7	11.0	8.73	190.5	181.2	1.4	11.35	10.18	Feb
2016	Jan	181.7	0.9	9.62	9.1	178.2	0.8	8.8	8.39	187.9	179.6	0.9	10.64	10.02	16-Jan
	Dec	180.1	1.0	9.55	9.0	176.7	0.8	8.7	8.22	186.2	178.1	1.2	10.59	9.90	Dec
	Nov	178.4	0.7	9.37	8.9	175.3	0.6	8.7	8.02	184.1	176.6	0.8	10.32	9.78	Nov
	Oct	177.2	0.4	9.3	8.8	174.4	0.4	8.7	7.81	182.6	175.2	0.5	10.13	9.68	Oct
	Sep	176.5	0.6	9.4	8.7	173.7	0.6	8.9	7.61	181.8	173.8	0.6	10.17	9.61	Sep
	Aug	175.4	0.6	9.3	8.6	172.7	0.6	9.0	7.38	180.6	172.4	0.6	10.13	9.57	Aug
	Jul	174.4	0.7	9.2	8.5	171.6	0.6	8.8	7.15	179.5	171.0	0.8	10.05	9.55	Jul
	Jun	173.2	0.9	9.2	8.4	170.6	0.8	8.4	7.01	178.1	169.6	1.1	10.04	9.53	Jun
	May	171.6	1.1	9.0	8.3	169.2	1.2	8.3	6.97	176.3	168.3	1.1	9.78	9.51	May
	Apr	169.7	0.8	8.7	8.2	167.2	0.6	7.7	6.92	174.4	167.0	0.9	9.49	9.50	Apr
	Mar	168.4	0.9	8.5	8.2	166.2	0.8	7.5	6.91	172.8	165.7	1.0	9.38	9.49	Mar
	Feb	166.9	0.7	8.4	8.1	164.8	0.7	7.0	6.85	171.1	164.5	0.7	9.36	9.49	Feb
2015	Jan	165.8	0.8	8.2	8.1	163.7	0.7	6.8	6.86	169.8	163.3	0.9	9.15	9.47	15-Jan
	Nov Dec	163.1 164.4	0.6	7.9 8.0	8.0	161.3 162.5	0.6	6.3	6.99	166.8 168.4	160.9 162.1	0.6	9.14	9.49 9.48	Nov Dec
	Oct	162.1	0.5	8.1	8.0	160.3	0.6	6.3	7.12	165.8	159.7	0.5	9.34	9.51	Oct
	Sep	161.3	0.6	8.3	8.0	159.4	0.6	6.3	7.23	165.0	158.5	0.6	9.68	9.50	Sep
	Aug	160.4	0.5	8.5	8.0	158.4	0.4	6.3	7.33	164.0	157.3	0.6	9.96	9.48	Aug
	Jul	159.7	0.65	8.3	8.0	157.7	0.2	7.1	7.4	163.1	156.1	0.8	9.9	9.5	Jul
	Jun	158.6	0.77	8.2	8.0	157.4	0.7	8.1	7.4	161.9	154.9	0.8	9.8	9.5	Jun
	May	157.4	0.78	8.0	8.0	156.3	0.6	7.7	7.2	160.6	153.7	0.8	9.7	9.4	May
	Apr	156.2	0.62	7.9	8.1	155.3	0.4	7.5	7.0	159.3	152.5	0.8	9.4	9.4	Apr
	Mar	155.2	0.78	7.8	8.2	154.7	0.4	6.8	7.0	158.0	151.3	1.0	9.3	9.5	Mar
	Feb	154.0	0.50	7.7	8.3	154.1	0.5	7.2	7.0	156.5	150.2	0.6	9.2	9.5	Feb





1	All liems	ble 2 Cor	AII	Imp	Food	Food	Alco	Clot	Hou	Equi	Health	Tran	Com	Rec	Edu	Resi	Miso	Mon	Year-on	12-11		
1	ems	les l	All Items less and Energy	Imported Food	1	& Nor	Alcoholic be Alcoho	Clothing and Foot	Housing Other	Nater Na		Transport	Communication	Recreation & Cu	Education	Restaurant & H	Miscellane Services	Month-on (%)	on (%)	12-month average		
		1	Energy Produce	Farm Produce.			0	age, Tol	ar Fuel	Maintenand	Household	1		Culton		House		Goods &	1	100	(3/6)	
	1	1	Juce.	Juce.	1	1	Bev	Tobacco	1	ž /	=	1	- /	/	1	/	1	1	1	1	1	
Wei	ghts	1000.00	areas and in	messon A	132.88	507.06	518.00	10.87	76.50	167.34	50.30	30.04	65.08	6.80	6.87	39.44	12.12	16.63	1			
2009	Jan	90.2	91.1	92.6		89.5	89.5	97.6	97.0	92.3	87.3	97.1	91.2	97.1	93.7	88.3	99.4	93.9	0.5	14.0	12.0 Jan-09	
	Feb	90.8	91.7	92.6		90.2	90.2	98.5	97.0	92.6	87.4	98.6	90.2	97.1	92.8	88.1	100.4		0.7	14.6	12.6 Feb	
	Mar	91.4	92.0	93.1		90.9	91.0	98.5	97.1	92,6	87.9		91.0	97.1	92.7	89.9	100.2		0.6	14.4	13.1 Mar	
	Apr	91.9 93.6	92.5 94.2	94.1		91.6 93.5	91.7	99.1	97.5 96.7	92.9	89.6 88.8	101.1	94.4	97.1	93.4	89.3 92.3	101.3	95.4	1.8	13.3	13.5 Apr 13.8 May	
	June		95.3	96.6		95.6	95.6	99.7	97.1	96.3	89.6		94.0	97.1	95.0	92.6	101.1	97.8	1.8	11.2	13.7 June	
	July	97.3	96.8	98.4		97.9	97.8	101.4	97.9	98.3	99.3		92.5	99.4	96.8	93.9	98.9		2.1	11.1	13.4 July	
	Aug	98.4	97.3	97.7		98.9	98.9	100.2	99.1	98.4	100.2		93.1	101.5	98.1	99.4	101.2		1.1	11.0	13.3 Aug	
	Sep	98.9	98.1	98.5		99.5	99.5	99.3	99.1	98.7	98.7		94.9	101.2	97.6	99.6	99.9		0.5	10.4	13.1 Sept	
	Oct	99.4	98.9	99.1	100.0	100.0	99.9	99.7	99.6	99.5	99.1	102.3	96.0	100.4	97.5	97.7	99.0		0.5	11.6	12.8 Oct 12.6 Nov	
	Dec	102.2	101.5	101.9	101.5	102.4	102.7	101.9	101.5	100.2	101.7			100.0	101.9	101.5	102.6		2.2	13.9	12.5 Dec	
2010	Jan	103.1	102.1	102.6	101.7	103.7	103.9	102.3	102,4	100.6	103.0		103.0	99.6	103.0	103.1	106.7	103.3	1.0	14.4	12.6 Jan-10	
	Feb	105.0	104.5	105.0	103.2	104.8	105.4	102.6	103.4	102.3	104.7			100.3	99.4	106.0	106.3		1.9	15.6	12.7 Feb	
	Mar	104.9	104.1	104.6	103.0	105.3	105.3	104.3	104.5	102.2	105.7			100.6		105.5	105.6		-0.1	14.8	12.8 Mar	
	Apr	105.7	104.4	105.1	103.9	106.6	106.7	104.8	105.1	102.2	103.8			100.4		105.6	109.7		0.8	15.0	12.9 Apr	
	May	105.7	105.2	106.5	104.9	105.7 110.0	106.2	103.8	105.9	102.1	102.6			100.2	103.3	108.6	110.1		-0.04 2.91	12.9	12.9 May 13.1 June	
	Jul	109.9	107.4	108.8	109.6	111.6	110.2	100.5	110.3	105.1	109.0			102.1	102.6	105.7	105.0		1.08	13.0	13.1 June 13.3 July	
	Aug	111.9	109.3	110.4	109.3	113.8	114.1	112.3	112.8	106.2	110.3			100.6	105.0	106.0	107.3		1.76	13.7	13.5 Aug	
	Sep	112.4	110.7	111.7	113.6	114.0	113.5	109.0	112.4	109.9	112.1	112.0	112.2	101.8	108.4	108.4	107.1	111.7	0.46	13.6	13.8 Sept	
	Oct	112.7	111.9	112.0	114.1	114.0	114.1	111.7	112.8	111.0		114.8		102.9	109.6	110.1	108.5		0.30	13.4	13.9 Oct	
	Nov	112.8	111.7	111.3	115.1 115.4	114.4	114.3	112.2	112.0	112.6	113.1			102.0	107.8	107.7	108.2		0.04	12.8	13.9 Nov	
2044	Dec	114.2	112.6					111.9	113.7	113.2	113.2		112.9	102.4	107.8		109.6		1.29	11.8	13.7 Dec	
2011	Feb	115.6 116.7	114.5	113.0	96.0	114.3	118.7	110.6	114.4	113.9	115.6	111.3	117.2	103.6	108.3	110.2		113.2	0.96	12.1	13.5 Jan-11 13.2 Feb	
	Mar	118.3	117.5	117.5	119.4	118.1	118.2	112.7	116.5	116.0	115.9		115.5	105.1				112.8	1.37	12.8	13.0 Mar	
	Apr	117.7	117.9	117.9	119.1	119.0	118.0	114.5	116.2	121.0	115.4	117.2	114.8	105.1	107.1	111.4	113.3	114.7	-0.54	11.3	12.7 Apr	
	May	118.7	118.9	119.0	120.6	118.5	118.5	115.1	118.2	121.2	116.6			105.7		111.9			0.91	12.4	12.6 May	
	Jun	119.9 120.3	119.8	119.8	111.9 112.6	120.1	119.5	114.2	118.0	121.6 122.5	116.3			105.6	107.9		114.3		0.97	10.2	12.3 Jun	
	Jul	120.3	121.2	121.1	116.0	123.7	120.2	112.4	117.7	124.5	117.6			106.2	111.1	112.9	115.0		1.67	9.4	12.0 Jul 11.6 Aug	
	Sep	124.0	123.5	122.7	117.6	124.8	124.2	116.2	119.9	126.1	119.2			106.2	109.8	113.8	115.7		1.41	10.3	11.4 Sep	
	Oct	124.6	124.8	124.0	117.0	125.0	124.3	117.6	120.6	128.5	119.5	121.8	122.2	106.6	117.0	114.0	116.6	122.0	0.49	10.5	11.1 Oct	
	Nov	124.7	124.6	123.5	124.2	125.4	125.1	118.9	121.9	128.1	120.2			107.1	115.7	114.2	116.9	125.5	0.04	10.5	11.0 Nov	
	Dec	126.0	124.8	123.6	125.3	128.1	127.8	119.0	122.3	131.9		122.8				114.6	118.9	122.7	1.06	10.3	10.8 Dec	
2012		130.2		129.2	121.6		130.8		121.1	131.8		122.7						125.9	3.3	12.6	10.9 Jan-12	
	Feb Mar	130.5 132.6	129.3 135.1	129.4	121.6 129.9	129.1 132.1	129.1	123.2	121.1	131.8		122.7						125.9	1.59	11.9	11.0 Feb 10.9 Mar	
	Арг	132.8	135.2	134.7	131.3	132.3	132.1	121.3		139.5		130.1						132.0	0.13	12.9	11.1 Apr	
	May	133.8	136.7	136.3	132.5		133.7	122.0		139.7		130.8						132.6	0.75	12.7	11.1 May	
	Jun	135.3 135.7	138.0 138.1	136.2 136.5	132.6 132.9		134.3 134.7	122.5	134.8 134.9	146.5 146.7		131.1 131.3					123.1	132.9	0.24	12.9	11.3 Jun 11.6 Jul	
	Aug	136.6	139.0	137.1	134.2	135.9	135.7	123.3	135.6	147.8	132.0	132.0	136.6	115.2	119.4	126.4	124.4	133.7	0.67	11.7	11.8 Aug	
	Sep	138.0	139.7 140.3	137.7 138.1	134.2 135.3		137.2 138.6	123.8 124.5	136.5 137.5	150.1 151.5		132.4 133.1						134.4	1.01	11.3	11.9 Sep	
	Oct	139.2 140.0	140.3	138.7	136.2		138.6	125.3				133.1						135.3 135.6	0.88	11.7	11.9 Oct 12.1 Nov	
	Dec	141.1	141.8	139.6	137.6	141.2	140.9	126.1	139.1	153.2	134.4	133.9	140.2	116.3	122.1	129.1	126.1	136.0	0.75	12.0	12.2 Dec	
2013	Jan Feb	141.9 143.0	143.8 143.8	140.3 140.5	138.7 139.1	142.3 143.3	142.0 143.0	127.1	140.1	153.8 155.2		134.3 135.5						136.3 137.4	0.62 0.75	9.0	11.9 Jan-13 11.7 Feb	
	Mar	144.0	144.8	142.9	139.1		144.3	128.7		155.2		136.4						138.8	0.75	8.6	11.7 Feb 11.4 Mar	
	Арг	144.8	144.5	142.3	139.9		145.3	129.4		156.3		137.3						139.7	0.55	9.1	11.1 Apr	
	May	145.8	145.2	141.9	140.1		146.1	130.1		157.2		138.6						140.6	0.67	9.0	10.8 May	
	Jun	146.6	145.5	142.2	141.4		147.1	130.7		158.0		139.4					129.7		0.59	8.4	10.4 Jun	
	Jul Aug	147.4 147.8	147.2	145.1	142.4		148.1	131.3		158.8 158.5		140.0 140.0						141.5	0.54	8.7	10.0 Jul 9.8 Aug	
	Sep	148.9	150.0	147.8	144.3		150.1	132.4	146.3	159.4		140.9						142.6	0.75	8.0	9.5 Sep	
	Oct	150.0	150.9	148.6	145.5		151.3	133.4		160.3		142.0						143.8	0.75	7.8	9.2 Oct	
	Nov	151.1 152.3	151.8 153.0	149.5 150.8	146.3 147.4		152.5 153.9	134.2	148.7 149.8	161.3 162.2		142.7				137.0 137.9		144.9	0.7	7.9 8.0	8.8 Nov 8.5 Dec	

		455.5		4 40 4			405.5	450.0	400.7			450 4									
14 Jan	153.3	153.3	150.7	148.4	155.5	155.2	135.5	150.7	162.7	145.0			121.3			134.9	146.5	0.6	8.0	8.4 Jan-14	
Feb	154.0	154.1	151.8	149.1	156.5	156.1	136.0	151.4	163.3		145.0	151.0				135.3	146.9	0.5	7.7	8.3 Feb	
Mar	155.2	154.7	152.5	150.3	158.0	157.6	136.7	151.9	164.2		145.9	152.0	122.1	132.8		136.1	147.7	8.0	7.8	8.2 Mar	
Apr	156.2	155.3	153.1	151.1	159.3	158.9	137.5	152.7	164.9	147.0		152.6	122.6			136.9	148.4	0.6	7.9	8.1 Apr	
May	157.4	156.3	154.0	152.4	160.6	160.2	138.3	154.1	166.0		147.4			134.5		138.1	149.6	8.0	8.0	8.0 May	
Jun	158.6	157.4	155.0	153.4	161.9	161.5	139.3	155.3	167.3	149.3	148.4	154.8	123.7	135.3	141.3	139.2	150.7	0.8	8.2	8.0 Jun	
Jul	159.7	157.7	155.4	154.0	163.1	162.7	140.2	156.2	168.3	150.3	149.1	155.4	124.1	136.5	141.8	139.9	151.3	0.6	8.3	8.0 Jul	
Aug	160.4	158.4	156.0	154.9	164.0	163.6	141.0	156.8	168.7	151.1	149.9	156.3	124.2	137.4	142.6	140.5	152.0	0.5	8.5	8.0 Aug	
Sep	161.3	159.4	157.1	156.0	165.0	164.6	141.8	157.6	169.4	152.2	150.6	156.9	124.6	137.9	143.9	141.3	152.9	0.6	8.3	8.0 Sep	
Oct	162.1	160.3	158.0	157.0	165.8	165.4	142.6	158.6	170.1	153.1	151.4	157.7	124.9	138.4	145.0	142.4	153.9	0.5	8.1	8.0 Oct	
Nov	163.1	161.3	158.9	158.0	166.8	166.4	143.4	159.8	170.8	154.2	152.4	158.4	125.3	138.9	146.0	143,3	154.9	0.6	7.9	8.0 Nov	
Dec	164.4	162.5	160.2	159.5	168.4	167.9	144.7	161.3	171.8	155.5	153.5	159.7	125.5	139.6	147.0	144.6	156.2	0.8	8.0	8.0 Dec	
15 Jan	165.8	163.7	161.4	160.8	169.8	169.4	145.7	162.7	172.9	156.9	154.7	160.8	125.6	140.6	148.1	145.8	157.4	0.8	8.2	8.1 Jan-15	
Feb	166.9	164.8	162.5	162.3	171.1	170.6	146.7	163.8	173.9	158.0	155.9	161.7	126.1	141.3	149.0	146.9	158.4	0.7	8.4	8.1 Feb	
Mar	168.4	166.2	163.9	163.6	172.8	172.4	147.9	165.2	175.1	159.5		163.1	126.3	142.0	150.3	148.0	159.9	0.9	8.5	8.2 Mar	
Apr	169.7	167.2	164.9	165.0	174.4	173.9	148.9	166.1	176.2	160.3	158.3	164.5	126.5		151.0	148.9	160.8	0.8	8.7	8.2 Apr	
May	171.6	169.2	166.7	166.9	176.3	175.8	150.5	168.1	178.2	161.9	160.2	166.5	126.9	143.7	152.7	150.4	162.6	1.1	9.0	8.3 May	
Jun	173.2	170.6	167.9	168.5	178.1	177.6	151.7	169.5	179.5	162.9	161.0	168.3	127.3	145.0	154.0	151.8	164.3	0.9	9.2	8.4 Jun	
Jul	174.4	171.6	168.9	170.0	179.5	179.0	152.8	170.7	180.6	163.6	162.0	169.6	127.6	146.0	154.9	152.6	165.3	0.5	9.2	8.5 Jul	
	175.4	171.0	169.8	171.4	180.6	180.1	153.5	171.6	181.6	164.4	162.8	170.2	127.9	146.3	156.4	153.4	166.3	0.7	9.3		
Aug																				8.6 Aug	
Sep	176.5	173.7	170.8	172.8	181.8	181.3	154.6	172.6	182.6	165.4	163.7	171.2	128.1	146.9	157.8	154.3	166.9	0.6	9.4	8.7 Sep	
Oct Nov	177.2 178.4	174.4 175.3	171.5 172.4	173.7 175.1	182.6 184.1	182.1 183.5	155.3 156.2	173.5 174.7	183.0 183.7	165.7 166.2	164.1	172.1	128.4	147.5	159.0 159.9	154.8	167.5	0.4	9.3	8.8 Oct 8.9 Nov	
	180.1	176.7	173.8	177.1	186.2	185.6			184.6		164.6	174.0	128.7	148.2		155.4	168.4		9.55		
Dec 16 Jan		178.2	175.2	177.1	187.9	187.3	157.8 159.3	177.1 178.6	185.7	167.2	- Maria Val-	176.1	00010		160.8	157.2	170.3 171.9	0.9	9.62	9.0 Dec	
6 Jan	181.7 185.9	183.0	177.9	183.7	190.5	189.9	161.4	181.1	198.1	168.1 170.6	167.2	180.4	129.8	150.4 151.7	167.1	158.9 160.0	173.5	2.3	11.38	9.1 Jan-16 9.4 Feb	
Feb Mar	189.9	186.4	180.8	188.4	194.9	194.2	164.1	185.1	203.0	174.0	171.4		131.6	153.4	169.7	160.0	176.3	2.2	12.77	9.4 Feb 9.8 Mar	
Apr	193.0	189.5	182.7	192.0	197.4	194.2	165.5	187.3	209.7		172.6	187.5	132.3	155.0	172.0	161.6	177.8	1.6	13.72	10.2 Apr	
May	198.3	194.7	187.3	197.9	202.5	201.7	169.7	191.7	217.4	180.3	176.4	192.5		158.4	176.8	165.3	183.3	2.8	15.58	10.7 May	
Jun	201.7	198.3	190.3	202.3	205.4	204.6	172.8	195.8	223.0			196.7	134.0	159.2	179.2	166.9	185.0	1.7	16.48	10.7 may 11.4 Jun	
Jul	204.2	200.7	190.3	204.7	207.9	207.1	174.7	198.1	226.9	183.8	179.8	199.3		160.1	182.3	168.0	186.4	1.7	17.13	12.0 Jul	
Aug	206.3	202.4	193.4	206.8	210.3	209.5	176.2	200.2	228.8	184.9	180.6	200.8	134.9	160.9	185.3	168.3	187.2	1.0	17.61	12.7 Aug	
Sep	208.0	204.3	195.0	208.7	212.0	211.1	177.6	202.3	230.6	186.0	181.5	202.1	135.3	161.8	188.4	168.8	188.1	0.8	17.85	13.5 Sep	
Oct	209.7	205.9	196.5	210.5	213.8	212.9	178.9	204.4	232.3	187.3	182.5	203.4	135.7	162.6	191.3	169.3	189.1	0.8	18.33	14.2 Oct	
Nov	211.3	207.3	198.1	212.3	215.7	214.8	180.0	206.5	233.7	188.6	183.4	204.7	136.0	163.5	193.4	169.8	190.1	0.8	18.48	15.0 Nov	
Dec	213.6	208.6	199.3	214.4	218.6	217.6	181.2	208.6	234.9	190.0	184.5	206.5	136.2	164.5	195.5	171.2	191.9	1.1	18.55	15.7 Dec	
7 Jan	215.7	210.0	200.6	216.4	221.4	220.4	182.2	210.5	236.2	191.5	185.6	208.5	136.4	165.4	197.2	172.2	193.2	1.0	18.72	16.4 Jan-17	
Feb	218.9	212.3	202.8	219.4	225.8	224.8	183.4	212.7	238.6	193.3	187.1	210.6	136.8	166.8	199.1	173.1	194.1	1.5	17.78	17.0 Feb	
Mar	222.7	215.1	205.4	222.6	230.8	229.7	185.0	215.9	241.2	195.8	189.0	213.0	137.2	169.2	201.2	174.7	196.6	1.7	17.26	17.3 Mar	
Apr	226.3	217.5	207.8	224.5	235.5	234.4	186.7	219.3	243.3	198.3	191.0	215.4	137.5		203.3	176.3	199.4	1.6	17.24	17.6 Apr	
May	230.5	220.0	210.1	227.5	241.5	240.3	188.4	223.0	245.5	200.7	193.1	218.1	138.0	173.9	205.5	178.2	201.8	1.9	16.25	17.6 May	
June	234.2	223.0	213.2	231.0	246.3	245.1	189.9	226.6	247.3		195.6	220.8	138.4		208.0	180.3	204.1	1.6	16.10	17.6 June	
July	237.0	225.2	215.7	233.6	250.0	248.9	191.3	229.3	248.5	206.4	198.3	222.7	138.6		209.6	182.7	205.9	1.2	16.05	17.5 July	
Augu	239.3	227.3	218.0	236.6	252.9	251.7	192.5	232.0	249.7	208.9	200.2		138.9		211.0	184.3	207.6	1.0	16.01	17.3 August	
Sept	241.2	229.1	219.8	239.7	255.1	253.9	193.5	234.3	250.9		201.6					185.4		0.8	15.98	17.2 September	
	-			22000000	222222	3,000,000	- AND STATE OF THE PARTY OF THE	-sound)				Y)		- vinneadi	- CHICAGO						
	3. Inflat	ion -Con	nposite A	ii Items (70)								Y	ear-on Rai	te						
													-	2-Month A							
	20 -											0	- 14	L-WIORER A	r erage	0					
	20	5													_	>					
	15 -		هر	7																	
	-	~	1		VV	1	~							/							
	10 -		¥			-			~~												
	-								1												
	5 -	Ī																			
		<u></u>						, ,						7 - 27			-				
					Nov Idae-11 Mar																

	All Renns	les	All hems and Energy	Imported Food	Food	Food & Non And	Alcoholic Bev	Clothing and ro	Gas and Other	Equipment Mainte Equipment Mainte Equipment Mater, Electricity	Health. Household	Transport	Communication	Recreation & Cuito	Education	Restaurant & House	Miscellane Services	Month-on (%)	Year-on (%)	12-month a	worage (%)	
Veig	hts	1000.00	552.64		155.45	476.88	490.59	_	65.50	191.51	49.81	27.40	74.54	10.14	7.14	40.05	14.49	17.65				1
009	Jan	92.8	96.6	97.8		90.5	90.5	97.6	97.8	96.4	96.3	96.3	94.0	99.3	97.8	92.3	102.0	96.0	0.0	10.4	11.8	09-Jar
	Feb	93.6	96.3	97.6		92.0	92.0	98.6	98.2	95.5	96.2	98.1	93.0	99.3	97.8	90.9	103.2	95.2	0.8	9.8	11.6	Feb
	Mar	93.9	96.5	98.0		92.4	92.4	98.8	97.9	95.5	96.5	98.3	94.1	99.3	96.7	93.0	104.1	95.1	0.4	9.9	11.5	Mar
	Apr May	94.3 95.7	97.4 98.2	98.8 98.7		92.5 94.1	92.6 94.1	99.9	98.6 96.9	96.4 98.1	98.0 96.2	99.6 97.9	95.7 97.1	99.3	97.8 98.9	89.7 96.3	104.4	95.6 98.2	0.5 1.4	8.6 9.5	11.3	Apr May
	June	97.2	98.8	99.7		96.3	96.3	100.6	97.0	98.5	97.4	99.3	96.7	99.3	99.9	96.7	106.2	98.1	1.6	9.2	11.0	June
	July	98.9	99.5	100.3		98.4	98.4	102.1	99.9	100.2	98.8	100.9	95.7	100.8	100.1	97.6	100.1	98.5	1.7	9.3	10.7	July
	Aug	99.6	99.7	99.4		99.3	99.3	100.7	99.9	100.6	99.7	100.3	95.1	102.1	101.2	97.4	105.2	99.9	0.7	8.4	10.4	Aug
	Sep	99.8	99.5 99.9	99.2 99.3		99.8	99.8 99.6	99.8	99.7 100.3	100.3	101.1	98.8	96.0 96.8	101.5	100.5	99.5 98.9	99.7 98.0	100.8	0.2	8.1 8.3	10.0 9.5	Sept
	Oct Nov	100.0	100.0	100.0	100.0	100.0	100.0	99.8	100.3	100.8	100.9	100.0	100.0	100.9	100.1	100.0	100.0	100.7	0.0	8.8	9.5	Nov
	Dec	101.4	101.3	101.8	100.5	101.6	101.7	99.9	100.9	101.4	100.8	101.6	102.0	99.2	104.2	100.7	103.2	101.6	1.4	9.3	9.1	Dec
010	Jan	102.6	102.5	102.7	101.1	102.8	102.8	100.7	103.1	102.6	101.9	102.4	103.5	99.7	105.8	102.5	108.3	102.8	1.2	10.5	9.1	10-Ja
	Feb	104.4	105.4	105.4	103.1	102.9	103.6	101.6	103.6	104.4	103.6	105.4	103.9	100.1	99.4	108.0	106.7	106.3	1.8	11.6	9.3	Feb
	Mar	106.0	105.7	105.9	103.5	106.1	105.9	103.8	105.9	104.8	106.1	106.8	108.1	100.9	107.1	106.8	107.5	106.1	1.5	12.9	9.6	Mar
	Apr	105.9	105.4	105.6	103.4	106.3	106.1	103.9	106.0	103.9	105.5	106.9	106.7	100.8	108.3	106.6	111.5	107.0	-0.1 -1.9	12.2 8.5	9.9	Apr
	May Jun	107.7	107.0	104.9	110.0	108.5	108.6	106.8	104.7	105.2	103.0	107.9			104.0	106.8	108.6	109.3	3.7	10.8	9.9	May June
	Jul	109.1	107.9	108.4	109.1	110.4	110.6	109.2	110.4	103.9	108.4	111.6		104.0	102.8	106.7	106.4	110.6	1.3	10.3	10.0	July
	Aug	110.5	109.0	109.9	111.0	112.8	112.9	110.0	112.1	103.0	110.7	113.0	110.0	100.9	106.4	108.1	111.6	111.7	1.3	10.9	10.2	Aug
	Sep	110.6	109.4	110.5	113.0	112.6	112.4	106.6	112.4	106.0	110.5	110.0	112.2	101.4	110.1	107.6	107.3	109.2	0.1	10.9	10.4	Sept
	Oct	111.2	110.0	110.1	114.3	113.5	113.5	109.6	111.6	110.7	109.4	110.8	105.8	101.4	109.0	108.4	106.0	110.8	0.5	11.5 11.7	10.7	Oct
	Nov Dec	112.2	111.2	111.0	113.4	113.4	113.4	109.7	113.8	111.8	111.5	112.9	111.7			107.3	111.3	112.7	0.4	10.7	11.0	Dec
2011		110.7	108.5	106.0	67.2	111.7	116.5	107.8	114.9	110.8	112.4	111.6	108.3	105.8		111.2	113.2	111.6	-1.4	7.9	10.8	11-Jai
	Feb	114.2	114.1	114.4	117.6	115.5	115.2	110.2	115.1	115.5	114.4	118.6		101.9		111.7	114.9	114.6	3.2	9.4	10.6	Feb
	Mar	115.0	114.9	114.2	118.0	116.0	116.3	109.8	115.7	118.2	115.1	120.5	111.9	101.8	105.1	111.6	115.9	113.8	0.7	8.5	10.3	Mar
	Apr	115.5	116.3	116.1	114.9	116.4	115.5	112.3	116,3	116.1	114.8	117.8	112.2			111.6	115.1	115.5	0.5	9,1	10.0	Apr
	May Jun	115.8 116.6	116.8 116.6	116.7 116.3	116.0 112.4	116.7	116.2	112.9	117.2	116.0 116.3	116.4 115.4	120.1		102.8	105.6	111.7	115.9 116.8	114.7	0.2	11.5 8.3	10.2	May Jun
	Jul	116.3	116.8	115.6	111.8	118.0	117.6	112.2	117.4	118.3	116.7	118.8		103.4		112.5	117.3	115.8	-0.3	6.6	9.7	Jul
	Aug	118.3	118.7	117.8	113.4	119.9	119.1	113.8	117.9	119.9	119.7	121.1	122.1	103.4	107.9	112.6	116.1	116.9	1.7	7.1	9.4	Aug
	Sep	120.0	121.3	119.6	115.5	120.7	119.8	114.1	118.4	124.8	120.2	123.6	121.3	103.7	108.2	113.2	117.7	117.2	1.4	8.4	9.2	Sep
	Oct	119.9	121.2	119.1	115.5	120.9	120.0	114.6	119.1	125.6	120.3	121.7	121.3	104.3	111.1	113.2	118.8	116.7	-0.1	7.8	8.9	Oct
	Nov	120.0	121.1	118.9	119.0	120.8	119.7	115.5	120.9	125.1	119.7	123.3		105.0	108.6	113.7	119.0	120.5	0.1	7.4	8.5	Nov
	Dec	122.3	122.0	119.6	121.1	124.5	123.8	115.2	120.2	128.0	119.2	122.1	128.2				121.1		2.0	9.0	8.4	Dec
	Jan Feb	128.9 129.2	128.2 128.4	127.4 127.5	113.4 113.5	125.5 126.3	127.1 126.2	119.3 119.3	119.7 119.7	135.4 135.5	120.6 120.6	123.3	127.4		108.9	114.9		119.9	5.3 0.3	16.4 13.1	9.1 9.4	12-Ja Feb
	Mar	130.7	132.6	132.1	129.5	129.1	128.9	113.3	135.2	136.9	127.4					124.2		131.4	1.2	13.7	9.9	Mar
	Apr	131.1	133.0	132.6	130.7	129.4	129.2	114.6	136.3	136.9	128.1					124.4		132.3	0.3	13.4	10.3	Apr
	May	132.1	134.0	133.6	132.1	131.1	130.9	115.5	136.8	137.2	128.4					125.3		133.0	0.8	14.1	10.5	May
	Jun	134.1	135.8	134.0	132.1	131.4 131.7	131.3	116.1	137.0	146.5 146.9	128.3 128.5					125.5 125.9			1.5	15.0	11.1	Jun
	Jul Aug	134.5 135.4	135.5 136.7	133.6 134.3	133.8	131.7	131.6 132.4	116.4	137.0 137.9	148.3	129.5					126.1		133.6	0.2	15.6 14.5	11.8	Jul Aug
	Sep	137.0	137.7	135.4	133.9	134.2	134.0	117.3	138.9	151.1	130.3					126.6		136.1	1.2	14.2	12.9	Sep
	Oct	138.2	138.3	135.6	134.5	135.3	135.1	117.6	139.7	152.9	131.2	133.0	141.5	113.6	121.9	127.9	126.8	136.9	0.9	15.3	13.5	Oct
	Nov	139.0	138.9	136.1	134.5	136.2	136.0	118.1	140.1	154.2	131.8					128.6			0.6	15.8	14.2	Nov
2013	Dec Jan	140.0 140.8	139.8 142.3	136.9 137.9	136.7 137.8	137.6 138.6	137.3 138.4	118.8 120.0	141.2	155.1 155.4	132.1 132.4		143.1			129.0 129.4		137.2 137.6	0.8	14.5 9.2	14.6	Dec 13-Ja
	Feb	142.0	142.3	137.9	137.9	139.9	139.6	121.0	143.0	156.7	133.3					130.5		138.9	0.9	9.8	13.7	Feb
	Mar	142.8	142.0	139.3	138.5	140.7	140.5	121.7	144.0	157.5	134.2	136.3	145.9	114.9	124.8	131.5	129.1	140.0	0.6	9.3	13.3	Mar
	Apr	143.7	142.6	140.1	138.6	142.0	141.7	122.5	144.7	158.3	134.6					131.6		140.3	0.6	9.7	13.0	Apr
	May	144.5	142.7	138.7	139.0	142.7	142.5	122.9	145.8	158.8	135.6							141.6	0.6	9.4	12.6	May
	Jun Jul	145.5 146.3	143.1	139.1 142.9	140.4 141.5	143.9 145.0	143.6	123.6 123.9	146.5 147.2	159.9 160.8	135.9 136.5					133.0 133.2	131.3	142.1	0.7	8.4	12.0	Jun
	Aug	146.8	147.7	144.1	142.6	145.8	145.5	124.1	147.2	160.8	136.7					133.3		142.7	0.3	8.4	10.9	Aug
	Sep	147.9	147.7	145.3	143.7	147.1	146.8	125.3	148.5	161.7	137.6					134.5			0.8	8.0	10.4	Sep
	Oct	149.1	148.6	146.0	145.0	148.3	148.0	126.2	149.8	162.6	138.5					135.6		145.0	0.8	7.9	9.8	Oct
	Nov	150.2	149.4	146.7	145.8	149.6	149.3	127.0	151.0	163.8	139.0	142.0	152.4	118.1	130.3	136.7	135.4	145.9	0.8	8.1	9.2	Nov

			10	_	>/	4	W	W		1	7				مرك	/						
			20	0						0.5							X	/				
			21	5 —	4.	Inflation	-Urban	All Items	3 (%)		=	- Year-on Rase		S-North Julenag								
	Septemb	243.5	230.2	219.3	242.2	253.9	252.4	187.7	237.5	263.4	210.8	203.7					189.1		0.84	16.18	17.87	Septe
	July August	239.2 241.5	225.9 228.1	214.9	235.9 239.0	248.5 251.5	247.1 250.0	185.5 186.5	232.5 235.2	260.9 262.2	205.6	200.1	235.1		180.4 181.5		185.8 187.5	209.5 211.4	1.25 0.99	16.04 16.13	18.43 18.15	July
	June	236.2	223.7	212.4	232.6	244.6	243.2	184.0	229.5	259.5	202.4	197.0	232.9		179.2		182.6	207.6	1.60	16.15	18.69	June
	May	232.5	220.5	208.9	229.0	239.7	238.2	182.6	225.8	257.7	199.1	194.4	229.7		177.8		180.4	205.1	1.84	16.34	18.88	May
	Mar Apr	224.7	215.7 217.9	204.5	224.0 226.0	228.8	227.5	179.4 180.8	218.2 221.9	253.5 255.6	193.7 196.5	189.7 192.0	223.9		172.5 175.3	200.4	176.3 178.3	199.3 202.6	1.76	18.27 17.62	18.79 18.98	Mar
	Feb	220.8	212.7	201.5	220.5	223.6	222.3	177.6	214.6	251.1	190.9	187.5	221.0		169.6		174.3	196.1	1.52	18.57	18.42	Feb
2017		217.5	210.0	199.0	217.2	219.1	217.9	176.0	212.0	249.1	188.3	185.6	218.0		167.2		172.9	194.5	1.03	20.31	17.91	17-Jar
	Nov Dec	213.0 215.3	206.7	195.6 197.5	213.1 215.3	213.2 216.2	212.1 215.0	173.9 175.0	207.8	246.3 247.7	185.2 186.6	183.3 184.4	213.6	133.1	166.5	192.1	170.2	191.0	0.78 1.08	20.07	16.19 17.05	Nov
	Oct	211.3	205.1	193.9	211.2	211.3	210.2	172.9	205.8	244.8	184.0	182.2	212.4		164.4		169.5	190.0	0.81	19.91	15.32	Oct
	Sep	209.6	203.6	192.4	209.4	209.4	208.3	171.5	203.8	243.1	182.8	181.3	211.2	132.4	163.6	187.6	168.9	188.9	0.79	19.48	14,44	Sep
	Aug	208.0	201.4	190.6	207.4	207.7	206.6	170.0	201.6	241.2	181.6	180.4		132.1			168.4	188.1	0.91	19.33	13.60	Aug
	Jun Jul	203.4	197.0	187.0 189.1	202.2	203.0	202.1	165.8 168.2	197.0 199.6	235.6	179.6 180.5	178.9 179.6		131.7			167.0	185.5 187.3	1.76 1.35	18.11	11.92	Jun
	May	199.8	193.3	183.7	197.7	199.8	198.9	162.5	193.0	230.5 235.6	176.1	176.6		130.5		175.7		183.7	2.96	17.15	11.16	May
	Apr	194.1	188.0	179.3	191.4	194.3	193.5	158.7	188.5	222.1	171.4	172.7	194.1	129.7	157.0		162.8	178.1	2.17	15.05	10.47	Арг
	Mar	190.0	184.6	178.0	187.8	192.1	191.3	157.7	186.2	208.8	170.5	171.3		129.3		169.9	162.0	176.6	2.02	13.48	9.93	Mar
2016	Jan Feb	180.8 186.2	175.8 181.2	172.2 174.9	178.9 183.4	185.5 187.8	184.8 187.1	152.8 154.7	179.9 182.4	187.0 205.6	164.2 167.1	167.1 169.2		127.7		167.1	160.1	172.2	0.86 3.01	9.73	9.19	16-Jar Feb
	Dec	179.2	174.3	170.7	177.2	183.8	183.1	151.5	178.5	185.9	163.3	165.6		127.2				170.7	1.03	9.67	9.06	Dec
	Nov	177.4	172.8	169.3	175.1	181.5	180.9	149.7	175.8	185.0	162.3	164.5	180.0			160.2	156.1	168.9	0.66	9.44	8.92	Nov
	Sep Oct	175.5 176.2	171.3	168.5	173.7	180.1	179.5	148.8	174.6	184.4	161.8	164.0		126.5		158.2	155.1 155.5	167.9 168.2	0.44	9.40	8.79	Sep
	Aug	174.3	170.2 171.3	166.7 167.9	171.3 172.8	177.8 179.2	177.2 178.6	146.9	172.4 173.7	182.9 183.9	160.4 161.4	162.2 163.5	176.1 176.9				154.4	167.3	0.57	9.25	8.59	Aug
	Jul	173.3	169.2	165.8	170.0	176.7	176.1	146.4	171.6	182.0	159.4	161.4		125.7			153.6	166.2	0.65	9.18	8.54	Jul
	Jun	172.2	168.2	164.9	168.6	175.4	174.8	145.4	170.5	181.1	158.7		174.2				153.3	165.1	0.93	9.23	8.48	Jun
	Apr May	168.7 170.6	164.7 166.8	161.7	164.9 167.0	171.6 173.5	171.0 173.0	142.7	167.5 169.5	177.9 179.7	156.4 157.9	157.8 159.6		124.5		151.6	150.8	161.8 163.5	0.78 1.11	9.09	8.33 8.40	Apr
	Mar	167.4	163.7	160.7	163.6	169.9	169.4	141.4	166.6	176.9	155.6	156.7		124.2			149.9	160.8	0.91	8.58	8.26	Mar
	Feb	165.9	162.4	159.4	162.3	168.2	167.7	140.2	165.1	175.8	154.2	155.0		124.1		149.3	148.7	159.4	0.70	8.41	8.21	Feb
2015	Dec Jan	163.4 164.7	160.1	157.0 158.1	159.2 160.7	165.4 166.9	164.9 166.4	138.1 138.9	162.9	173.8 174.9	151.6 153.0	152.7 153.9		123.5 123.6		148.6	146.4	157.1 158.4	0.83	7.95 8.21	8.15 8.15	Dec 15-Jar
	Nov	162.1	158.8	155.8	157.6	163.8	163.4	136.5	161.4	172.9	150.2	151.7		123.2		146.2	145.0	155.7	0.62	7.90	8.17	Nov
	Oct	161.1	157.9	154.8	156.5	162.7	162.3	135.6	160.1	172.3	149.0	150.7	161.7	122.8	140.3	145.2	144.0	154.6	0.50	8.06	8.18	Oct
	Sep	160.3	156.9	153.8	155.6	162.0	161.5	134.8	159.1	171.6	148.0	150.0			139.8		143.0	153.6	0.48	8.36	8.17	Sep
	Jul Aug	158.7 159.5	155.3 156.1	152.3 153.1	153.5 154.6	160.1	159.7 160.6	133.2 133.9	158.3 158.8	170.7	146.4	148.5	158.9		138.2 139.4		141.5	152.5 153.1	0.7	8.5 8.67	8.1 8.14	Jul
	Jun	157.6	154.6	151.8	152.8	158.8	158.3	132.3	157.5	169.8	144.9	147.8	158.0		136.2		140.8	151.8	0.8	8.4	8.1	Jun
	May	156.4	153.6	150.8	151.8	157.4	157.0	131.1	156.1	168.5	143.8	146.5		120.7			139.6	150.7	0.8	8.2	8.2	May
	Mar Apr	154.2 155.1	152.1 152.6	149.7 150.0	149.8 150.7	154.7 156.1	155.7	130.5	154.7	167.4	142.7	145.2		120.2			137.4	149.5	0.6	7.9	8.2	Apr
						454.7	154.4	129.6	154.1	166.7	142.1	145.2	155 3	119.9	4336	430 2	137.4	148.3	0.8	7.9	8.4	Mar

	All Items	produce.		All Items less Farm	Food	1 3		Clothing and	Onici	Housing Water, Housing Water, Gas and Electricity, Gas and	Health. Health. Health. Household Furnishings & Household Furnishings Maintenance.	Transport	Communican	Recreation	Education & Culture.	1 9	Miscer Services	Month-on (%)	Year-on Con	12-month o	d average (%)
Weights		1000.00	480.09	394.61	114.03	532.25	540.89	10.61	85.68	147.16	50.72	32.25	57.19	4.01	6.65	38.93	10.14	15.78			
2009 J	lan	88.9	88.5	90.0		89.1	89.1	97.5	96.2	87.1	81.7	97.9	86.6	95.2	91.2	84.5	97.8	92.1	0.8	15.9	12.1
F	eb	89.5	89.5	90.2		89.6	89.6	98.3	95.7	89.0	81.9	99.0	85.6	95.2	89.7	85.4	98.8	93.1	0.7	17.2	13.1
	Mar	90.2	89.8	90.8		90.5	90.5	98.0	96.1	88.8	82.5	99.6	85.7	95.2	90.2	87.0	97.9	94.7	0.7	16.7	13.9
	Apr May	90.7 92.6	90.2	91.7		91.3 93.3	91.3 93.3	98.0 98.8	96.2 96.5	88.5 89.7	84.4 84.2	102.4	92.0	95.2 95.2	90.8	88.9 88.4	99.5	95.3 91.3	0.6 2.1	15.7 15.1	14.6 15.1
	lune	94.4	93.7	95.1		95.4	95.3	98.6	97.1	93.4	84.8	100.2	89.6	95.2	92.1	88.6	98.2	97.5	1.9	12.2	15.1
	uly	96.5	95.5	97.5		97.7	97.7	100.4	95.7	95.9	99.6	102.5	87.2	98.3	94.7	90.4	98.3	99.0	2.3	12.0	14.8
	Aug	97.8	96,1	96.9		98.8	98.7	99.6	98.3	95.6	100.6	103.0	89.9	100.9	96.2	101.3	98.9	100.1	1.3	12.4	14.8
	ep	98.5 99.2	97.4	98.2 99.0		99.4	99.3 100.0	98.6	98.4	96.8 97.9	97.2 98.0	103.9	93.2 94.6	100.9	95.8 96.0	99.8 96.6	100.1 99.6	99.6 98.9	0.7	11.5 13.2	14.7
	lov	100.0	98.4	100.0	100.0	100.0	100.0	99.5	98.9	100.0	100.0	104.4	100.0	100.0	100.0	100.0	100.0	100.0	0.7	14.2	14.5
	ec)	102.8	101.7	102.1	102.3	103.1	103.5	103.5	102.0	99.2	102.4	102.0	101.6	100.6	99,9	102.1	102.0	101.9	2.8	16.6	14.3
2010 J	lan	103.6	101.9	102.4	102.2	104.4	104.9	103.6	101.8	98.9	103.9	103.5	102.7	99.5	100.7	103.6	105.5	103.7	0.8	16.5	14.4
F	eb	105.6	103.8	104.7	103.3	106.4	106.9	103.5	103.3	100.6	105.5	104.5	105.3	100.5	99.5	104.3	106.0	105.6	1.9	17.9	14.5
	Mar	104.0	102.8	103.5	102.6	104.6	104.9	104.7	103.3	100.0	105.3	104.0	102.1	100.4	100.1	104.4	104.0	103.0	-1.5	15.3	14.4
	Apr May	105.6	103.6 106.5	104.7	106.6	106.8	107.2	105.6	104.3	100.8	102.3	103.3	106.8 106.6	100.0	98.7	104.7	108.2	105.5	1.5	16.4 15.8	14.5 14.5
	lun	109.6	107.8	109.2	109.2	111.2	111.5	109.9	109.4	104.4	112.4	108.9	108.4	101.0	101.5	106.4	105.4	109.9	2.2	16.1	14.9
	lul	110.7	107.6	109.2	109.5	112.6	113.2	109.9	110.2	106.2	109.6	109.2	105.9	101.4	103.1	104.9	103.9	110.7	0.9	14.6	15.1
A	Aug	113.0	109.6	110.8	111.4	114.7	115.2	114.2	113.4	108.9	109.9	111.8	107.4	100.4	103.9	104.3	103.7	110.7	2.1	15.6	15.3
	Sep	113.8	111.7	112.7	114.1	115.1	114.5	110.9	112.4	113.1	113.5	113.6	112.2	102.2	106.9	109.0	107.0	113.8	0.7	15.6	15.7
	lov	114.0	113.5	113.6	113.9	114.4	114.5	113.5 114.0	113.9	111.2 113.9	116.4 114.8	118.1	108.1	104.1	110.0	111.5	110.6	110.5	-0.3	15.0	15.8 15.7
)ec	115.9	113.8	113.7	117.0	117.1	117.2	113.7	113.6	114.3	114.7	112.6	114.0	103.6	106.6	109.0	108.2	111.5	2.0	12.7	15.4
2011 J	an	119.7	119.5	118.9	120.1	116.5	120.5	113.0	114.0	116.4	114.5	111.1	110.0	101.8	108.5	109.4	108.2	114.5	3.3	15.6	15.3
	eb	118.8	116.7	116.4	129.4	119.4	120.2	116.1	116.8	114.1	116.6	111.4	121.9	107.4	108.4	109.7	110.1	113.8	-0.8	12.5	14.9
P.	Mar	121.1	119.6	120.2	120.6	119.9	119.8	115.2	117.3	114.2	116.6	115.0	118.4	107.8	109.2	110.6	109.1	111.9	1.9	16.4	15.0
	hpr	119.4	119.2	119.4	122.6	121.1	120.10	116.4	116.1	125.1	116.0	116.7	116.9	107.2	107.8	111.2	111.9	114.1	-1.3	13.1	14.7
	May lun	121.2 122.6	120.6 122.4	120.8	124.4	120.1	120.40	116.9 116.0	119.0 118.6	125.5 126.0	116.7	113.8	115.4	108.1	108.8	112.1	112.0	116.4	1.5	13.0	14.5
	lul	123.6	122.8	123.4	113.3	122.4	122.45	112.5	117.9	126.0	118.2	117.9	122.1	108.5	116.2	112.8	113.1	123.2	0.8	11.7	13.8
А	lug	125.6	123.3	123.8	118.1	126,9	127.0	118.6	119.4	128.4	120.1	119.9	121.8	108.8	110.9	113,2	114.2	125.4	1.6	11.1	13.5
	бер	127.4	125.3	125.3	119.4	128.2	128.0	118.0	121.2	127.2	118.4	121.3	123.1	108.3	111.0	114.2	114.0	125.2	1.4	11.9	13.2
	lov	128.6 128.6	127.8	128.0	118.1	128.4 129.1	127.9 129.6	120.1	121.8 122.6	131.0 130.5	118.8 120.7	121.8	123.0 123.7	108.6	121.6	114.6		126.4	0.9	12.8	13.0 13.0
)ec	129.0	127.1	127.0	128.8	131.1	131.1	122.2	124.1	135.1	120.6	123.4	129.2	108.1	117.9	114.6			0.3	11.3	12.8
2012 J		131.3	129.9	130.7	128.4	132.4	134.0	126.4	122.3	128.7	120.6	122.2		111.0	119.2		117.2		1.8	9.7	12.3
	eb	131.6	130.0	130.9	128.4	131.8	131.7	126.4	122.3	128.8	120.6	122.2	128.2	111.0	119.2		117.2		0.3	10.9	12.2
	Mar	134.4	137.1	136.5	130.3	134.9	134.7	127.4	132.3	142.7	133.2	130.2	130.0	114.6	117.9		120.2		2.1	11.0	11.8
	Apr	134.4	137.0	136.5	131.8	135.0	134.8	127.7	132.0	142.3	133.6	130.7	130.3	115.1	118.3		121.0		0.01	12.5	11.7
	/lay	135.4 136.5	138.9 139.8	138.5	132.9	136.5 137.4	136.3	128.1 128.5	132.6 132.6	142.6 146.3	133.9 134.3	131.3	130.7	115.3	118.8		121.9		0.74	11.7	11.6 11.6
	ul	136.9	140.4	138.9	133.3	138.0	137.7	129.0	132.9	146.4	134.2	131.6	131.6	115.8	119.1	125.8			0.25	10.7	11.5
	Aug	137.8	140.9	139.4	134.5	139.1	138.9	129.4	133.5	147.2	134.7	132.2	132.1	116.0	119.3		123.0		0.65	9.7	11.4
	Sep	139.0	141.3	139.6	134.4	140.6	140.3	130.0	134.2	148.9	135.7	132.4	132.9	116.2	120.0	126.8			0.89	9.1	11.1
	lov	140.2	141.9 142.5	140.1	136.0	142.0	141.8	131.0 132.0	135.5 136.3	149.9 150.3	136.0 136.7	133.0	134.0	116.6 116.8	120.7 120.8	128.2	124.3		0.88	9.1	10.8
)ec	142.1	143.5	141.9	138.3	144.5	144.2	132.8	137.1	151.1	136.9	134.1	135.7	117.0	121.2		125.2		0.73	10.2	10.5
2013 J	lan	143.2	144.9	142.4	139.5	145.7	145.4	133.6	138.4	152.0	138.5	134.5	136.1	117.1	121.4		125.6		0.73	9.1	10.4
	eb	144.1	144.9	142.7	140.1	146.4	146.1	134.7	139.7	153.4	139.7	135.6	137.3	117.6	122.4		126.6		0.65	9.5	10.3
	Mar Apr	145.3 146.4	147.1	145.9	140.0	148.2	147.9	135.4 136.2	139.8	153.9 154.7	139.8	136.5	137.5	117.9	122.6 124.5	131.0			0.82	8.1	10.0
	Лау	147.1	147.2	144.5	140.9	149.8	149.5	137.1	142.3	155.3	143.0	139.3	139.9	118.4	125.2	133.5			0.50	8.6	9.5
	lun	147.9	147.6	144.8	142.2	150.8	150.5	137.5	142.7	155.9	143.9	140.0	140.2	118.7	125.8	133.6			0.54	8.3	9.2
	lul	148.6	148.8	146.9	143.2	151.7	151.4	138.4	143.4	156.6	144.2	140.6	140.6	119.0	126.0	133.8			0.50	8.6	9.1
	lug	148.9	150.2	148.2	143.7	152.3	152.0	138.8	143.5	156.2	144.3	140.7	140.6	119.1	126.1	134.1			0.20	8.1	8.9
	ep Oct	150.0 151.1	151.9 152.8	149.9 150.8	144.7	153.6 154.8	153.3 154.5	139.5	144.3	157.1 157.9	145.0 146.2	141.4	141.5	119.6	126.5 127.4		130.2		0.74	8.0 7.8	8.8 8.7
	lov	152.2	153.8	151.9	146.8	156.0	155.7	141.3	146.4	158.8	147.3	143.2	143.2	120.9	128.2		132.1		0.68	7.8	8.6
D)ec	153.3	155.2	153.4	148.0	157.4	157.0	142.0	147.5	159.5	148.5	144.1	144.1	121.3	129.0			145.2	0.76	7.9	8.4

Aug 176.6 173.7 171.5 170.7 182.2 181.8 159.3 189.6 179.0 167.7 162.6 161.6 128.3 143.9 151.8 161.5 0.73 9.24 8.43 182.9 180.2 170.6 180.2 168.4 163.3 162.4 128.6 143.9 155.8 152.7 165.4 0.60 9.38 8.52 Sep 177.5 175.7 175.3 172.8 184.3 182.9 180.2 170.4 181.0 189.5 163.3 182.7 144.5 157.5 153.7 166.1 0.55 9.30 8.67 Oct 178.2 176.4 174.0 173.6 185.1 184.6 162.1 172.3 181.5 189.7 164.3 162.2 129.0 145.0 155.7 156.1 165.0 165.9 0.99 9.66 9.26 8.67 Nov 179.4 177.4 175.0 175.1 185.5 185.1 182.5 183.2 170.1 166.0 167.5 130.0 146.9 160.4 156.7 165.0 167.9 0.66 9.26 8.87 Nov 179.4 177.4 175.0 175.1 185.5 186.1 162.9 173.4 182.2 170.1 166.0 167.5 130.0 146.9 160.4 156.0 167.0 167.0 0.66 9.26 8.87 Nov 179.4 177.4 180.2 177.6 183.9 189.3 189.8 166.1 177.2 184.4 172.0 167.4 169.9 130.6 147.8 162.6 150.0 171.6 0.88 9.48 9.05 Nov 179.8 180.0 183.2 183.9 197.5 197.0 170.6 183.9 193.1 177.6 177.5 175.0 175.1 175.0 175.1 185.5 183.2 177.1 166.0 167.5 130.0 146.9 160.4 156.4 169.9 0.65 9.26 8.87 Nov 190.2 180.0 180.2	Aug 176.6 174.8 172.5 174.1 183.3 182.9 160.2 170.6 180.2 168.4 163.3 162.4 128.6 143.9 155.8 152.7 165.4 0.60 9.38 8.52 Sep 177.5 175.7 173.3 172.8 184.3 183.9 161.3 171.4 181.0 169.5 163.3 162.4 128.6 143.9 155.7 165.7 166.1 0.55 9.00 8.61 Oct 178.2 176.4 174.0 173.6 185.1 184.6 162.1 172.3 181.5 169.7 169.3 163.3 128.7 144.5 157.5 153.7 166.1 0.55 9.00 8.61 Nov 179.4 177.4 175.0 175.1 186.5 186.1 162.9 173.4 182.2 170.1 164.8 165.8 129.3 145.6 169.6 150.0 167.9 0.66 9.26 8.81 Dec 181.1 176.7 176.3 177.0 188.6 188.1 164.4 175.5 183.2 171.1 166.0 167.5 130.0 146.9 160.4 166.4 169.9 0.95 9.41 8.93 2016 Jan 182.7 180.2 177.6 178.9 190.3 188.8 166.1 177.2 184.4 172.0 167.4 168.9 130.6 147.8 162.6 158.0 171.6 0.80 9.48 9.45 9.45 Feb 186.0 184.6 180.5 184.0 193.2 192.6 168.2 179.8 190.9 174.1 169.4 171.6 131.6 149.2 167.2 159.5 172.8 179.9 10.69 Mar 189.9 188.0 183.2 188.9 197.5 197.0 170.6 183.9 196.3 177.6 171.5 175.5 132.3 153.0 177.7 160.1 176.1 12.4 12.04 9.56 Apr 182.6 190.8 185.5 192.4 200.3 199.7 172.3 185.9 199.4 180.0 177.5 178.5 133.3 153.0 177.7 160.1 176.1 12.7 190.7 177.5 1.40 12.77 19.22 May 197.4 195.9 190.2 198.0 205.0 204.4 176.8 190.3 204.8 184.4 176.3 182.7 134.2 166.4 177.7 165.3 182.9 190.3 193.1 202.4 207.5 207.0 179.5 194.3 210.3 188.6 178.6 185.4 135.1 157.3 180.8 166.9 184.7 17.5 175.5 132.3 153.0 177.7 167.5 140.0 12.77 19.20 Sep 206.7 206.0 197.1 208.1 204.4 209.9 209.3 181.1 189.4 213.8 187.3 188.6 185.4 135.1 157.3 180.8 166.9 184.7 17.5 157.5 173.0 193.0 187.0 18	Aug 176.6 174.8 172.5 171.4 183.3 182.9 160.2 170.6 180.2 168.4 163.3 162.4 128.6 143.9 165.8 152.7 165.4 0.60 9.38 8.5 sep 177.5 175.7 173.3 172.8 184.3 183.9 161.3 171.4 181.0 169.5 163.9 163.3 128.7 144.5 167.5 163.7 166.1 0.55 9.30 8.5 sep 177.6 176.2 176.4 174.0 173.6 185.1 184.6 162.1 172.3 181.5 169.7 164.3 164.2 126.3 128.7 144.5 167.5 163.7 166.9 0.39 9.16 8.7 sep 178.4 177.4 175.0 175.1 186.5 186.1 182.9 173.4 182.2 170.1 164.8 166.8 129.3 145.6 169.6 165.0 167.9 0.66 9.26 8.8 sep 177.5 178.7 176.3 177.0 188.6 188.1 164.4 175.5 183.2 171.1 166.0 167.4 168.9 130.6 147.8 162.6 150.0 171.9 0.66 9.26 9.26 8.8 sep 178.7 180.2 177.6 176.3 177.0 188.6 188.1 164.4 175.0 167.4 168.9 130.6 147.8 162.6 150.0 171.6 0.68 9.46 9.0 167.4 168.9 180.4 162.6 169.5 172.8 179.9 190.3 188.8 166.1 177.2 184.4 172.0 167.4 168.9 130.6 147.8 162.6 150.0 171.6 0.68 9.46 9.0 167.4 168.9 180.4 162.6 150.0 171.6 0.68 9.46 9.0 167.4 168.9 180.4 180.2 187.2 180.2 177.6 180.2 177.6 180.2 177.6 180.2 177.6 180.2 177.6 180.2 177.6 180.2 177.6 180.2 177.6 180.2 177.6 180.2 177.6 180.2 177.6 180.2 177.6 180.2 177.6 180.2 177.6 170.1 164.4 172.0 167.4 169.9 130.6 147.8 162.6 150.0 171.6 0.68 9.46 9.0 167.4 169.9 180.4 180.2 167.2 169.5 172.8 179.9 169.9 180.2 1
Nov 179.4 177.4 175.0 175.1 186.5 186.1 162.9 173.4 182.2 170.1 164.8 165.8 129.3 145.6 159.6 165.0 167.9 0.66 9.26 8.81 Dec 181.1 178.7 176.3 177.0 188.6 188.1 164.4 175.5 183.2 171.1 166.0 167.5 130.0 146.9 160.4 156.4 168.9 0.95 9.41 8.93 2016 Jan 182.7 180.2 177.6 178.9 190.3 189.8 166.1 177.2 184.4 172.0 167.4 168.9 130.6 147.8 162.6 158.0 171.6 0.88 9.48 9.05 Feb 186.0 184.6 180.5 184.0 193.2 192.6 166.2 179.8 190.9 174.1 169.4 171.6 131.6 149.2 167.2 159.5 172.8 1.79 10.69 9.25 Mar 189.9 188.0 183.2 188.9 187.5 197.0 170.6 183.9 195.3 177.6 171.3 175.3 132.3 151.1 169.5 160.1 176.1 2.14 12.04 9.56 Apr 192.6 180.8 185.5 192.4 200.3 199.7 172.3 185.9 198.4 180.0 172.5 178.5 133.3 153.0 172.7 160.7 177.5 1.40 12.77 9.92 May 197.4 195.9 190.2 198.0 205.0 204.4 176.8 190.3 204.8 184.4 176.3 182.7 134.2 156.4 177.7 165.3 182.9 2.50 14.35 10.38 Jun 200.5 199.3 193.1 202.4 207.6 207.0 179.5 194.3 210.3 186.6 178.6 185.4 135.1 157.3 180.8 166.9 184.7 1.58 15.09 10.90 Jul 202.8 201.5 194.3 204.4 209.9 209.3 181.1 196.4 213.8 187.3 180.0 187.0 135.6 158.2 183.0 168.1 185.7 1.12 15.53 11.43 Aug 205.0 203.2 195.8 206.2 212.7 212.0 182.4 198.4 213.6 189.4 189.4 189.4 136.0 189.0 185.6 188.2 183.0 168.1 185.7 1.12 15.53 11.43 Aug 205.0 205.0 197.1 208.1 214.4 213.7 183.8 205. 217.4 189.4 189.4 189.6 189.6 136.4 159.9 189.0 168.8 187.4 0.83 16.43 15.6 182.0 180.8 16.9 180.0 180.	Nov 179.4 177.4 175.0 175.1 186.5 186.1 162.9 173.4 182.2 170.1 164.8 165.8 129.3 145.6 159.6 155.0 167.9 0.66 9.26 8.81 Dec 181.1 178.7 176.3 177.0 186.6 188.1 164.4 175.5 183.2 177.1 166.0 167.5 130.0 146.9 160.4 166.4 169.9 0.95 9.41 8.93 2016 Jan 182.7 180.2 177.6 177.8 180.8 188.1 167.2 184.4 172.0 167.4 168.9 167.4 168.9 180.6 147.8 162.6 186.0 171.6 0.88 9.48 9.05 Feb 186.0 184.6 180.5 184.0 193.2 192.6 168.2 179.8 190.9 174.1 169.4 171.6 131.6 149.2 167.2 159.5 172.8 1.79 10.69 9.25 Mar 189.9 188.0 183.2 183.9 197.5 197.0 170.6 183.9 195.3 177.6 171.3 175.3 132.3 151.1 169.5 160.1 176.1 2.14 12.04 9.56 Apr 192.6 190.8 185.5 192.4 200.3 199.7 172.3 185.9 198.4 180.0 172.5 178.5 133.3 153.0 172.7 180.7 177.5 1.40 12.77 9.52 May 197.4 195.9 190.2 198.0 205.0 204.4 176.8 190.3 204.8 184.4 176.3 182.7 134.2 156.4 177.7 165.3 182.9 2.50 14.35 10.38 Jun 200.5 199.3 193.1 202.4 207.6 207.0 179.5 194.3 204.8 184.4 176.3 182.7 134.2 156.4 177.7 165.3 182.9 2.50 14.35 10.38 Jun 202.8 2015. 194.3 204.4 209.9 209.3 181.1 186.4 213.8 187.3 180.0 187.0 156.6 158.2 183.0 184.1 185.7 1.12 15.53 117.3 Apr 180.8 169.9 189.3 193.1 202.4 207.6 207.0 179.5 194.3 204.8 188.4 180.0 187.0 156.6 158.2 183.0 184.1 185.7 1.12 15.53 117.3 Apr 180.8 180.9 187.0 180.0 187.0 156.6 158.2 183.0 184.1 185.7 1.12 15.53 117.3 Apr 180.8 180.9 180.0 187.0 156.6 158.2 183.0 184.1 185.7 1.12 15.53 117.3 Apr 180.8 180.9 180.0 187.0 156.6 158.2 183.0 184.1 185.7 1.12 15.53 117.3 Apr 180.8 180.9 180.0 187.0 156.6 158.2 183.0 184.1 185.7 15.3 Apr 180.0 187.0 156.6 158.2 183.0 184.1 185.7 15.3 Apr 180.0 187.0 156.6 158.2 183.0 184.1 185.7 15.3 Apr 180.0 187.0 156.6 158.2 183.0 184.1 185.7 15.3 Apr 180.0 187.0 156.6 158.2 183.0 184.1 185.7 15.3 Apr 180.0 187.0 156.6 158.2 183.0 184.1 185.7 15.3 Apr 180.0 187.0 156.6 158.2 183.0 184.1 185.7 15.3 Apr 180.0 187.0 156.0 158.2 183.0 184.1 185.7 15.3 Apr 180.0 187.0 156.0 158.2 183.0 184.1 185.7 15.3 Apr 180.0 180.0 180.0 180.0 180.0 180.0 180.0 180.0 180.0 180.0 180.0 180.0 180.0 180.0 180.0 180.0 180.0	Nov 179.4 177.4 175.0 175.1 186.5 186.1 162.9 173.4 182.2 170.1 164.8 165.8 129.3 145.6 159.6 155.0 167.9 0.66 9.26 8.8 Dec 181.1 178.7 176.3 177.0 188.6 188.1 164.4 175.5 183.2 171.1 166.0 167.5 130.0 146.9 160.4 166.4 169.9 0.95 9.41 8.9 2016 181.1 178.7 176.3 177.0 188.6 188.1 164.4 177.2 184.4 177.0 167.4 167.4 168.0 187.5 180.0 146.9 160.4 166.4 169.9 0.95 9.41 8.9 2016 181.1 178.7 176.9 190.3 188.8 166.1 177.2 184.4 177.0 167.4 167.4 181.6 149.2 167.2 159.5 172.8 1.79 10.69 9.2 186.0 183.2 188.9 197.5 197.0 170.6 183.9 195.3 177.6 171.5 175.3 132.3 151.1 169.5 160.1 176.1 2.14 12.04 9.5 149.2 149.2 149.2 149.3 185.9 192.1 170.4 183.9 195.3 177.6 171.5 172.3 153.3 153.0 172.7 160.7 177.5 17.4 12.04 9.5 149.2 149.2 149.3 189.7 172.3 185.9 188.4 180.7 172.5 172.8 133.3 153.0 172.7 165.3 182.9 2.50 14.35 10.3 149.1 149.2 149.2 149.3 149.3 149.4 176.3 182.7 134.2 156.4 177.7 156.3 182.9 2.50 14.35 10.3 149.1 1
Feb 186.0 184.6 180.5 184.0 193.2 192.6 168.2 179.8 190.9 174.1 169.4 171.6 131.6 149.2 167.2 159.5 172.8 1.79 10.69 9.25 Mar 189.9 188.0 183.2 188.9 197.5 197.0 170.6 183.9 195.3 177.6 171.3 175.3 132.3 151.1 169.5 160.1 176.1 2.14 12.04 9.56 Apr 192.6 190.8 185.5 192.4 200.3 199.7 172.3 185.9 198.4 180.0 172.5 178.5 133.3 153.0 172.7 160.7 177.5 1.40 12.77 9.92 May 197.4 195.9 190.2 198.0 205.0 204.4 176.8 190.3 204.8 184.4 176.3 182.7 134.2 166.4 177.7 165.3 182.9 2.50 14.35 10.38 Jun 200.5 199.3 193.1 202.4 207.6 207.0 179.5 194.3 210.3 186.6 178.6 185.4 135.1 157.3 180.8 166.9 184.7 1.58 15.09 10.90 Jul 202.8 201.5 194.3 204.4 209.9 209.3 181.1 196.4 213.8 187.3 180.0 187.0 135.6 168.2 183.0 188.1 185.7 1.12 15.53 11.43 Aug 205.0 203.2 195.8 206.2 212.7 212.0 182.4 198.4 215.6 188.2 180.8 188.4 136.0 159.0 185.6 168.4 186.5 1.09 16.10 12.00 Oct 208.4 206.5 198.8 209.9 216.2 215.5 185.1 202.7 219.2 190.6 182.7 190.8 136.8 160.8 192.4 169.2 185.5 0.84 16.95 13.25 Nov 210.1 207.8 200.1 211.6 218.0 217.3 186.2 204.9 220.5 191.9 183.6 192.0 137.0 161.7 194.4 169.2 185.5 0.84 16.95 13.25 Dec 212.2 208.7 200.9 213.7 223.8 221.8 184.4 206.9 221.7 193.4 184.6 193.6 137.2 162.6 196.4 170.8 190.9 1.04 17.20 14.54 2017 Jan 214.4 210.0 202.0 215.7 223.8 222.8 188.4 206.5 225.7 195.8 186.7 196.3 137.4 163.5 197.9 171.7 192.1 1.00 17.34 15.18 Feb 217.5 212.1 203.9 218.5 228.0 227.2 189.3 210.5 225.7 195.8 186.7 196.4 137.5 166.2 201.8 173.5 194.4 1.69 16.47 16.05 Apr 224.7 217.1 208.7 223.3 237.4 236.5 192.7 216.6 230.6 200.3 190.3 200.4 130.0 180.3 193.3 173.0 211.3 194.4 201.0 202.0 215.7 223.6 222.8 188.5 201.5 225.7 195.8 186.7 196.8 185.7 196.8 173.5 194.4 1.69 16.47 16.05 Apr 224.7 217.1 208.7 223.3 237.4 236.5 192.7 216.6 230.6 200.3 190.3 200.4 130.0 180.3 190.3 200.4 178.4 16.9 16.6 16.0 16.5	Feb 186.0 184.6 180.5 184.0 193.2 192.6 168.2 179.8 190.9 174.1 169.4 171.6 131.6 149.2 167.2 159.5 172.8 1.79 10.69 9.25 Mar 189.9 188.0 183.2 188.9 197.5 197.0 170.6 183.9 195.3 177.6 171.3 175.3 132.3 151.1 169.5 160.1 176.1 2.14 12.04 9.56 Apr 192.6 190.8 185.5 192.4 200.3 199.7 172.3 185.9 198.4 180.0 172.5 178.5 133.3 153.0 172.7 160.7 177.5 1.40 12.77 9.92 May 197.4 195.9 190.2 198.0 205.0 204.4 176.8 190.3 204.8 184.4 176.3 182.7 134.2 165.4 177.7 165.3 182.9 2.50 14.35 10.38 Jun 200.5 199.3 193.1 202.4 207.6 207.0 179.5 194.3 210.3 186.6 178.6 185.4 135.1 157.3 180.8 166.9 184.7 1.58 15.09 10.90 Jul 202.8 201.5 194.3 204.4 209.9 209.3 181.1 196.4 213.8 187.3 180.0 187.0 135.6 155.2 183.0 168.1 185.7 11.2 15.53 17.43 Aug 205.0 202.2 195.8 206.2 212.7 212.0 182.4 198.4 215.6 188.2 180.0 187.0 135.6 155.2 183.0 168.1 185.7 11.2 15.53 17.43 Cot 208.4 206.5 198.8 209.9 216.2 215.5 185.1 207.7 219.2 190.6 182.7 190.8 136.8 160.8 192.4 169.2 185.5 0.44 169.5 182.2 183.0 0.44 169.6 189.4 0.79 17.0 13.90 Dec 212.2 208.7 200.9 213.7 220.8 220.1 187.4 206.9 221.7 193.4 184.6 193.6 137.0 161.7 194.4 169.6 189.4 0.79 17.0 13.90 Dec 212.2 208.7 209.9 213.7 220.8 220.1 187.4 206.9 221.7 193.4 184.6 193.6 137.2 162.6 196.4 170.8 190.9 1.04 17.20 14.54 Feb 217.5 212.1 203.9 213.7 220.8 220.1 187.4 206.9 221.7 193.4 184.6 193.6 137.5 166.7 194.4 169.6 189.4 0.79 17.10 13.90 Dec 212.2 214.6 206.2 221.4 232.8 223.9 190.9 213.4 228.6 198.0 186.5 198.4 137.5 164.2 199.8 172.2 192.4 1.47 16.98 15.70 Mar 224.7 217.1 208.7 223.3 237.4 236.5 192.7 216.6 230.6 200.3 190.3 200.4 138.0 168.3 204.0 174.7 196.8 1.59 166.9 16.37 May 229.0 219.7 211.1 226.2 243.3 242.4 194.5 220.1 232.9 202.6 193.0 183.5 170.3 206.2 176.6 190.0 17.2 15.5 16.5 10.0 17.3 18.6 18.5 190.9 17.2 200.9 180.3 2	Feb 186.0 184.6 180.5 184.0 193.2 192.6 168.2 179.8 190.9 174.1 169.4 171.6 131.6 149.2 167.2 159.5 172.8 1.7.9 10.69 9.2 Mar 189.9 188.0 183.2 188.9 197.5 197.0 170.6 183.9 195.3 177.6 171.3 175.3 132.3 151.1 169.5 160.1 176.1 2.14 12.04 9.5 189.0 190.8 185.5 192.4 200.3 199.7 172.3 185.9 198.4 180.0 172.5 178.5 133.3 153.0 172.7 160.7 177.5 1.40 12.77 9.9 18.0 197.4 195.9 190.2 198.0 205.0 204.4 176.8 190.3 204.8 184.4 176.3 182.7 134.2 156.4 177.7 165.3 182.9 2.50 14.35 10.3 Jun 200.5 199.3 193.1 202.4 207.6 207.0 179.5 194.3 210.3 186.6 178.6 185.4 135.1 157.3 180.8 186.9 184.7 1.58 15.09 10.3 Jul 202.8 201.5 194.3 204.4 209.9 209.3 181.1 196.4 213.8 187.3 180.0 187.0 135.6 158.2 183.0 168.1 185.7 1.12 15.53 17.4 189.2 205.0 203.2 195.8 206.2 212.7 212.0 182.4 198.4 215.6 188.2 180.8 188.4 136.0 159.0 185.6 188.4 186.5 1.09 16.10 72.4 189.4 189.4 181.6 189.6 136.4 159.9 189.0 168.8 187.4 0.83 16.43 12.4 189.4 189.4 181.6 189.6 136.4 159.9 189.0 168.8 187.4 0.83 16.43 12.4 189.4 189.4 189.4 189.6 192.0 137.0 161.7 194.4 169.6 189.4 16.95 13.4 16.9 189.4 189.4 189.4 189.6 192.0 137.0 161.7 194.4 169.6 189.4 16.95 13.4 16.9 189.4 189.4 189.4 189.6 189.6 189.4 189.4 189.4 189.6 189.6 189.4 189.9 199.9 17.0 17.0 17.0 17.0 18.5 189.4 189.4 189.4 189.5 199.5 146.2 189.5 18
May 197.4 195.9 190.2 198.0 205.0 204.4 176.8 190.3 204.8 184.4 176.3 182.7 134.2 156.4 177.7 165.3 182.9 2.50 14.35 10.38 Jun 200.5 199.3 193.1 202.4 207.6 207.0 179.5 194.3 210.3 186.6 178.6 185.4 135.1 157.3 180.8 166.9 184.7 1.58 15.09 10.90 Jul 202.8 201.5 194.3 204.4 209.9 209.3 181.1 196.4 213.8 187.3 180.0 187.0 135.6 158.2 183.0 168.1 185.7 1.12 15.53 11.43 Aug 205.0 203.2 195.8 206.2 212.7 212.0 182.4 198.4 215.6 188.2 180.8 188.4 136.0 159.0 185.6 168.4 185.7 1.12 15.53 11.43 Sep 206.7 205.0 197.1 208.1 214.4 213.7 183.8 200.5 217.4 189.4 181.6 189.6 136.4 159.9 189.0 168.8 187.4 0.83 16.43 12.60 Oct 208.4 206.5 198.8 209.9 216.2 215.5 185.1 202.7 219.2 190.6 182.7 190.8 136.8 160.8 192.4 169.2 188.5 0.84 16.95 13.25 Nov 210.1 207.8 200.1 211.6 218.0 217.3 186.2 204.9 220.5 191.9 183.6 192.0 137.0 161.7 194.4 169.6 189.4 0.79 17.10 13.90 Dec 212.2 208.7 200.9 213.7 220.8 220.1 187.4 206.9 221.7 193.4 184.6 193.6 137.2 162.6 196.4 170.8 190.9 1.04 17.20 14.54 Z017 Jan 214.4 210.0 202.0 215.7 223.6 222.8 188.4 208.7 223.0 194.8 185.7 195.3 137.4 165.5 197.9 171.7 192.1 1.00 173.4 15.18 Feb 217.5 212.1 203.9 218.5 228.0 227.2 189.3 210.5 225.7 195.8 186.7 196.4 137.5 166.2 196.4 170.8 190.9 1.04 17.20 14.54 Apr 224.7 217.1 208.7 223.3 237.4 236.5 192.7 216.6 230.6 200.3 190.3 200.4 138.0 168.3 204.0 174.7 196.8 1.59 16.69 16.37 May 29.0 219.7 211.1 226.2 243.3 242.4 194.5 220.1 232.9 202.6 192.2 202.8 138.5 170.3 206.2 176.6 199.0 1.92 16.02 16.50 June 232.6 222.4 213.9 229.7 248.0 247.1 195.9 223.5 234.8 205.2 194.4 205.1 138.8 171.3 208.4 178.4 204.5 0.95 15.91 16.58 Sept 239.4 228.2 220.2 237.5 256.4 255.4 199.5 230.9 238.1 211.8 199.9 209.7 139.5 173.8 212.4 182.4 205.9 0.74 15.81 16.52	May 197.4 195.9 190.2 198.0 205.0 204.4 176.8 190.3 204.8 184.4 176.3 182.7 134.2 156.4 177.7 165.3 182.9 2.50 14.35 10.38 Jun 200.5 199.3 199.1 202.4 207.6 207.0 179.5 194.3 210.3 186.6 178.6 185.4 135.1 157.3 180.8 186.9 184.7 1.58 15.09 10.90 Jul 202.8 201.5 194.3 204.4 209.9 209.3 181.1 196.4 213.8 187.3 180.0 187.0 135.6 158.2 183.0 186.1 185.7 1.12 155.3 11.43 Aug 205.0 203.2 195.8 204.2 212.7 212.0 182.4 198.4 215.6 188.2 180.8 188.4 136.0 159.0 185.6 168.4 185.5 1.09 16.10 12.00 Sep 206.7 205.0 197.1 208.1 214.4 213.7 183.8 200.5 217.4 189.4 181.6 189.6 136.4 159.9 185.0 168.8 187.4 0.83 16.43 12.60 Oct 208.4 206.5 198.8 209.9 216.2 215.5 185.1 202.7 219.2 190.6 182.7 190.8 136.8 160.8 192.4 169.2 188.5 0.84 16.95 13.25 Nov 210.1 207.8 200.1 211.6 218.0 217.3 186.2 204.9 220.5 191.9 183.6 192.0 137.0 161.7 194.4 169.6 189.4 0.79 17.10 13.90 Dec 212.2 208.7 200.9 213.7 220.8 220.1 187.4 208.9 221.7 193.4 184.6 193.8 137.2 162.6 196.4 170.8 190.9 1.04 17.20 14.54 End 212.2 214.6 206.2 221.4 232.8 231.9 190.9 213.4 228.6 198.0 188.0 188.5 198.4 137.5 164.2 199.8 172.2 192.4 1.47 16.98 15.70 May 229.0 219.7 211.1 226.2 243.3 242.4 194.5 220.1 232.9 202.6 194.4 205.1 138.8 171.3 208.4 174.7 196.8 1.50 May 236.6 222.4 213.9 229.7 248.0 247.1 195.9 233.5 234.8 205.2 194.4 205.1 138.8 171.3 208.4 174.7 196.8 16.60 Augu 237.6 226.6 218.6 234.6 254.3 253.4 198.5 228.7 237.0 209.8 198.8 208.3 139.3 173.0 211.3 181.7 204.5 0.95 15.91 16.55 Sept 239.4 228.6 218.6 234.6 254.3 253.4 198.5 228.7 237.0 209.8 198.8 208.3 139.3 173.0 211.3 181.7 204.5 0.95 15.91 16.55 Sept 239.4 228.6 218.6 234.6 254.3 253.4 198.5 228.7 237.0 209.8 198.8 208.3 139.3 173.0 211.3 181.7 204.5 0.95 15.91 16.55 Sept 239.4 228.6 218.6 234.6 254.3 253.4 198.5 228.7 237.0 209.8 198.8 208.3 139.3 173.0 211.3 181.7 204.5 0.95 15.91 16.55 Sept 239.4 228.6 218.6 234.6 254.3 253.4 198.5 220.1 235.9 207.6 197.0 206.7 139.0 172.3 209.9 180.3 202.9 1.8 16.52 Sept 239.4 228.6 218.6 234.6 254.3 253.4 198.5 228.7 237.0 209.8	May 197.4 195.9 190.2 198.0 205.0 204.4 176.8 190.3 204.8 184.4 176.3 182.7 134.2 156.4 177.7 165.3 182.9 2.50 14.35 10.3 Jun 200.5 199.3 193.1 202.4 207.6 207.0 179.5 194.3 210.3 186.6 178.6 185.4 135.1 157.3 180.8 166.9 184.7 1.58 15.9 10.3 Jul 202.8 201.5 194.3 204.4 209.9 209.3 181.1 196.4 213.8 187.3 180.0 187.0 135.6 158.2 183.0 168.1 185.7 1.12 15.53 11.4 Aug 205.0 203.2 195.8 206.2 212.7 212.0 182.4 198.4 215.6 188.2 180.8 188.4 136.0 159.0 185.6 168.4 185.5 1.09 16.10 12.2 Sep 206.7 205.0 197.1 208.1 214.4 213.7 183.8 200.5 217.4 189.4 181.6 183.6 185.8 186.4 159.9 189.0 168.8 187.4 0.83 16.43 12.4 Oct 208.4 206.5 198.8 209.9 216.2 215.5 185.1 202.7 219.2 190.6 182.7 190.8 136.8 160.8 192.4 169.2 188.5 0.84 16.95 13.3 Nov 210.1 207.8 200.1 211.6 218.0 217.3 186.2 204.9 220.5 191.9 183.6 192.0 137.0 161.7 194.4 169.6 188.4 0.79 17.7 103.5 Dec 212.2 208.7 200.9 213.7 223.6 222.8 188.4 208.7 223.0 194.8 185.7 195.3 137.4 163.5 197.9 171.7 192.1 1.00 17.34 15.5 Mar 221.2 214.6 206.2 214.4 232.8 231.9 190.9 213.4 228.6 198.0 188.5 198.4 137.8 166.2 201.8 173.5 194.4 16.9 16.4 170.8 199.9 19.2 16.2 214.5 June 232.6 222.4 213.9 229.7 248.0 247.1 195.9 235.5 234.8 205.2 194.4 205.1 138.8 171.3 208.4 178.4 201.2 1.57 16.01 16.5 July 236.4 224.6 216.3 231.7 251.6 250.7 197.3 226.1 232.9 202.6 192.2 202.8 138.5 170.3 204.9 172.3 209.9 180.3 202.9 1.18 16.0 16.9 16.5 July 236.4 224.6 216.3 231.7 251.6 250.7 197.3 226.1 235.9 207.6 197.0 206.7 139.0 172.3 209.9 180.3 202.9 1.18 16.0 16.5 16.5 16.5 16.5 16.5 16.5 16.5 16.5
Aug 205.0 203.2 195.8 206.2 212.7 212.0 182.4 198.4 215.6 188.2 180.8 188.4 136.0 159.0 185.6 168.4 186.5 1.09 16.10 12.00 sep 206.7 205.0 197.1 208.1 214.4 213.7 183.8 200.5 217.4 189.4 181.6 189.6 136.4 159.9 189.0 168.8 187.4 0.83 16.43 12.60 Oct 208.4 206.5 198.8 209.9 216.2 215.5 185.1 202.7 219.2 190.6 182.7 190.8 136.8 160.8 192.4 169.2 188.5 0.84 16.95 13.25 Nov 210.1 207.8 200.1 211.6 218.0 217.3 186.2 204.9 220.5 191.9 183.6 192.0 137.0 161.7 194.4 169.6 189.4 0.79 17.10 13.90 Dec 212.2 208.7 200.9 213.7 220.8 220.1 187.4 206.9 221.7 193.4 184.6 193.6 137.2 162.6 196.4 170.8 190.9 1.04 17.20 14.54 200.9 214.4 210.0 202.0 215.7 223.6 222.8 188.4 208.7 223.0 194.8 185.7 195.3 137.4 163.5 197.9 17.7 192.1 1.00 17.34 15.18 Feb 217.5 212.1 203.9 218.5 228.0 227.2 189.3 210.5 225.7 195.8 186.7 196.4 137.5 164.2 198.8 172.2 192.4 1.47 16.98 15.70 Mar 221.2 214.6 206.2 221.4 232.8 231.9 190.9 213.4 228.6 198.0 188.5 198.4 137.8 166.2 201.8 173.5 194.4 1.69 16.47 16.05 Apr 224.7 217.1 208.7 223.3 237.4 236.5 192.7 216.6 230.6 200.3 190.3 200.4 138.0 168.3 204.0 174.7 196.8 1.59 16.69 16.37 May 229.0 219.7 211.1 226.2 243.3 242.4 194.5 220.1 232.9 202.6 192.2 202.8 138.5 170.3 206.2 176.6 199.0 1.92 16.02 16.50 June 232.6 222.4 213.9 229.7 248.0 247.1 195.9 223.5 234.8 205.2 194.4 205.1 138.8 171.3 208.4 178.4 201.2 1.57 16.01 16.56 July 235.4 224.6 216.3 231.7 251.6 250.7 197.3 226.1 235.9 207.6 197.0 206.7 139.0 172.3 209.9 180.3 202.9 18.18 16.08 16.60 16.58 Sept 239.4 228.2 220.2 237.5 256.4 255.4 199.5 230.9 238.1 211.8 199.9 209.7 139.5 173.8 212.4 182.4 205.9 0.74 15.81 16.52	Aug 205.0 203.2 195.8 206.2 212.7 212.0 182.4 198.4 215.6 188.2 180.8 188.4 136.0 159.0 185.6 168.4 186.5 1.09 16.10 12.00 Sep 206.7 205.0 197.1 208.1 214.4 213.7 183.8 200.5 217.4 189.4 181.6 189.6 136.4 159.9 189.0 168.8 187.4 0.83 16.43 12.60 Oct 208.4 206.5 198.8 209.9 216.2 215.5 185.1 202.7 219.2 190.6 182.7 190.8 136.8 160.8 192.4 169.2 188.5 0.84 16.95 13.25 Nov 210.1 207.8 200.1 211.6 218.0 217.3 186.2 204.9 220.5 191.9 183.6 192.0 137.0 161.7 194.4 169.6 189.4 0.79 17.10 13.90 Dec 212.2 208.7 200.9 213.7 220.8 220.1 187.4 206.9 221.7 193.4 184.6 193.6 137.2 162.6 196.4 170.8 190.9 1.04 17.20 14.54 18.6 127.5 121.1 203.9 218.5 228.0 227.2 189.3 210.5 225.7 195.8 186.7 196.4 137.5 164.2 199.8 172.2 192.4 1.47 16.98 15.70 Mar 221.2 214.6 206.2 221.4 232.8 231.9 190.9 213.4 228.6 198.0 188.5 198.4 137.8 166.2 201.8 173.5 194.4 1.69 16.47 16.05 Apr 224.7 217.1 208.7 223.3 237.4 236.5 192.7 216.6 230.6 200.3 190.3 200.4 138.0 168.3 204.0 174.7 196.8 1.59 16.69 16.37 May 229.0 219.7 211.1 208.2 223.3 237.4 236.5 192.7 216.6 230.6 200.3 190.3 200.4 138.0 168.3 204.0 174.7 196.8 1.59 16.69 16.37 May 229.0 219.7 211.1 208.2 223.3 242.4 194.5 220.1 232.9 202.6 192.2 202.8 138.5 170.3 206.2 176.6 199.0 1.92 16.02 16.50 June 235.6 222.4 213.9 229.7 248.0 247.1 195.9 235.5 234.8 205.2 194.4 205.1 138.8 171.3 208.4 178.4 201.2 1.57 16.01 16.56 Apg 235.4 226.6 218.6 234.6 254.3 253.4 198.5 228.7 237.0 209.8 198.8 208.7 139.0 172.3 209.9 180.3 202.9 1.18 16.08 16.60 Aug 237.6 226.6 218.6 234.6 254.3 253.4 198.5 228.7 237.0 209.8 198.8 208.7 139.5 173.8 212.4 182.4 205.9 0.74 15.81 16.52	Aug 205.0 203.2 195.8 206.2 212.7 212.0 182.4 198.4 215.6 188.2 180.8 188.4 136.0 159.0 185.6 168.4 186.5 1.09 16.10 12.0 12.0 12.0 12.0 12.0 12.0 12.0 1
Nov 210.1 207.8 200.1 211.6 218.0 217.3 186.2 204.9 220.5 191.9 183.6 192.0 137.0 161.7 194.4 169.6 189.4 0.79 17.10 13.90 Dec 212.2 208.7 200.9 213.7 220.8 220.1 187.4 206.9 221.7 193.4 184.6 193.6 137.2 162.6 196.4 170.8 190.9 1.04 17.20 14.54 2017 Jan 214.4 210.0 202.0 215.7 223.6 222.8 188.4 208.7 223.0 194.8 185.7 195.3 137.4 163.5 197.9 171.7 192.1 1.00 17.34 15.18 Feb 217.5 212.1 203.9 218.5 228.0 227.2 189.3 210.5 225.7 195.8 186.7 196.4 137.5 164.2 199.8 172.2 192.4 1.47 16.98 15.70 Mar 221.2 214.6 206.2 221.4 232.8 231.9 190.9 213.4 228.6 198.0 188.5 198.4 137.8 166.2 201.8 173.5 194.4 1.69 16.47 16.05 Apr 224.7 217.1 208.7 223.3 237.4 236.5 192.7 216.6 230.6 200.3 190.3 200.4 138.0 168.3 204.0 174.7 196.8 1.59 16.69 16.37 May 229.0 219.7 211.1 226.2 243.3 242.4 194.5 220.1 232.9 202.6 192.2 202.8 138.5 170.3 206.2 176.6 199.0 1.92 16.02 16.50 June 232.6 222.4 213.9 229.7 248.0 247.1 195.9 223.5 234.8 205.2 194.4 205.1 138.8 171.3 208.4 178.4 201.2 1.57 16.01 16.56 July 235.4 224.6 216.3 231.7 251.6 250.7 197.3 226.1 235.9 207.6 197.0 206.7 139.0 172.3 209.9 180.3 202.9 1.18 16.08 16.60 Augt 237.6 226.6 218.6 234.6 254.3 253.4 198.5 228.7 237.0 209.8 198.8 208.3 139.3 173.0 211.3 181.7 204.5 0.95 15.91 16.58 Sept 239.4 228.2 220.2 237.5 256.4 255.4 199.5 230.9 238.1 211.8 199.9 209.7 139.5 173.8 212.4 182.4 205.9 0.74 15.81 16.52	Nov 210.1 207.8 200.1 211.6 218.0 217.3 186.2 204.9 220.5 191.9 183.6 192.0 137.0 161.7 194.4 169.6 189.4 0.79 17.10 13.90 Dec 212.2 208.7 200.9 213.7 220.8 220.1 187.4 206.9 221.7 193.4 184.6 193.6 137.2 162.6 196.4 170.8 190.9 1.04 17.20 14.54 2017 Jan 214.4 210.0 202.0 215.7 223.6 222.8 188.4 208.7 223.0 194.8 185.7 195.3 137.4 163.5 197.9 171.7 192.1 1.00 17.34 15.18 Feb 217.5 212.1 203.9 218.5 228.0 227.2 189.3 210.5 225.7 195.8 186.7 196.4 137.5 164.2 199.8 172.2 192.4 1.47 16.98 15.70 Mar 221.2 214.6 206.2 221.4 232.8 231.9 190.9 213.4 228.6 198.0 188.5 198.4 137.8 166.2 201.8 173.5 194.4 1.69 16.47 16.05 Apr 224.7 217.1 208.7 223.3 237.4 236.5 192.7 216.6 230.6 200.3 190.3 200.4 138.0 168.3 204.0 174.7 196.8 1.59 16.69 16.37 May 229.0 219.7 211.1 226.2 243.3 242.4 194.5 220.1 232.9 202.6 192.2 202.8 138.5 170.3 206.2 176.6 199.0 1.92 16.02 16.50 June 232.6 222.4 213.9 229.7 248.0 247.1 195.9 223.5 234.8 205.2 194.4 205.1 138.8 171.3 208.4 178.4 201.2 1.57 16.01 16.56 July 236.4 224.6 216.3 231.7 251.6 250.7 197.3 226.1 235.9 207.6 197.0 206.7 139.0 172.3 209.9 180.3 202.9 1.18 16.08 16.60 Augu 237.6 226.6 218.6 234.6 254.3 253.4 198.5 228.7 237.0 209.8 198.8 208.3 139.3 173.0 211.3 181.7 204.5 0.95 15.91 16.58 Sept 239.4 228.2 220.2 237.5 256.4 255.4 199.5 230.9 238.1 211.8 199.9 209.7 139.5 173.8 212.4 182.4 205.9 0.74 15.81 16.52	Nov 210.1 207.8 200.1 211.6 218.0 217.3 186.2 204.9 220.5 191.9 183.6 192.0 137.0 161.7 194.4 169.6 189.4 0.79 17.10 13.3 18.0 192.0 212.2 208.7 200.9 213.7 220.8 220.1 187.4 206.9 221.7 193.4 184.6 193.6 137.2 162.6 196.4 170.8 190.9 1.04 17.20 14.8 190.9 1.04 17.20 14.9 17.10 17.3 192.1 1.00 17.3 192.1 1.00 17.3 192.1 1.00 17.3 192.1 192.1 1.00 17.3 192.1
Feb 217.5 212.1 203.9 218.5 228.0 227.2 189.3 210.5 225.7 195.8 186.7 196.4 137.5 164.2 199.8 172.2 192.4 1.47 16.98 15.70 Mar 221.2 214.6 206.2 221.4 232.8 231.9 190.9 213.4 228.6 198.0 188.5 198.4 137.8 166.2 201.8 173.5 194.4 1.69 16.47 16.05 Apr 224.7 217.1 208.7 223.3 237.4 236.5 192.7 216.6 230.6 200.3 190.3 200.4 138.0 168.3 204.0 174.7 196.8 1.59 16.69 16.37 May 229.0 219.7 211.1 226.2 243.3 242.4 194.5 220.1 232.9 202.6 192.2 202.8 138.5 170.3 206.2 176.6 199.0 1.92 16.02 16.50 June 232.6 222.4 213.9 229.7 248.0 247.1 195.9 223.5 234.8 205.2 194.4 205.1 138.8 171.3 208.4 178.4 201.2 1.57 16.01 16.56 July 235.4 224.6 216.3 231.7 251.6 250.7 197.3 226.1 235.9 207.6 197.0 206.7 139.0 172.3 209.9 180.3 202.9 1.18 16.08 16.60 Augt 237.6 226.6 218.6 234.6 254.3 253.4 198.5 228.7 237.0 209.8 198.8 208.3 139.3 173.0 211.3 181.7 204.5 0.95 15.91 16.58 Sept 239.4 228.2 220.2 237.5 256.4 255.4 199.5 230.9 238.1 211.8 199.9 209.7 139.5 173.8 212.4 182.4 205.9 0.74 15.81 16.52	Feb 217.5 212.1 203.9 218.5 228.0 227.2 189.3 210.5 225.7 195.8 186.7 196.4 137.5 164.2 199.8 172.2 192.4 1.47 16.98 15.70 Mar 221.2 214.6 206.2 221.4 232.8 231.9 190.9 213.4 228.6 198.0 188.5 198.4 137.8 166.2 201.8 173.5 194.4 1.69 16.47 16.05 Apr 224.7 217.1 208.7 223.3 237.4 236.5 192.7 216.6 230.6 200.3 190.3 200.4 138.0 168.3 204.0 174.7 196.8 1.59 16.69 16.37 May 229.0 219.7 211.1 226.2 243.3 242.4 194.5 220.1 232.9 202.6 192.2 202.8 138.5 170.3 206.2 176.6 199.0 1.92 16.02 16.50 June 232.6 222.4 213.9 229.7 248.0 247.1 195.9 223.5 234.8 205.2 194.4 205.1 138.8 171.3 208.4 178.4 201.2 1.57 16.01 16.56 July 235.4 224.6 216.3 231.7 251.6 250.7 197.3 226.1 235.9 207.6 197.0 206.7 139.0 172.3 209.9 180.3 202.9 1.18 16.08 16.60 Augi 237.6 226.6 218.6 234.6 254.3 253.4 198.5 228.7 237.0 209.8 198.8 208.3 139.3 173.0 211.3 181.7 204.5 0.95 15.91 16.58 Sept 239.4 228.2 220.2 237.5 256.4 255.4 199.5 230.9 238.1 211.8 199.9 209.7 139.5 173.8 212.4 182.4 205.9 0.74 15.81 16.52	Feb 217.5 212.1 203.9 218.5 228.0 227.2 189.3 210.5 225.7 195.8 186.7 196.4 137.5 164.2 199.8 172.2 192.4 1.47 16.98 15.1 Mar 221.2 214.6 206.2 221.4 232.8 231.9 190.9 213.4 228.6 198.0 188.5 198.4 137.8 166.2 201.8 173.5 194.4 1.69 16.47 16.08 Apr 224.7 217.1 208.7 223.3 237.4 236.5 192.7 216.6 230.6 200.3 190.3 200.4 138.0 168.3 204.0 174.7 196.8 1.59 16.69 16.3 May 229.0 219.7 211.1 226.2 243.3 242.4 194.5 220.1 232.9 202.6 192.2 202.8 138.5 170.3 206.2 176.6 199.0 1.92 16.02 16.8 June 232.6 222.4 213.9 229.7 248.0 247.1 195.9 223.5 234.8 205.2 194.4 205.1 138.8 171.3 208.4 178.4 201.2 1.57 16.01 16.8 July 235.4 224.6 216.3 231.7 251.6 250.7 197.3 226.1 235.9 207.6 197.0 206.7 139.0 172.3 209.9 180.3 202.9 1.18 16.08 16.4 Aug. 237.6 226.6 218.6 234.6 254.3 253.4 198.5 228.7 237.0 209.8 198.8 208.3 139.3 173.0 211.3 181.7 204.5 0.95 15.91 16.5 Sept 239.4 228.2 220.2 237.5 256.4 255.4 199.5 230.9 238.1 211.8 199.9 209.7 139.5 173.8 212.4 182.4 205.9 0.74 15.81 16.5 16.5 16.5 16.5 16.5 16.5 16.5 16.
May 229.0 219.7 211.1 226.2 243.3 242.4 194.5 220.1 232.9 202.6 192.2 202.8 138.5 170.3 206.2 176.6 199.0 1.92 16.02 16.50 June 232.6 222.4 213.9 229.7 248.0 247.1 195.9 223.5 234.8 205.2 194.4 205.1 138.8 171.3 208.4 178.4 201.2 1.57 16.01 16.56 July 235.4 224.6 216.3 231.7 251.6 250.7 197.3 226.1 235.9 207.6 197.0 206.7 139.0 172.3 209.9 180.3 202.9 1.18 16.08 16.60 Augi 237.6 226.6 218.6 234.6 254.3 253.4 198.5 228.7 237.0 209.8 198.8 208.3 139.3 173.0 211.3 181.7 204.5 0.95 15.91 16.58 Sept 239.4 228.2 220.2 237.5 256.4 255.4 199.5 230.9 238.1 211.8 199.9 209.7 139.5 173.8 212.4 182.4 205.9 0.74 15.81 16.52	May 229.0 219.7 211.1 226.2 243.3 242.4 194.5 220.1 232.9 202.6 192.2 202.8 138.5 170.3 206.2 176.6 199.0 1.92 16.02 16.50 June 232.6 222.4 213.9 229.7 248.0 247.1 195.9 223.5 234.8 205.2 194.4 205.1 138.8 171.3 208.4 178.4 201.2 1.57 16.01 16.56 July 235.4 224.6 216.3 231.7 251.6 250.7 197.3 226.1 235.9 207.6 197.0 206.7 139.0 172.3 209.9 180.3 202.9 1.18 16.08 16.60 Augi 237.6 226.6 218.6 234.6 254.3 253.4 198.5 228.7 237.0 209.8 198.8 208.3 139.3 173.0 211.3 181.7 204.5 0.95 15.91 16.58 Sept 239.4 228.2 220.2 237.5 256.4 255.4 199.5 230.9 238.1 211.8 199.9 209.7 139.5 173.8 212.4 182.4 205.9 0.74 15.81 16.52	May 229.0 219.7 211.1 226.2 243.3 242.4 194.5 220.1 232.9 202.6 192.2 202.8 138.5 170.3 206.2 176.6 199.0 1.92 16.02 16.02 June 232.6 222.4 213.9 229.7 248.0 247.1 195.9 223.5 234.8 205.2 194.4 205.1 138.8 171.3 208.4 178.4 201.2 1.57 16.01 16.0 July 235.4 224.6 216.3 231.7 251.6 250.7 197.3 226.1 235.9 207.6 197.0 206.7 139.0 172.3 209.9 180.3 202.9 1.18 16.08 16.0 Aug. 237.6 226.6 218.6 234.6 254.3 253.4 198.5 228.7 237.0 209.8 198.8 208.3 139.3 173.0 211.3 181.7 204.5 0.95 15.91 16.0 Sept 239.4 228.2 220.2 237.5 256.4 255.4 199.5 230.9 238.1 211.8 199.9 209.7 139.5 173.8 212.4 182.4 205.9 0.74 15.81 16.0 Million-Rural All Items (%).
Augi 237.6 226.6 218.6 234.6 254.3 253.4 198.5 228.7 237.0 209.8 198.8 208.3 139.3 173.0 211.3 181.7 204.5 0.95 15.91 16.58 Sept 239.4 228.2 220.2 237.5 256.4 255.4 199.5 230.9 238.1 211.8 199.9 209.7 139.5 173.8 212.4 182.4 205.9 0.74 15.81 16.52	Aug. 237.6 226.6 218.6 234.6 254.3 253.4 198.5 228.7 237.0 209.8 198.8 208.3 139.3 173.0 211.3 181.7 204.5 0.95 15.91 16.58 Sept 239.4 228.2 220.2 237.5 256.4 255.4 199.5 230.9 238.1 211.8 199.9 209.7 139.5 173.8 212.4 182.4 205.9 0.74 15.81 16.52	Aug. 237.6 226.6 218.6 234.6 254.3 253.4 198.5 228.7 237.0 209.8 198.8 208.3 139.3 173.0 211.3 181.7 204.5 0.95 15.91 16.9 Sept 239.4 228.2 220.2 237.5 256.4 255.4 199.5 230.9 238.1 211.8 199.9 209.7 139.5 173.8 212.4 182.4 205.9 0.74 15.81 16.9 5. Inflation-Rural All Items (%).
	5. Inflation - Rural All Items (%)	5. Inflation - Rural All Items (%).
	16	16

	(Base Per	ioa: Nov		97777	<u> </u>	
	Sep		Aug		Se	p-17
State	Food	All	Food	All	Food	All
6		Items	4	Items		Items
Abia	223.1	213.6	258.7	242.3	262.3	245.0
Abuja	210.5	211.8	245.6	236.2	245.8	237.1
Adamawa	207.8	201.3	246.7	229.5	250.1	232.7
Akwa Ibom	219.7	209.1	259.3	238.6	259.0	239.4
Anambra	216.6	211.5	253.9	240.7	255.3	242.0
Bauchi	211.5	209.0	240.7	253.8	242.0	255.1
Bayelsa	223.8	216.3	264.0	246.1	263.6	246.5
Benue	225.7	212.9	258.9	240.2	257.2	240.2
Borno	217.9	207.1	252.4	235.5	253.5	236.9
Cross River	214.7	205.7	253.4	231.5	260.0	236.5
Delta	210.2	207.6	256.1	235.0	257.6	235.7
Ebonyi	201.4	199.3	252.5	239.2	253.3	239.8
Edo	208.7	219.1	249.8	246.2	251.2	247.8
Ekiti	203.9	195.0	246.6	223.1	247.7	223.9
Enugu	208.7	198.7	250.3	227.6	256.8	230.5
Gombe	206.6	202.0	247.0	235.9	249.1	237.2
lmo	209.8	196.5	249.4	223.0	252.6	224.8
Jigawa	207.8	203.7	249.9	237.9	249.9	237.8
Kaduna	209.2	207.0	252.7	242.1	253.9	243.9
Kano	205.7	205.0	257.5	243.6	258.0	244.4
Katsina	209.8	192.6	254.4	223.7	254.6	225.3
Kebbi	203.5	204.2	246.1	240.5	250.5	244.3
Kogi	238.5	232.9	255.7	248.5	262.9	252.7
Kwara	210.2	273.8	257.3	307.6	255.1	308.5
Lagos	216.8	218.8	252.9	247.5	256.7	250.5
Nassarawa	201.8	203.0	252.3	242.0	256.3	244.8
Niger	207.4	211.4	247.6	242.2	248.9	243.1
Ogun	219.1	222.9	254.8	256.4	261.8	260.6
Ondo	217.2	211.7	252.1	241.5	256.8	244.8
Osun	208.7	210.0	253.2	241.6	257.4	244.1
Oyo	224.5	221.2	258.3	250.9	260.2	253.2
Plateau	211.5	209.4	254.1	244.9	257.2	247.3
Rivers	211.5	200.4	253.3	234.7	257.0	237.2
Sokoto	204.9	202.9	249.1	237.8	251.3	240.6
Taraba	205.4	198.0	251.1	231.4	254.9	234.1
Yobe	210.1	206.6	251.3	239.3	253.0	241.3
Zamfara	207.5	202.9	251.0	237.6	252.0	239.0

Acknowledgements/Contacts

Acknowledgements
We acknowledge our technical partners, Proshare in the design, concept and production of this publication.

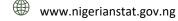


Contact Us

@nigerianstat

District, FCT, Abuja Nigeria.







Office Addressfeedback@nigerianstat.gov.ng 803 5388 386 Plot

762,IndependenceAvenue,Central Business