

Federation Account Allocation Committee (FAAC)

(APRIL 2018 Disbursement)

Report Date: May 2018

Data Source: National Bureau of Statistics / Office of The Accountant General of The Federation

Contents

Executive Summary	
Federation Account Allocation Committee (FAAC) April 2018 Disbursement	
Summary of Gross Revenue Allocation by FAAC for the Month of March, 2018 Shared in April, 2018	
Distribution of Revenue Allocation to FGN by FAAC for the Month of March, 2018 Shared in April, 2018	
Distribution of Revenue Allocation to State and Local Govern FAAC for the month of March, 2018 Shared in April, 2018	nments by
Abia	
Adamawa	
Akwa-ibom	
Anambra	
Bauchi	
Bayelsa	
Borno	
Cross River	
Delta	
Ebonyi	
Edo	
Ekiti	
Enugu	
Gombe ·····	
lmo	
ligawa	
Kaduna	
Katsina Kebbi	
Kogi	
ري. (wara	
agos	
Jasarawa	
liger	
Dgun	
Dndo	
Dsun	
Оуо	
lateau · · · · · · · · · · · · · · · · · · ·	
ivers	
okoto	
Faraba	
Yobe	
Zamfara	
opendix	
lathadalam.	
lethodology	
cknowledgements and Contacts	

Executive Summary

The Federation Account Allocation Committee (FAAC) disbursed the sum of N638.09bn to the three tiers of government in April 2018 from the revenue generated in March 2018.

The amount disbursed comprised of N480.59bn from the Statutory Account, N62.53bn from FOREX Equalisation, N11.27bn from NNPC and N83.70bn from Valued Added Tax (VAT).

Federal Government received a total of N268.27bn from the N638.09bn shared. States received a total of N170.13bn and Local Governments received N128.32bn. The sum of N55.98bn was shared among the oil producing states as 13% derivation fund.

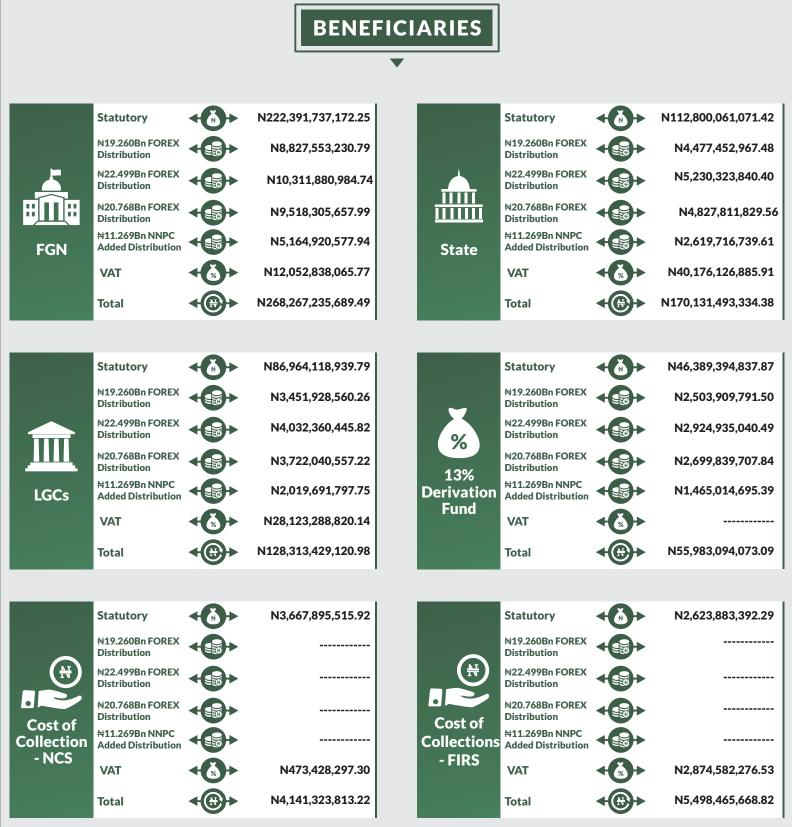
Revenue generating agencies such as Nigeria Customs Service (NCS), Federal Inland Revenue Service (FIRS) and Department of Petroleum Resources (DPR) received N4.14bn, N5.49bn and N3.67bn respectively as cost of revenue collections.

Further breakdown of revenue allocation distribution to the Federal Government of Nigeria (FGN) revealed that the sum of N227.98bn was disbursed to the FGN consolidated revenue account; N4.86bn shared as share of derivation and ecology; N2.43bn as stabilization fund; N8.17bn for the development of natural resources; and N5.63bn to the Federal Capital Territory (FCT) Abuja.

Summary of Gross Revenue Allocation by FAAC for the month of March 2018 Shared in April, 2018

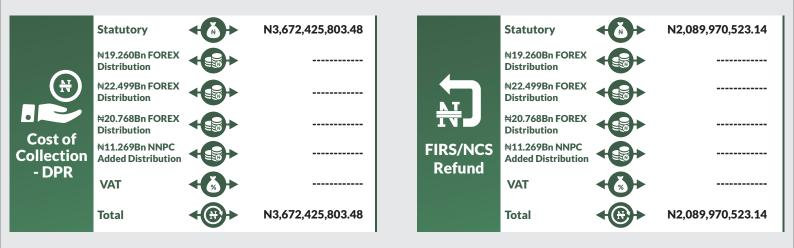


Summary of Gross Revenue Allocation by FAAC for the month of March, 2018 Shared in April, 2018



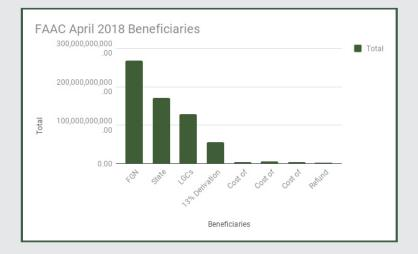
Summary of Gross Revenue Allocation by FAAC for the month of March 2018 Shared in April, 2018





TOTAL(ALL BENEFICIARIES)

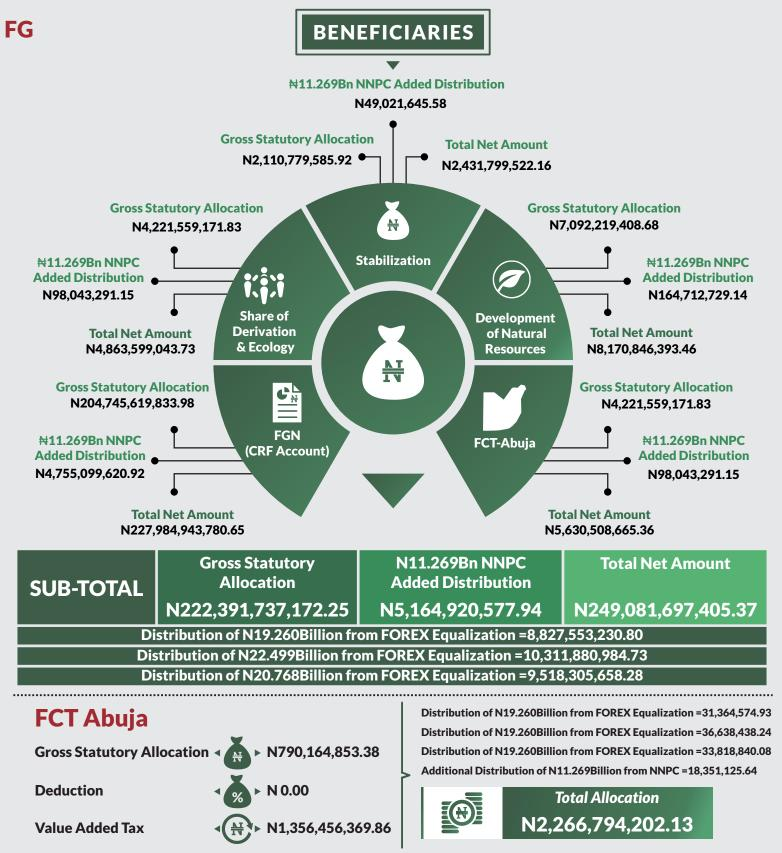
STATUTORY		N480,599,487,256.17
₩19.260BN FOREX DISTRIBUTION		N19,260,844,550.03
₩22.499BN FOREX DISTRIBUTION		N22,499,500,311.45
₩20.768BN FOREX DISTRIBUTION		N20,767,997,752.61
₩11.269BN NNPC ADDED DISTRIBUTION		N11,269,343,810.69
VAT	√ %►	N83,700,264,345.65
TOTAL		N638,097,438,026.60



Summary of Gross Revenue Allocation by FAAC for the month of March 2018 Shared in April, 2018



Distribution of Gross Revenue Allocation by FAAC for the month of March, 2018 Shared in April, 2018



Federation Account Allocation Committee (FAAC) April 2018 Disbursement



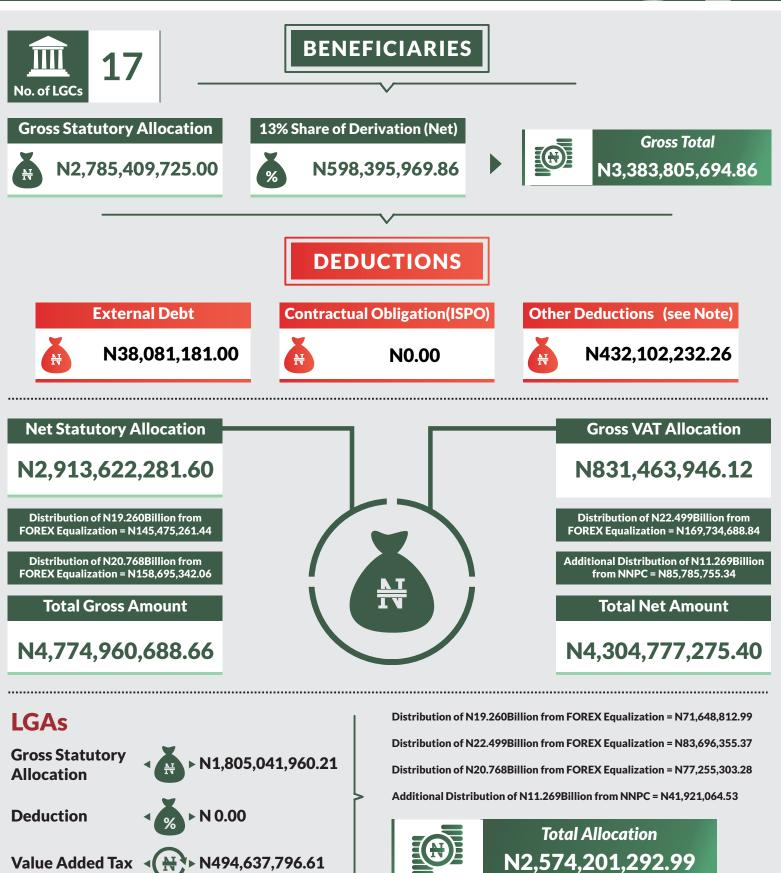




Distribution of Revenue Allocation to State and Local Governments by FAAC for the month of March, 2018 Shared in April, 2018

ABIA STATE





ABIA STATE

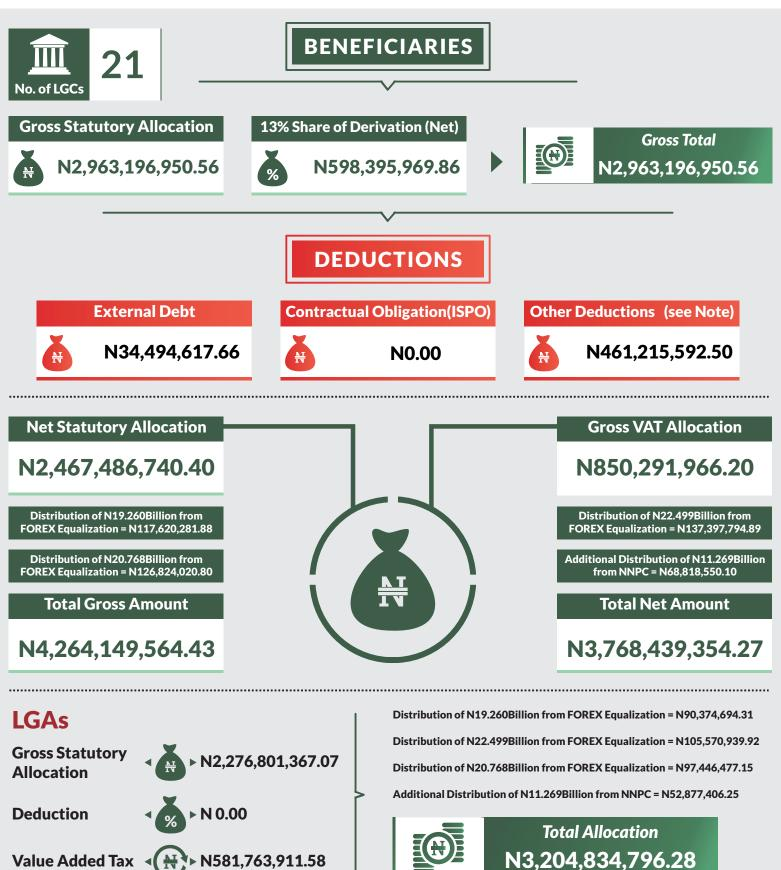


			Total Allocation
ABA NORTH	•	Ä	N132,064,691.83
ABA SOUTH		Ă	N222,340,316.08
AROCHUKWU	►	ð	N154,370,028.81
BENDE	►	ð	N158,053,011.94
IKWUANO	•	Ă	N143,347,692.08
ISIALA NGWA NORTH	►	Ă	N148,093,918.11
ISIALA NGWA SOUTH	►	Ă	N143,389,068.32
ISUIKWUATO	►	Ă	N139,266,061.39
NNEOCHI		Ă	N151,184,997.72
OBIOMA NGWA		Ă	N154,049,587.32
OHAFIA		Ă	N169,499,462.83
OSISIOMA	►	Ă	N162,917,610.45
UGWUNAGBO	►	Ă	N123,780,698.12
UKWA EAST	•	Ă	N116,848,942.98
UKWA WEST	►	Ă	N122,530,496.57
UMUAHIA NORTH	•	Ă	N178,650,621.19
UMUAHIA SOUTH	•	Ă	N153,814,087.24

Distribution of Revenue Allocation to State and Local Governments by FAAC for the month of March, 2018 Shared in April, 2018

ADAMAWA STATE









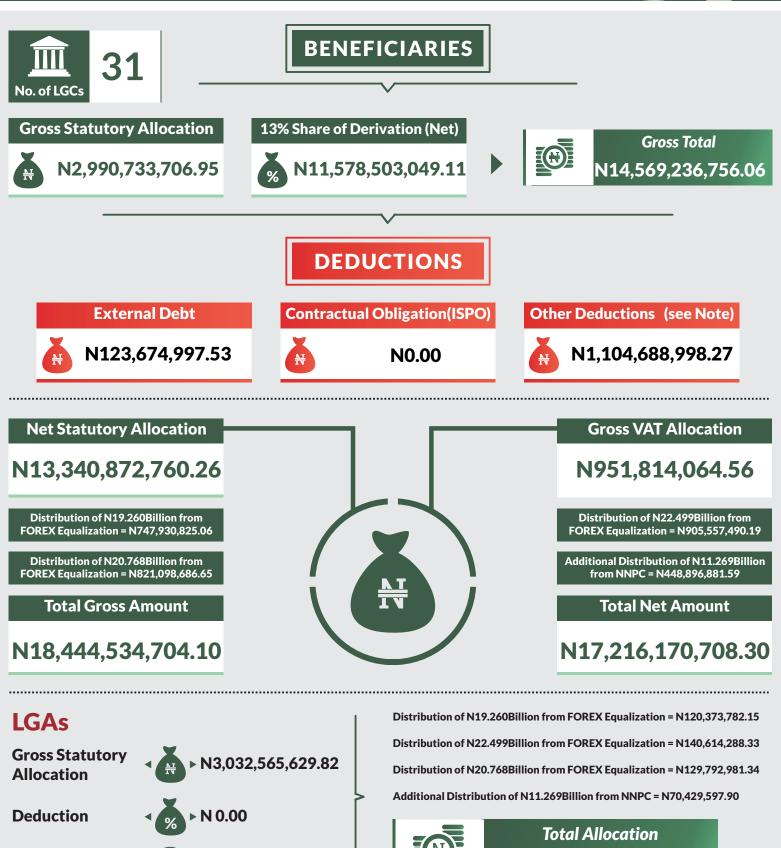
JIAIL			Total Allocation
DEMSA	►	H	N159,115,807.7
FUFORE	►	Ň	N189,480,079
GANYE		Ň	N163,357,385.7
GIREI	►	Ă	N144,514,692.9
GOMBI	•		N144,269,764
GUYUK	►	×	N154,238,141.4
HONG	•	Ä	N164,863,358.5
JADA	►	Ň	N171,094,082.7
YOLA-NORTH	►	Ă	N154,307,643.5
LAMURDE		×	N136,209,470.8
MADAGALI	►	Š	N139,334,562.4
ΜΑΙΗΑ			N135,554,025.3
MAYO-BELWA	►	Š	N155,666,181.7
МІСНІКА	•	Ň	N151,890,882.3
MUBINORTH	►	Ř	N145,965,403.1
MUBI SOUTH	►	ĕ	N136,545,877.3
NUMAN		Ň	N128,773,617.8
SHELLENG	►	Ă	N146,197,720.7



Distribution of Revenue Allocation to State and Local Governments by FAAC for the month of March, 2018 Shared in April, 2018

AKWA IBOM STATE





Federation Account Allocation Committee (FAAC) April 2018 Disbursement

Value Added Tax < (1 N828,820,307.90

N4,322,596,587.44



STATE			Total Allocation
АВАК	►	Ä	N146,519,913.6
EASTERN OBOLO	►	ĕ	N115,695,558
ЕКЕТ	►	ě	N152,211,995.5
ΕΚΡΕ ΑΤΑΙ	►	Ă	N117,671,411.7
ESSIEN UDIM	►	Ă	N157,129,994.5
ΕΤΙΜ ΕΚΡΟ	►	Ä	N135,642,399.7
ETINAN	►	X	N154,274,528.7
IBENO	►	X	N123,779,079.7
IBESIKPO ASUTAN	►	Ä	N143,572,348.6
IBIONO IBOM	►	Ă	N156,958,923.2
IKA	►	Ă	N120,802,308.7
ΙΚΟΝΟ	►	Ă	N142,143,425.9
IKOT ABASI	►	Ă	N142,183,044.4
IKOT EKPENE	►	Ă	N146,458,218.6
INI	►	Ă	N133,555,587.5
ΙΤυ	•	Ă	N137,516,659.5
МВО	►	Ă	N128,757,871.2
MKPAT ENIN	•	Ä	N158,278,212.8

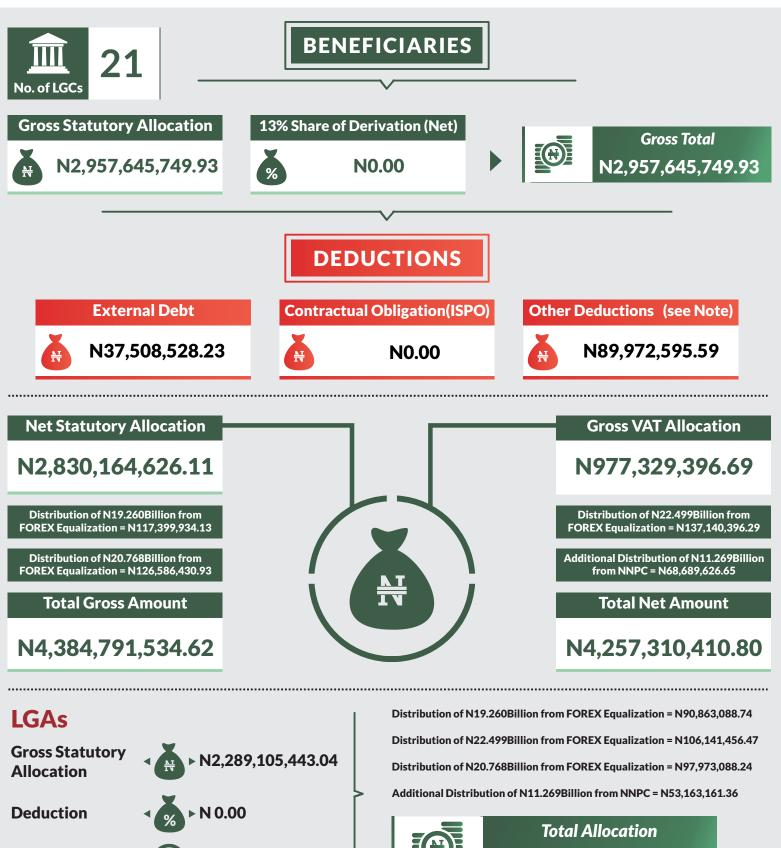


			Total Allocation
NSIT IBOM	►	H	N132,828,376.9
NSIT UBIUM	►	ě	N139,601,588
OBAT AKARA	►	Ä	N145,336,834.9
ОКОВО		H	N126,195,689.7
ONNA	►	Ä	N131,815,214.9
ORON	►	Ă	N132,206,564.7
ORUK ANAM	►	Ä	N156,557,647.6
UDUNG UKO	►	Ă	N116,9 558,93.7
UKANAFUN	►	Ä	N142,883,470.3
UQUO	►	Ä	N117,617,845.3
URUAN	►	Ă	N149,702,018.8
URUE OFFONG/ORUK	►	Ă	N125,558,049.2
UYO	•	Ă	N192,185,911.4

Distribution of Revenue Allocation to State and Local Governments by FAAC for the month of March, 2018 Shared in April, 2018

ANAMBRA STATE





Value Added Tax < (1 No64,449,285.11

N3,301,695,522.96





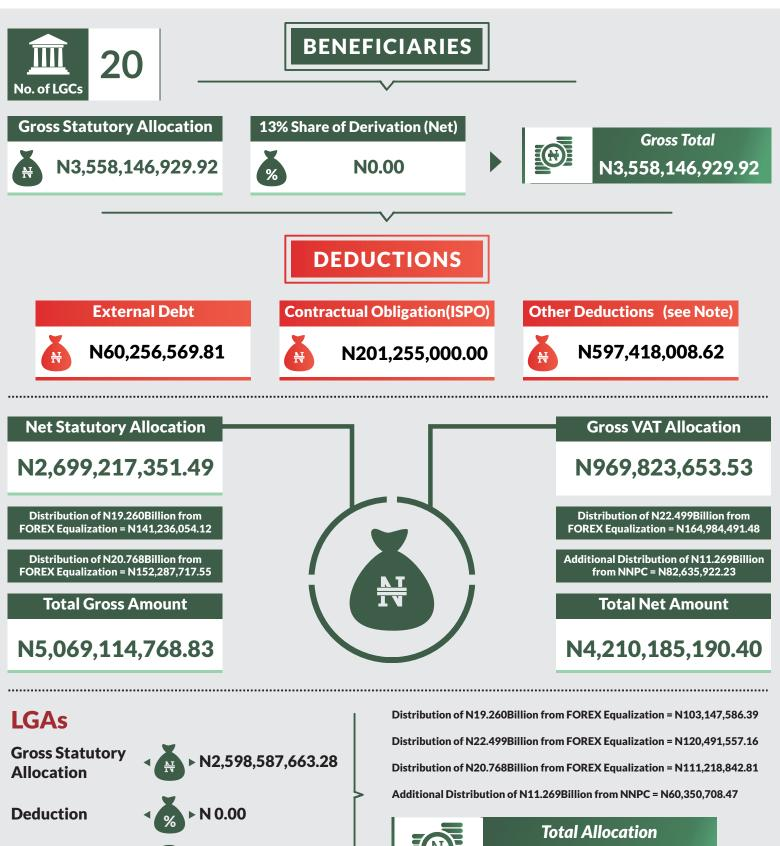
			Total Allocation
AGUATA	►	Ä	N215,628,890.1
ANAMBRA EAST	►	Ř	N143,100,642.4
ANAMBRA WEST	►	ð	N147,229,750.2
ΑΝΙΟCΗΑ	►	ĕ	N178,839,353.7
AWKA NORTH	►	Ă	N134,286,862.1
AWKA SOUTH		Ň	N155,205,670
AYAMELUM	►	Ă	N144,266,191.9
DUNUKOFIA	►	Ř	N128,343,127.3
EKWUSIGWO	►	ĕ	N143,460,490.7
IDEMILI NORTH	►	ð	N226,407,366.3
IDEMILI SOUTH	►	ð	N157,814,647.1
IHIALA	►	ð	N191,481,045.4
ΝͿΙΚΟΚΑ	►	A	N141,465,576.8
NNEWINORTH	►	ĕ	N141,055,518.5
NNEWI SOUTH	►	Ă	N168,050,546
OGBARU	►	Ă	N161,366,686.1
ONISHA NORTH	•	ě	N134,694,642.1
ONISHA SOUTH	►	ě	N139,291,620.3



Distribution of Revenue Allocation to State and Local Governments by FAAC for the month of March, 2018 Shared in April, 2018

BAUCHI STATE





Value Added Tax < (🕂 🏷 N647,675,727.58

N3,641,472,085.68

BAUCHI STATE



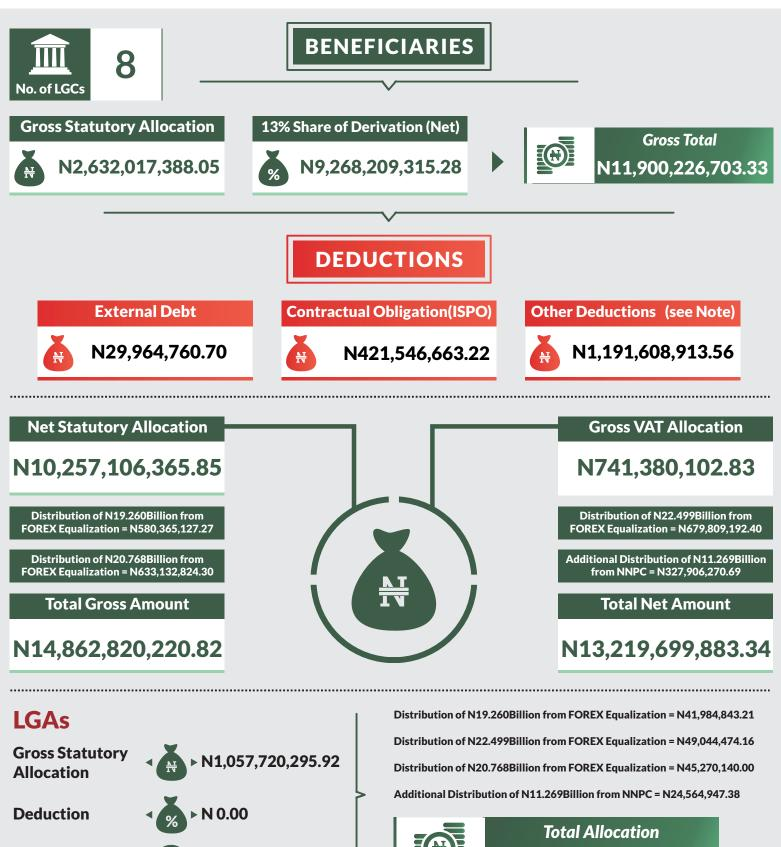
			Total Allocation
ALKALERI	►	Ă	N235,358,692.7
BAUCHI		Ă	N286,190,751.8
BOGORO		Ă	N127,564,921
DAMBAN	►	A	N150,516,451.4
DARAZO		Ă	N189,625,780.6
DASS		Ă	N127,155,702.3
GAMAWA	►	X	N200,530,589.5
GANJUWA	►	X	N199,927,121.3
GIADE		Ä	N1449,206,70.3
I/GADAU		Ä	N166,333,025.5
JAMA'ARE	►	Ă	N129,240,061
KATAGUM	►	Ă	N196,894,363.9
KIRFI	►	ă	N159,425,016.6
MISAU	►	Ă	N188,568,213.5
NINGI	►	ð	N239,458,334.3
SHIRA	►	ð	N180,727,256.5
TAFAWA BALEWA	►	Ă	N177,447,212.1
TORO	►	Ă	N244,550,889.1



Distribution of Revenue Allocation to State and Local Governments by FAAC for the month of March, 2018 Shared in April, 2018

BAYELSA STATE





▶ N267,567,340.52

Value Added Tax 🏼 📢 🚻

N1,486,152,041.19



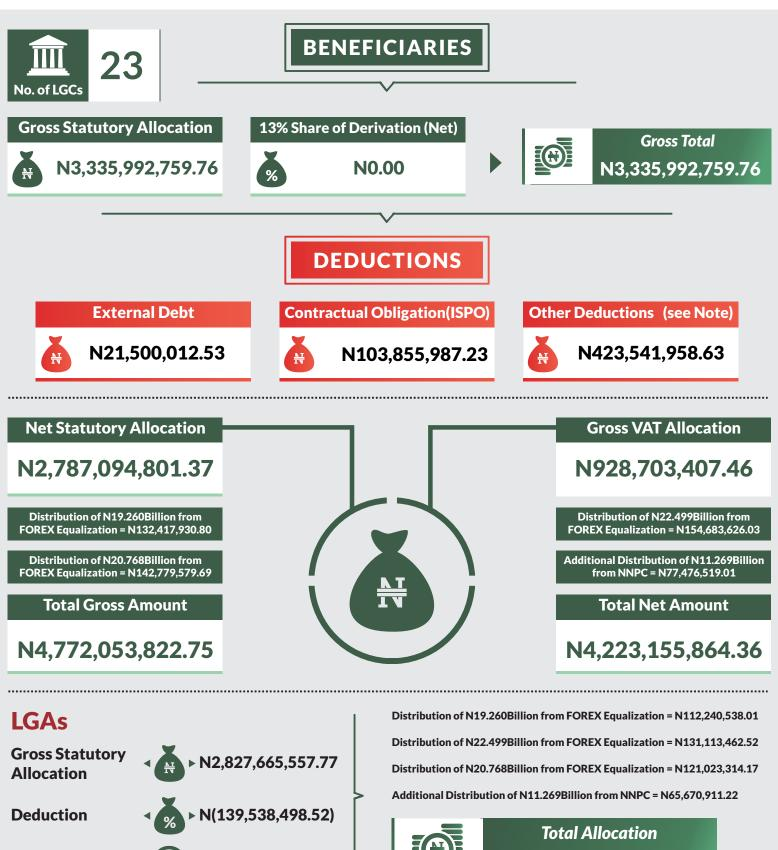
BAYELSA

STATE			
JIAIL			Total Allocation
BRASS	►	Ă	N176,777,964.41
EKERMOR		X	N203,376,449.94
KOLOKUMA/OPOKUMA		X	N136,059,830.17
NEMBE		ě	N165,111,783.54
OGBIA	►	ě	N175,020,072.70
SAGBAMA	•	ĕ	N173,036,979.45
SOUTHERN IJAW	►	ĕ	N234,865,765.37
YENAGOA		Ň	N221,903,195.62

Distribution of Revenue Allocation to State and Local Governments by FAAC for the month of March, 2018 Shared in April, 2018

BENUE STATE





Value Added Tax < (🕂 > N674,228,237.61

N3,792,403,522.79





			Total Allocation
ADO	►	Ä	N166,394,167.2
AGATU	►	Ă	N145,701,398.6
ΑΡΑ	►	Ă	N140,558,834.3
BURUKU	►	ě	N169,734,526.4
GBOKO	•	Ă	N222,356,560.3
GUMA	►	Ä	N177,771,345.4
GWER EAST	►	×.	N168,168,227.2
GWER WEST	►	Ä	N145,116,072.4
KATSINA ALA	►	Ă	N184,354,334
KONSHISHA	►	Ă	N175,864,380.7
KWANDE	►	Ă	N199,002,616.4
LOGO	•	Ă	N154,329,769.7
MAKURDI	►	Ă	N188,618,058.8
OBI	►	Ă	N135,234,794.5
OGBADIBO	►	Ă	N142,949,469.3
OHIMINI	►	Ă	N128,691,069.5
OIO	•	Ă	N164,408,769.9
ΟΚΡΟΚΨυ	►	ð	N155,866,293.3



VANDEIKYA

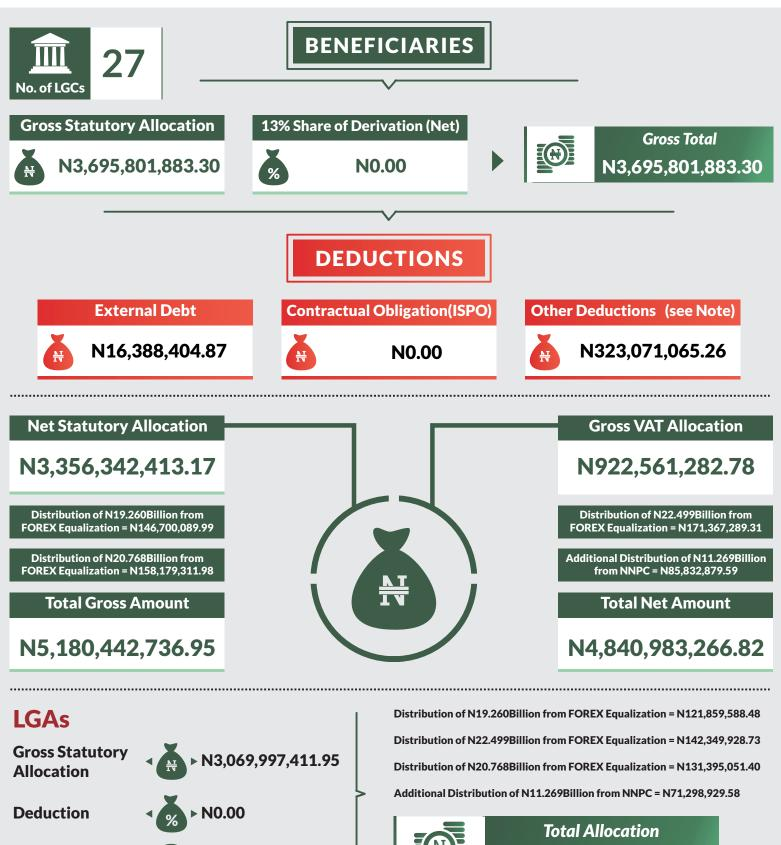
USHONGO

N183,763,256 N124,963,913.8 N172,912,354.3 N167,308,705.3 ₩ N178,334,605.5 ₩

Distribution of Revenue Allocation to State and Local Governments by FAAC for the month of March, 2018 Shared in April, 2018

BORNO STATE





Value Added Tax < (🕂 🕻 N742,672,608.21

N4,279,573,518.34

BORNO STATE



Local Government Councils

			Total Allocation
ABADAN		Ň	N152,157,126.56
ASKIRA UBA	►	ĕ	N150,217,536.67
BAMA	►	ĕ	N207,995,140.97
ВАҮО	►	Ă	N122,930,718.66
BIU	►	ð	N167,164,786.45
СНІВОК	►	ě	N121,863,571.43
DAMBOA	►	ð	N199,226,153.78
DIKWA	►	ĕ	N135,156,783.68
GUBIO	►	ě	N158,723,708.52
GUZAMALA	►	Ř	N135,898,878.65
GWOZA	►	ð	N196,111,325.71
HAWUL	►	ĕ	N139,667,819.16
JERE	►	ð	N162,702,880.57
KAGA	►	ð	N140,110,218.10
KALA BALGE	►	Ă	N129,066,009.52
KONDUGA	►	ĕ	N184,698,878.42
KUKAWA	►	Ř	N192,355,069.12
KWAYA KUSAR	►	Ň	N111,750,572.94



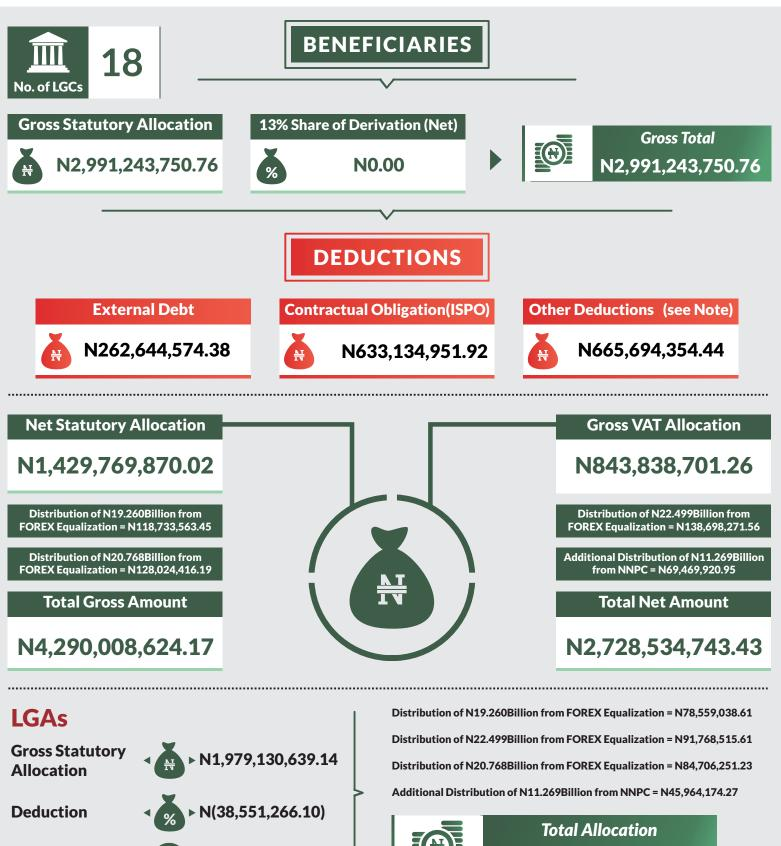


			Total Allocation
MAFA	►	Ň	N145,868,867.69
MAGUMERI		Ă	N170,343,695.85
MAIDUGURI METRO		X	N258,864,081.77
MARTE		×	N156,668,660.62
MOBBAR		X	N146,917,256.48
MONGUNO		×	N143,599,214.20
NGALA	►	Ř	N168,326,524.54
NGANZAI	►	ě	N142,296,683.62
SHANI	►	Ň	N138,891,354.65

Distribution of Revenue Allocation to State and Local Governments by FAAC for the month of March, 2018 Shared in April, 2018

CROSS RIVER STATE





Value Added Tax < (1 N N520,335,171.49

N2,761,912,524.25

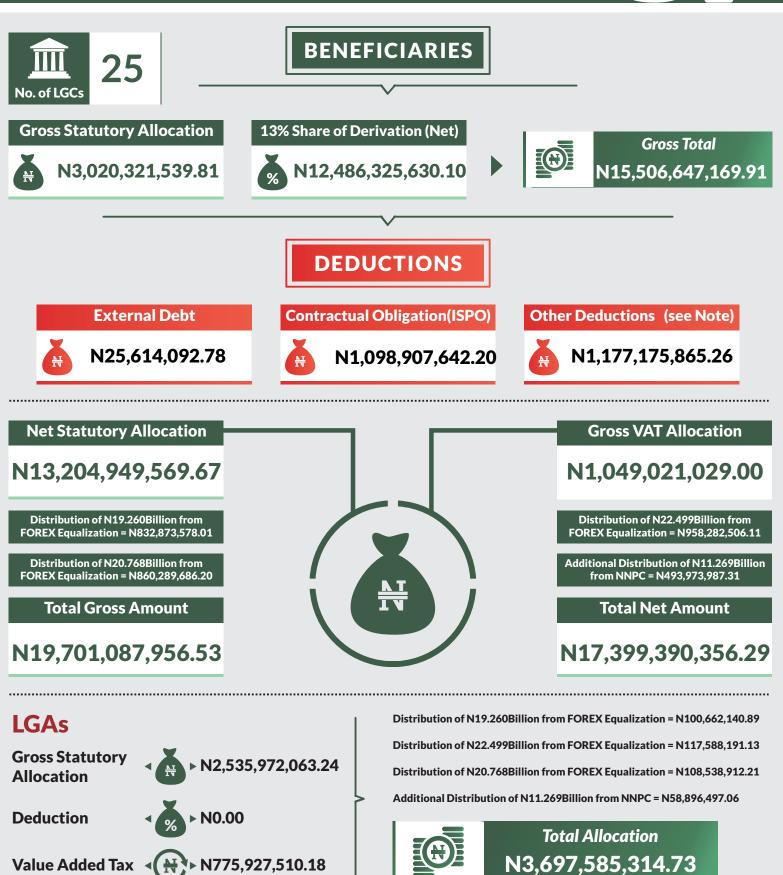


			Total Allocation
ABI	►	Ä	N147,313,252.91
АКАМКРА		Ă	N178,357,815.56
ΑΚΡΑΒυγο		Ă	N179,201,886.71
BAKASSI		Ä	N113,857,243.46
BEKWARA	►	ð	N136,308,332.11
BIASE	►	Ă	N156,774,101.99
BOKI	►	Ä	N176,440,108.84
CALABAR MUNICIPAL	►	Ă	N145,697,581.46
CALABAR SOUTH	►	Ä	N154,051,598.96
ETUNG	►	Ä	N120,598,154.94
ІКОМ		ð	N160,721,671.49
OBANLIKU	►	ð	N138,923,554.25
OBUBRA	►	ð	N154,895,956.24
OBUDU	►	ě	N147,482,037.38
ODUKPANI	►	Ä	N165,353,467.61
OGAJA	►	X	N156,022,997.63
YAKURR		ě	N158,001,163.64
YALA	►	Ă	N171,911,599.07

Distribution of Revenue Allocation to State and Local Governments by FAAC for the month of March, 2018 Shared in April, 2018

DELTA STATE








			Total Allocation
ANIOCHA NORTH	•	×	N127,143,634.44
ANIOCHA SOUTH		₩	N138,274,021.05
BOMADI		₩	N119,250,376.06
BURUTU		₩	N167,267,488.18
ETHIOPE EAST		X	N154,699,205.63
ETHIOPE WEST		Ă	N157,823,928.82
IKA NORTH EAST		Å	N164,109,080.28
IKA SOUTH		X	N154,994,370.96
ISOKO NORTH	•	Ă	N146,555,558.51
ISOKO SOUTH	Þ		N165,389,922.82
ISOKO SOUTH NDOKWA EAST	•	Image: Second se	N165,389,922.82 N137,041,979.39
		Image: Second se	
NDOKWA EAST	Þ		N137,041,979.39
NDOKWA EAST NDOKWA WEST	•		N137,041,979.39 N143,261,879.34
NDOKWA EAST NDOKWA WEST OKPE)))		N137,041,979.39 N143,261,879.34 N132,595,503.51
NDOKWA EAST NDOKWA WEST OKPE OSHIMILI NORTH	 <		N137,041,979.39 N143,261,879.34 N132,595,503.51 N129,570,843.80
NDOKWA EAST NDOKWA WEST OKPE OSHIMILI NORTH OSHIMILI SOUTH	 <		N137,041,979.39 N143,261,879.34 N132,595,503.51 N129,570,843.80 N140,273,682.89



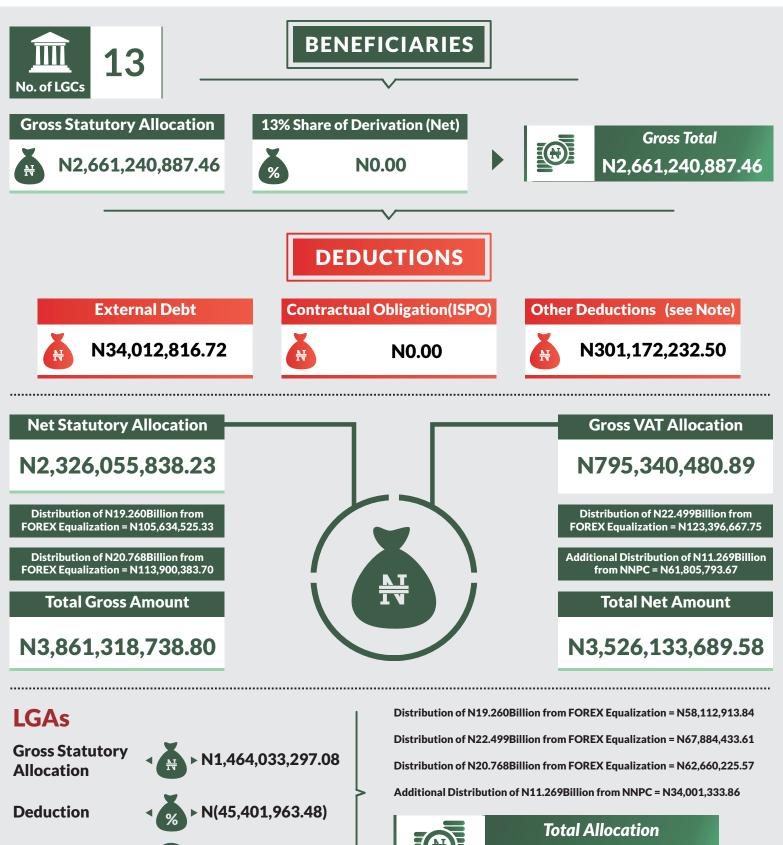
DELTA STATE



Distribution of Revenue Allocation to State and Local Governments by FAAC for the month of March, 2018 Shared in April, 2018

EBONYI STATE





Value Added Tax < (1 N N393,998,875.40

N2,035,289,115.87

EBONYI STATE

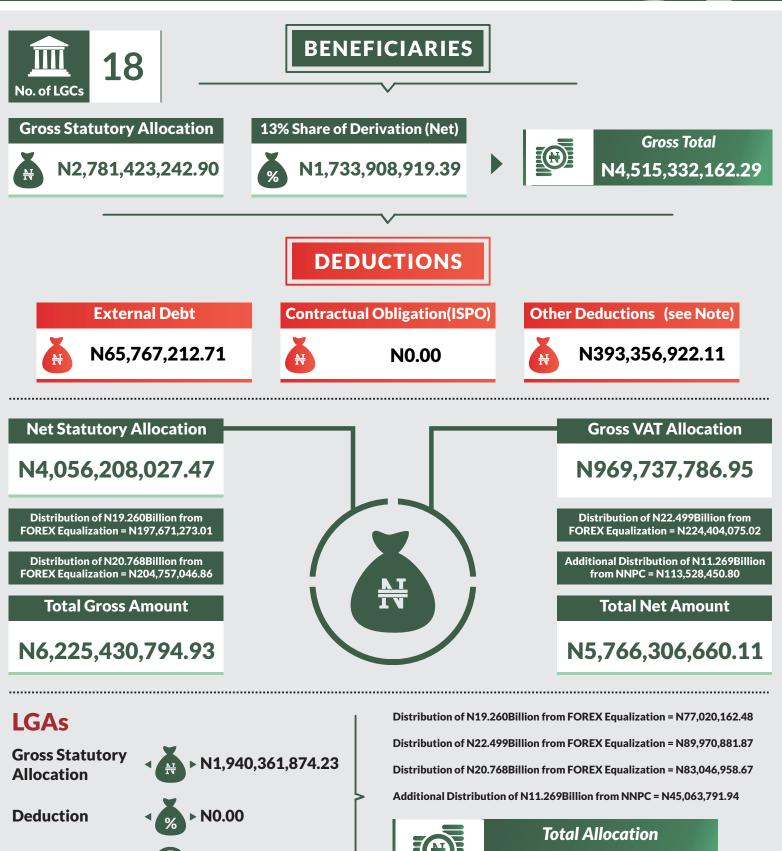


			Total Allocation
ABAKALIKI	►	×	N155,441,666.16
AFIKPO NORTH	►	×.	N147,901,692.68
AFIKPO SOUTH	►	Ä	N148,967,662.70
EBONYI	Þ	Ä	N142,800,310.45
EZZA NORTH	Þ	Ä	N143,551,789.28
EZZA SOUTH	Þ	Ä	N147,408,876.05
ІКШО	►	Ä	N172,781,463.81
ISHIELU	►	Ň	N152,732,418.98
IVO	►	×	N138,938,645.66
IZZI	►	×	N190,021,454.81
OHAOZARA		×	N149,434,219.40
ΟΗΑυΚ₩υ	Þ	×	N164,990,950.42
ONICHA	Þ	×	N180,317,965.47

Distribution of Revenue Allocation to State and Local Governments by FAAC for the month of March, 2018 Shared in April, 2018

EDO STATE





N594,190,403.87

Value Added Tax 🏼 📢 🚻

N2,829,654,073.07

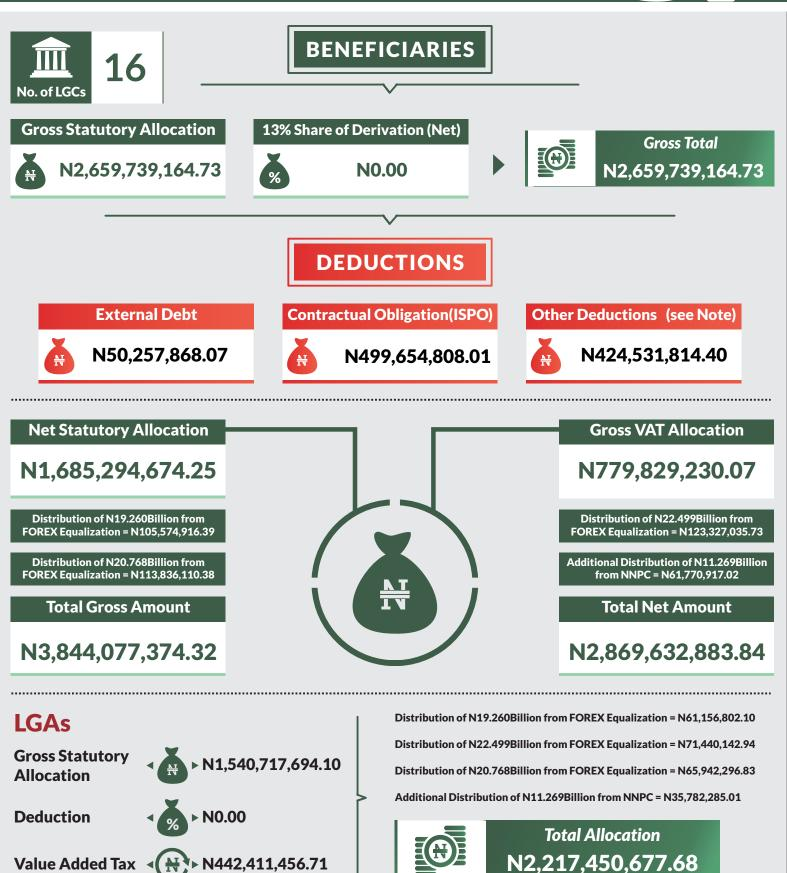




			Total Allocation
AKOKO EDO	►	Ä	N193,221,005.04
EGOR		×.	N190,116,581.41
ESAN CENTRAL		Ä	N126,115,415.41
ESAN NORTH EAST		Ä	N129,841,577.90
ESAN SOUTH EAST	►	Ă	N152,573,678.59
ESAN WEST	►	Ä	N132,010,451.01
ETSAKO CENTRAL	►	Ă	N130,219,808.60
ETSAKO EAST		Ă	N149,693,480.83
ETSAKO WEST	►	Ă	N164,744,374.40
IGUEBEN	►	Ä	N121,461,615.19
ІКРОВА ОКНА	►	Ä	N207,663,991.22
OREDO	►	Ä	N212,633,608.78
ORHIONWON	►	Ă	N164,782,748.47
OVIA NORTH EAST	•	Ä	N156,949,342.86
OVIA SOUTH WEST		Ň	N167,302,331.39
OWAN EAST	►	Å	N151,637,809.31
OWAN WEST	Þ	Ä	N126,600,836.09
UHUNMWODE	•	×	N152,085,416.57

Distribution of Revenue Allocation to State and Local Governments by FAAC for the month of March, 2018 Shared in April, 2018

EKITI STATE



EKITI STATE

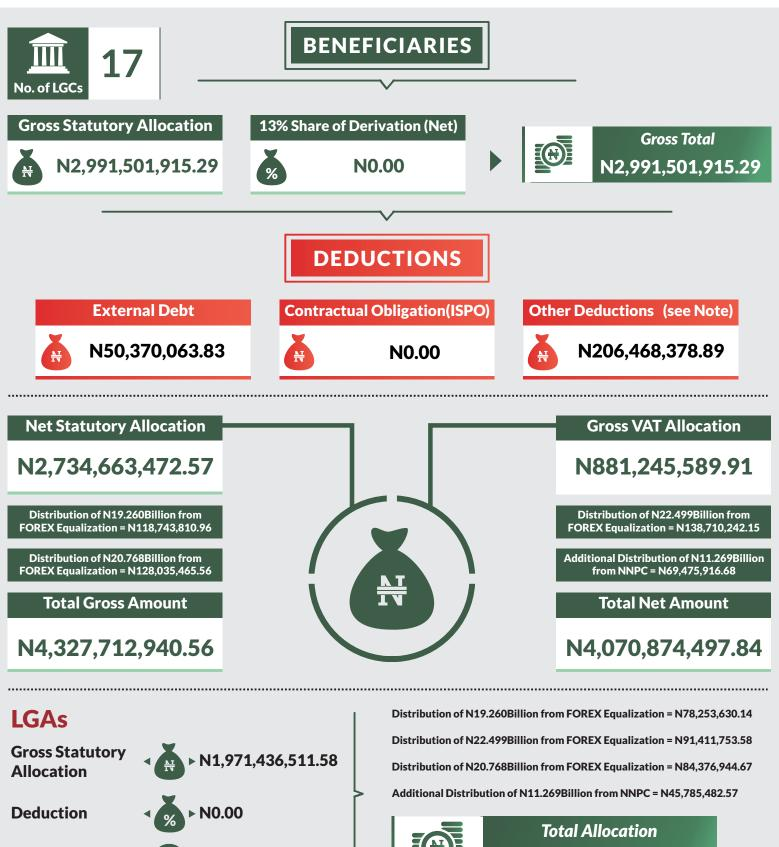


			Total Allocation
ADO EKITI	•	H	N181,293,302.00
AIYEKIRE	•	X	N137,192,388.41
EFON	•	Ň	N128,402,860.80
EKITI EAST	•	Ň	N134,879,473.68
EKITI SOUTH WEST	•	Ň	N142,913,171.48
EKITI WEST	•	Ň	N146,012,117.27
EMURE	•	Ň	N120,324,629.14
IDO-OSI	►	Ř	N146,519,997.62
IJERO	•	Ä	N158,548,154.96
IKERE	•	N	N138,042,719.22
IKOLE	•	Ň	N147,231,781.71
ILEJEMEJI	•	Ň	N104,388,331.65
IREPODUN/IFELODUN	•	Ň	N131,771,553.77
ISE/ORUN	►	Ř	N128,298,823.06
МОВА	•	×	N137,724,822.43
OYE	•	Ă	N133,906,550.50

Distribution of Revenue Allocation to State and Local Governments by FAAC for the month of March, 2018 Shared in April, 2018

ENUGU STATE





Value Added Tax < (1 N N527,350,431.19

N2,798,614,753.73

ENUGU STATE

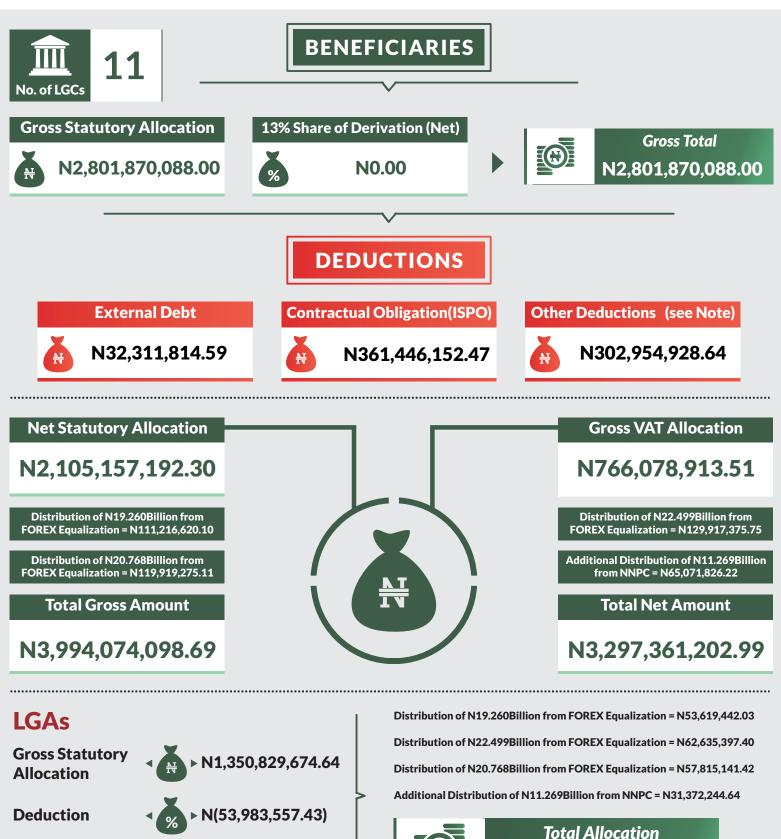


			Total Allocation
AGWU	►	Ä	N165,635,564.98
ANINRI		×.	N140,622,920.94
ENUGU EAST	•	Ă	N189,374,675.49
ENUGU NORTH	►	AN I	N178,131,786.17
ENUGU SOUTH	►	Ä	N170,586,004.84
EZEAGU	►	<u>A</u>	N163,476,547.02
IGBO ETITI	►	Ä	N167,154,976.31
IGBO EZE NORTH	•	Å	N181,298,460.12
IGBO EZE SOUTH	►	<u>A</u>	N161,373,551.39
ISI UZO	•	×	N152,814,935.94
NKANU EAST	►	Ä	N158,674,903.42
NKANU WEST	►	×.	N154,763,616.54
NSUKKA	►	AN I	N201,904,098.66
OJI RIVER	►	AN I	N139,470,362.35
UDENU	►	A A	N154,602,687.99
UDI	►	×.	N174,801,182.35
UZO UWANI	►	Ä	N143,928,479.23

Distribution of Revenue Allocation to State and Local Governments by FAAC for the month of March, 2018 Shared in April, 2018

GOMBE STATE





Value Added Tax < (🕂 > N343,575,250.14

N1,845,863,592.83

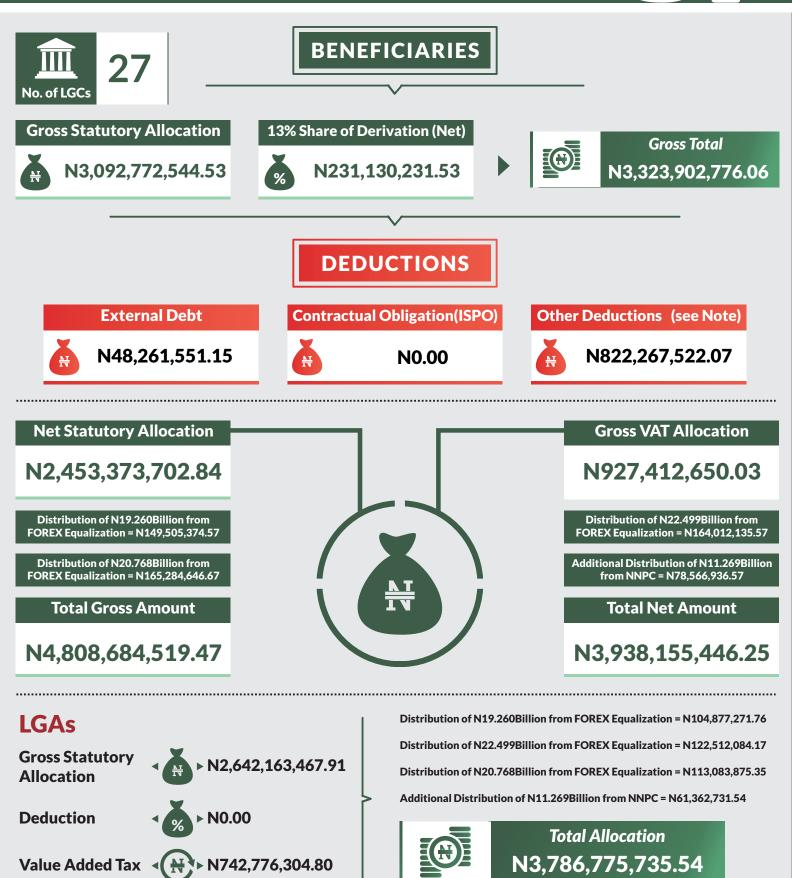
GOMBE STATE



			Total Allocation
АККО	►	Ă	N220,394,515.34
BALANGA		Ă	N161,756,173.48
BILLIRI		Ă	N162,006,885.60
DUKKU		Ă	N174,536,733.76
FUNAKAYE		Ă	N172,211,806.24
GOMBE	►	Ă	N186,982,263.79
KALTUNGO	►	ð	N145,874,092.75
KWAMI	►	ð	N157,586,625.23
NAFADA	►	ě	N142,452,045.79
SHOMGOM	►	ð	N137,024,766.57
YAMALTU/DEBA	►	A	N185,037,684.28

Distribution of Revenue Allocation to State and Local Governments by FAAC for the month of March, 2018 Shared in April, 2018

IMO STATE







			Total Allocation
ABOH MBAISE		Ř	N152,638,792.97
AHIAZU MBAISE		A	N143,948,053.62
EHIME MBANO	•	Ă	N132,194,504.53
EZINIHITTE MBAISE	►	X	N140,996,042.23
IDEATO NORTH	►	Ä	N148,682,043.11
IDEATO SOUTH	►	Ä	N149,174,012.60
IHITTE UBOMA	►	Ä	N134,136,306.57
IKEDURU		Ň	N142,260,715.67
ISIALA MBANO	►	Ä	N159,565,642.65
ISU	►	ě	N142,534,223.99
MBAITOLI	►	Ä	N173,529,280.46
NGOR/OKPALA	►	ĕ	N147,678,821.56
NJABA	►	ĕ	N135,256,694.20
NKWANGELE	►	A	N131,361,210.39
NKWERRE	►	Ä	N116,998,879.09
овошо	►	Ň	N127,134,953.17
OGUTA	Þ	ĕ	N146,256,230.10
OHAJI/EGBEMA		Ň	N158,435,046.88



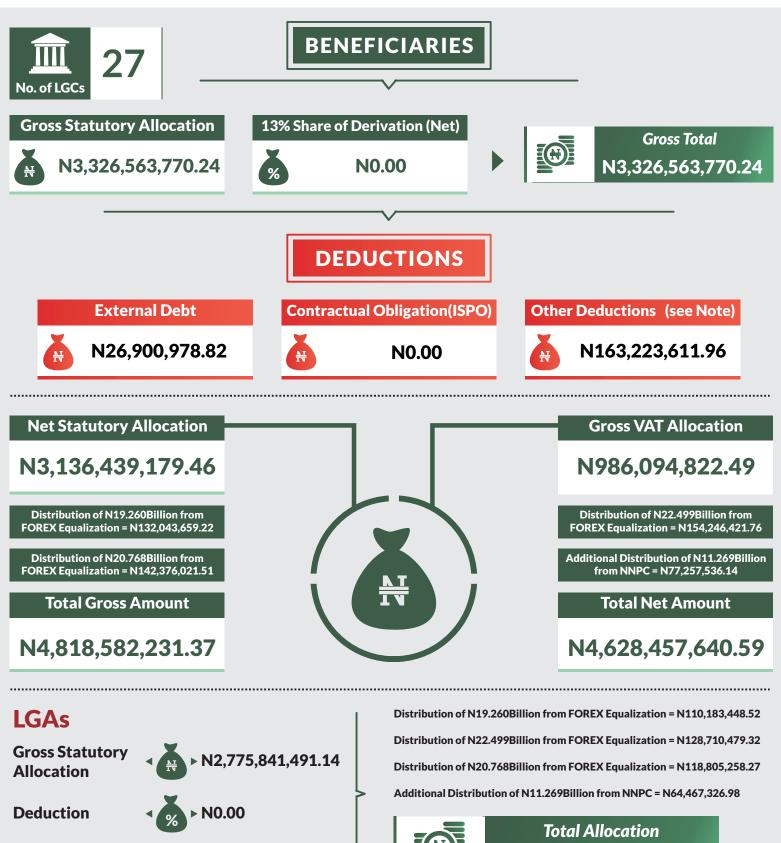


			Total Allocation
OKIGWE	►	×	N139,462,338.34
ΟΝυΙΜΟ		×.	N124,888,645.79
ORLU		×.	N137,513,121.72
ORSU		×.	N133,145,131.50
ORU	►	Å	N129,142,538.11
ORU WEST	►	Ä	N133,059,776.61
OWERRI MUNICIPAL	►	Å	N134,627,916.44
OWERRI NORTH	►	Ä	N144,440,707.06
OWERRI WEST	►	Å	N127,714,106.19

Distribution of Revenue Allocation to State and Local Governments by FAAC for the month of March, 2018 Shared in April, 2018

JIGAWA STATE





Value Added Tax < (1 N N780,316,987.78

<u>N3,978,324,992.01</u>

JIGAWA STATE



			Total Allocation
AUYO	►	Ä	N134,714,889.40
BABURA		K	N158,955,354.56
BIRNIN KUDU		Ř	N195,964,022.44
BIRNIWA	►	ĕ	N147,191,351.38
GAGARAWA		ĕ	N126,510,987.81
BUJI		Ä	N125,584,585.48
DUTSE		Ň	N175,135,563.63
GARKI	►	A	N146,794,883.86
GUMEL		Ř	N129,385,413.43
GURI	►	ĕ	N135,714,303.04
GWARAM	►	Ä	N188,067,201.63
GWIWA		ě	N139,409,881.94
HADEJIA		Ă	N120,706,641.80
JAHUN		Ň	N163,778,244.45
KAFIN HAUSA	►	A	N182,621,281.03
KAUGAMA	►	ĕ	N134,708,391.17
KAZAURE		Ň	N143,002,933.92
KIRI-KASAMMA		ĕ	N149,716,232.14



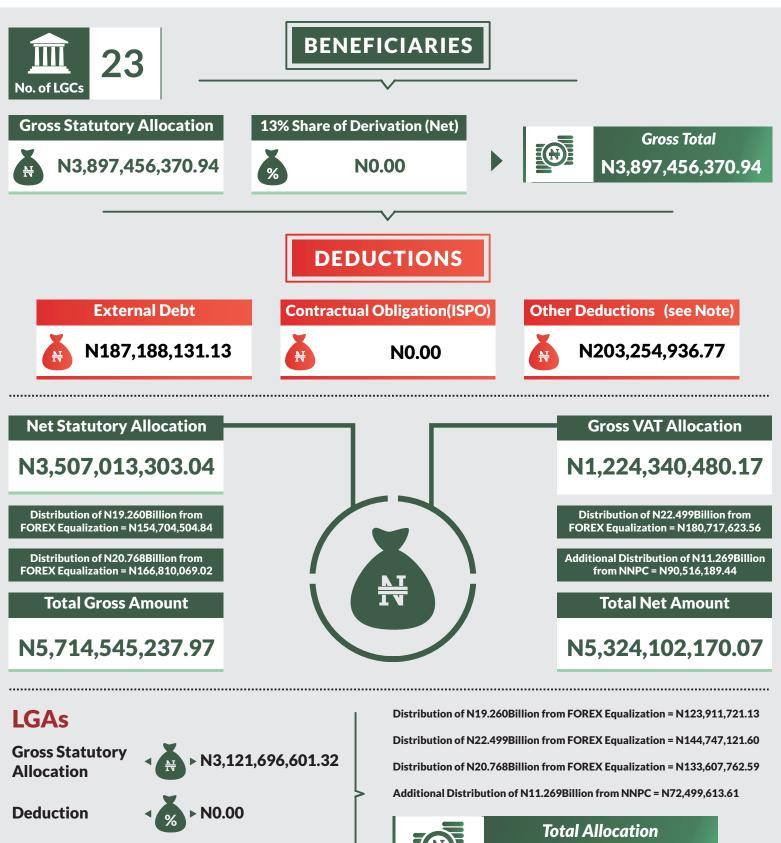


			Total Allocation
KIYAWA		Ă	N152,538,268.19
MAIGATARI		×.	N154,011,141.42
MALAM MADORI	►	×.	N145,071,990.58
MIGA		×.	N133,473,193.75
RINGIM		Ă	N161,514,530.28
RONI		Ă	N120,572,115.25
SULE TAKARKAR	►	Å	N148,435,757.68
TAURA	►	Ä	N137,507,138.67
YANKWASHI 131,772,701.57		Å	N127,238,693.08

Distribution of Revenue Allocation to State and Local Governments by FAAC for the month of March, 2018 Shared in April, 2018

KADUNA STATE





Federation Account Allocation Committee (FAAC) April 2018 Disbursement

Value Added Tax < (1 N N860,516,087.19

N4,456,978,907.45

KADUNA STATE



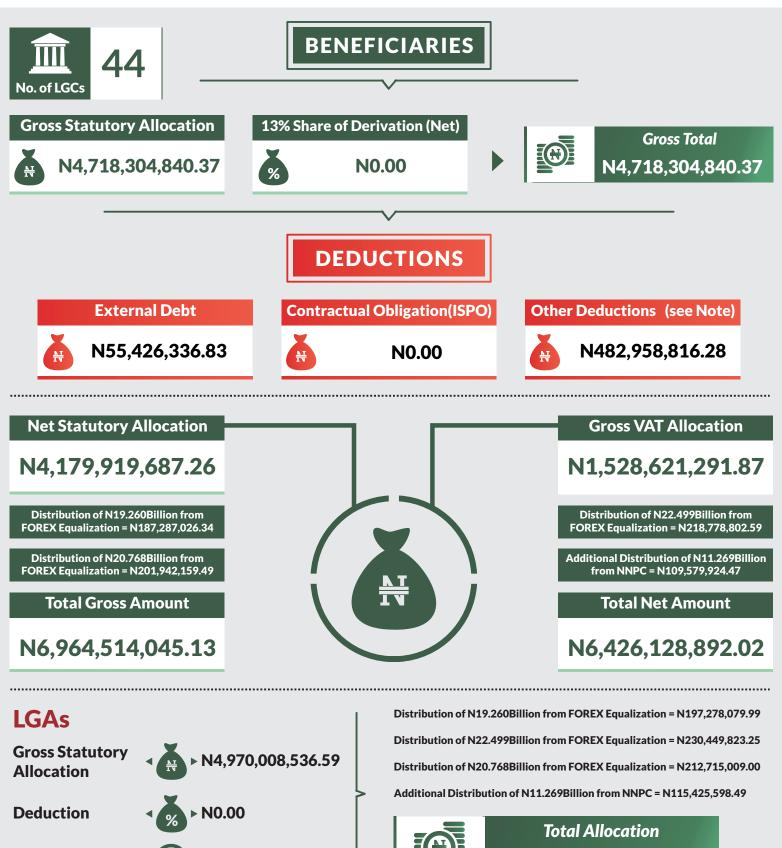
JIAIL		Total Allocation
BIRNIN GWARI	×	N228,213,326.22
CHIKUN	Ä	N238,420,503.76
GIWA	Å	N199,916,859.30
GWAGWADA	×	N152,271,108.37
IGABI	N	N251,418,340.31
IKARA	Ň	N169,846,277.54
JABA	Ň	N150,032,264.97
JEMA'A	Ň	N197,077,829.96
КАСНІА	×	N211,369,640.43
KADUNA NORTH	Ä	N208,521,528.72
KADUNA SOUTH	Ň	N222,409,096.51
KAGARKO	Ä	N188,685,550.64
KAURA	H	N167,180,035.68
KAURU	N	N167,935,341.47
KUBAU	Ă	N196,148,978.52
KUDAN	Ř	N152,158,749.84
LERE	N	N211,599,454.42
MAKARFI	Ă	N144,758,414.99



Distribution of Revenue Allocation to State and Local Governments by FAAC for the month of March, 2018 Shared in April, 2018

KANO STATE





Value Added Tax < (🕂 🏷 N1,450,722,882.22

N7,176,599,929.53

Local Government Councils

KANO STATE

			Total Allocation
AJINGI		Ä	N148,902,993.53
ALBASU	►	Ă	N152,738,426.86
BAGWAI	►	K	N140,406,541.01
BEBEJI	►	Ă	N151,349,494.93
ВІСНІ	Þ	ĕ	N182,080,280.50
BUNKURE	►	Ă	N146,147,541.56
DALA	►	ě	N232,160,261.11
DANBATTA	►	ě	N159,922,789.94
DAWAKIN KUDU	►	ě	N170,513,244.92
DAWAKIN TOFA	►	ě	N172,826,790.77
DOGUWA	►	Ă	N156,922,274.42
FAGGE	►	Ă	N157,199,992.95
GABASAWA	►	X	N163,548,761.66
GARKO	►	Ă	N146,505,876.51
GARUN MALLAM	►	Ă	N143,124,418.12
GAYA	►	Ă	N157,587,352.69
GEZAWA	►	Ă	N180,264,550.29
GWALE	►	Ä	N214,040,456.46

KANO STATE Local Government Councils

			Total Allocation
GWARZO	►	N	N149,529,793.54
КАВО		Ň	N143,401,011.52
KANO MUNICIPAL	Þ	Å	N208,266,138.12
KARAYE	►	ě	N139,197,400.89
ΚΙΒΙΥΑ	Þ	ĕ	N139,933,520.67
KIRU	►	ě	N180,021,800.21
КИМВОТЅО	►	ě	N185,037,165.15
KUNCHI	►	ě	N139,592,256.55
KURA	►	ĕ	N139,285,656.77
MADOBI	►	ě	N138,904,763.15
MAKODA	►	ĕ	N164,545,698.00
MINJIBIR	►	ĕ	N165,052,025.98
NASSARAWA	►	Ä	N284,390,403.48
RANO	►	ě	N143,237,910.33
RIMIN GADO	►	ě	N139,606,598.68
ROGO	►	Ä	N169,315,755.78
SHANONO	►	Ä	N140,369,065.29
SUMAILA	Þ	×	N176,880,853.54

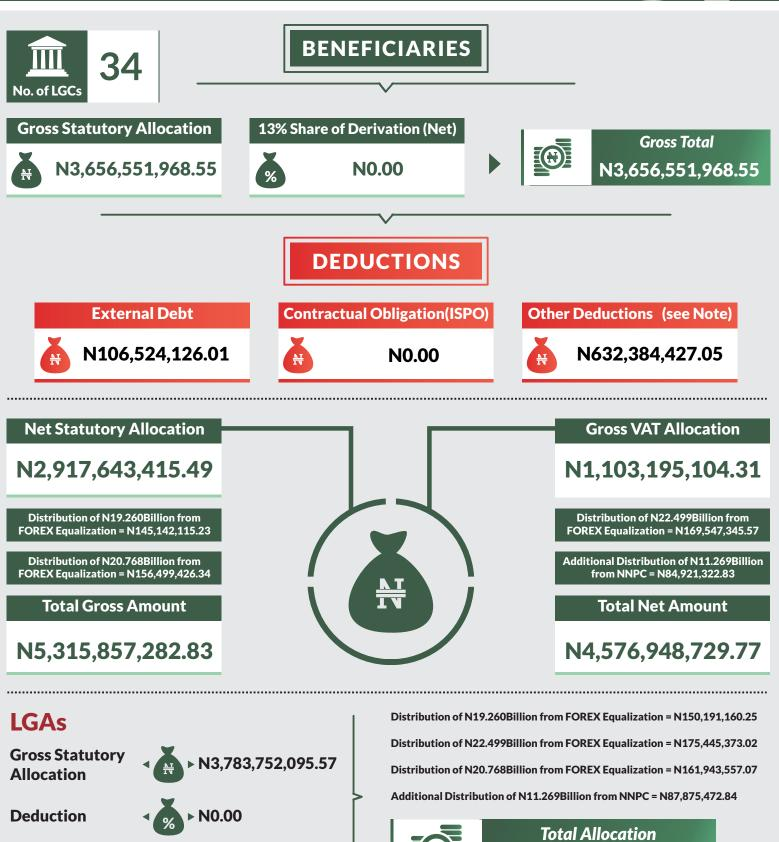


			Total Allocation
ΤΑΚΑΙ	►	Ä	N156,574,469.60
TARAUNI	Þ	Å	N162,648,367.44
TOFA	Þ	Ř	N127,711,796.73
TSANYAWA	Þ	Ä	N141,753,405.00
TUDUN WADA	Þ	Ă	N172,348,478.17
UNGOGO	Þ	Ă	N204,051,709.07
WARAWA	Þ	Ă	N133,374,798.19
WUDIL	►	Ä	N155,327,039.46

Distribution of Revenue Allocation to State and Local Governments by FAAC for the month of March, 2018 Shared in April, 2018

KATSINA STATE





Value Added Tax 🏼 📢 🚻

№ N989,806,277.58

N5,349,013,936.32

KATSINA STATE



			Total Allocation
BAKORI	•	Ä	N153,897,545.05
BATAGARAWA		ĕ	N159,856,661.88
BATSARI		ð	N172,745,483.49
BAURE		Ă	N163,231,522.36
BINDAWA		ð	N151,932,097.92
CHARANCHI		ě	N143,037,237.73
DAN-MUSA		ĕ	N141,974,610.90
DANDUME		ě	N152,127,232.80
DANJA		ð	N143,194,636.41
DAURA	►	ð	N172,881,492.94
DUTSI		ð	N142,277,681.04
DUTSINMA	•	ð	N158,130,368.74
FASKARI		ð	N171,305,665.09
FUNTUA	•	ð	N172,757,103.58
INGAWA		A	N151,608,106.72
JIBIA		X	N167,117,500.36
KAFUR		Ă	N173,571,673.97
ΚΑΙΤΑ		Ă	N166,369,281.90

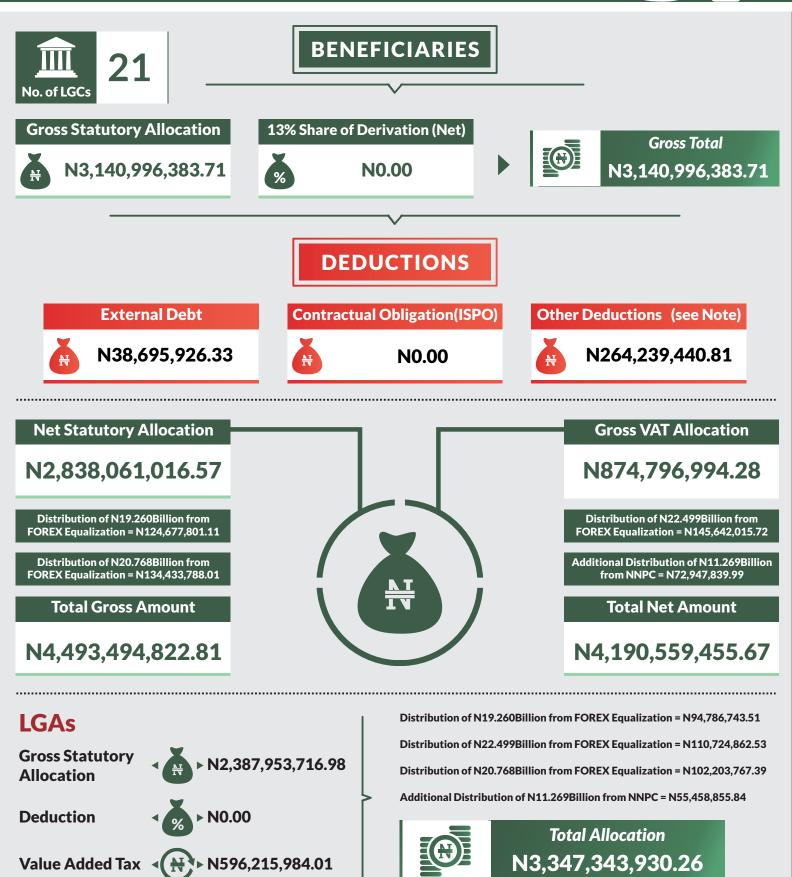
KATSINA STATE



		Total Allocation
	Ă	N183,245,744.25
►	A	N147,093,157.66
►		N202,101,383.19
	A	N141,372,040.59
	M	N133,888,242.67
►	A	N163,641,289.70
	Ä	N161,893,347.98
	Ä	N154,744,670.79
	Ň	N157,143,917.39
	Ň	N133,496,943.03
	M	N158,066,248.78
	M	N144,361,271.37
	M	N147,489,998.55
	Ň	N159,157,028.56
	Ň	N152,372,699.19
	Ă	N150,930,049.75

Distribution of Revenue Allocation to State and Local Governments by FAAC for the month of March, 2018 Shared in April, 2018

KEBBI STATE



Local Government Councils

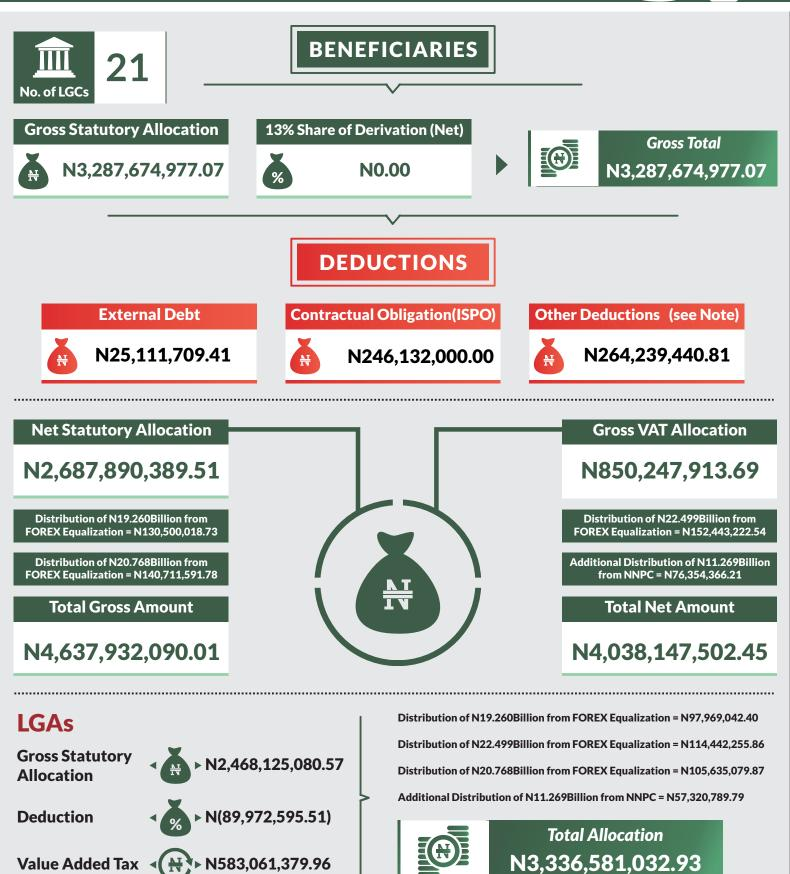
KEBBI STATE

			Total Allocation
ALIERU	►	Ä	N121,361,587.20
AREWA	►	Ă	N190,789,199.97
ARGUNGU	►	K	N166,151,467.64
AUGIE	►	Ă	N137,855,733.08
BAGUDO	►	ĕ	N182,180,281.22
BIRNIN -KEBBI	►	ě	N217,261,568.29
BUNZA	►	ě	N150,399,273.50
DANDI KAMBA	Þ	ě	N159,505,187.74
DANKO /WASAGU	►	ě	N198,710,334.79
FAKAI	►	Ä	N140,338,102.20
GWANDU	►	ě	N148,544,914.16
JEGA	►	ě	N163,518,423.42
KALGO	►	Ä	N134,735,626.70
KOKO/BESSE	►	Ă	N155,211,667.07
ΜΑΙΥΑΜΑ	►	Ă	N176,377,498.15
NGASKI	►	Ă	N144,144,903.87
SAKABA	►	Ă	N140,337,729.40
SHANGA	►	Ä	N146,952,692.81



Distribution of Revenue Allocation to State and Local Governments by FAAC for the month of March, 2018 Shared in April, 2018







KOGI STATE

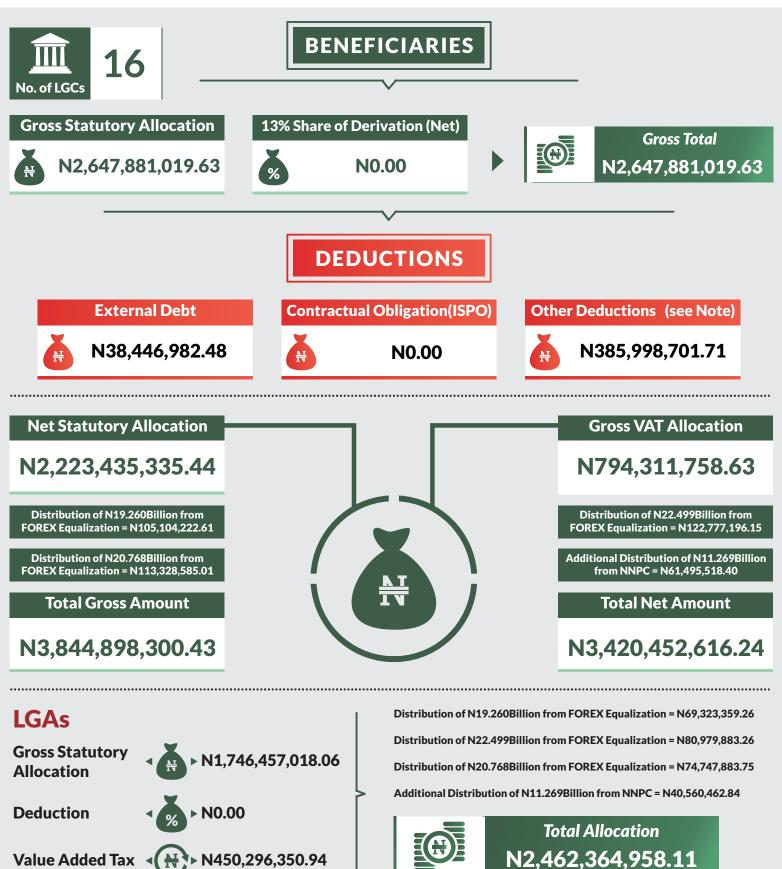
			Total Allocation
ADAVI		Å	N168,824,818.26
ΑJΑΟΚUTA		A	N147,504,807.71
ANKPA		X	N189,280,930.89
BASSA	►	Ä	N148,478,861.16
DEKINA		×	N202,001,427.68
IBAJI		×.	N155,711,729.46
IDAH		Ň	N131,250,876.25
IGALAMELA		Ň	N154,667,270.27
IJUMU		Ň	N150,433,252.90
KABBA/BUNU		Ň	N159,361,250.42
KOGI		Ň	N141,236,857.78
KOTON KARFE		Ň	N179,275,243.07
MOPA-MURO		Ň	N118,001,221.40
OFU		Ň	N172,894,322.77
OGORI/MAGONGO		Ň	N114,780,189.81
ОКЕНІ		Ň	N168,669,346.68
OKENE		Ä	N211,648,514.95
OLAMABORO	Þ	Ä	N158,387,813.75



Distribution of Revenue Allocation to State and Local Governments by FAAC for the month of March, 2018 Shared in April, 2018

KWARA STATE





KWARA STATE

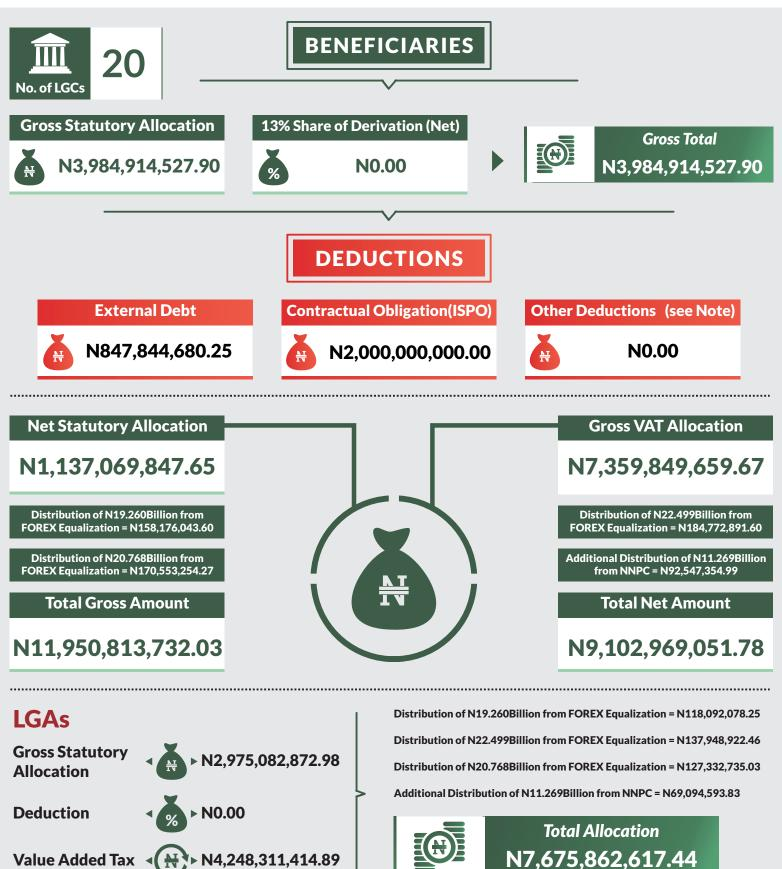


			Total Allocation
ASA	•	Ă	N142,365,816.49
BARUTEN		Ă	N221,824,956.33
EDU		Ă	N176,969,091.90
ΕΚΙΤΙ		Ă	N111,193,103.27
IFELODUN	►	Ă	N185,492,321.25
ILORIN EAST	►	Ă	N163,768,367.20
ILORIN SOUTH	►	Ă	N165,457,639.41
ILORIN WEST		Ă	N198,814,944.33
IREPODUN	•	ð	N142,120,030.24
ΚΑΙ ΑΜΑ	►	ð	N178,230,783.77
MORO	►	ð	N145,895,340.10
OFFA		Ă	N131,316,765.40
OKE-ERO		Ă	N111,962,233.85
OSIN	►	Ă	N111,711,375.64
OYUN		Ă	N126,400,732.15
PATEGI	►	ð	N148,841,456.78

Distribution of Revenue Allocation to State and Local Governments by FAAC for the month of March, 2018 Shared in April, 2018

LAGOS STATE





N4,248,311,414.89



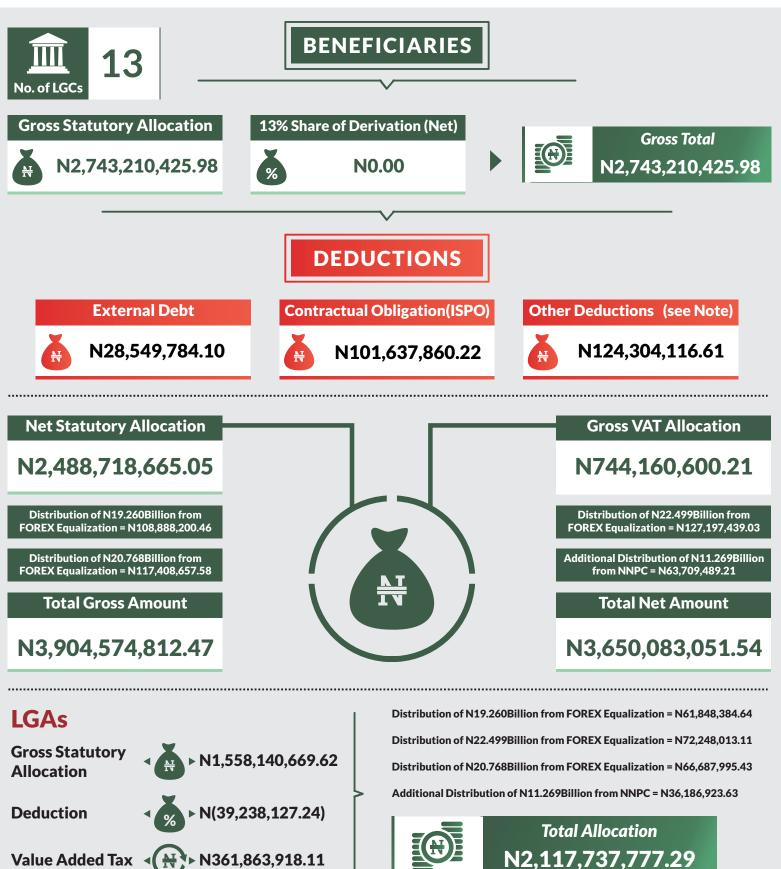
			Total Allocation
AGEGE	•	Ä	N385,385,360.29
AJEROMI/IFELODUN		Ň	N448,097,791.83
ALIMOSHO		Ň	N619,657,649.18
AMOWO-ODOFIN	►	H	N344,112,723.86
ΑΡΑΡΑ		Ă	N315,791,427.75
BADAGRY	►	H	N331,075,301.13
EPE	►	Ř	N316,731,886.10
ETI-OSA	►	Ř	N348,023,806.35
IBEJU-LEKKI	►	×.	N289,438,684.04
IFAKO/IJAYE	Þ		N376,618,028.58
IFAKO/IJAYE IKEJA	•		N376,618,028.58 N347,261,675.47
		Image: A state Image: A	
IKEJA	Þ		N347,261,675.47
IKEJA IKORODU	•		N347,261,675.47 N414,336,064.57
IKEJA IKORODU KOSOFE	 		N347,261,675.47 N414,336,064.57 N438,283,196.59
IKEJA IKORODU KOSOFE LAGOS ISLAND	 <		N347,261,675.47 N414,336,064.57 N438,283,196.59 N312,495,783.50
IKEJA IKORODU KOSOFE LAGOS ISLAND LAGOS MAINLAND	 <		N347,261,675.47 N414,336,064.57 N438,283,196.59 N312,495,783.50 N342,710,264.88



Distribution of Revenue Allocation to State and Local Governments by FAAC for the month of March, 2018 Shared in April, 2018

NASARAWA STATE





Value Added Tax < (🕂 > N361,863,918.11

NASARAWA STATE

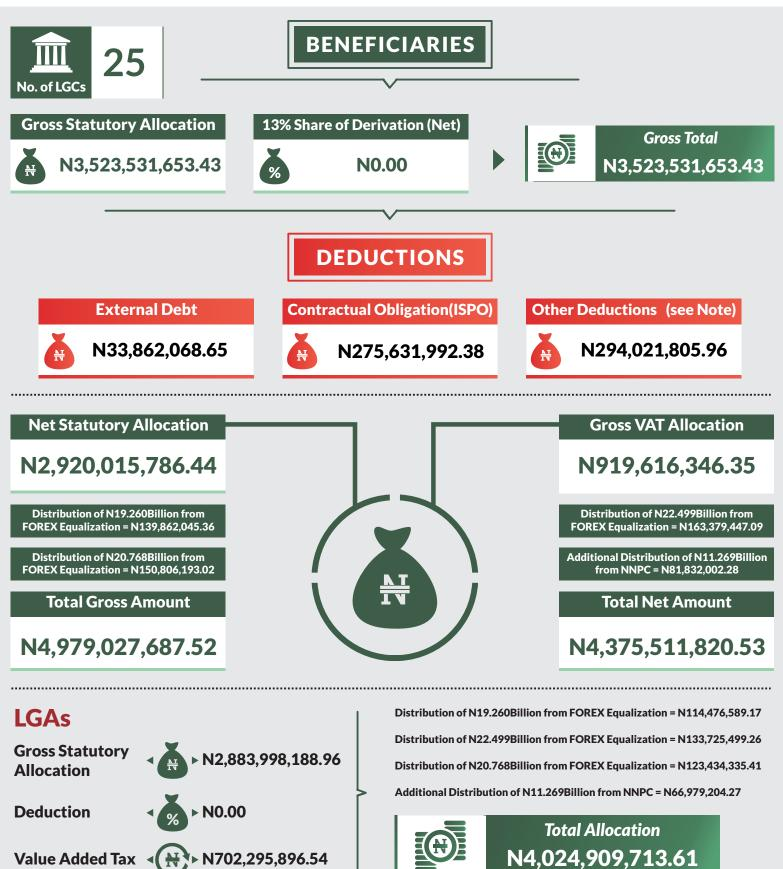


			Total Allocation
AKWANGA	•	A	N141,764,856.62
AWE	•	Ä	N156,815,908.81
DOMA		Ä	N161,645,911.93
KARU	►	Ä	N190,267,106.00
KEANA	►	Ä	N136,418,575.50
KEFFI	►	A	N130,337,727.02
ΚΟΚΟΝΑ	•	Ä	N146,849,112.32
LAFIA	►	Ä	N230,229,390.96
NASARAWA	•	ě	N207,517,790.57
NASARAWA EGGON	•	ð	N162,785,623.21
OBI	•	ð	N156,879,245.46
тото	►	Ä	N163,306,736.56
WAMBA	►	A	N132,919,792.31

Distribution of Revenue Allocation to State and Local Governments by FAAC for the month of March, 2018 Shared in April, 2018

NIGER STATE





Local Government Councils

NIGER STATE

			Total Allocation
AGAIE	►	N	N150,113,633.43
AGWARA		Ň	N128,091,424.34
BIDA	►	Ä	N151,374,714.44
BORGU	►	ě	N226,659,024.28
BOSSO	►	ĕ	N146,136,026.22
EDATI	►	ě	N153,232,840.55
GBAKO	Þ	Ř	N144,650,856.25
GURARA	Þ	Ň	N129,849,173.24
КАТСНА	Þ	Ň	N140,094,021.93
KONTAGORA	►	Ä	N153,450,746.39
LAPAI	►	Ä	N148,012,727.50
LAVUN	►	ĕ	N174,121,421.27
MAGAMA	►	ĕ	N175,900,438.15
MARIGA	►	ě	N192,673,842.17
MASHEGU	►	ě	N222,778,951.42
MINNA	►	Ä	N151,834,159.81
MOKWA	►	Ä	N197,734,776.95
ΜυγΑ	Þ	Ň	N135,866,257.44



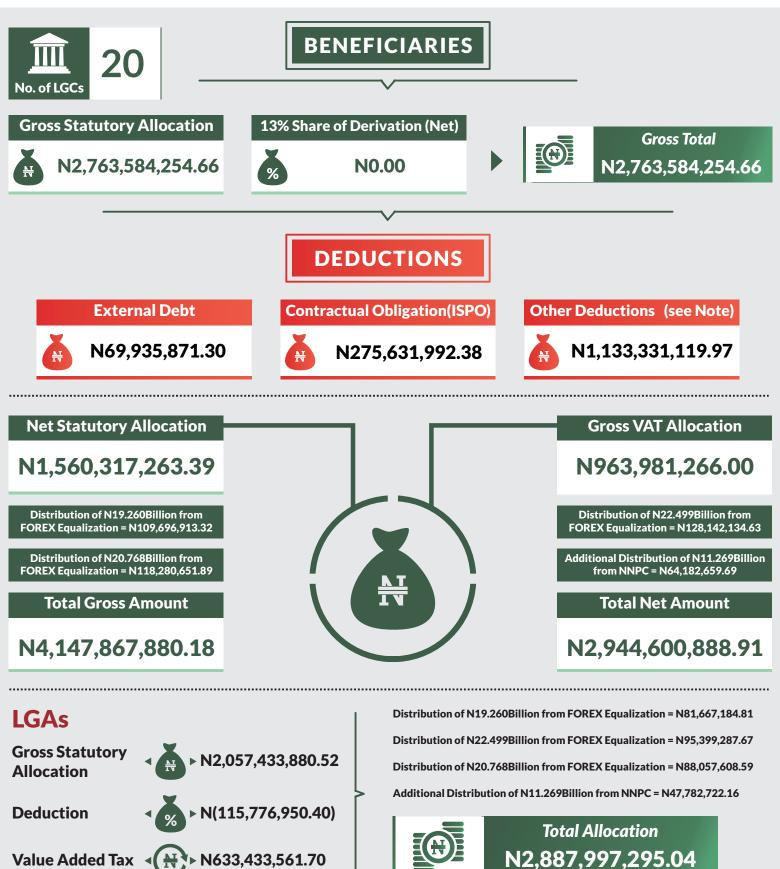
NIGER STATE



Distribution of Revenue Allocation to State and Local Governments by FAAC for the month of March, 2018 Shared in April, 2018

OGUN STATE







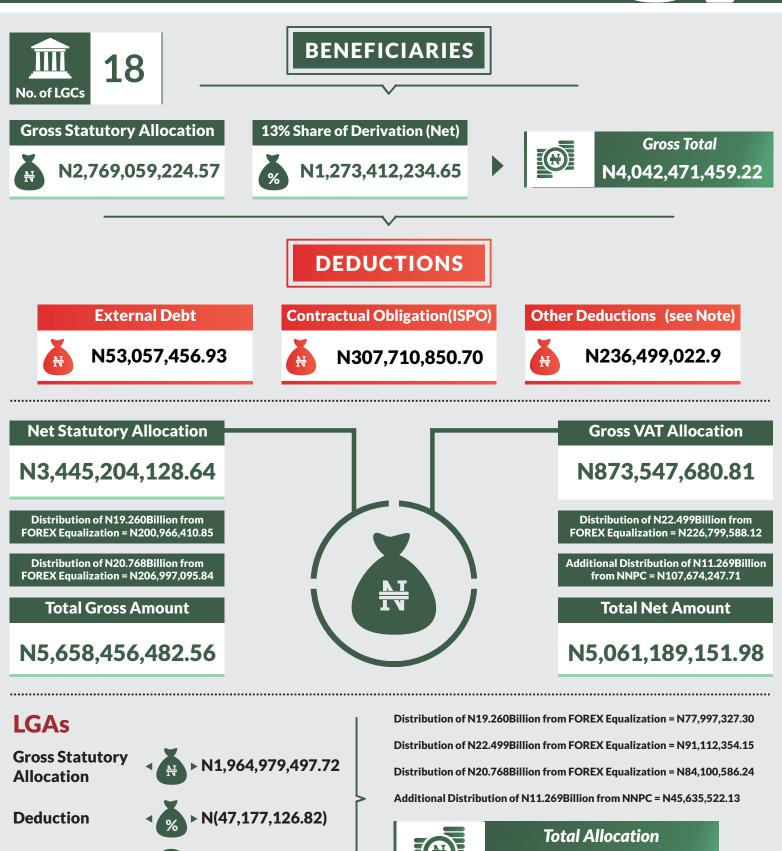
			Total Allocation
ABEOKUTA NORTH	►	Ă	N148,889,941.99
ABEOKUTA SOUTH	►	Ă	N155,790,183.10
ADO-ODO/OTA	►	Ă	N240,140,520.38
EGBADO NORTH	►	Ă	N153,001,941.08
EGBADO SOUTH	►		N138,993,475.01
EWEKORO	►	×	N104,817,036.79
REMO NORTH	►	×	N102,861,015.76
IFO	►	×	N236,253,751.59
IJEBU EAST	•	X	N134,346,096.37
	•		
IJEBU NORTH	Þ		N173,039,103.32
IJEBU NORTH IJEBU ODE	► ►		
			N173,039,103.32
IJEBU ODE			N173,039,103.32 N132,908,609.57
IJEBU ODE IKENNE))		N173,039,103.32 N132,908,609.57 N120,260,007.70
IJEBU ODE IKENNE IJEBU NORTH EAST)))		N173,039,103.32 N132,908,609.57 N120,260,007.70 N107,507,346.92
IJEBU ODE IKENNE IJEBU NORTH EAST IMEKO-AFON	 <		N173,039,103.32 N132,908,609.57 N120,260,007.70 N107,507,346.92 N121,670,754.18
IJEBU ODE IKENNE IJEBU NORTH EAST IMEKO-AFON IPOKIA	 <		N173,039,103.32 N132,908,609.57 N120,260,007.70 N107,507,346.92 N121,670,754.18 N130,621,961.60



Distribution of Revenue Allocation to State and Local Governments by FAAC for the month of March, 2018 Shared in April, 2018

ONDO STATE





Value Added Tax 🛛 📢 🕨 N543,443,549.67

N2,760,091,710.39

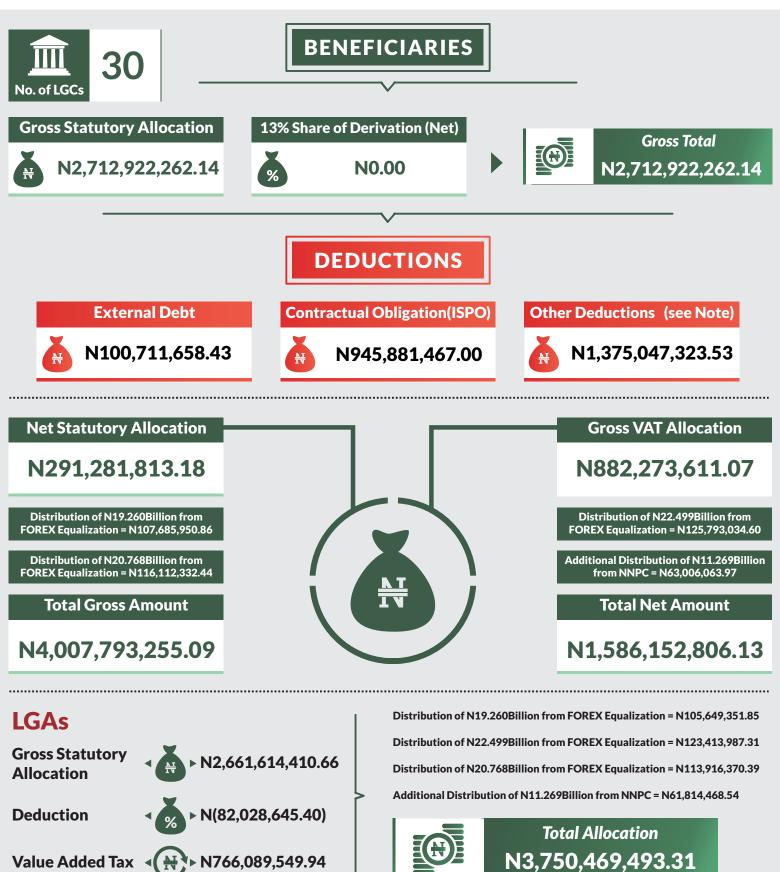


	_		Total Allocation
AKOKO NORTH EAST	•	Ň	N152,212,216.95
AKOKO NORTH WEST		Ă	N161,789,953.71
AKOKO SOUTH WEST		Ă	N165,138,260.83
ΑΚΟΚΟ SOUTH EAST	►	Ä	N121,339,244.86
AKURE NORTH	Þ	ĕ	N129,105,833.39
AKURE SOUTH	►	Ă	N198,892,694.96
IDANRE	Þ	ě	N137,604,872.10
IFEDORE	Þ	Ä	N141,309,961.14
OKITIPUPA	►	×	N167,944,105.60
ILAJE		Ä	N183,114,290.86
ESE-EDO		Ä	N139,816,834.68
ILE-OLUJI-OKEIGBO	Þ	ĕ	N144,907,760.73
IRELE	►	ě	N134,866,096.34
ODIGBO	Þ	ĕ	N167,587,860.16
ONDO EAST	Þ	Ă	N111,911,443.23
ONDO WEST	►	Ř	N184,135,611.32
OSE	Þ	ð	N146,438,178.99
owo	►	ě	N171,976,490.55

Distribution of Revenue Allocation to State and Local Governments by FAAC for the month of March, 2018 Shared in April, 2018

OSUN STATE







			Total Allocation
ATAKUMOSA EAST	►	Ä	N109,719,287.68
ATAKUMOSA WEST		Ä	N109,514,192.57
AIYEDADE	►	Ä	N136,432,118.66
AIYEDIRE	►	Ä	N119,008,889.42
BOLUWADURO	►	ĕ	N113,414,401.36
BORIPE		Ä	N130,501,961.74
EDE NORTH		Ă	N109,969,887.49
EDE SOUTH		Ä	N112,930,794.24
EGBEDORE	►	Ä	N111,313,939.49
EJIGBO	►	Ă	N127,112,318.30
IFE CENTRAL	►	Ä	N135,269,591.51
IFE EAST	►	ĕ	N153,545,433.65
IFE NORTH	►	Ă	N142,903,219.99
IFE SOUTH	►	ĕ	N126,692,731.90
IFEDAYO	►	Ă	N98,791,614.71
IFELODUN	Þ	Ä	N125,660,123.10
ILA		Ä	N111,270,076.36
ILESHA EAST	►	ě	N117,848,839.01

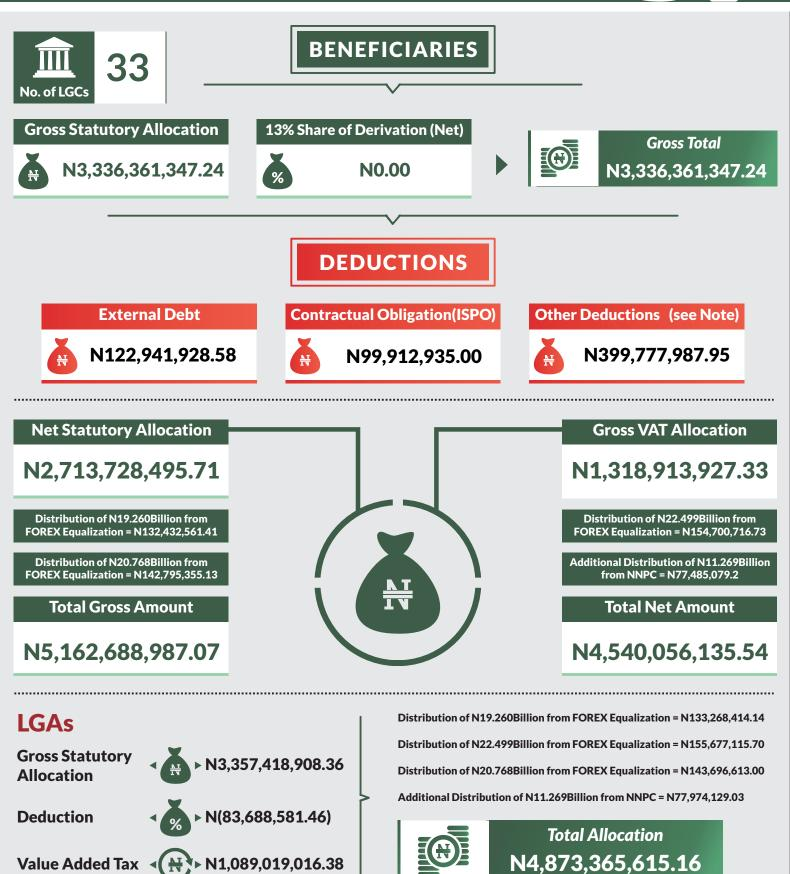


Total Allocation

ILESHA WEST	►	Ä	N123,367,005.44
IREPODUN	Þ	Ň	N123,280,256.55
IREWOLE	►	Å.	N132,941,871.52
ISOKAN		×.	N120,499,821.13
IWO	Þ	×.	N148,402,920.24
OBOKUN	Þ	×.	N123,240,765.61
ODO-OTIN	Þ	×.	N156,143,806.83
OLA-OLUWA	Þ	×.	N110,984,714.64
OLORUNDA	Þ	×.	N133,262,436.43
ORIADE		×.	N134,629,207.09
OROLU		×.	N118,849,036.77
OSOGBO	Þ	Ă	N132,968,229.89

Distribution of Revenue Allocation to State and Local Governments by FAAC for the month of March, 2018 Shared in April, 2018









			Total Allocation
AFIJIO		Ă	N134,237,447.04
AKINYELE		Ř	N155,971,169.04
ΑΤΙΒΑ		A	N152,981,786.90
ATISBO	►	×	N158,175,401.10
EGBEDA	►	Ă	N170,385,558.37
IBADAN NORTH		Ň	N175,607,266.56
IBADAN NORTH EAST		N	N188,545,768.31
IBADAN NORTH WEST	►	Ň	N138,665,317.60
IBADAN SOUTH EAST		Ň	N165,886,931.32
IBADAN SOUTH WEST	►	Ř	N172,969,051.04
IBARAPA CENTRAL	►	Ř	N124,590,515.41
IBARAPA NORTH		Ř	N128,684,716.69
IDO	►	Ř	N126,799,682.27
SAKI WEST		Ř	N186,016,029.55
IFELOJU		Ř	N128,986,986.44
IREPO	►	Ä	N134,263,046.87
ISEYIN	►	Å	N175,044,743.48
ITESIWAJU	►	Ň	N148,461,254.03



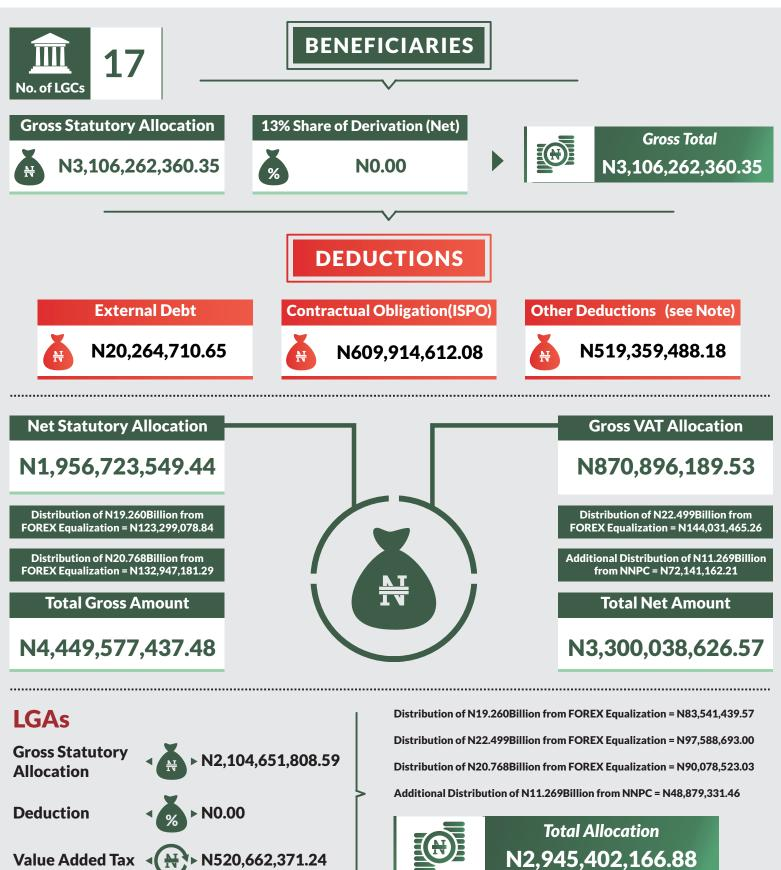


			Total Allocation
IWAJOWA	•	Ä	N137,038,282.45
OLORUNSOGO	Þ	ě	N125,026,631.78
KAJOLA	Þ	Ř	N155,677,280.80
LAGELU	Þ	Ň	N143,387,901.37
OGBOMOSHO NORTH	►	N	N150,474,006.79
OGBOMOSHO SOUTH	►	Ň	N127,554,111.78
OGO-OLUWA	►	X	N116,812,184.30
OLUYOLE	►	Å.	N155,259,488.98
ONA-ARA	►	X	N170,009,735.14
ORELOPE	►	Ň	N129,010,728.98
ORI IRE		Ň	N152,555,542.05
ΟΥΟ ΕΑՏΤ		N	N131,759,255.03
OYO WEST	Þ	Ň	N132,960,263.79
SAKI EAST	Þ	Ň	N130,884,883.63
IFEDAPO	►	×	N148,682,646.26

Distribution of Revenue Allocation to State and Local Governments by FAAC for the month of March, 2018 Shared in April, 2018

PLATEAU STATE







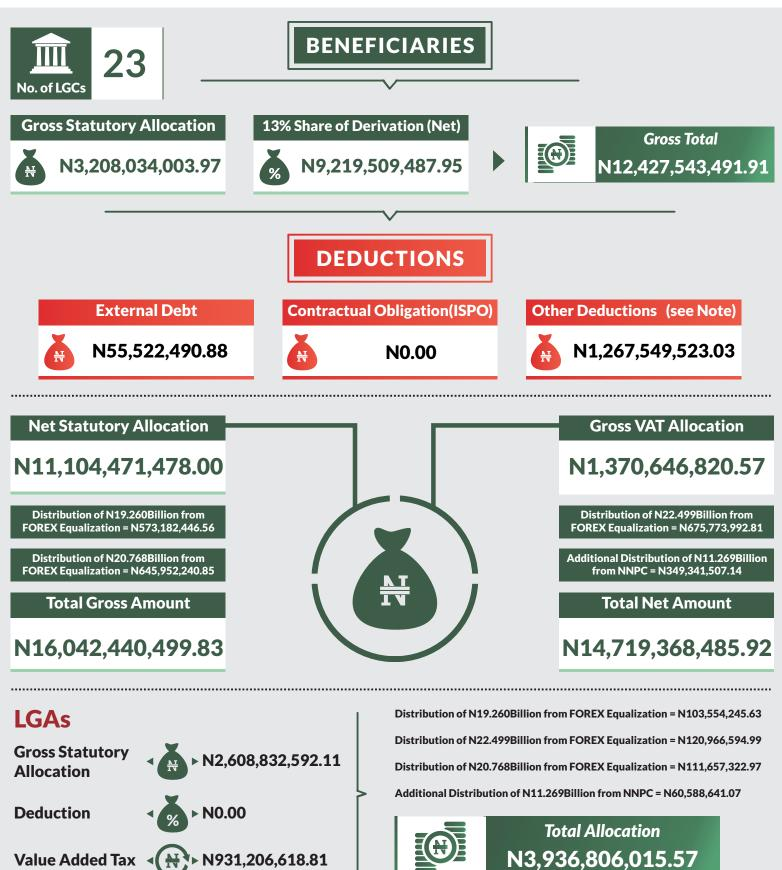


			Total Allocation
BARKIN LADI	•	Ă	N171,315,657.62
BASSA	•	Ä	N173,252,111.30
BOKKOS	•	Ř	N172,123,958.91
JOS EAST	•	Å	N132,329,974.13
JOS NORTH	•	N	N232,813,904.68
JOS SOUTH	•	×	N200,053,934.50
KANAM	•	×	N171,751,070.71
KANKE	•	×	N152,433,154.58
LANGTANG NORTH	•	X	N156,820,507.47
LANGTANG SOUTH	•	X	N148,126,653.79
MANGU	►	X	N206,193,310.17
MIKANG	•	X	N139,047,884.76
PANKSHIN	•	X	N182,862,105.02
QUAN-PAN	►	×	N182,958,418.05
RIYOM	•	Ň	N147,196,339.82
SHENDAM	►	Ň	N184,682,124.10
WASE	►	Å	N191,441,057.29

Distribution of Revenue Allocation to State and Local Governments by FAAC for the month of March, 2018 Shared in April, 2018

RIVERS STATE





RIVERS STATE



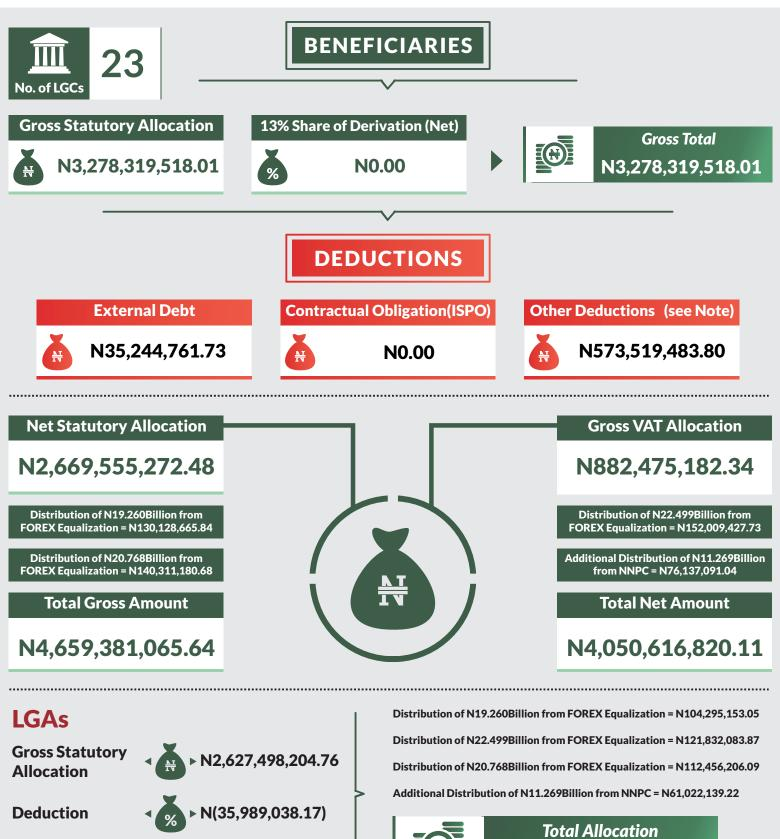
			Total Allocation
AHOADA		Ă	N144,960,723.30
AHOADA WEST	►	Ř	N176,884,785.24
AKUKUTORU		Š	N160,620,955.38
ANDONI		Ř	N172,325,376.63
ASARITORU		Ř	N163,351,516.61
BONNY	►	Ř	N163,045,105.49
DEGEMA		Ř	N175,437,275.25
ELEME	►	ĕ	N167,724,450.05
EMOHUA	►	Ř	N162,417,339.63
ETCHE	►		N186,581,292.77
ETCHE GONAKA	► ►		N186,581,292.77 N169,513,673.47
GONAKA			N169,513,673.47
GONAKA IKWERRE	•		N169,513,673.47 N161,628,441.89
GONAKA IKWERRE KHANA	•		N169,513,673.47 N161,628,441.89 N191,004,220.71
GONAKA IKWERRE KHANA OBIO/AKPOR	 <		N169,513,673.47 N161,628,441.89 N191,004,220.71 N234,161,967.06
GONAKA IKWERRE KHANA OBIO/AKPOR OBUA/ODUAL			N169,513,673.47 N161,628,441.89 N191,004,220.71 N234,161,967.06 N188,670,367.87



Distribution of Revenue Allocation to State and Local Governments by FAAC for the month of March, 2018 Shared in April, 2018

SOKOTO STATE





Federation Account Allocation Committee (FAAC) April 2018 Disbursement

Value Added Tax < (1 No42,303,861.71

N3,633,418,610.54

SOKOTO STATE



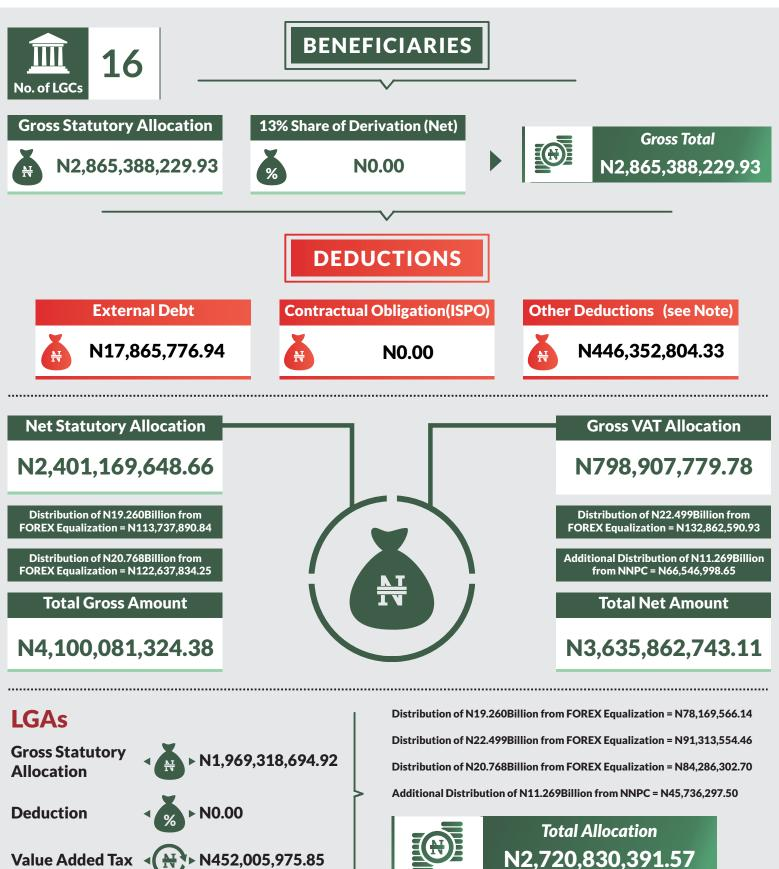
			Total Allocation
BINJI	►	Ă	N135,583,707.22
BODINGA	►	Ă	N155,399,642.90
DANGE-SHUNI	►	Ă	N166,506,561.11
GADA	►	Ă	N181,589,028.70
GORONYO	•	Ă	N168,721,188.44
GUDU	►	ĕ	N150,248,457.94
GWADABAWA	►	Ă	N176,602,923.78
ILLELA	►	ð	N150,314,090.76
ISA	►	Ä	N166,483,737.09
KEBBE	►	ð	N151,494,067.52
KWARE	►	ð	N142,796,735.12
RABAH	►	ð	N166,220,366.44
SABON BIRNI	►	ð	N176,658,141.03
SHAGARI	►	Ă	N158,980,947.97
SILAME	►	ð	N141,950,387.93
SOKOTO NORTH	►	Ä	N162,929,631.21
SOKOTO SOUTH	Þ	ð	N159,575,103.99
TAMBUWAL	►	Ä	N177,085,656.85



Distribution of Revenue Allocation to State and Local Governments by FAAC for the month of March, 2018 Shared in April, 2018

TARABA STATE





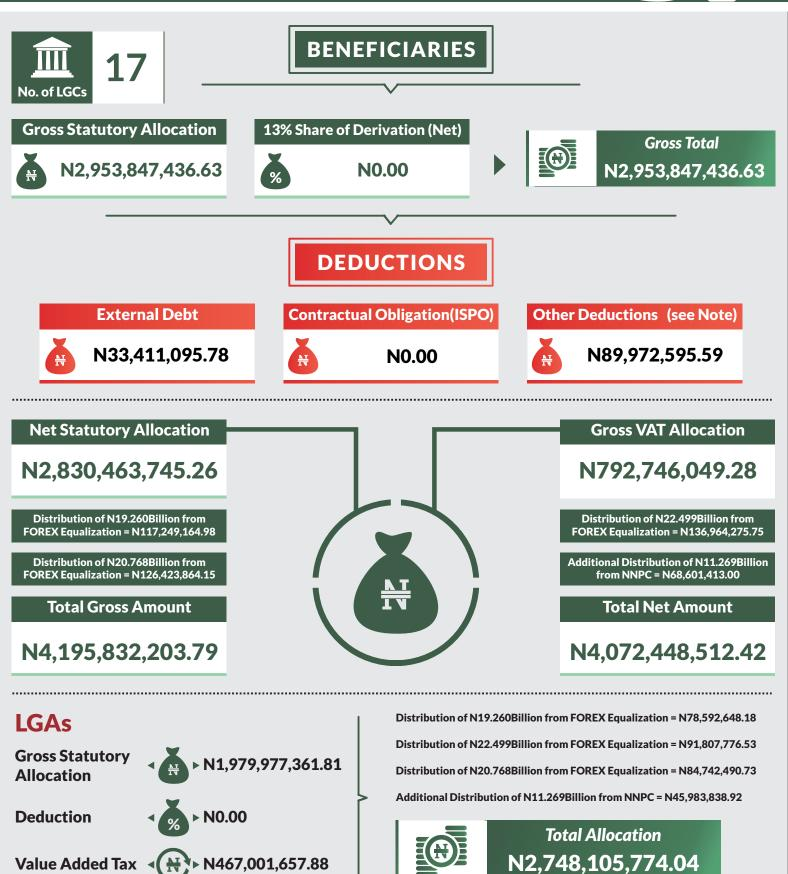
TARABA STATE



			Total Allocation
ARDO KOLA	•	Ř	N138,538,132.36
BALI	•	Ň	N226,770,812.71
DONGA		Ň	N161,316,989.35
GASHAKA		Ň	N184,453,395.59
GASSOL	•	×	N206,736,211.16
IBI	•	Ň	N144,080,150.67
JALINGO	•	Ň	N142,884,087.17
KARIM LAMIDU		Ň	N209,684,437.32
KURMI		Ň	N152,018,763.84
LAU	►	Ň	N142,588,744.23
SARDAUNA	►	Ň	N207,986,463.74
ТАКИМ	•	N	N166,160,764.03
USSA		Ň	N145,319,872.01
WUKARI	•	N	N204,549,577.06
YORRO	►	N	N137,937,467.52
ZING		N	N149,804,522.82

Distribution of Revenue Allocation to State and Local Governments by FAAC for the month of March, 2018 Shared in April, 2018

YOBE STATE





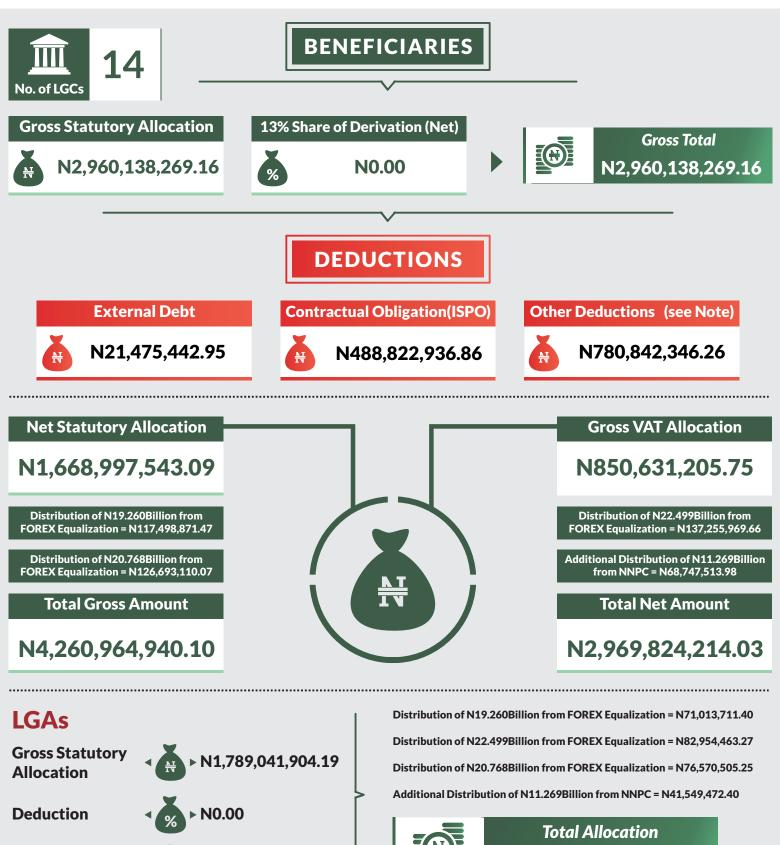


			Total Allocation
BADE	►	Ř	N154,307,258.70
BURSARI	►	Ä	N165,959,306.65
DAMATURU	•	Ă	N141,884,274.17
FIKA	►	Ř	N158,868,622.31
FUNE		×.	N221,635,374.33
GEIDAM	►	Ä	N181,430,570.84
GUJBA		Ň	N167,676,170.29
GULAMI	►	×	N147,627,272.77
JAKUSKO		A	N194,142,227.48
KARASUWA	►	Ä	N139,301,134.65
MACHINA	•	ě	N131,775,660.41
NANGERE		Ä	N141,207,812.09
NGURU		AN I	N155,216,525.66
POTISKUM	►	Ă	N171,285,192.47
TARMUA		Ä	N153,404,355.78
YUNUSARI		×	N161,796,459.98
YUSUFARI	►	Ă	N160,587,555.45

Distribution of Revenue Allocation to State and Local Governments by FAAC for the month of March, 2018 Shared in April, 2018

ZAMFARA STATE





Value Added Tax 🛛 📢 👫 N455,878,488.97

N2,517,008,545.48





			Total Allocation
ΑΝΚΑ	►	Ă	N153,848,314.60
BAKURA		Ă	N152,513,966.37
BUKKUYUM		H	N176,114,224.56
BUNGUDU		H	N193,924,098.99
GUMMI	►	H	N169,989,073.97
GUSAU	►	×	N234,816,692.94
KAURA NAMODA	►	K	N182,209,505.47
KIYAWA	►	K	N162,411,101.14
MARADUN	►	K	N175,140,199.26
MARU	►	Ä	N226,062,689.96
SHINKAFI	►	Ä	N145,299,137.58
TALATA MAFARA	►	Ä	N168,476,979.93
TSAFE	►	Ă	N179,686,546.38
ZURMI		H	N196,516,014.34

Appendix

Federal Ministry of Finance, Abuja

Summary of Gross Revenue Allocation by Federation Account Allocation Committee for the Month of March, 2018 Shared in April, 2018

S/n	Beneficiaries	Statutory	Distribution of '#19.260Billion from FOREX Equalization	Distribution of 22.499Billion from FOREX Equalization	Distribution of ₩20.768Billion from FOREX Equalization	Additional Distribution of ¥ ^{11.269Billion from} NNPC	VAT	Total
		*	¥	*	Ħ	¥	¥	¥
1	FGN (see Table II)	222,391,737,172.25	8,827,553,230.79	10,311,880,984.74	9,518,305,657.99	5,164,920,577.94	12,052,838,065.77	268,267,235,689.49
2	State (see Table III)	112,800,061,071.42	4,477,452,967.48	5,230,323,840.40	4,827,811,829.56	2,619,716,739.61	40,176,126,885.91	170,131,493,334.38
3	LGCs (see Table IV)	86,964,118,939.79	3,451,928,560.26	4,032,360,445.82	3,722,040,557.22	2,019,691,797.75	28,123,288,820.14	128,313,429,120.98
4	13% Derivation Fund	46,389,394,837.87	2,503,909,791.50	2,924,935,040.49	2,699,839,707.84	1,465,014,695.39	-	55,983,094,073.09
5	Cost of Collection - NCS	3,667,895,515.92	-	-	-	-	473,428,297.30	4,141,323,813.22
6	Cost of Collections - FIRS	2,623,883,392.29	-	-	-	-	2,874,582,276.53	5,498,465,668.82
7	Cost of Collection - DPR	3,672,425,803.48		-		-		3,672,425,803.48
8	Refund FIRS/NCS	2,089,970,523.14					-	2,089,970,523.14
	Total	480,599,487,256.17	19,260,844,550.03	22,499,500,311.45	20,767,997,752.61	11,269,343,810.69	83,700,264,345.65	638,097,438,026.60

Distribution of Revenue Allocation to FGN by Federation Account Allocation Committee for the Month of March, 2018 Shared in April, 2018

	1	2	3	4= 2-3	5	6	7	8	9	10 (4 + 5 +6+7+8+9)
S/n	Beneficiaries	Gross Statutory Allocation	Less Deductions	Net Statutory Allocation	Distribution of #19.260Billion from FOREX Equalization	Distribution of #22.499Billion from FOREX Equalization	Distribution of #20.768Billion from FOREX Equalization	Additional Distribution of ¥11.269Billion from NNPC	VAT	Total Net Amount
		×	¥	×	¥	#	×	¥	×	×
1	FGN (CRF Account)	204,745,619,833.98	19,148,925,368.32	185,596,694,465.66	8,127,113,357.89	9,493,664,156.41	8,763,056,651.71	4,755,099,620.92	11,249,315,528.05	227,984,943,780.65
2	Share of Derivation & Ecology	4,221,559,171.83		4,221,559,171.83	167,569,347.59	195,745,652.71	180,681,580.45	98,043,291.15	-	4,863,599,043.73
3	Stabilization	2,110,779,585.92		2,110,779,585.92	83,784,673.79	97,872,826.35	90,340,790.52	49,021,645.58	-	2,431,799,522.16
4	Development of Natural Resources	7,092,219,408.68		7,092,219,408.68	281,516,503.94	328,852,696.55	303,545,055.15	164,712,729.14		8,170,846,393.46
5	FCT-Abuja	4,221,559,171.83	36,612,916.09	4,184,946,255.74	167,569,347.59	195,745,652.71	180,681,580.45	98,043,291.15	803,522,537.72	5,630,508,665.36
	Sub-total	222,391,737,172.25	19,185,538,284.41	203,206,198,887.84	8,827,553,230.80	10,311,880,984.73	9,518,305,658.28	5,164,920,577.94	12,052,838,065.77	249,081,697,405.37

Source: Office of the Accountant-General of the Federation

The above information is also available on the Federal Ministry of Finance website www.fmf.gov.ng and Office of Accountant-General of the Federation website www.oagf.gov.ng. In addition, you would find on these websites details of the Capital and Recurrent allocations to all arms of Government including Federal Ministries and Agencies. The Budget Office website www.budgetoffice.gov.ng also contains information about the Budget.

Kemi Adeosun

Hon. Minister of Finance Abuja. Nigeria.

Table III

Distribution of Revenue Allocation to State Governments by Federation Account Allocation Committee for the month of March, 2018 Shared in April, 2018

1	2	3	4	5	6=4+5	7	8	9	10=6-(7+8+9)	11	12	13	14	15	16=6+11+12+13+14	17=10+11+12+13+14+15	5
S/n	Beneficiaries	No. of LGCs	Gross Statutory Allocation	13% Share of Derivation (Net)	Gross Total	External Debt	Deductions Contractual Obligation (ISPO)	Other Deductions (see Note)	Net Statutory Allocation	Distribution of ₩19.260Billion from FOREX Equalization	Distribution of ₩22.499Billion from FOREX Equalization	Distribution of ₩20.768Billion from FOREX Equalization	Additional Distribution of '₩11.269Billion from NNPC	Gross VAT Allocation	Total Gross Amount	Total Net Amount	S/n
			#	₩	#	¥	#	#	#	*	*	Ħ	₩	¥	Ħ	#	
1	ABIA	17	2,785,409,725.00	598,395,969.86	3,383,805,694.86	38,081,181.00	0.00	432,102,232.26	2,913,622,281.60	145,475,261.44	169,734,688.84	158,695,342.06	85,785,755.34	831,463,946.12	4,774,960,688.66	4,304,777,275.40) 1
2	ADAMAWA	21	2,963,196,950.56	-	2,963,196,950.56	34,494,617.66	0.00	461,215,592.50	2,467,486,740.40	117,620,281.88	137,397,794.89	126,824,020.80	68,818,550.10	850,291,966.20	4,264,149,564.43	3,768,439,354.27	2
3	AKWA IBOM	31	2,990,733,706.95	11,578,503,049.11	14,569,236,756.06	123,674,997.53	0.00	1,104,688,998.27	13,340,872,760.26	747,930,825.06	905,557,490.19	821,098,686.65	448,896,881.59	951,814,064.56	18,444,534,704.10	17,216,170,708.30) 3
4	ANAMBRA	21	2,957,645,749.93	-	2,957,645,749.93	37,508,528.23	0.00	89,972,595.59	2,830,164,626.11	117,399,934.13	137,140,396.29	126,586,430.93	68,689,626.65	977,329,396.69	4,384,791,534.62	4,257,310,410.80	, 4
5	BAUCHI	20	3,558,146,929.92	-	3,558,146,929.92	60,256,569.81	201,255,000.00	597,418,008.62	2,699,217,351.49	141,236,054.12	164,984,491.48	152,287,717.55	82,635,922.23	969,823,653.53	5,069,114,768.83	4,210,185,190.40) 5
6	BAYELSA	8	2,632,017,388.05	9,268,209,315.28	11,900,226,703.33	29,964,760.70	421,546,663.22	1,191,608,913.56	10,257,106,365.85	580,365,127.27	679,809,192.40	633,132,824.30	327,906,270.69	741,380,102.83	14,862,820,220.82	13,219,699,883.34	6
7	BENUE	23	3,335,992,759.76	-	3,335,992,759.76	21,500,012.53	103,855,987.23	423,541,958.63	2,787,094,801.37	132,417,930.80	154,683,626.03	142,779,579.69	77,476,519.01	928,703,407.46	4,772,053,822.75	4,223,155,864.36	, 7
8	BORNO	27	3,695,801,883.30	-	3,695,801,883.30	16,388,404.87	0.00	323,071,065.26	3,356,342,413.17	146,700,089.99	171,367,289.31	158,179,311.98	85,832,879.59	922,561,282.78	5,180,442,736.95	4,840,983,266.82	. 8
9	CROSS RIVER	18	2,991,243,750.76	-	2,991,243,750.76	262,644,574.38	633,134,951.92	665,694,354.44	1,429,769,870.02	118,733,563.45	138,698,271.56	128,024,416.19	69,469,920.95	843,838,701.26	4,290,008,624.17	2,728,534,743.43	; 9
10	DELTA	25	3,020,321,539.81	12,486,325,630.10	15,506,647,169.91	25,614,092.78	1,098,907,642.20	1,177,175,865.26	13,204,949,569.67	832,873,578.01	958,282,506.11	860,289,686.20	493,973,987.31	1,049,021,029.00	19,701,087,956.53	17,399,390,356.29	10
11	EBONYI	13	2,661,240,887.46	-	2,661,240,887.46	34,012,816.72	0.00	301,172,232.50	2,326,055,838.23	105,634,525.33	123,396,667.75	113,900,383.70	61,805,793.67	795,340,480.89	3,861,318,738.80	3,526,133,689.58	3 11
12	EDO	18	2,781,423,242.90	1,733,908,919.39	4,515,332,162.29	65,767,212.71	0.00	393,356,922.11	4,056,208,027.47	197,671,273.01	224,404,075.02	204,757,046.86	113,528,450.80	969,737,786.95	6,225,430,794.93	5,766,306,660.11	l 12
13	EKITI	16	2,659,739,164.73	-	2,659,739,164.73	50,257,868.07	499,654,808.01	424,531,814.40	1,685,294,674.25	105,574,916.39	123,327,035.73	113,836,110.38	61,770,917.02	779,829,230.07	3,844,077,374.32	2,869,632,883.84	13
14	ENUGU	17	2,991,501,915.29	-	2,991,501,915.29	50,370,063.83	0.00	206,468,378.89	2,734,663,472.57	118,743,810.96	138,710,242.15	128,035,465.56	69,475,916.68	881,245,589.91	4,327,712,940.56	4,070,874,497.84	14
15	GOMBE	11	2,801,870,088.00	-	2,801,870,088.00	32,311,814.59	361,446,152.47	302,954,928.64	2,105,157,192.30	111,216,620.10	129,917,375.75	119,919,275.11	65,071,826.22	766,078,913.51	3,994,074,098.69	3,297,361,202.99	9 15
16	IMO	27	3,092,772,544.53	231,130,231.53	3,323,902,776.06	48,261,551.15	0.00	822,267,522.07	2,453,373,702.84	149,505,374.57	164,012,135.57	165,284,646.67	78,566,936.57	927,412,650.03	4,808,684,519.47	3,938,155,446.25	, 16
17	JIGAWA	27	3,326,563,770.24	-	3,326,563,770.24	26,900,978.82	0.00	163,223,611.96	3,136,439,179.46	132,043,659.22	154,246,421.76	142,376,021.51	77,257,536.14	986,094,822.49	4,818,582,231.37	4,628,457,640.59	9 17
18	KADUNA	23	3,897,456,370.94	-	3,897,456,370.94	187,188,131.13	0.00	203,254,936.77	3,507,013,303.04	154,704,504.84	180,717,623.56	166,810,069.02	90,516,189.44	1,224,340,480.17	5,714,545,237.97	5,324,102,170.07	7 18
19	KANO	44	4,718,304,840.37	-	4,718,304,840.37	55,426,336.83	0.00	482,958,816.28	4,179,919,687.26	187,287,026.34	218,778,802.59	201,942,159.49	109,579,924.47	1,528,621,291.87	6,964,514,045.13	6,426,128,892.02	. 19
20	KATSINA	34	3,656,551,968.55	-	3,656,551,968.55	106,524,126.01	0.00	632,384,427.05	2,917,643,415.49	145,142,115.23	169,547,345.57	156,499,426.34	84,921,322.83	1,103,195,104.31	5,315,857,282.83	4,576,948,729.77	7 20
21	KEBBI	21	3,140,996,383.71	-	3,140,996,383.71	38,695,926.33	0.00	264,239,440.81	2,838,061,016.57	124,677,801.11	145,642,015.72	134,433,788.01	72,947,839.99	874,796,994.28	4,493,494,822.81	4,190,559,455.67	7 21
22	KOGI	21	3,287,674,977.07	-	3,287,674,977.07	25,111,709.41	246,132,000.00	328,540,878.15	2,687,890,389.51	130,500,018.73	152,443,222.54	140,711,591.78	76,354,366.21	850,247,913.69	4,637,932,090.01	4,038,147,502.45	5 22
23	KWARA	16	2,647,881,019.63	-	2,647,881,019.63	38,446,982.48	0.00	385,998,701.71	2,223,435,335.44	105,104,222.61	122,777,196.15	113,328,585.01	61,495,518.40	794,311,758.63	3,844,898,300.43	3,420,452,616.24	1 23
24	LAGOS	20	3,984,914,527.90	-	3,984,914,527.90	847,844,680.25	2,000,000,000.00	-	1,137,069,847.65	158,176,043.60	184,772,891.60	170,553,254.27	92,547,354.99	7,359,849,659.67	11,950,813,732.03	9,102,969,051.78	3 24
25	NASSARAWA	13	2,743,210,425.98	-	2,743,210,425.98	28,549,784.10	101,637,860.22	124,304,116.61	2,488,718,665.05	108,888,200.46	127,197,439.03	117,408,657.58	63,709,489.21	744,160,600.21	3,904,574,812.47	3,650,083,051.54	1 25
26	NIGER	25	3,523,531,653.43	-	3,523,531,653.43	33,862,068.65	275,631,992.38	294,021,805.96	2,920,015,786.44	139,862,045.36	163,379,447.09	150,806,193.02	81,832,002.28	919,616,346.35	4,979,027,687.52	4,375,511,820.53	; 26
27	OGUN	20	2,763,584,254.66	-	2,763,584,254.66	69,935,871.30	0.00	1,133,331,119.97	1,560,317,263.39	109,696,913.32	128,142,134.63	118,280,651.89	64,182,659.69	963,981,266.00	4,147,867,880.18	2,944,600,888.91	L 27
28	ONDO	18	2,769,059,224.57	1,273,412,234.65	4,042,471,459.22	53,057,456.93	307,710,850.70	236,499,022.95	3,445,204,128.64	200,966,410.85	226,799,588.12	206,997,095.84	107,674,247.71	873,547,680.81	5,658,456,482.56	5,061,189,151.98	3 28
29	OSUN	30	2,712,922,262.14		2,712,922,262.14	100,711,658.43	945,881,467.00	1,375,047,323.53	291,281,813.18	107,685,950.86	125,793,034.60	116,112,332.44	63,006,063.97	882,273,611.07	4,007,793,255.09	1,586,152,806.13	3 29
30	OYO	33	3,336,361,347.24	-	3,336,361,347.24	122,941,928.58	99,912,935.00	399,777,987.95	2,713,728,495.71	132,432,561.41	154,700,716.73	142,795,355.13	77,485,079.24	1,318,913,927.33	5,162,688,987.07	4,540,056,135.54	1 30
31	PLATEAU	17	3,106,262,360.35		3,106,262,360.35	20,264,710.65	609,914,612.08	519,359,488.18	1,956,723,549.44	123,299,078.84	144,031,465.26	132,947,181.29	72,141,162.21	870,896,189.53	4,449,577,437.48	3,300,038,626.57	7 31
32	RIVERS	23	3,208,034,003.97	9,219,509,487.95	12,427,543,491.91	55,522,490.88	0.00	1,267,549,523.03	11,104,471,478.00	573,182,446.56	675,773,992.81	645,952,240.85	349,341,507.14	1,370,646,820.57	16,042,440,499.83	14,719,368,485.92	2 32
33	SOKOTO	23	3,278,319,518.01	-	3,278,319,518.01	35,244,761.73	0.00	573,519,483.80	2,669,555,272.48	130,128,665.84	152,009,427.73	140,311,180.68	76,137,091.04	882,475,182.34	4,659,381,065.64	4,050,616,820.11	L 33
34	TARABA	16	2,865,388,229.93		2,865,388,229.93	17,865,776.94	0.00	446,352,804.33	2,401,169,648.66	113,737,890.84	132,862,590.93	122,637,834.25	66,546,998.65	798,907,779.78	4,100,081,324.38	3,635,862,743.11	L 34
35	YOBE	17	2,953,847,436.63	-	2,953,847,436.63	33,411,095.78	0.00	89,972,595.59	2,830,463,745.26	117,249,164.98	136,964,275.75	126,423,864.15	68,601,413.00	792,746,049.28	4,195,832,203.79	4,072,448,512.42	2 35
36	ZAMFARA	14	2,960,138,269.16	-	2,960,138,269.16	21,475,442.95	488,822,936.86	780,842,346.26	1,668,997,543.09	117,498,871.47	137,255,969.66	126,693,110.07	68,747,513.98	850,631,205.75	4,260,964,940.10	2,969,824,214.03	3 36
	Total (Stat	es)	112,800,061,071.42	46,389,394,837.87	159,189,455,909.29	2,850,090,984.74	8,395,445,859.29	18,618,419,813.89	129,325,499,251.37	6,981,362,758.98	8,155,258,880.90	7,527,651,537.25	4,084,731,435.00	40,176,126,885.91	226,114,587,407.33	196,250,630,749.41	

Note: Other Deductions cover; National Water Rehabilitation Projects, National Agricultural Technology Support Programme, Payment for Fertilizer, State Water Supply Project, State Agricultural Project and National Fadama Project Source: Office of the Accountant-General of the Federation

Distribution of Revenue Allocation to Local Government Councils by Federation Account Allocation Committee for the Month of March, 2018 Shared in April, 2018

State	S/n	Local Government Councils	Gross Statutory Allocation	Deduction	Distribution of ¥19.260Billion from FOREX Equalization	Distribution of ¥22.499Billion from FOREX Equalization	Distribution of ¥20.768Billion from FOREX Equalization	Additional Distribution of ¥11.269Billion from NNPC	Value Added Tax	Total Allocation
			=N=	=N=	=N=	=N=	=N=	=N=	=N=	=N=
	1	ABA NORTH	92,473,776.67	-	3,670,627.32	4,287,832.77	3,957,852.40	2,147,650.44	25,526,952.23	132,064,691.83
	2	ABA SOUTH	154,280,449.74	-	6,123,963.51	7,153,690.40	6,603,161.14	3,583,074.98	44,595,976.31	222,340,316.08
	3	AROCHUKWU	108,553,282.65	-	4,308,882.57	5,033,408.82	4,646,050.87	2,521,087.75	29,307,316.15	154,370,028.81
	4	BENDE	110,604,038.06	-	4,390,284.67	5,128,498.44	4,733,822.64	2,568,715.36	30,627,652.76	158,053,011.94
	5	IKWUANO	100,671,336.55	-	3,996,018.89	4,667,938.00	4,308,705.73	2,338,034.07	27,365,658.84	143,347,692.08
	6	ISIALA NGWA NORTH	103,967,469.17	-	4,126,854.62	4,820,773.39	4,449,779.31	2,414,584.86	28,314,456.77	148,093,918.11
	7	ISIALA NGWA SOUTH	100,876,292.30		4,004,154.34	4,677,441.41	4,317,477.78	2,342,794.05	27,170,908.44	143,389,068.32
	8	ISUIKWUATO	98,360,675.23	-	3,904,300.17	4,560,797.04	4,209,810.06	2,284,370.28	25,946,108.62	139,266,061.39
ABIA	9	NNEOCHI	106,117,161.48	-	4,212,183.89	4,920,450.52	4,541,785.55	2,464,510.23	28,928,906.05	151,184,997.72
	10	OBIOMA NGWA	107,687,447.00	-	4,274,514.34	4,993,261.67	4,608,993.34	2,500,979.21	29,984,391.76	154,049,587.32
	11	OHAFIA	117,764,837.06	-	4,674,523.35	5,460,531.04	5,040,302.89	2,735,020.82	33,824,247.68	169,499,462.83
	12	OSISIOMA	113,386,603.21	-	4,500,735.00	5,257,520.68	4,852,915.67	2,633,338.84	32,286,497.04	162,917,610.45
	13	UGWUNAGBO	86,584,511.25		3,436,860.52	4,014,758.76	3,705,793.45	2,010,875.63	24,027,898.51	123,780,698.12
	14	UKWA EAST	81,810,536.52		3,247,363.75	3,793,398.65	3,501,468.64	1,900,002.80	22,596,172.62	116,848,942.98
	15	UKWA WEST	85,188,732.00	-	3,381,456.87	3,950,039.14	3,646,054.48	1,978,459.45	24,385,754.64	122,530,496.57
	16	UMUAHIA NORTH	126,988,928.04	-	5,040,661.75	5,888,234.56	5,435,091.46	2,949,245.04	32,348,460.34	178,650,621.19
	17	UMUAHIA SOUTH	109,725,883.29	-	4,355,427.44	5,087,780.08	4,696,237.86	2,548,320.72	27,400,437.85	153,814,087.24
ABIA TOTAL			1,805,041,960.21	-	71,648,812.99	83,696,355.37	77,255,303.28	41,921,064.53	494,637,796.61	2,574,201,292.99
	1	DEMSA	112,527,473.73	-	4,466,632.96	5,217,684.48	4,816,145.17	2,613,386.05	29,474,485.35	159,115,807.74
	2	FUFORE	137,468,894.45	-	5,456,650.50	6,374,170.63	5,883,631.17	3,192,636.25	31,104,095.97	189,480,078.96
	3	GANYE	117,054,803.00	-	4,646,339.46	5,427,608.11	5,009,913.62	2,718,530.68	28,500,190.85	163,357,385.73
	4	GIREI	102,483,166.62	-	4,067,937.15	4,751,949.11	4,386,251.56	2,380,112.78	26,445,275.72	144,514,692.94
	5	GOMBI	101,410,765.83		4,025,369.58	4,702,223.93	4,340,353.10	2,355,206.89	27,435,844.63	144,269,763.95
	6	GUYUK	108,422,722.05	-	4,303,700.14	5,027,354.97	4,640,462.91	2,518,055.55	29,325,845.76	154,238,141.39
	7	HONG	118,098,339.81	-	4,687,761.31	5,475,994.93	5,054,576.71	2,742,766.23	28,803,919.50	164,863,358.48
	8	JADA	123,540,715.12		4,903,789.38	5,728,347.50	5,287,508.89	2,869,162.27	28,764,559.55	171,094,082.71
	9	YOLA-NORTH	107,412,505.07		4,263,600.88	4,980,513.14	4,597,225.90	2,494,593.84	30,559,204.71	154,307,643.54
	10	LAMURDE	96,173,772.56		3,817,493.88	4,459,394.53	4,116,211.22	2,233,580.72	25,409,017.92	136,209,470.84
ADAMAWA	11	MADAGALI	97,734,057.32	-	3,879,427.38	4,531,741.96	4,182,990.98	2,269,817.44	26,736,527.33	139,334,562.41
	12	MAIHA	95,687,933.90		3,798,209.15	4,436,867.12	4,095,417.46	2,222,297.40	25,313,300.30	135,554,025.31
	13	MAYO-BELWA	110,952,216.53		4,404,105.16	5,144,642.81	4,748,724.59	2,576,801.61	27,839,691.02	155,666,181.72
	14	МІСНІКА	107,561,602.97		4,269,519.13	4,987,426.52	4,603,607.25	2,498,056.55	27,970,669.86	151,890,882.29
	15	MUBI NORTH	102,639,649.54	-	4,074,148.53	4,759,204.92	4,392,948.99	2,383,747.01	27,715,704.15	145,965,403.14
	16	MUBI SOUTH	95,621,661.14	-	3,795,578.53	4,433,794.18	4,092,581.00	2,220,758.25	26,381,504.15	136,545,877.26
	17	NUMAN	90,874,716.42		3,607,154.68	4,213,687.40	3,889,413.06	2,110,513.18	24,078,133.08	128,773,617.82
	18	SHELLENG	102,946,093.28		4,086,312.42	4,773,414.14	4,406,064.70	2,390,863.99	27,594,972.16	146,197,720.69
	19	SONG	129,580,091.13	-	5,143,514.62	6,008,381.85	5,545,992.54	3,009,423.32	30,224,675.23	179,512,078.69
	20	TOUNGO	111,021,742.24	-	4,406,864.89	5,147,866.59	4,751,700.27	2,578,416.30	21,746,492.76	149,653,083.06
	21	YOLA-SOUTH	107,588,444.36	-	4,270,584.56	4,988,671.11	4,604,756.06	2,498,679.93	30,339,801.59	154,290,937.61
ADAMAWA TO			2,276,801,367.07		90,374,694.31	105,570,939.92	97,446,477.15	52,877,406.25	581,763,911.58	3,204,834,796.27

	1	ABAK	103,310,340.76	-	4,100,770.76	4,790,303.60	4,421,654.39	2,399,323.43	27,497,520.67	146,519,913.60
	2	EASTERN OBOLO	80,664,556.99	-	3,201,875.57	3,740,261.76	3,452,421.02	1,873,388.08	22,763,054.56	115,695,558.00
	3	EKET	106,500,067.20	-	4,227,382.83	4,938,205.13	4,558,173.81	2,473,402.99	29,514,763.55	152,211,995.53
	4	EKPE ATAI	81,644,398.13	-	3,240,769.10	3,785,695.13	3,494,357.96	1,896,144.33	23,610,047.03	117,671,411.69
	5	ESSIEN UDIM	109,716,664.65	-	4,355,061.52	5,087,352.62	4,695,843.30	2,548,106.63	30,726,965.78	157,129,994.50
	6	ETIM EKPO	95,630,432.49	-	3,795,926.70	4,434,200.89	4,092,956.41	2,220,961.96	25,467,921.29	135,642,399.73
	7	ETINAN	108,461,565.91	-	4,305,242.00	5,029,156.09	4,642,125.42	2,518,957.68	29,317,481.58	154,274,528.67
	8	IBENO	86,904,727.55	-	3,449,571.10	4,029,606.58	3,719,498.62	2,018,312.47	23,657,363.37	123,779,079.68
	9	IBESIKPO ASUTAN	100,855,943.29	-	4,003,346.61	4,676,497.86	4,316,606.85	2,342,321.45	27,377,632.54	143,572,348.60
	10	IBIONO IBOM	109,726,597.19	-	4,355,455.78	5,087,813.18	4,696,268.41	2,548,337.30	30,544,451.31	156,958,923.18
	11	IKA	84,448,627.60	-	3,352,079.38	3,915,721.91	3,614,378.21	1,961,270.95	23,510,230.67	120,802,308.72
	12	IKONO	99,887,551.57	-	3,964,907.55	4,631,595.39	4,275,159.95	2,319,831.11	27,064,380.34	142,143,425.91
	13	IKOT ABASI	99,915,714.18	-	3,966,025.43	4,632,901.23	4,276,365.30	2,320,485.17	27,071,553.13	142,183,044.45
	14	IKOT EKPENE	103,048,195.64	-	4,090,365.24	4,778,148.43	4,410,434.65	2,393,235.26	27,737,839.41	146,458,218.63
	15	INI	94,144,625.32	-	3,736,949.50	4,365,306.84	4,029,364.27	2,186,454.94	25,092,886.62	133,555,587.50
AKWA IBOM	16	ITU	96,126,405.07	-	3,815,613.69	4,457,198.19	4,114,183.90	2,232,480.64	26,770,777.98	137,516,659.47
	17	MBO	89,728,285.12	-	3,561,648.57	4,160,529.56	3,840,346.12	2,083,887.97	25,383,173.82	128,757,871.16
	18	MKPAT ENIN	111,478,834.08	-	4,425,008.57	5,169,061.06	4,771,263.67	2,589,032.00	29,845,013.47	158,278,212.85
	19	NSIT IBOM	93,020,833.18	-	3,692,342.02	4,313,198.74	3,981,266.27	2,160,355.51	25,660,381.22	132,828,376.95
	20	NSIT UBIUM	97,873,426.11	-	3,884,959.44	4,538,204.23	4,188,955.93	2,273,054.20	26,842,988.13	139,601,588.03
	21	OBAT AKARA	101,802,578.67	-	4,040,922.08	4,720,391.54	4,357,122.58	2,364,306.52	28,051,513.54	145,336,834.93
	22	оково	87,501,980.86	-	3,473,278.30	4,057,300.08	3,745,060.90	2,032,183.33	25,385,886.22	126,195,689.68
	23	ONNA	91,369,089.98	-	3,626,778.21	4,236,610.56	3,910,572.12	2,121,994.72	26,550,169.35	131,815,214.94
	24	ORON	93,587,645.28	-	3,714,840.90	4,339,480.74	4,005,525.68	2,173,519.40	24,385,552.67	132,206,564.66
	25	ORUK ANAM	110,266,978.25	-	4,376,905.51	5,112,869.62	4,719,396.58	2,560,887.34	29,520,610.29	156,557,647.58
	26	UDUNG UKO	82,138,611.80	-	3,260,386.28	3,808,610.88	3,515,510.17	1,907,622.16	22,325,152.46	116,955,893.74
	27	UKANAFUN	100,784,747.45	-	4,000,520.59	4,673,196.65	4,313,559.69	2,340,667.97	26,770,777.98	142,883,470.32
	28	UQUO	82,167,862.36	-	3,261,547.34	3,809,967.17	3,516,762.08	1,908,301.49	22,953,404.85	117,617,845.29
	29	URUAN	107,160,083.51	-	4,253,581.33	4,968,808.83	4,586,422.33	2,488,731.49	26,244,391.33	149,702,018.82
	30	URUE OFFONG/ORUK	88,669,693.73	-	3,519,629.15	4,111,444.70	3,795,038.69	2,059,302.79	23,402,940.14	125,558,049.20
	31	UYO	134,028,565.92	-	5,320,091.09	6,214,649.15	5,736,386.04	3,112,736.59	37,773,482.64	192,185,911.44
AKWA IBOM TO	OTAL		3,032,565,629.82	-	120,373,782.15	140,614,288.33	129,792,981.34	70,429,597.90	828,820,307.90	4,322,596,587.44
	1	AGUATA	150,752,344.07	-	5,983,919.90	6,990,098.87	6,452,159.18	3,501,136.75	41,949,231.35	215,628,890.12
	2	ANAMBRA EAST	99,143,321.41	-	3,935,366.30	4,597,086.85	4,243,307.10	2,302,546.79	28,879,013.97	143,100,642.42
	3	ANAMBRA WEST	101,990,440.79	-	4,048,379.03	4,729,102.35	4,365,163.03	2,368,669.51	29,727,995.53	147,229,750.24
	4	ANIOCHA	123,275,344.67	-	4,893,255.84	5,716,042.78	5,276,151.11	2,862,999.19	36,815,560.07	178,839,353.66
	5	AWKA NORTH	93,623,613.68	-	3,716,268.62	4,341,148.52	4,007,065.11	2,174,354.74	26,424,411.46	134,286,862.14
	6	AWKA SOUTH	107,781,656.31	-	4,278,253.86	4,997,629.98	4,613,025.48	2,503,167.17	31,031,937.19	155,205,669.98
	7	AYAMELUM	99,889,281.19	-	3,964,976.21	4,631,675.58	4,275,233.97	2,319,871.28	29,185,153.65	144,266,191.88
	8	DUNUKOFIA	89,313,428.98	-	3,545,181.39	4,141,293.47	3,822,590.39	2,074,253.18	25,446,379.87	128,343,127.29
	9	EKWUSIGWO	99,199,304.98	-	3,937,588.49	4,599,682.70	4,245,703.18	2,303,846.98	29,174,364.32	143,460,490.65
	10	IDEMILI NORTH	156,936,876.46	-	6,229,406.94	7,276,863.85	6,716,855.48	3,644,768.97	45,602,594.62	226,407,366.32
ANAMBRA	11	IDEMILI SOUTH	109,071,318.66	-	4,329,445.35	5,057,429.16	4,668,222.67	2,533,118.84	32,155,112.38	157,814,647.05
	12	IHIALA	133,350,637.95	-	5,293,181.62	6,183,214.92	5,707,370.91	3,096,992.10	37,849,647.94	191,481,045.45
	13	NJIKOKA	97,978,682.03	-	3,889,137.44	4,543,084.74	4,193,460.85	2,275,498.71	28,585,712.99	141,465,576.76
	14	NNEWI NORTH	97,146,446.25	-	3,856,102.91	4,504,495.56	4,157,841.39	2,256,170.51	29,134,461.88	141,055,518.50
	15	NNEWI SOUTH	116,597,007.77	-	4,628,167.87	5,406,381.02	4,990,320.11	2,707,898.65	33,720,770.61	168,050,546.03
	16	OGBARU	111,411,740.31	-	4,422,345.37	5,165,950.05	4,768,392.08	2,587,473.79	33,010,784.53	161,366,686.12
	17	ONISHA NORTH	93,332,264.73	-	3,704,703.90	4,327,639.23	3,994,595.46	2,167,588.33	27,167,850.48	134,694,642.14
	18	ONISHA SOUTH	96,709,224.83	-	3,838,747.97	4,484,222.43	4,139,128.43	2,246,016.29	27,874,280.30	139,291,620.26
	19	ORUMBA NORTH	104,437,751.39	-	4,145,521.87	4,842,579.48	4,469,907.26	2,425,506.89	30,028,710.41	150,349,977.30
	20	ORUMBA SOUTH	105,688,363.72	-	4,195,163.31	4,900,567.99	4,523,433.12	2,454,551.65	30,920,367.09	152,682,446.88
	21	OYI	101,476,392.85		4,027,974.56	4,705,266.93	4,343,161.92	2,356,731.04	29,764,944.47	146,674,471.76
ANAMBRA TOT	AL		2,289,105,443.04	-	90,863,088.74	106,141,456.47	97,973,088.24	53,163,161.36	664,449,285.11	3,301,695,522.96
			1							

	1	ALKALERI	171,100,168.96	-	6,791,600.57	7,933,588.73	7,323,040.54	3,973,703.32	38,236,590.55	235,358,692.67
	2	BAUCHI	206,621,474.53	-	8,201,572.99	9,580,643.96	8,843,342.72	4,798,665.27	48,145,052.30	286,190,751.78
	3	BOGORO	90,365,171.80	-	3,586,928.97	4,190,060.78	3,867,604.69	2,098,679.30	23,456,475.48	127,564,921.02
	4	DAMBAN	106,796,868.63		4,239,163.98	4,951,967.25	4,570,876.83	2,480,296.04	27,477,278.70	150,516,451.42
	5	DARAZO	135,476,226.06	-	5,377,554.10	6,281,774.39	5,798,345.50	3,146,357.67	33,545,522.87	189,625,780.59
	6	DASS	89,710,292.52	-	3,560,934.38	4,159,695.28	3,839,576.04	2,083,470.10	23,801,734.01	127,155,702.34
	7	GAMAWA	143,121,281.62		5,681,014.72	6,636,261.05	6,125,551.79	3,323,909.70	35,642,570.63	200,530,589.50
	8	GANJUWA	144,476,762.64	-	5,734,818.79	6,699,112.12	6,183,566.01	3,355,389.97	33,477,471.74	199,927,121.27
	9	GIADE	101,623,411.25	-	4,033,810.27	4,712,083.89	4,349,454.27	2,360,145.46	27,841,765.14	144,920,670.26
	10	I/GADAU	116,388,464.37	-	4,619,890.01	5,396,711.26	4,981,394.51	2,703,055.35	32,243,510.03	166,333,025.53
BAUCHI	11	JAMA'ARE	90,057,713.62		3,574,724.81	4,175,804.53	3,854,445.57	2,091,538.76	25,485,833.76	129,240,061.05
	12	KATAGUM	139,463,753.95		5,535,833.87	6,466,668.46	5,969,010.61	3,238,965.72	36,220,131.25	196,894,363.86
	13	KIRFI	114,702,281.92		4,552,959.17	5,318,526.20	4,909,226.36	2,663,894.73	27,278,128.17	159,425,016.55
	14	MISAU	133,936,198.81	-	5,316,424.70	6,210,366.26	5,732,432.76	3,110,591.42	34,262,199.53	188,568,213.49
	15	NINGI	171,636,276.37		6,812,880.66	7,958,447.00	7,345,985.79	3,986,154.10	41,718,590.35	239,458,334.28
	16	SHIRA	128,672,307.92		5,107,481.34	5,966,289.67	5,507,139.66	2,988,340.57	32,485,697.32	180,727,256.48
	17	TAFAWA BALEWA	126,559,081.00		5,023,599.52	5,868,303.37	5,416,694.13	2,939,262.09	31,640,272.01	177,447,212.12
	18	TORO	177,981,265.55		7,064,736.83	8,252,652.06	7,617,549.59	4,133,512.84	39,501,172.26	244,550,889.12
	19	WARJI	99,056,895.24		3,931,935.72	4,593,079.43	4,239,608.08	2,300,539.59	25,295,182.09	139,417,240.17
	20	ZAKI	110,841,766.52		4,399,720.99	5,139,521.45	4,743,997.36	2,574,236.47	29,920,549.39	157,619,792.18
BAUCHI TOTAL			2,598,587,663.28	-	103,147,586.39	120,491,557.16	111,218,842.81	60,350,708.47	647,675,727.58	3,641,472,085.68
	1	BRASS	125,869,056.45		4,996,209.89	5,836,308.25	5,387,161.27	2,923,236.66	31,765,991.90	176,777,964.41
	2	EKERMOR	144,498,329.40		5,735,674.85	6,700,112.13	6,184,489.06	3,355,890.85	36,901,953.65	203,376,449.94
	- 3	KOLOKUMA/OPOKUMA	96,163,791.70		3,817,097.71	4,458,931.74	4,115,784.04	2,233,348.92	25,270,876.06	136,059,830.17
	4	NEMBE	118,574,299.59		4,706,653.92	5,498,064.28	5,074,947.66	2,753,820.12	28,503,997.98	165,111,783.54
BAYELSA	5	OGBIA	124,611,251.07		4,946,282.92	5,777,986.21	5,333,327.54	2,894,024.86	31,457,200.10	175,020,072.70
	6	SAGBAMA	122,512,203.75		4,862,963.95	5,680,657.39	5,243,488.89	2,845,275.68	31,892,389.80	173,036,979.45
	7	SOUTHERN IJAW	169,258,989.61	-	6,718,517.33	7,848,216.75	7,244,238.56	3,930,942.98	39,864,860.14	234,865,765.37
	8	YENAGOA	156,232,374.36	-	6,201,442.64	7,244,197.43	6,686,702.99	3,628,407.31	41,910,070.90	221,903,195.62
BAYELSA TOTAL		TENAGOA	1,057,720,295.92		41,984,843.21	49,044,474.16	45,270,140.00	24,564,947.38	267,567,340.52	1,486,152,041.20
	1	ADO	124,488,843.25	(6,066,891.24)	4,941,424.10	5,772,310.39	5,328,088.52	2,891,182.00	29,039,210.14	166,394,167.16
	2	AGATU	109.842.568.03	(6,066,891.24)	4,360,059.10	5,093,190.53	4,701,231.93	2,551,030.66	25,220,209.56	145,701,398.57
	3	APA	106,360,262.83	(6,066,891.24)	4,221,833.48	4,931,722.67	4,552,190.22	2,470,156.12	24,089,560.21	140,558,834.29
	4	BURUKU	126,088,701.33	(6,066,891.24)	5,004,928.41	5,846,492.76	5,396,562.01	2,928,337.79	30,536,395.31	169,734,526.36
	5	GBOKO	163,643,502.91	(6,066,891.24)	6,495,617.83	7,587,837.33	7,003,897.26	3,800,526.52	39,892,069.70	222,356,560.31
	6	GUMA	133,698,792.92	(6,066,891.24)	5,307,001.18	6,199,358.20	5,722,271.85	3,105,077.80	29,805,734.71	177,771,345.42
	7									
		GWER EAST	126,825,785.66	(6,066,891.24)	5,034,186.02	5,880,669.96	5,428,109.01	2,945,456.15	28,120,911.65	168,168,227.21
	8		100 000 057 00	16 044 004 04	1 222 4 40 25	E 0 E 0 E / 0 / 4	A 44A / FO.O.	0 504 405 44	25 6 10 25 4 47	1/15 114 070 44
1		GWER WEST	108,988,056.22	(6,066,891.24)	4,326,140.35	5,053,568.44	4,664,659.06	2,531,185.11	25,619,354.47	145,116,072.41
	9	KATSINA ALA	137,680,025.04	(6,066,891.24)	5,465,031.05	6,383,960.35	5,892,667.50	3,197,539.64	31,802,001.69	184,354,334.03
	9 10	KATSINA ALA KONSHISHA	137,680,025.04 130,260,911.72	(6,066,891.24) (6,066,891.24)	5,465,031.05 5,170,538.92	6,383,960.35 6,039,950.21	5,892,667.50 5,575,131.47	3,197,539.64 3,025,234.98	31,802,001.69 31,859,504.60	184,354,334.03 175,864,380.66
BENIIIE	9 10 11	KATSINA ALA KONSHISHA KWANDE	137,680,025.04 130,260,911.72 149,140,050.36	(6,066,891.24) (6,066,891.24) (6,066,891.24)	5,465,031.05 5,170,538.92 5,919,921.98	6,383,960.35 6,039,950.21 6,915,339.88	5,892,667.50 5,575,131.47 6,383,153.45	3,197,539.64 3,025,234.98 3,463,692.15	31,802,001.69 31,859,504.60 33,247,349.86	184,354,334.03 175,864,380.66 199,002,616.45
BENUE	9 10 11 12	KATSINA ALA KONSHISHA KWANDE LOGO	137,680,025.04 130,260,911.72 149,140,050.36 114,530,774.18	(6,066,891.24) (6,066,891.24) (6,066,891.24) (6,066,891.24)	5,465,031.05 5,170,538.92 5,919,921.98 4,546,151.39	6,383,960.35 6,039,950.21 6,915,339.88 5,310,573.71	5,892,667.50 5,575,131.47 6,383,153.45 4,901,885.88	3,197,539.64 3,025,234.98 3,463,692.15 2,659,911.56	31,802,001.69 31,859,504.60 33,247,349.86 28,447,364.20	184,354,334.03 175,864,380.66 199,002,616.45 154,329,769.68
BENUE	9 10 11 12 13	KATSINA ALA KONSHISHA KWANDE LOGO MAKURDI	137,680,025.04 130,260,911.72 149,140,050.36 114,530,774.18 137,578,379.43	(6,066,891.24) (6,066,891.24) (6,066,891.24) (6,066,891.24) (6,066,891.24)	5,465,031.05 5,170,538.92 5,919,921.98 4,546,151.39 5,460,996.36	6,383,960.35 6,039,950.21 6,915,339.88 5,310,573.71 6,379,247.24	5,892,667.50 5,575,131.47 6,383,153.45 4,901,885.88 5,888,317.09	3,197,539,64 3,025,234.98 3,463,692,15 2,659,911,56 3,195,178,98	31,802,001.69 31,859,504.60 33,247,349.86 28,447,364.20 36,182,830.96	184,354,334.03 175,864,380.66 199,002,616.45 154,329,769.68 188,618,058.82
BENUE	9 10 11 12 13 14	KATSINA ALA KONSHISHA KWANDE LOGO MAKURDI OBI	137,680,025.04 130,260,911.72 149,140,050.36 114,530,774.18 137,578,379.43 101,629,699.39	(6,066,891.24) (6,066,891.24) (6,066,891.24) (6,066,891.24) (6,066,891.24) (6,066,891.24)	5,465,031.05 5,170,538.92 5,919,921.98 4,546,151.39 5,460,996.36 4,034,059.86	6,383,960.35 6,039,950.21 6,915,339.88 5,310,573.71 6,379,247.24 4,712,375.46	5,892,667.50 5,575,131.47 6,383,153.45 4,901,885.88 5,888,317.09 4,349,723.40	3,197,539,64 3,025,234.98 3,463,692,15 2,659,911,56 3,195,178,98 2,360,291,49	31,802,001.69 31,859,504.60 33,247,349.86 28,447,364.20 36,182,830.96 24,215,536.17	184,354,334.03 175,864,380.66 199,002,616.45 154,329,769.68 188,618,058.82 135,234,794.54
BENUE	 9 10 11 12 13 14 15 	KATSINA ALA KONSHISHA KWANDE LOGO MAKURDI OBI OGBADIBO	137,680,025.04 130,260,911.72 149,140,050.36 114,530,774.18 137,578,379.43 101,629,699.39 106,764,149.68	(6,066,891.24) (6,066,891.24) (6,066,891.24) (6,066,891.24) (6,066,891.24) (6,066,891.24) (6,066,891.24)	5,465,031.05 5,170,538.92 5,919,921.98 4,546,151.39 5,460,996.36 4,034,059.86 4,237,865.25	6,383,960.35 6,039,950.21 6,915,339.88 5,310,573.71 6,379,247.24 4,712,375.46 4,950,450.13	5,892,667.50 5,575,131.47 6,383,153.45 4,901,885.88 5,888,317.09 4,349,723.40 4,569,476.47	3,197,539,64 3,025,234.98 3,463,692,15 2,659,911.56 3,195,178.98 2,360,291,49 2,479,536.16	31,802,001.69 31,859,504.60 33,247,349,86 28,447,364.20 36,182,830.96 24,215,536.17 26,014,882.83	184,354,334.03 175,864,380.66 199,002,616.45 154,329,769.68 188,618,058.82 135,234,794.54 142,949,469.28
BENUE	 9 10 11 12 13 14 15 16 	KATSINA ALA KONSHISHA KWANDE LOGO MAKURDI OBI OGBADIBO OHIMINI	137,680,025.04 130,260,911.72 149,140,050.36 114,530,774.18 137,578,379.43 101,629,699.39 106,764,149,68 97,381,924.72	(6,066,891.24) (6,066,891.24) (6,066,891.24) (6,066,891.24) (6,066,891.24) (6,066,891.24) (6,066,891.24)	5,465,031.05 5,170,538.92 5,919,921.98 4,546,151.39 5,460,996.36 4,034,059.86 4,237,865.25 3,865,449.93	6,383,960.35 6,039,950.21 6,915,339.88 5,310,573.71 6,379,247.24 4,712,375.46 4,950,450.13 4,515,414.24	5,892,667.50 5,575,131.47 6,383,153.45 4,901,885.88 5,888,317.09 4,349,723.40 4,569,476.47 4,167,919.80	3,197,539,64 3,025,234,98 3,463,692,15 2,659,911,56 3,195,178,98 2,360,291,49 2,479,536,16 2,261,639,36	31,802,001.69 31,859,504.60 33,247,349.86 28,447,364.20 36,182,830.96 24,215,536.17 26,014,882.83 22,565,612.68	184,354,334.03 175,864,380.66 199,002,616.45 154,329,769.68 188,618,058.82 135,234,794.54 142,949,469,28 128,691,069.49
BENUE	 9 10 11 12 13 14 15 16 17 	KATSINA ALA KONSHISHA KWANDE LOGO MAKURDI OBI OGBADIBO OHIIMINI OJU	137,680,025.04 130,260,911.72 149,140,050.36 114,530,774.18 137,578,379.43 101,629,699.39 106,764,149.68 97,381,924.72 123,217,883.74	(6,066,891.24) (6,066,891.24) (6,066,891.24) (6,066,891.24) (6,066,891.24) (6,066,891.24) (6,066,891.24) (6,066,891.24)	5,465,031.05 5,170,538.92 5,919,921.98 4,546,151.39 5,460,996.36 4,034,059.86 4,237,865.25 3,865,449.93 4,890,975.00	6,383,960.35 6,039,950.21 6,915,339.88 5,310,573,71 6,379,247.24 4,712,375.46 4,950,450.13 4,515,414.24 5,713,378.42	5,892,667.50 5,575,131.47 6,383,153.45 4,901,885,88 5,888,317.09 4,349,723.40 4,569,476.47 4,167,919.80 5,273,691.80	3,197,539,64 3,025,234,98 3,463,692,15 2,659,911,56 3,195,178,98 2,360,291,49 2,479,536,16 2,261,639,36 2,861,664,70	31,802,001.69 31,859,504.60 33,247,349.86 28,447,364.20 36,182,830.96 24,215,536.17 26,014,882.83 22,565,612.68 28,518,067.46	184,354,334.03 175,864,380.66 199,002,616.45 154,329,769.68 188,618,058.82 135,234,794.54 142,949,469.28 128,691,069.49 164,408,769.88
BENUE	9 10 11 12 13 14 15 16 17 18	KATSINA ALA KONSHISHA KWANDE LOGO MAKURDI OBI OGBADIBO OHIMINI OJU OKPOKWU	137,680,025.04 130,260,911.72 149,140,050.36 114,530,774.18 137,578,379.43 101,629,699.39 106,764,149.68 97,381,924.72 123,217,883.74 115,467,677.92	(6,066,891.24) (6,066,891.24) (6,066,891.24) (6,066,891.24) (6,066,891.24) (6,066,891.24) (6,066,891.24) (6,066,891.24) (6,066,891.24)	5,465,031.05 5,170,538.92 5,919,921.98 4,546,151.39 5,460,996.36 4,034,059.86 4,237,865.25 3,865,449.93 4,890,975.00 4,583,340.58	6,383,960.35 6,039,950.21 6,915,339.88 5,310,573,71 6,379,247.24 4,712,375.46 4,950,450.13 4,515,414.24 5,713,378.42 5,354,016.15	5,892,667.50 5,575,131.47 6,383,153.45 4,901,885.88 5,888,317.09 4,349,723.40 4,569,476.47 4,167,919.80 5,273,691.80 4,941,985.10	3,197,539,64 3,025,234,98 3,463,692,15 2,659,911,56 3,195,178,98 2,360,291,49 2,479,536,16 2,261,639,36 2,861,664,70 2,681,670,61	31,802,001.69 31,859,504.60 33,247,349,86 28,447,364.20 36,182,830.96 24,215,536.17 26,014,882.83 22,565,612.68 28,518,067.46 28,904,494.21	184,354,334.03 175,864,380.66 199,002,616.45 154,329,769,68 188,618,058.82 135,234,794,54 142,949,469,28 128,691,069,49 164,408,769,88 155,866,293,33
BENUE	9 10 11 12 13 14 15 16 17 18 19	KATSINA ALA KONSHISHA KWANDE LOGO MAKURDI OBI OGBADIBO OHIMINI OJU OKPOKWU OTUKPO	137,680,025.04 130,260,911.72 149,140,050.36 114,530,774.18 137,578,379.43 101,629,699.39 106,764,149,68 97,381,924.72 123,217,883.74 115,467,677.92 135,233,905.27	(6,066,891.24) (6,066,891.24) (6,066,891.24) (6,066,891.24) (6,066,891.24) (6,066,891.24) (6,066,891.24) (6,066,891.24) (6,066,891.24) (6,066,891.24)	5,465,031.05 5,170,538.92 5,919,921.98 4,546,151.39 5,460,996.36 4,034,059.86 4,237,865.25 3,865,449.93 4,890,975.00 4,583,340.58 5,367,935.48	6,383,960.35 6,039,950.21 6,915,339.88 5,310,573.71 6,379,247,24 4,712,375.46 4,950,450.13 4,515,414.24 5,713,378.42 5,354,016.15 6,270,538.44	5,892,667.50 5,575,131.47 6,383,153.45 4,901,885.88 5,888,317.09 4,349,723.40 4,569,476.47 4,167,919.80 5,273,691.80 4,941,985.10 5,787,974.24	3,197,539,64 3,025,234,98 3,463,692,15 2,659,911,56 3,195,178,98 2,360,291,49 2,479,536,16 2,261,639,36 2,861,664,70 2,681,670,61 3,140,729,91	31,802,001.69 31,859,504.60 33,247,349.86 28,447,364.20 36,182,830.96 24,215,536.17 26,014,882.83 22,565,612.68 28,518,067.46 28,904,494.21 34,029,063.88	184,354,334.03 175,864,380.66 199,002,616.45 154,329,769.68 188,618,058.82 135,234,794.54 142,949,469.28 128,691,069,49 164,408,769.88 155,866,293.33 183,763,255.98
BENUE	9 10 11 12 13 14 15 16 17 18 19 20	KATSINA ALA KONSHISHA KWANDE LOGO MAKURDI OBI OGBADIBO OHIMINI OJU OKPOKWU OTUKPO TARKA	137,680,025.04 130,260,911.72 149,140,050.36 114,530,774.18 137,578,379.43 101,629,699.39 106,764,149.68 97,381,924.72 123,217,883,74 115,467,677.92 135,233,905.27 93,727,610.85	(6,066,891.24) (6,066,891.24) (6,066,891.24) (6,066,891.24) (6,066,891.24) (6,066,891.24) (6,066,891.24) (6,066,891.24) (6,066,891.24) (6,066,891.24) (6,066,891.24)	5,465,031.05 5,170,538.92 5,919,921.98 4,546,151.39 5,460,996.36 4,034,059.86 4,237,865.25 3,865,449.93 4,890,975.00 4,583,340.58 5,367,935.48 3,720,396.65	6,383,960.35 6,039,950.21 6,915,339.88 5,310,573.71 6,379,247.24 4,712,375.46 4,950,450.13 4,515,414.24 5,713,378.42 5,354,016.15 6,270,538.44 4,345,970.68	5,892,667.50 5,575,131.47 6,383,153.45 4,901,885.88 5,888,317.09 4,349,723.40 4,569,476.47 4,167,919.80 5,273,691.80 4,941,985.10 5,787,974.24 4,011,516.17	3,197,539,64 3,025,234,98 3,463,692,15 2,659,911,56 3,195,178,98 2,360,291,49 2,479,536,16 2,261,639,36 2,861,664,70 2,681,670,61 3,140,729,91 2,176,770,02	31,802,001.69 31,859,504.60 33,247,349.86 28,447,364.20 36,182,830.96 24,215,536.17 26,014,882.83 22,565,612.68 28,518,067.46 28,904,494.21 34,029,063.88 23,048,540.64	184,354,334,03 175,864,380,66 199,002,616,45 154,329,769,68 188,618,058,82 135,234,794,54 142,949,469,28 128,691,069,49 164,408,769,88 155,866,293,33 183,763,255,98 124,963,913,76
BENUE	9 10 11 12 13 14 15 16 17 18 19 20 21	KATSINA ALA KONSHISHA KWANDE LOGO MAKURDI OBI OGBADIBO OHIIMINI OJU OKPOKWU OTUKPO TARKA UKUM	137,680,025,04 130,260,911,72 149,140,050,36 114,530,774,18 137,578,379,43 101,629,699,39 106,764,149,68 97,381,924,72 123,217,883,74 115,467,677,92 135,233,905,27 93,727,610,85 128,155,949,67	(6,066,891.24) (6,066,891.24) (6,066,891.24) (6,066,891.24) (6,066,891.24) (6,066,891.24) (6,066,891.24) (6,066,891.24) (6,066,891.24) (6,066,891.24) (6,066,891.24)	5,465,031.05 5,170,538.92 5,919,921.98 4,546,151.39 5,460,996.36 4,034,059.86 4,237,865.25 3,865,449,93 4,890,975.00 4,583,340.58 5,367,935.48 3,720,396.65 5,086,985.16	6,383,960.35 6,039,950.21 6,915,339.88 5,310,573,71 6,379,247.24 4,712,375.46 4,950,450.13 4,515,414.24 5,713,378.42 5,354,016.15 6,270,538.44 4,345,970.68 5,942,347.13	5,892,667.50 5,575,131.47 6,383,153.45 4,901,885,88 5,888,317.09 4,349,723.40 4,569,476.47 4,167,919,80 5,273,691.80 4,941,985.10 5,787,974.24 4,011,516.17 5,485,039.67	3,197,539,64 3,025,234,98 3,463,692,15 2,659,911,56 3,195,178,98 2,360,291,49 2,479,536,16 2,261,639,36 2,261,639,36 2,261,644,70 2,681,670,61 3,140,729,91 2,176,770,02 2,976,348,45	31,802,001.69 31,859,504.60 33,247,349.86 28,447,364.20 36,182,830.96 24,215,536.17 26,014,882.83 22,565,612.68 28,518,067.46 28,904,494.21 34,029,063.88 23,048,540.64 31,332,575.46	184,354,334.03 175,864,380.66 199,002,616.45 154,329,769,68 188,618,058.82 135,234,794,54 142,949,469,28 128,691,069,49 164,408,769,88 155,866,293,33 183,763,255,98 124,963,913,76 172,912,354,30
BENUE	9 10 11 12 13 14 15 16 17 18 19 20 21 22	KATSINA ALA KONSHISHA KWANDE LOGO MAKURDI OBI OGBADIBO OHIMINI OJU OKPOKWU OTUKPO TARKA UKUM USHONGO	137,680,025,04 130,260,911,72 149,140,050,36 114,530,774,18 137,578,379,43 101,629,699,39 106,764,149,68 97,381,924,72 123,217,883,74 115,467,677,92 135,233,905,27 93,727,610,85 128,155,949,67 124,787,771,85	(6,066,891.24) (6,066,891.24) (6,066,891.24) (6,066,891.24) (6,066,891.24) (6,066,891.24) (6,066,891.24) (6,066,891.24) (6,066,891.24) (6,066,891.24) (6,066,891.24) (6,066,891.24)	5,465,031.05 5,170,538.92 5,919,921.98 4,546,151.39 5,460,996.36 4,034,059.86 4,237,865.25 3,865,449.93 4,890,975.00 4,583,340.58 5,367,935.48 3,720,396.65 5,086,985.16 4,953,289.69	6,383,960.35 6,039,950.21 6,915,339.88 5,310,573.71 6,379,247.24 4,712,375.46 4,950,450.13 4,515,414.24 5,713,378.42 5,354,016.15 6,270,538.44 4,345,970.68 5,942,347.13 5,786,171.14	5,892,667.50 5,575,131.47 6,383,153.45 4,901,885.88 5,888,317.09 4,349,723.40 4,569,476.47 4,167,919.80 5,273,691.80 4,941,985.10 5,787,974.24 4,011,516.17 5,485,039.67 5,340,882.58	3,197,539,64 3,025,234.98 3,463,692,15 2,659,911,56 3,195,178,98 2,360,291,49 2,479,536,16 2,261,639,36 2,861,664,70 2,681,670,61 3,140,729,91 2,176,770,02 2,976,348,45 2,898,124,45	31,802,001.69 31,859,504.60 33,247,349.86 28,447,364.20 36,182,830.96 24,215,536.17 26,014,882.83 22,565,612.68 28,518,067.46 28,904,494.21 34,029,063.88 23,048,540.64 31,332,575.46 29,609,356.86	184,354,334.03 175,864,380.66 199,002,616.45 154,329,769.68 188,618,058.82 135,234,794.54 142,949,469.28 128,691,069.49 164,408,769.88 155,866,293.33 183,763,255.98 124,963,913.76 172,912,354.30 167,308,705.33
BENUE	9 10 11 12 13 14 15 16 17 18 19 20 21	KATSINA ALA KONSHISHA KWANDE LOGO MAKURDI OBI OGBADIBO OHIIMINI OJU OKPOKWU OTUKPO TARKA UKUM	137,680,025,04 130,260,911,72 149,140,050,36 114,530,774,18 137,578,379,43 101,629,699,39 106,764,149,68 97,381,924,72 123,217,883,74 115,467,677,92 135,233,905,27 93,727,610,85 128,155,949,67	(6,066,891.24) (6,066,891.24) (6,066,891.24) (6,066,891.24) (6,066,891.24) (6,066,891.24) (6,066,891.24) (6,066,891.24) (6,066,891.24) (6,066,891.24) (6,066,891.24)	5,465,031.05 5,170,538.92 5,919,921.98 4,546,151.39 5,460,996.36 4,034,059.86 4,237,865.25 3,865,449,93 4,890,975.00 4,583,340.58 5,367,935.48 3,720,396.65 5,086,985.16	6,383,960.35 6,039,950.21 6,915,339.88 5,310,573,71 6,379,247.24 4,712,375.46 4,950,450.13 4,515,414.24 5,713,378.42 5,354,016.15 6,270,538.44 4,345,970.68 5,942,347.13	5,892,667.50 5,575,131.47 6,383,153.45 4,901,885,88 5,888,317.09 4,349,723.40 4,569,476.47 4,167,919,80 5,273,691.80 4,941,985.10 5,787,974.24 4,011,516.17 5,485,039.67	3,197,539,64 3,025,234,98 3,463,692,15 2,659,911,56 3,195,178,98 2,360,291,49 2,479,536,16 2,261,639,36 2,261,639,36 2,261,644,70 2,681,670,61 3,140,729,91 2,176,770,02 2,976,348,45	31,802,001.69 31,859,504.60 33,247,349.86 28,447,364.20 36,182,830.96 24,215,536.17 26,014,882.83 22,565,612.68 28,518,067.46 28,904,494.21 34,029,063.88 23,048,540.64 31,332,575.46	184,354,334.03 175,864,380.66 199,002,616.45 154,329,769,68 188,618,058.82 135,234,794,54 142,949,469,28 128,691,069,49 164,408,769,88 155,866,293,33 183,763,255,98 124,963,913,76 172,912,354,30

	1	ABADAN	110,998,288.29	-	4,405,933.92	5,146,779.07	4,750,696.45	2,577,871.60	24,277,557.24	152,157,126.56
	2	ASKIRA UBA	107,331,289.80	-	4,260,377.14	4,976,747.34	4,593,749.91	2,492,707.66	26,562,664.81	150,217,536.67
	3	BAMA	150,581,149.86		5,977,124.57	6,982,160.92	6,444,832.12	3,497,160.86	34,512,712.64	207,995,140.97
	4	BAYO	86,739,295.44	-	3,443,004.48	4,021,935.81	3,712,418.17	2,014,470.40	22,999,594.36	122,930,718.66
	5	BIU	120,054,231.88	-	4,765,397.92	5,566,685.91	5,138,288.36	2,788,190.70	28,851,991.68	167,164,786.45
	6	CHIBOK	86,486,519.45	-	3,432,970.86	4,010,215.07	3,701,599.43	2,008,599.82	22,223,666.80	121,863,571.43
	7	DAMBOA	144,979,466.03	-	5,754,772.95	6,722,421.52	6,205,081.58	3,367,064.97	32,197,346.73	199,226,153.78
	8	DIKWA	95,942,413.70	-	3,808,310.39	4.448.666.86	4.106.309.12	2,228,207.55	24.622.876.05	135,156,783.68
						, ,,				
	9	GUBIO	113,946,164.61	-	4,522,946.07	5,283,466.48	4,876,864.75	2,646,334.34	27,447,932.28	158,723,708.52
	10	GUZAMALA	97,123,386.97	-	3,855,187.60	4,503,426.34	4,156,854.46	2,255,634.97	24,004,388.31	135,898,878.65
	11	GWOZA	139,935,139.90	-	5,554,544.93	6,488,525.73	5,989,185.80	3,249,913.39	34,894,015.97	196,111,325.71
	12	HAWUL	99,104,300.80	-	3,933,817.42	4,595,277.54	4,241,637.03	2,301,640.56	25,491,145.80	139,667,819.16
	13	JERE	114,343,279.88		4,538,709.05	5,301,879.96	4,893,861.17	2,655,557.11	30,969,593.41	162,702,880.57
BOBNO										
BORNO	14	KAGA	101,073,501.78	-	4,011,982.32	4,686,585.64	4,325,918.29	2,347,374.12	23,664,855.95	140,110,218.10
	15	KALA BALGE	93,015,876.76	-	3,692,145.28	4,312,968.92	3,981,054.14	2,160,240.40	21,903,724.01	129,066,009.52
	16	KONDUGA	136,294,294.42	-	5,410,026.26	6,319,706.66	5,833,358.60	3,165,356.84	27,676,135.63	184,698,878.42
	17	KUKAWA	140,465,125.30	-	5,575,582.02	6,513,100.14	6,011,869.03	3,262,221.99	30,527,170.64	192,355,069.12
	18	KWAYA KUSAR	78,211,050.53	-	3,104,486.80	3,626,497.35	3,347,411.62	1,816,406.80	21,644,719.84	111,750,572.94
	<u> </u>									
	19	MAFA	105,365,497.86	-	4,182,347.57	4,885,597.31	4,509,614.55	2,447,053.27	24,478,757.13	145,868,867.69
	20	MAGUMERI	124,688,648.68	-	4,949,355.12	5,781,574.99	5,336,640.13	2,895,822.37	26,691,654.56	170,343,695.85
	21	MAIDUGURI METRO	181,576,467.64	-	7,207,443.74	8,419,354.73	7,771,423.26	4,217,009.35	49,672,383.06	258,864,081.77
	22	MARTE	113,387,076.91	-	4,500,753.80	5,257,542.65	4,852,935.95	2,633,349.85	26,037,001.47	156,668,660.62
	22									
		MOBBAR	105,588,231.88	-	4,191,188.71	4,895,925.07	4,519,147.51	2,452,226.14	25,270,537.17	146,917,256.48
	24	MONGUNO	103,064,125.52	-	4,090,997.56	4,778,887.07	4,411,116.44	2,393,605.22	24,860,482.39	143,599,214.20
	25	NGALA	117,871,224.53	-	4,678,746.26	5,465,464.02	5,044,856.24	2,737,491.60	32,528,741.88	168,326,524.54
	26	NGANZAI	102,459,448.04	-	4,066,995.67	4,750,849.32	4,385,236.41	2,379,561.93	24,254,592.24	142,296,683.62
	27	SHANI	99,371,915.50	-	3,944,440.04	4,607,686.32	4,253,090.86	2,307,855.76	24,406,366.16	138,891,354.65
BORNO TOTAL			3,069,997,411.95	-	121,859,588.48		131,395,051.40			4,279,573,518.33
	_					142,349,928.73		71,298,929.58	742,672,608.21	
	1	ABI	105,347,428.55	(2,017,457.56)	4,181,630.33	4,884,759.47	4,508,841.19	2,446,633.62	27,961,417.30	147,313,252.91
	2	AKAMKPA	132,420,439.67	(2,544,453.37)	5,256,258.60	6,140,083.40	5,667,558.68	3,075,388.78	28,342,539.80	178,357,815.56
	3	AKPABUYO	126,765,354.55	(2,434,582.26)	5,031,787.28	5,877,867.88	5,425,522.58	2,944,052.67	35,591,884.00	179,201,886.71
	4	BAKASSI	81,791,226.52	(1,558,697.37)	3,246,597.27	3,792,503.28	3,500,642.17	1,899,554.34	21,185,417.25	113,857,243.46
	5	BEKWARA	97,705,475.74	(1,868,649.67)	3,878,292.87	4,530,416.69	4,181,767.70	2,269,153.65	25,611,875.13	136,308,332.11
	-									
	6	BIASE	112,402,902.65	(2,154,700.07)	4,461,688.28	5,211,908.36	4,810,813.56	2,610,492.96	29,430,996.26	156,774,101.99
	7	BOKI	128,864,000.84	(2,475,446.61)	5,115,090.34	5,975,178.11	5,515,344.07	2,992,792.53	30,453,149.57	176,440,108.84
	8	CALABAR MUNICIPAL	102,080,125.99	(1,953,847.98)	4,051,938.97	4,733,260.88	4,369,001.53	2,370,752.39	30,046,349.67	145,697,581.46
	9	CALABAR SOUTH	108,804,831.88	(2,084,922.28)	4,318,867.50	5,045,072.68	4,656,817.11	2,526,929.83	30,784,002.23	154,051,598.96
CROSS RIVER	10	ETUNG	85,198,423.64	(1,625,005.68)	3,381,841.56	3,950,488.52	3,646,469.28	1,978,684.54	24,067,253.08	120,598,154.94
	11	IKOM	116,252,047.72	(2,231,802.60)	4,614,475.13	5,390,385.88	4,975,555.92	2,699,887.15	29,021,122.30	160,721,671.49
	12	OBANLIKU	100,323,171.09	(2,540,598.25)	3,982,198.91	4,651,794.23	4,293,804.34	2,329,948.12	25,883,235.80	138,923,554.25
	13	OBUBRA	110,571,293.24	(2,119,233.01)	4,388,984.90	5,126,980.12	4,732,421.17	2,567,954.88	29,627,554.93	154,895,956.24
	14	OBUDU	104,681,870.17	(2,004,350.13)	4,155,211.85	4,853,898.80	4,480,355.47	2,431,176.41	28,883,874.80	147,482,037.38
	15	ODUKPANI	118,740,142.36	(2,278,449.64)	4,713,236.83	5,505,754.09	5,082,045.69	2,757,671.72	30,833,066.56	165,353,467.61
		OGAJA	111,595,364.04	(2,139,279.57)	4,429,634.07	5,174,464.34	4,776,251.13	2,591,738.34	29,594,825.29	156,022,997.63
	16									
	17	YAKURR	112,035,298.25	(2,147,660.84)	4,447,096.69	5,194,863.25	4,795,080.19	2,601,955.56	31,074,530.54	158,001,163.64
	18	YALA	123,551,242.23	(2,372,129.21)	4,904,207.24	5,728,835.62	5,287,959.45	2,869,406.76	31,942,076.98	171,911,599.07
CROSS RIVER T	OTAL		1,979,130,639.14	(38,551,266.10)			84,706,251.23			
	1	ANIOCHA NORTH		(38,551,200.10)	78,559,038.61	91,768,515.61	04,700,231.25	45,964,174.27	520,335,171.49	2,761,912,524.25
	<u> </u>	7410017110101111	86,518,139.50	(38,551,200.10)	78,559,038.61 3,434,225.98	91,768,515.61 4,011,681.23	3,702,952.76	45,964,174.27 2,009,334.18	27,467,300.79	
	2			-	3,434,225.98	4,011,681.23	3,702,952.76	2,009,334.18	27,467,300.79	127,143,634.44
	2	ANIOCHA SOUTH	94,301,339.27	-	3,434,225.98 3,743,170.06	4,011,681.23 4,372,573.37	3,702,952.76 4,036,071.58	2,009,334.18 2,190,094.53	27,467,300.79 29,630,772.24	127,143,634.44 138,274,021.05
	2 3	ANIOCHA SOUTH BOMADI	94,301,339.27 80,612,104.98		3,434,225.98 3,743,170.06 3,199,793.56	4,011,681.23 4,372,573.37 3,737,829.67	3,702,952.76 4,036,071.58 3,450,176.09	2,009,334.18 2,190,094.53 1,872,169.92	27,467,300.79 29,630,772.24 26,378,301.86	127,143,634.44 138,274,021.05 119,250,376.06
		ANIOCHA SOUTH	94,301,339.27		3,434,225.98 3,743,170.06	4,011,681.23 4,372,573.37	3,702,952.76 4,036,071.58	2,009,334.18 2,190,094.53	27,467,300.79 29,630,772.24	127,143,634.44 138,274,021.05 119,250,376.06
	3	ANIOCHA SOUTH BOMADI	94,301,339.27 80,612,104.98		3,434,225.98 3,743,170.06 3,199,793.56	4,011,681.23 4,372,573.37 3,737,829.67	3,702,952.76 4,036,071.58 3,450,176.09	2,009,334.18 2,190,094.53 1,872,169.92	27,467,300.79 29,630,772.24 26,378,301.86	127,143,634.44 138,274,021.05 119,250,376.06 167,267,488.18
	3	ANIOCHA SOUTH BOMADI BURUTU	94,301,339.27 80,612,104.98 115,854,171.10		3,434,225.98 3,743,170.06 3,199,793.56 4,598,681.93	4,011,681.23 4,372,573.37 3,737,829,67 5,371,937.10	3,702,952.76 4,036,071.58 3,450,176.09 4,958,526.91	2,009,334.18 2,190,094.53 1,872,169.92 2,690,646.69	27,467,300.79 29,630,772.24 26,378,301.86 33,793,524.45	127,143,634,44 138,274,021.05 119,250,376.06 167,267,488.18 154,699,205.63
	3 4 5	ANIOCHA SOUTH BOMADI BURUTU ETHIOPE EAST	94,301,339.27 80,612,104.98 115,854,171.10 105,409,293.31		3,434,225.98 3,743,170.06 3,199,793.56 4,598,681.93 4,184,085.97	4,011,681.23 4,372,573.37 3,737,829.67 5,371,937.10 4,887,628.03	3,702,952.76 4,036,071.58 3,450,176.09 4,958,526.91 4,511,488.99	2,009,334.18 2,190,094.53 1,872,169.92 2,690,646.69 2,448,070.40	27,467,300.79 29,630,772.24 26,378,301.86 33,793,524.45 33,258,638.94	127,143,634.44 138,274,021.05 119,250,376.06 167,267,488.18 154,699,205.63 157,823,928.82
	3 4 5 6 7	ANIOCHA SOUTH BOMADI BURUTU ETHIOPE EAST ETHIOPE WEST IKA NORTH EAST	94,301,339.27 80,612,104.98 115,854,171.10 105,409,293.31 107,975,032.04 114,473,457.89	(36,JJJ,200.10) - - - - - - - - - -	3,434,225,98 3,743,170,06 3,199,793,56 4,598,681,93 4,184,085,97 4,285,929,66 4,543,876,30	4,011,681,23 4,372,573,37 5,371,937,10 4,887,628,03 5,006,596,44 5,307,916,06	3,702,952.76 4,036,071.58 3,450,176,09 4,958,526,91 4,511,488,99 4,621,301,90 4,899,432.76	2,009,334.18 2,190,094.53 1,872,169,92 2,690,646.69 2,448,070.40 2,507,658.21 2,658,580.42	27,467,300.79 29,630,772.24 26,378,301.86 33,793,524.45 33,258,638.94 33,427,410.57 32,225,816.85	127,143,634,44 138,274,021.05 119,250,376.06 167,267,488.18 154,699,205.63 157,823,928.82 164,109,080.28
	3 4 5 6 7 8	ANIOCHA SOUTH BOMADI BURUTU ETHIOPE EAST ETHIOPE WEST IKA NORTH EAST IKA SOUTH	94,301,339.27 80,612,104.98 115,854,171.10 105,409,293.31 107,975,032.04 114,473,457.89 107,663,961.87		3,434,225,98 3,743,170,06 3,199,793,56 4,598,681,93 4,184,085,97 4,285,929,66 4,543,876,30 4,273,582,13	4,011,681,23 4,372,573,37 5,371,937,10 4,887,628,03 5,006,596,44 5,307,916,06 4,992,172,71	3,702,952,76 4,036,071,58 3,450,176,09 4,958,526,91 4,511,488,99 4,621,301,90 4,899,432,76 4,607,988,19	2,009,334.18 2,190,094.53 1,872,169.92 2,690,646.69 2,448,070.40 2,507,658.21 2,658,580.42 2,500,433.78	27,467,300.79 29,630,772.24 26,378,301.86 33,793,524.45 33,258,638.94 33,427,410.57 32,225,816.85 30,956,232.28	127,143,634,44 138,274,021.05 119,250,376.06 167,267,488.18 154,699,205,63 157,823,928.82 164,109,080,28 154,994,370,96
	3 4 5 6 7	ANIOCHA SOUTH BOMADI BURUTU ETHIOPE EAST ETHIOPE WEST IKA NORTH EAST	94,301,339.27 80,612,104.98 115,854,171.10 105,409,293.31 107,975,032.04 114,473,457.89		3,434,225,98 3,743,170,06 3,199,793,56 4,598,681,93 4,184,085,97 4,285,929,66 4,543,876,30	4,011,681,23 4,372,573,37 5,371,937,10 4,887,628,03 5,006,596,44 5,307,916,06	3,702,952.76 4,036,071.58 3,450,176,09 4,958,526,91 4,511,488,99 4,621,301,90 4,899,432.76	2,009,334.18 2,190,094.53 1,872,169,92 2,690,646.69 2,448,070.40 2,507,658.21 2,658,580.42	27,467,300.79 29,630,772.24 26,378,301.86 33,793,524.45 33,258,638.94 33,427,410.57 32,225,816.85	127,143,634,44 138,274,021.05 119,250,376.06 167,267,488.18 154,699,205,63 157,823,928.82 164,109,080,28 154,994,370,96
	3 4 5 6 7 8	ANIOCHA SOUTH BOMADI BURUTU ETHIOPE EAST ETHIOPE WEST IKA NORTH EAST IKA SOUTH	94,301,339.27 80,612,104.98 115,854,171.10 105,409,293.31 107,975,032.04 114,473,457.89 107,663,961.87	(36,551,200,10) 	3,434,225,98 3,743,170,06 3,199,793,56 4,598,681,93 4,184,085,97 4,285,929,66 4,543,876,30 4,273,582,13	4,011,681,23 4,372,573,37 5,371,937,10 4,887,628,03 5,006,596,44 5,307,916,06 4,992,172,71	3,702,952,76 4,036,071,58 3,450,176,09 4,958,526,91 4,511,488,99 4,621,301,90 4,899,432,76 4,607,988,19	2,009,334.18 2,190,094.53 1,872,169,92 2,690,646.69 2,448,070.40 2,507,658.21 2,658,580.42 2,500,433.78	27,467,300.79 29,630,772.24 26,378,301.86 33,793,524.45 33,258,638.94 33,427,410.57 32,225,816.85 30,956,232.28	127,143,634,44 138,274,021,05 119,250,376,06 167,267,488,18 154,699,205,63 157,823,928,82 164,109,080,28 154,994,370,96 146,555,558,51
	3 4 5 6 7 8 8 9	ANIOCHA SOUTH BOMADI BURUTU ETHIOPE EAST ETHIOPE WEST IKA NORTH EAST IKA SOUTH ISOKO NORTH	94,301,339,27 80,612,104,98 115,854,171.10 105,409,293.31 107,975,032.04 114,473,457.89 107,663,961.87 101,303,853,97		3,434,225,98 3,743,170.06 3,199,793,56 4,598,681,93 4,184,085,97 4,285,929,66 4,543,876,30 4,273,582,13 4,021,125,85	4,011,681,23 4,372,573,37 5,371,937,10 4,887,628,03 5,006,596,44 5,307,916,06 4,992,172,71 4,697,266,63	3,702,952.76 4,036,071.58 3,450,176.09 4,958,526.91 4,511,488,99 4,621,301,90 4,899,432.76 4,607,988,19 4,335,777.30	2,009,334.18 2,190,094.53 1,872,169,92 2,690,646.69 2,448,070.40 2,507,658.21 2,658,580.42 2,500,433.78 2,352,723.92	27,467,300.79 29,630,772.24 26,378,301.86 33,793,524.45 33,258,638,94 33,427,410.57 32,225,816.85 30,956,232.28 29,844,810.83	127,143,634,44 138,274,021,05 119,250,376,06 167,267,488,18 154,699,205,63 157,823,928,82 164,109,080,28 154,994,370,96 146,555,558,51 165,389,922,82
	3 4 5 6 7 8 9 10	ANIOCHA SOUTH BOMADI BURUTU ETHIOPE EAST ETHIOPE WEST IKA NORTH EAST IKA SOUTH ISOKO NORTH ISOKO SOUTH	94,301,339,27 80,612,104,98 115,854,171.10 105,409,293.31 107,975,032.04 114,473,457.89 107,663,961.87 101,303,853.97 113,280,319,31		3,434,225,98 3,743,170.06 3,199,793,56 4,598,681,93 4,184,085,97 4,285,929,66 4,543,876,30 4,273,582,13 4,021,125,85 4,496,516,20	4,011,681,23 4,372,573,37 5,371,937,10 4,887,628,03 5,006,596,44 5,307,916,06 4,992,172,71 4,697,266,63 5,252,592,50	3,702,952.76 4,036,071.58 3,450,176.09 4,958,526.91 4,511,488.99 4,621,301.90 4,899,432.76 4,607,988.19 4,335,777.30 4,848,366.75	2,009,334.18 2,190,094.53 1,872,169,92 2,690,646.69 2,448,070.40 2,507,658.21 2,658,580.42 2,500,433.78 2,352,723.92 2,630,870.46	27,467,300.79 29,630,772.24 26,378,301.86 33,793,524.45 33,258,638,94 33,427,410.57 32,225,816.85 30,956,232.28 29,844,810.83 34,881,257,60 27,374,476,39	127,143,634,44 138,274,021,05 119,250,376,06 167,267,488,18 154,699,205,63 157,823,928,82 164,109,080,28 154,994,370,96 146,555,558,51 165,389,922,82 137,041,979,39
DETT	3 4 5 6 7 8 8 9 10 11 12	ANIOCHA SOUTH BOMADI BURUTU ETHIOPE EAST IKA NORTH EAST IKA SOUTH ISOKO NORTH ISOKO SOUTH NDOKWA EAST NDOKWA WEST	94,301,339,27 80,612,104,98 115,854,171,10 105,409,293,31 107,975,032,04 114,473,457,89 107,663,961,87 101,303,853,97 113,280,319,31 95,190,382,47 98,174,483,37		3,434,225,98 3,743,170.06 3,199,793.56 4,598,681,93 4,184,085,97 4,285,929,66 4,543,876.30 4,273,582,13 4,021,125,85 4,496,516,20 3,778,459,48 3,896,909,52	4,011,681,23 4,372,573,37 5,371,937,10 4,887,628,03 5,006,596,44 5,307,916,06 4,992,172,71 4,697,266,63 5,252,592,50 4,413,796,61 4,552,163,68	3,702,952,76 4,036,071,58 3,450,176,09 4,958,526,91 4,511,488,99 4,621,301,90 4,899,432,76 4,607,988,19 4,335,777,30 4,848,366,75 4,074,122,39 4,201,841,10	2,009,334.18 2,190,094.53 1,872,169,92 2,690,646.69 2,448,070.40 2,507,658.21 2,658,580.42 2,500,433.78 2,352,723.92 2,630,870.46 2,210,742.05 2,280,046.08	27,467,300.79 29,630,772.24 26,378,301.86 33,793,524.45 33,258,638,94 33,427,410.57 32,225,816.85 30,956,232.28 29,844,810.83 34,881,257,60 27,374,476,39 30,156,435,58	127,143,634,44 138,274,021,05 119,250,376,06 167,267,488,18 154,699,205,63 157,823,928,82 164,109,080,28 154,994,370,96 146,555,558,51 165,389,922,82 137,041,979,39 143,261,879,34
DELTA	3 4 5 6 7 8 9 10 11 12 13	ANIOCHA SOUTH BOMADI BURUTU ETHIOPE EAST IKA NORTH EAST IKA SOUTH ISOKO NORTH ISOKO SOUTH NDOKWA EAST NDOKWA WEST OKPE	94,301,339,27 80,612,104,98 115,854,171,10 105,409,293,31 107,975,032,04 114,473,457,89 107,663,961,87 101,303,853,97 113,280,319,31 95,190,382,47 98,174,483,37 89,925,708,07		3,434,225,98 3,743,170,06 3,199,793,56 4,598,681,93 4,184,085,97 4,285,929,66 4,543,876,30 4,273,582,13 4,021,125,85 4,496,516,20 3,778,459,48 3,896,909,52 3,569,485,02	4,011,681,23 4,372,573,37 3,737,829,67 5,371,937,10 4,887,628,03 5,006,596,44 5,307,916,06 4,992,172,71 4,697,266,63 5,252,592,50 4,413,796,61 4,552,163,68 4,169,683,69	3,702,952,76 4,036,071,58 3,450,176,09 4,958,526,91 4,511,488,99 4,621,301,90 4,899,432,76 4,607,988,19 4,335,777,30 4,848,366,75 4,074,122,39 4,201,841,10 3,848,795,76	2,009,334.18 2,190,094.53 1,872,169,92 2,690,646.69 2,448,070.40 2,507,658.21 2,658,580.42 2,500,433,78 2,352,723.92 2,630,870.46 2,210,742.05 2,280,046.08 2,088,473.01	27,467,300.79 29,630,772.24 26,378,301.86 33,793,524.45 33,258,638.94 33,427,410.57 32,225,816.85 30,956,232.28 29,844,810.83 34,881,257,60 27,374,476.39 30,156,435.58 28,993,357,96	127,143,634,44 138,274,021,05 119,250,376,06 167,267,488,18 154,699,205,63 157,823,928,82 164,109,080,28 154,994,370,96 146,555,558,51 165,389,922,82 137,041,979,39 143,261,879,34 132,595,503,51
DELTA	3 4 5 6 7 8 8 9 10 11 12	ANIOCHA SOUTH BOMADI BURUTU ETHIOPE EAST IKA NORTH EAST IKA SOUTH ISOKO NORTH ISOKO SOUTH NDOKWA EAST NDOKWA WEST	94,301,339,27 80,612,104,98 115,854,171,10 105,409,293,31 107,975,032,04 114,473,457,89 107,663,961,87 101,303,853,97 113,280,319,31 95,190,382,47 98,174,483,37		3,434,225,98 3,743,170.06 3,199,793.56 4,598,681,93 4,184,085,97 4,285,929,66 4,543,876.30 4,273,582,13 4,021,125,85 4,496,516,20 3,778,459,48 3,896,909,52	4,011,681,23 4,372,573,37 5,371,937,10 4,887,628,03 5,006,596,44 5,307,916,06 4,992,172,71 4,697,266,63 5,252,592,50 4,413,796,61 4,552,163,68	3,702,952,76 4,036,071,58 3,450,176,09 4,958,526,91 4,511,488,99 4,621,301,90 4,899,432,76 4,607,988,19 4,335,777,30 4,848,366,75 4,074,122,39 4,201,841,10	2,009,334.18 2,190,094.53 1,872,169,92 2,690,646.69 2,448,070.40 2,507,658.21 2,658,580.42 2,500,433.78 2,352,723.92 2,630,870.46 2,210,742.05 2,280,046.08	27,467,300.79 29,630,772.24 26,378,301.86 33,793,524.45 33,258,638,94 33,427,410.57 32,225,816.85 30,956,232.28 29,844,810.83 34,881,257,60 27,374,476,39 30,156,435,58	127,143,634,44 138,274,021,05 119,250,376,06 167,267,488,18 154,699,205,63 157,823,928,82 164,109,080,28 154,994,370,96 146,555,558,51 165,389,922,82 137,041,979,39 143,261,879,34 132,595,503,51
DELTA	3 4 5 6 7 8 9 10 11 12 13	ANIOCHA SOUTH BOMADI BURUTU ETHIOPE EAST IKA NORTH EAST IKA SOUTH ISOKO NORTH ISOKO SOUTH NDOKWA EAST NDOKWA WEST OKPE	94,301,339,27 80,612,104,98 115,854,171,10 105,409,293,31 107,975,032,04 114,473,457,89 107,663,961,87 101,303,853,97 113,280,319,31 95,190,382,47 98,174,483,37 89,925,708,07		3,434,225,98 3,743,170,06 3,199,793,56 4,598,681,93 4,184,085,97 4,285,929,66 4,543,876,30 4,273,582,13 4,021,125,85 4,496,516,20 3,778,459,48 3,896,909,52 3,569,485,02	4,011,681,23 4,372,573,37 3,737,829,67 5,371,937,10 4,887,628,03 5,006,596,44 5,307,916,06 4,992,172,71 4,697,266,63 5,252,592,50 4,413,796,61 4,552,163,68 4,169,683,69	3,702,952,76 4,036,071,58 3,450,176,09 4,958,526,91 4,511,488,99 4,621,301,90 4,899,432,76 4,607,988,19 4,335,777,30 4,848,366,75 4,074,122,39 4,201,841,10 3,848,795,76	2,009,334.18 2,190,094.53 1,872,169,92 2,690,646.69 2,448,070.40 2,507,658.21 2,658,580.42 2,500,433,78 2,352,723.92 2,630,870.46 2,210,742.05 2,280,046.08 2,088,473.01	27,467,300.79 29,630,772.24 26,378,301.86 33,793,524.45 33,258,638.94 33,427,410.57 32,225,816.85 30,956,232.28 29,844,810.83 34,881,257,60 27,374,476.39 30,156,435.58 28,993,357,96	127,143,634,44 138,274,021.05 119,250,376.06 167,267,488.18 154,699,205.63 157,823,928.82 164,109,080.28 154,994,370.96 146,555,558.51 165,389,922.82 137,041,979.39 143,261,879.34 132,595,503.51 129,570,843.80
DELTA	3 4 5 6 7 8 9 10 11 12 13 14	ANIOCHA SOUTH BOMADI BURUTU ETHIOPE EAST ETHIOPE WEST IKA NORTH EAST IKA SOUTH ISOKO NORTH ISOKO SOUTH NDOKWA EAST NDOKWA WEST OKPE OSHIMILI NORTH	94,301,339,27 80,612,104,98 115,854,171,10 105,409,293,31 107,975,032,04 114,473,457,89 107,663,961,87 101,303,853,97 113,280,319,31 95,190,382,47 98,174,483,37 89,925,708,07 88,070,095,59		3,434,225,98 3,743,170.06 3,199,793.56 4,598,681.93 4,184,085.97 4,285,929.66 4,543,876.30 4,273,582.13 4,021,125.85 4,496,516.20 3,778,459.48 3,896,909,52 3,569,485.02 3,495,828.88	4,011,681,23 4,372,573,37 5,371,937,10 4,887,628,03 5,006,596,44 5,307,916,06 4,992,172,71 4,697,266,63 5,252,592,50 4,413,796,61 4,552,163,68 4,169,683,69 4,083,642,48	3,702,952,76 4,036,071,58 3,450,176,09 4,958,526,91 4,511,488,99 4,621,301,90 4,899,432,76 4,607,988,19 4,335,777,30 4,848,366,75 4,074,122,39 4,201,841,10 3,848,795,76 3,769,376,06	2,009,334.18 2,190,094.53 1,872,169,92 2,690,646.69 2,448,070.40 2,507,658.21 2,658,580.42 2,500,433.78 2,352,723.92 2,630,870.46 2,210,742.05 2,280,046.08 2,088,473.01 2,045,377,47	27,467,300.79 29,630,772.24 26,378,301.86 33,793,524.45 33,258,638,94 33,427,410.57 32,225,816.85 30,956,232,28 29,844,810.83 34,881,257,60 27,374,476,39 30,156,435,58 28,993,357,96 28,106,523,33	127,143,634,44 138,274,021.05 119,250,376.06 167,267,488.18 154,699,205.63 157,823,928.82 164,109,080.28 154,994,370.96 146,555,558.51 165,389,922.82 137,041,979.39 143,261,879.34 132,595,503.51 129,570,843.80 140,273,682.89
DELTA	3 4 5 6 7 8 9 10 11 11 12 13 14 15 16	ANIOCHA SOUTH BOMADI BURUTU ETHIOPE EAST ETHIOPE WEST IKA NORTH EAST IKA SOUTH ISOKO NORTH ISOKO NORTH ISOKO SOUTH NDOKWA EAST OKPE OSHIMILI NORTH OSHIMILI SOUTH PATANI	94,301,339,27 80,612,104,98 115,854,171,10 105,409,293,31 107,975,032,04 114,473,457,89 107,663,961,87 101,303,853,97 113,280,319,31 95,190,382,47 98,174,483,37 89,925,708,07 88,070,095,59 95,566,211,80 78,922,648,10		3,434,225,98 3,743,170.06 3,199,793.56 4,598,681.93 4,184,085.97 4,285,929.66 4,543,876.30 4,273,582.13 4,021,125.85 4,496,516.20 3,778,459.48 3,896,909.52 3,569,485.02 3,495,828.88 3,793,377.54 3,132,732.75	4,011,68123 4,372,573,37 5,371,937,10 4,887,628,03 5,006,596,44 5,307,916,06 4,992,172,71 4,697,266,63 5,252,592,50 4,413,796,61 4,552,163,68 4,169,683,69 4,083,642,48 4,431,223,10	3,702,952,76 4,036,071,58 3,450,176,09 4,958,526,91 4,511,488,99 4,621,301,90 4,899,432,76 4,607,988,19 4,335,777,30 4,848,366,75 4,074,122,39 4,201,841,10 3,848,795,76 3,769,376,06 4,009,207,78 3,377,867,80	2,009,334.18 2,190,094,53 1,872,169,92 2,690,646,69 2,448,070,40 2,507,658,21 2,658,580,42 2,500,433,78 2,352,723,92 2,630,870,46 2,210,742,05 2,280,046,08 2,088,473,01 2,045,377,47 2,219,470,47 1,832,933,25	27,467,300.79 29,630,772.24 26,378,301,86 33,793,524,45 33,258,638,94 33,427,410.57 32,225,816,85 30,956,232,28 29,844,810,83 34,881,257,60 27,374,476,39 30,156,435,58 28,993,357,96 28,106,523,33 30,173,192,20 25,236,863,17	127,143,634,44 138,274,021.05 119,250,376.06 167,267,488.18 154,699,205.63 157,823,928.82 164,109,080.28 154,994,370.96 146,555,558.51 165,389,922.82 137,041,979.39 143,261,879.34 132,595,503.51 129,570,843.80 140,273,682.89 116,162,537.84
DELTA	3 4 5 6 7 8 9 10 11 12 13 14 15 16 17	ANIOCHA SOUTH BOMADI BURUTU ETHIOPE EAST ETHIOPE WEST IKA NORTH EAST IKA SOUTH ISOKO NORTH ISOKO NORTH ISOKO SOUTH NDOKWA EAST NDOKWA WEST OKPE OSHIMILI NORTH OSHIMILI SOUTH PATANI SAPELE	94,301,339,27 80,612,104,98 115,854,171,10 105,409,293,31 107,975,032,04 114,473,457,89 107,663,961,87 101,303,853,97 113,280,319,31 95,190,382,47 98,174,483,37 89,925,708,07 88,070,095,59 95,566,211,80 78,922,648,10 99,409,176,62		3,434,225,98 3,743,170.06 3,199,793.56 4,598,681.93 4,184,085.97 4,285,929.66 4,543,876.30 4,273,582.13 4,021,125.85 4,496,516.20 3,3778,459.48 3,896,909.52 3,569,485.02 3,495,828.88 3,793,377.54 3,132,732.75 3,945,919.08	4,011,68123 4,372,573,37 3,737,829,67 5,371,937,10 4,887,628,03 5,006,596,44 5,307,916,06 4,992,172,71 4,697,266,63 5,252,592,50 4,413,796,61 4,552,163,68 4,169,683,69 4,083,642,48 4,431,223,10 3,659,492,77 4,609,414,05	3,702,952,76 4,036,071,58 3,450,176,09 4,958,526,91 4,511,488,99 4,621,301,90 4,899,432,76 4,607,988,19 4,335,777,30 4,848,366,75 4,074,122,39 4,201,841,10 3,848,795,76 3,769,376,06 4,090,207,78 3,377,867,80 4,254,685,63	2,009,334.18 2,190,094,53 1,872,169,92 2,690,646,69 2,448,070,40 2,507,658,21 2,658,580,42 2,500,433,78 2,352,723,92 2,630,870,46 2,210,742,05 2,280,046,08 2,088,473,01 2,045,377,47 2,219,470,47 1,832,933,25 2,308,721,13	27,467,300.79 29,630,772.24 26,378,301,86 33,793,524,45 33,258,638,94 33,427,410,57 32,225,816,85 30,956,232,28 29,844,810,83 34,881,257,60 27,374,476,39 30,156,435,58 28,993,357,96 28,106,523,33 30,173,192,20 25,236,863,17 31,516,433,53	127,143,634,44 138,274,021.05 119,250,376.06 167,267,488.18 154,699,205,63 157,823,928.82 164,109,080,28 154,994,370,96 146,555,558,51 165,389,922.82 137,041,979,39 143,261,879,34 132,595,503,51 129,570,843,80 140,273,682,89 116,162,537,84 146,044,350,03
DELTA	3 4 5 6 7 8 9 10 11 11 12 13 14 15 16 17 18	ANIOCHA SOUTH BOMADI BURUTU ETHIOPE EAST IKA NORTH EAST IKA SOUTH ISOKO NORTH ISOKO NORTH ISOKO SOUTH NDOKWA EAST NDOKWA WEST OKPE OSHIMILI NORTH OSHIMILI SOUTH PATANI SAPELE UDU	94,301,339,27 80,612,104,98 115,854,171.10 105,409,293.31 107,975,032.04 114,473,457.89 107,663,961.87 101,303,853.97 113,280,319,31 95,190,382,47 98,174,483.37 89,925,708.07 88,070,095.59 95,566,211.80 78,922,648,10 99,409,176.62 104,518,453.78		3,434,225,98 3,743,170.06 3,199,793.56 4,598,681.93 4,184,085.97 4,285,929.66 4,543,876.30 4,273,582.13 4,021,125.85 4,496,516.20 3,3778,459.48 3,896,909.52 3,569,485.02 3,495,828.88 3,793,377,54 3,132,732.75 3,945,919.08 4,148,725.25	4,011,68123 4,372,573,37 3,737,829,67 5,371,937,10 4,887,628,03 5,006,596,44 5,307,916,06 4,992,172,71 4,697,266,63 5,252,592,50 4,413,796,61 4,552,163,68 4,169,683,69 4,083,642,48 4,431,223,10 3,659,492,77 4,609,414,05 4,846,321,49	3,702,952,76 4,036,071,58 3,450,176,09 4,958,526,91 4,511,488,99 4,621,301,90 4,899,432,76 4,607,988,19 4,335,777,30 4,848,366,75 4,074,122,39 4,201,841,10 3,848,795,76 3,769,376,06 4,090,207,78 3,377,867,80 4,254,685,63 4,473,361,30	2,009,334.18 2,190,094.53 1,872,169,92 2,690,646.69 2,448,070.40 2,507,658.21 2,658,580.42 2,500,433,78 2,352,723.92 2,630,870.46 2,210,742.05 2,280,046.08 2,088,473.01 2,045,377,47 2,219,470,47 1,832,933.25 2,308,721.13 2,427,381.16	27,467,300.79 29,630,772.24 26,378,301,86 33,793,524,45 33,258,638,94 33,427,410,57 32,225,816,85 30,956,232,28 29,844,810,83 34,881,257,60 27,374,476,39 30,156,435,58 28,993,357,96 28,106,523,33 30,173,192,20 25,236,863,17 31,516,433,53 29,796,952,02	127,143,634,44 138,274,021.05 119,250,376,06 167,267,488,18 154,699,205,63 157,823,928,82 164,109,080,28 154,994,370,96 146,555,558,51 165,389,922,82 137,041,979,39 143,261,879,34 132,595,503,51 129,570,843,80 140,273,682,89 116,162,537,84 146,044,350,03 150,211,195,00
DELTA	3 4 5 6 7 8 9 10 11 12 13 14 15 16 17	ANIOCHA SOUTH BOMADI BURUTU ETHIOPE EAST ETHIOPE WEST IKA NORTH EAST IKA SOUTH ISOKO NORTH ISOKO NORTH ISOKO SOUTH NDOKWA EAST NDOKWA WEST OKPE OSHIMILI NORTH OSHIMILI SOUTH PATANI SAPELE	94,301,339,27 80,612,104,98 115,854,171,10 105,409,293,31 107,975,032,04 114,473,457,89 107,663,961,87 101,303,853,97 113,280,319,31 95,190,382,47 98,174,483,37 89,925,708,07 88,070,095,59 95,566,211,80 78,922,648,10 99,409,176,62		3,434,225,98 3,743,170.06 3,199,793.56 4,598,681.93 4,184,085.97 4,285,929.66 4,543,876.30 4,273,582.13 4,021,125.85 4,496,516.20 3,3778,459.48 3,896,909.52 3,569,485.02 3,495,828.88 3,793,377.54 3,132,732.75 3,945,919.08	4,011,68123 4,372,573,37 3,737,829,67 5,371,937,10 4,887,628,03 5,006,596,44 5,307,916,06 4,992,172,71 4,697,266,63 5,252,592,50 4,413,796,61 4,552,163,68 4,169,683,69 4,083,642,48 4,431,223,10 3,659,492,77 4,609,414,05	3,702,952,76 4,036,071,58 3,450,176,09 4,958,526,91 4,511,488,99 4,621,301,90 4,899,432,76 4,607,988,19 4,335,777,30 4,848,366,75 4,074,122,39 4,201,841,10 3,848,795,76 3,769,376,06 4,090,207,78 3,377,867,80 4,254,685,63	2,009,334.18 2,190,094,53 1,872,169,92 2,690,646,69 2,448,070,40 2,507,658,21 2,658,580,42 2,500,433,78 2,352,723,92 2,630,870,46 2,210,742,05 2,280,046,08 2,088,473,01 2,045,377,47 2,219,470,47 1,832,933,25 2,308,721,13	27,467,300.79 29,630,772.24 26,378,301,86 33,793,524,45 33,258,638,94 33,427,410,57 32,225,816,85 30,956,232,28 29,844,810,83 34,881,257,60 27,374,476,39 30,156,435,58 28,993,357,96 28,106,523,33 30,173,192,20 25,236,863,17 31,516,433,53	127,143,634,44 138,274,021.05 119,250,376.06 167,267,488,18 154,699,205,63 157,823,928,82 164,109,080,28 154,994,370,96 146,555,558,51 165,389,922,82 137,041,979,39 143,261,879,34 132,595,503,51 129,570,843,80 140,273,682,89 116,162,537,84 146,044,350,03 150,211,195,00
DELTA	3 4 5 6 7 8 9 10 11 11 12 13 14 15 16 17 18	ANIOCHA SOUTH BOMADI BURUTU ETHIOPE EAST IKA NORTH EAST IKA SOUTH ISOKO NORTH ISOKO NORTH ISOKO SOUTH NDOKWA EAST NDOKWA WEST OKPE OSHIMILI NORTH OSHIMILI SOUTH PATANI SAPELE UDU	94,301,339,27 80,612,104,98 115,854,171.10 105,409,293.31 107,975,032.04 114,473,457.89 107,663,961.87 101,303,853.97 113,280,319,31 95,190,382,47 98,174,483.37 89,925,708.07 88,070,095.59 95,566,211.80 78,922,648,10 99,409,176.62 104,518,453.78		3,434,225,98 3,743,170.06 3,199,793.56 4,598,681.93 4,184,085.97 4,285,929.66 4,543,876.30 4,273,582.13 4,021,125.85 4,496,516.20 3,3778,459.48 3,896,909.52 3,569,485.02 3,495,828.88 3,793,377,54 3,132,732.75 3,945,919.08 4,148,725.25	4,011,68123 4,372,573,37 3,737,829,67 5,371,937,10 4,887,628,03 5,006,596,44 5,307,916,06 4,992,172,71 4,697,266,63 5,252,592,50 4,413,796,61 4,552,163,68 4,169,683,69 4,083,642,48 4,431,223,10 3,659,492,77 4,609,414,05 4,846,321,49	3,702,952,76 4,036,071,58 3,450,176,09 4,958,526,91 4,511,488,99 4,621,301,90 4,899,432,76 4,607,988,19 4,335,777,30 4,848,366,75 4,074,122,39 4,201,841,10 3,848,795,76 3,769,376,06 4,090,207,78 3,377,867,80 4,254,685,63 4,473,361,30	2,009,334.18 2,190,094.53 1,872,169,92 2,690,646.69 2,448,070.40 2,507,658.21 2,658,580.42 2,500,433,78 2,352,723.92 2,630,870.46 2,210,742.05 2,280,046.08 2,088,473.01 2,045,377,47 2,219,470,47 1,832,933.25 2,308,721.13 2,427,381.16	27,467,300.79 29,630,772.24 26,378,301,86 33,793,524,45 33,258,638,94 33,427,410,57 32,225,816,85 30,956,232,28 29,844,810,83 34,881,257,60 27,374,476,39 30,156,435,58 28,993,357,96 28,106,523,33 30,173,192,20 25,236,863,17 31,516,433,53 29,796,952,02	127,143,634,44 138,274,021.05 119,250,376,06 167,267,488,18 154,699,205,63 157,823,928,82 164,109,080,28 154,994,370,96 146,555,558,51 165,389,922,82 137,041,979,39 143,261,879,34 132,595,503,51 129,570,843,80 140,273,682,89 116,162,537,84 146,044,350,03 150,211,195,00 197,763,430,27
DELTA	3 4 5 6 7 8 9 10 11 11 12 13 14 15 16 17 18	ANIOCHA SOUTH BOMADI BURUTU ETHIOPE EAST IKA NORTH EAST IKA SOUTH ISOKO NORTH ISOKO NORTH ISOKO SOUTH NDOKWA EAST NDOKWA WEST OKPE OSHIMILI NORTH OSHIMILI SOUTH PATANI SAPELE UDU UGHELLI NORTH	94,301,339,27 80,612,104,98 115,854,171.10 105,409,293.31 107,975,032.04 114,473,457,89 107,663,961,87 101,303,853.97 113,280,319,31 95,190,382,47 98,174,483,37 89,925,708,07 88,070,095,59 95,566,211,80 78,922,648,10 99,409,176,62 104,518,453,78 136,498,058,49		3,434,225,98 3,743,170.06 3,199,79356 4,598,681,93 4,184,085,97 4,285,929,66 4,543,876,30 4,273,582,13 4,021,125,85 4,496,516,20 3,778,459,48 3,896,909,52 3,569,485,02 3,495,828,88 3,793,377,54 3,132,732,75 3,945,919,08 4,148,725,25 5,418,114,42	4,011,68123 4,372,573,37 3,737,829,67 5,371,937,10 4,887,628,03 5,006,596,44 5,307,916,06 4,992,172,71 4,697,266,63 5,252,592,50 4,413,796,61 4,552,163,68 4,169,683,69 4,083,642,48 4,469,683,69 4,083,642,48 4,431,223,10 3,659,492,77 4,609,414,05 4,846,321,49 6,329,154,81	3,702,952,76 4,036,071,58 3,450,176,09 4,958,526,91 4,511,488,99 4,621,301,90 4,899,432,76 4,607,988,19 4,335,777,30 4,848,366,75 4,074,122,39 4,201,841,10 3,848,795,76 3,769,376,06 4,090,207,78 3,377,867,80 4,254,685,63 4,473,361,30 5,842,079,65	2,009,334.18 2,190,094.53 1,872,169,92 2,690,646.69 2,448,070.40 2,507,658.21 2,658,580.42 2,500,433.78 2,352,723.92 2,630,870.46 2,210,742.05 2,280,046.08 2,293,046 2,293,046.08 2,280,047,17 2,219,470,477 1,832,933,25 2,308,721,13 2,427,381.16 3,170,089,14	27,467,300.79 29,630,772.24 26,378,301.86 33,793,524.45 33,258,638.94 33,427,410.57 32,225,816.85 30,956,232.28 29,844,810.83 34,881,257,60 27,374,476.39 30,156,435,58 28,993,357,96 28,106,523,33 30,173,192,20 25,236,863,17 31,516,433,53 29,776,952,02 40,505,933,76	127,143,634,44 138,274,021.05 119,250,376,06 167,267,488,18 154,699,205,63 157,823,928,82 164,109,080,28 154,994,370,96 146,555,558,51 165,389,922,82 137,041,979,39 143,261,879,34 132,595,503,51 129,570,843,80 140,273,682,89 116,162,537,84 146,044,350,03 150,211,195,00 197,763,430,27 158,689,649,46
DELTA	3 4 5 6 7 8 9 10 11 12 13 14 15 16 17 18 19 20 21	ANIOCHA SOUTH BOMADI BURUTU ETHIOPE EAST IKA NORTH EAST IKA SOUTH ISOKO NORTH ISOKO NORTH ISOKO SOUTH NDOKWA EAST NDOKWA WEST OKPE OSHIMILI NORTH OSHIMILI SOUTH PATANI SAPELE UDU UGHELLI NORTH UGHELLI SOUTH	94,301,339,27 80,612,104,98 115,854,171.10 105,409,293.31 107,975,032.04 114,473,457.89 107,663,961.87 101,303,853.97 113,280,319.31 95,190,382.47 98,174,483.37 89,925,708.07 88,070,095.59 95,566,211.80 78,922,448.10 99,409,176.62 104,518,453.78 136,498,058.49 108,204,120.18 85,815,476.29		3,434,225,98 3,743,170,06 3,199,79356 4,598,681,93 4,184,085,97 4,285,929,66 4,543,876,30 4,273,582,13 4,021,125,85 4,496,516,20 3,778,459,48 3,896,909,52 3,569,485,02 3,495,828,88 3,793,377,54 3,132,732,75 3,945,919,08 4,148,725,25 5,418,114,42 4,295,023,02 3,406,334,67	4,011,68123 4,372,573,37 5,371,937,10 4,887,628,03 5,006,596,44 5,307,916,06 4,992,172,71 4,697,266,63 5,252,592,50 4,413,796,61 4,552,163,68 4,169,683,69 4,083,642,48 4,431,223,10 3,659,492,77 4,609,414,05 4,846,321,49 6,329,154,81 5,017,218,82 3,979,100,08	3,702,952,76 4,036,071,58 3,450,176,09 4,958,526,91 4,511,488,99 4,621,301,90 4,899,432,76 4,607,988,19 4,335,777,30 4,848,366,75 4,074,122,39 4,201,841,10 3,848,795,76 3,376,376,06 4,090,207,78 3,377,867,80 4,254,685,63 4,473,361,30 5,842,079,65 4,631,106,81 3,672,878,97	2,009,334.18 2,190,094,53 1,872,169,92 2,690,646,69 2,448,070,40 2,507,658,21 2,658,580,42 2,500,433,78 2,352,723,92 2,630,870,46 2,210,742,05 2,280,046,08 2,088,473,01 2,045,377,47 2,219,470,47 1,832,933,25 2,308,721,13 2,427,381,16 3,170,089,14 2,512,978,65 1,993,015,23	27,467,300.79 29,630,772.24 26,378,301,86 33,793,524,45 33,258,638,94 33,427,410,57 32,225,816,85 30,956,232,28 29,844,810,83 34,881,257,60 27,374,476,39 30,156,435,58 28,993,357,96 28,106,523,33 30,173,192,20 25,236,863,17 31,516,433,53 29,776,952,02 40,505,933,76 34,029,201,97 28,412,361,63	127,143,634,44 138,274,021,05 119,250,376,06 167,267,488,18 154,699,205,63 157,823,928,82 164,109,080,28 154,994,370,96 146,555,558,51 165,389,922,82 137,041,979,39 143,261,879,34 132,595,503,51 129,570,843,80 140,273,682,89 116,162,537,84 146,044,350,33 150,211,195,00 197,763,430,27 158,689,649,46 127,279,166,87
DELTA	3 4 5 6 7 8 9 10 11 11 12 13 14 15 16 17 18 19 20 21 22	ANIOCHA SOUTH BOMADI BURUTU ETHIOPE EAST IKA NORTH EAST IKA SOUTH ISOKO NORTH ISOKO NORTH ISOKO SOUTH NDOKWA EAST NDOKWA WEST OKPE OSHIMILI NORTH OSHIMILI SOUTH PATANI SAPELE UDU UGHELLI NORTH UGHELLI SOUTH UGHELLI SOUTH	94,301,339,27 80,612,104,98 115,854,171,10 105,409,293,31 107,975,032,04 114,473,457,89 107,663,961,87 101,303,853,97 113,280,319,31 95,190,382,47 98,174,483,37 89,925,708,07 88,070,095,59 95,566,211,80 78,922,648,10 99,409,176,62 104,518,453,78 136,498,058,49 108,204,120,18 85,815,476,29 100,832,041,99		3,434,225,98 3,743,170,06 3,199,79356 4,598,681,93 4,184,085,97 4,285,929,66 4,543,876,30 4,273,582,13 4,021,125,85 4,496,516,20 3,778,459,48 3,896,909,52 3,569,485,02 3,369,485,02 3,369,485,02 3,369,485,02 3,3793,377,54 3,132,732,75 3,132,732,75 3,132,732,75 3,3945,919,08 4,148,725,25 5,418,114,42 4,225,023,02 3,406,334,67 4,002,397,88	4,011,68123 4,372,573,37 5,371,937,10 4,887,628,03 5,006,596,44 5,307,916,06 4,992,172,71 4,697,266,63 5,252,592,50 4,413,796,61 4,552,163,68 4,169,683,69 4,403,642,48 4,431,223,10 3,659,492,77 4,609,414,05 4,846,321,49 6,329,154,81 5,017,218,82 3,979,100,08 4,675,389,61	3,702,952,76 4,036,071,58 3,450,176,09 4,958,526,91 4,511,488,99 4,621,301,90 4,899,432,76 4,607,988,19 4,335,777,30 4,848,366,75 4,074,122,39 4,201,841,10 3,848,795,76 3,376,376,06 4,090,207,78 3,377,867,80 4,254,685,63 4,473,361,30 5,842,079,65 4,631,106,81 3,672,878,97 4,315,583,88	2,009,334.18 2,190,094,53 1,872,169,92 2,690,646,69 2,448,070,40 2,507,658,21 2,658,580,42 2,500,433,78 2,352,723,92 2,630,870,46 2,210,742,05 2,280,046,08 2,088,473,01 2,045,377,47 2,219,470,47 1,832,933,25 2,308,721,13 2,427,381,16 3,170,089,14 2,512,978,65 1,993,015,23 2,341,766,36	27,467,300.79 29,630,772.24 26,378,301,86 33,793,524,45 33,258,638,94 33,427,410,57 32,225,816,85 30,956,232,28 29,844,810,83 34,881,257,60 27,374,476,39 30,156,435,58 28,993,357,96 28,106,523,33 30,173,192,20 25,236,863,17 31,516,433,53 29,776,952,02 40,505,933,76 34,029,201,97 28,412,361,63 32,696,870,52	127,143,634,44 138,274,021.05 119,250,376,06 167,267,488,18 154,699,205,63 157,823,928,82 164,109,080,28 154,994,370,96 146,555,558,51 165,389,922,82 137,041,979,39 143,261,879,34 132,595,503,51 129,570,843,80 140,273,682,89 116,162,537,84 146,044,35003 150,211,195,00 197,763,430,27 158,689,649,46 127,279,166,87 148,864,050,24
DELTA	3 4 5 6 7 8 9 10 11 12 13 14 15 16 17 18 19 20 21	ANIOCHA SOUTH BOMADI BURUTU ETHIOPE EAST IKA NORTH EAST IKA SOUTH ISOKO NORTH ISOKO NORTH ISOKO SOUTH NDOKWA EAST NDOKWA WEST OKPE OSHIMILI NORTH OSHIMILI SOUTH PATANI SAPELE UDU UGHELLI NORTH UGHELLI SOUTH	94,301,339,27 80,612,104,98 115,854,171.10 105,409,293.31 107,975,032.04 114,473,457.89 107,663,961.87 101,303,853.97 113,280,319.31 95,190,382.47 98,174,483.37 89,925,708.07 88,070,095.59 95,566,211.80 78,922,448.10 99,409,176.62 104,518,453.78 136,498,058.49 108,204,120.18 85,815,476.29		3,434,225,98 3,743,170,06 3,199,79356 4,598,681,93 4,184,085,97 4,285,929,66 4,543,876,30 4,273,582,13 4,021,125,85 4,496,516,20 3,778,459,48 3,896,909,52 3,569,485,02 3,495,828,88 3,793,377,54 3,132,732,75 3,945,919,08 4,148,725,25 5,418,114,42 4,295,023,02 3,406,334,67	4,011,68123 4,372,573,37 5,371,937,10 4,887,628,03 5,006,596,44 5,307,916,06 4,992,172,71 4,697,266,63 5,252,592,50 4,413,796,61 4,552,163,68 4,169,683,69 4,083,642,48 4,431,223,10 3,659,492,77 4,609,414,05 4,846,321,49 6,329,154,81 5,017,218,82 3,979,100,08	3,702,952,76 4,036,071,58 3,450,176,09 4,958,526,91 4,511,488,99 4,621,301,90 4,899,432,76 4,607,988,19 4,335,777,30 4,848,366,75 4,074,122,39 4,201,841,10 3,848,795,76 3,376,376,06 4,090,207,78 3,377,867,80 4,254,685,63 4,473,361,30 5,842,079,65 4,631,106,81 3,672,878,97 4,315,583,88 5,363,029,87	2,009,334.18 2,190,094,53 1,872,169,92 2,690,646,69 2,448,070,40 2,507,658,21 2,658,580,42 2,500,433,78 2,352,723,92 2,630,870,46 2,210,742,05 2,280,046,08 2,088,473,01 2,045,377,47 2,219,470,47 1,832,933,25 2,308,721,13 2,427,381,16 3,170,089,14 2,512,978,65 1,993,015,23	27,467,300.79 29,630,772.24 26,378,301,86 33,793,524,45 33,258,638,94 33,427,410,57 32,225,816,85 30,956,232,28 29,844,810,83 34,881,257,60 27,374,476,39 30,156,435,58 28,993,357,96 28,106,523,33 30,173,192,20 25,236,863,17 31,516,433,53 29,776,952,02 40,505,933,76 34,029,201,97 28,412,361,63	127,143,634,44 138,274,021.05 119,250,376,06 167,267,488,18 154,699,205,63 157,823,928,82 164,109,080,28 154,994,370,96 146,555,558,51 165,389,922,82 137,041,979,39 143,261,879,34 132,595,503,51 129,570,843,80 140,273,682,89 116,162,537,84 146,044,35003 150,211,195,00 197,763,430,27 158,689,649,46 127,279,166,87 148,864,050,24
DELTA	3 4 5 6 7 8 9 10 11 11 12 13 14 15 16 17 18 19 20 21 22	ANIOCHA SOUTH BOMADI BURUTU ETHIOPE EAST IKA NORTH EAST IKA SOUTH ISOKO NORTH ISOKO NORTH ISOKO SOUTH NDOKWA EAST NDOKWA WEST OKPE OSHIMILI NORTH OSHIMILI SOUTH PATANI SAPELE UDU UGHELLI NORTH UGHELLI SOUTH UGHELLI SOUTH	94,301,339,27 80,612,104,98 115,854,171,10 105,409,293,31 107,975,032,04 114,473,457,89 107,663,961,87 101,303,853,97 113,280,319,31 95,190,382,47 98,174,483,37 89,925,708,07 88,070,095,59 95,566,211,80 78,922,648,10 99,409,176,62 104,518,453,78 136,498,058,49 108,204,120,18 85,815,476,29 100,832,041,99		3,434,225,98 3,743,170,06 3,199,79356 4,598,681,93 4,184,085,97 4,285,929,66 4,543,876,30 4,273,582,13 4,021,125,85 4,496,516,20 3,778,459,48 3,896,909,52 3,569,485,02 3,369,485,02 3,369,485,02 3,369,485,02 3,3793,377,54 3,132,732,75 3,132,732,75 3,132,732,75 3,3945,919,08 4,148,725,25 5,418,114,42 4,225,023,02 3,406,334,67 4,002,397,88	4,011,68123 4,372,573,37 5,371,937,10 4,887,628,03 5,006,596,44 5,307,916,06 4,992,172,71 4,697,266,63 5,252,592,50 4,413,796,61 4,552,163,68 4,169,683,69 4,403,642,48 4,431,223,10 3,659,492,77 4,609,414,05 4,846,321,49 6,329,154,81 5,017,218,82 3,979,100,08 4,675,389,61	3,702,952,76 4,036,071,58 3,450,176,09 4,958,526,91 4,511,488,99 4,621,301,90 4,899,432,76 4,607,988,19 4,335,777,30 4,848,366,75 4,074,122,39 4,201,841,10 3,848,795,76 3,376,376,06 4,090,207,78 3,377,867,80 4,254,685,63 4,473,361,30 5,842,079,65 4,631,106,81 3,672,878,97 4,315,583,88	2,009,334.18 2,190,094,53 1,872,169,92 2,690,646,69 2,448,070,40 2,507,658,21 2,658,580,42 2,500,433,78 2,352,723,92 2,630,870,46 2,210,742,05 2,280,046,08 2,088,473,01 2,045,377,47 2,219,470,47 1,832,933,25 2,308,721,13 2,427,381,16 3,170,089,14 2,512,978,65 1,993,015,23 2,341,766,36	27,467,300.79 29,630,772.24 26,378,301,86 33,793,524,45 33,258,638,94 33,427,410,57 32,225,816,85 30,956,232,28 29,844,810,83 34,881,257,60 27,374,476,39 30,156,435,58 28,993,357,96 28,106,523,33 30,173,192,20 25,236,863,17 31,516,433,53 29,776,952,02 40,505,933,76 34,029,201,97 28,412,361,63 32,696,870,52	127,143,634,44 138,274,021.05 119,250,376.06 167,267,488.18 154,699,205.63 157,823,928.82 164,109,080,28 154,994,370.96 146,555,558.51 165,389,922.82 137,041,979.39 143,261,879.34 132,595,503,51 129,570,843,80 140,273,682,89 116,162,537,84 146,044,350,03 150,211,195,00 197,763,430,27 158,689,649,46 127,279,166,87
DELTA	3 4 5 6 7 8 9 10 11 11 12 13 14 15 16 17 18 19 20 21 22 23	ANIOCHA SOUTH BOMADI BURUTU ETHIOPE EAST IKA NORTH EAST IKA SOUTH ISOKO NORTH ISOKO NORTH ISOKO SOUTH NDOKWA EAST NDOKWA WEST OKPE OSHIMILI NORTH OSHIMILI SOUTH PATANI SAPELE UDU UGHELLI NORTH UGHELLI SOUTH UGHELLI SOUTH UKWUANI UVWIE WARRI SOUTH	94,301,339,27 80,612,104,98 115,854,171,10 105,409,293,31 107,975,032,04 114,473,457,89 107,663,961,87 101,303,853,97 113,280,319,31 95,190,382,47 98,174,483,37 89,925,708,07 88,070,095,59 95,566,211,80 78,922,648,10 99,409,176,62 104,518,453,78 136,498,058,49 108,204,120,18 85,815,476,29 100,832,041,99 125,305,235,12		3,434,225,98 3,743,170,06 3,199,79356 4,598,681,93 4,184,085,97 4,285,929,66 4,543,876,30 4,273,582,13 4,021,125,85 4,496,516,20 3,778,459,48 3,896,909,52 3,569,485,02 3,369,485,02 3,369,485,02 3,369,485,02 3,369,485,02 3,345,919,08 4,148,725,25 5,418,114,42 4,295,023,02 3,406,334,67 4,002,397,88 4,4973,829,73	4,011,68123 4,372,573,37 3,737,829,67 5,371,937,10 4,887,628,03 5,006,596,44 5,307,916,06 4,992,172,71 4,697,266,63 5,252,592,50 4,413,796,61 4,552,163,68 4,169,683,69 4,083,642,48 4,431,223,10 3,659,492,77 4,609,414,05 4,846,321,49 6,329,154,81 5,017,218,82 3,3779,100,08 4,675,389,61 5,810,164,93	3,702,952,76 4,036,071,58 3,450,176,09 4,958,526,91 4,511,488,99 4,621,301,90 4,899,432,76 4,607,988,19 4,335,777,30 4,848,366,75 4,074,122,39 4,201,841,10 3,848,795,76 3,376,376,06 4,090,207,78 3,377,867,80 4,254,685,63 4,473,361,30 5,842,079,65 4,631,106,81 3,672,878,97 4,315,583,88 5,363,029,87	2,009,334.18 2,190,094,53 1,872,169,92 2,690,646,69 2,448,070,40 2,507,658,21 2,658,580,42 2,500,433,78 2,352,723,92 2,630,870,46 2,210,742,05 2,280,046,08 2,088,473,01 2,045,377,47 2,219,470,47 1,832,933,25 2,308,721,13 2,427,381,16 3,170,089,14 2,512,978,65 1,993,015,23 2,341,766,36 2,910,142,24	27,467,300.79 29,630,772.24 26,378,301.86 33,793,524.45 33,258,638.94 33,427,410.57 32,225,816.85 30,956,232.28 29,844,810.83 34,881,257,60 27,374,476,39 30,156,435,58 28,993,357,96 28,106,523,33 30,173,192,20 25,236,863,17 31,516,433,53 29,776,952,02 40,505,933,76 34,029,201,97 28,412,361,63 32,696,870,52 39,444,420,50	138,274,021.05 119,250,376.06 167,267,488.18 154,699,205.63 157,823,928.82 164,109,080.28 154,994,370.96 146,555,558.51 165,389,922.82 137,041,979.39 143,261,879.34 132,595,503.51 129,570,843.80 140,273,682.89 116,162,537.84 146,044,350.03 150,211,195.00 197,763,430.27 158,689,649.46 127,279,166.87 148,864,050.24 183,806,822.37

1 0.900000 0.00100 0.9											
1 0.00000 0.00100 0.0		1	ABAKALIKI	112,454,552.88	(3,490,824.80)	4,463,738.47	5,214,303.28	4,813,024.17	2,611,692.51	29,375,179.65	155,441,666.16
<td></td> <td>2</td> <td>AFIKPO NORTH</td> <td>105,594,648.45</td> <td>(3,422,225.75)</td> <td>4,191,443.41</td> <td>4,896,222.59</td> <td>4,519,422.14</td> <td>2,452,375.16</td> <td>29,669,806.69</td> <td>147,901,692.68</td>		2	AFIKPO NORTH	105,594,648.45	(3,422,225.75)	4,191,443.41	4,896,222.59	4,519,422.14	2,452,375.16	29,669,806.69	147,901,692.68
1 1 Conv. Solution Conv. Conv. <thconv.< th=""> Conv. Con</thconv.<>		3	AFIKPO SOUTH	106,503,671.95	(3,431,315.99)	4,227,525.92	4,938,372.28	4,558,328.09	2,473,486.71	29,697,593.73	148,967,662.70
1 1 2775281 10% 30% <td></td> <td>4</td> <td>EBONYI</td> <td>102,699,299.77</td> <td>(3,393,272.27)</td> <td>4,076,516.27</td> <td>4,761,970.79</td> <td>4,395,502.00</td> <td>2,385,132.35</td> <td>27,875,161.52</td> <td>142,800,310.45</td>		4	EBONYI	102,699,299.77	(3,393,272.27)	4,076,516.27	4,761,970.79	4,395,502.00	2,385,132.35	27,875,161.52	142,800,310.45
1 0.900 0.32180402 0.000018 0.0		5	EZZA NORTH	102,366,034.89	(3,389,939.62)	4,063,287.75	4,746,517.93	4,381,238.36	2,377,392.46	29,007,257.50	143,551,789.28
1 0.900 0.32180402 0.000018 0.0		6	EZZA SOUTH	106 398 435 26	(3 4 3 0 2 6 3 6 2)	4 223 348 69	4 933 492 65	4 553 823 99	2 471 042 65	28 258 996 43	147,408,876.05
1 0	FRONVI										
9 9 9 99 <td>EBONYI</td> <td></td>	EBONYI										
No. No. <td></td> <td>8</td> <td>ISHIELU</td> <td>110,117,985.18</td> <td>(3,467,459.12)</td> <td>4,370,991.42</td> <td>5,105,961.09</td> <td>4,713,019.71</td> <td>2,557,427.07</td> <td></td> <td>152,732,418.98</td>		8	ISHIELU	110,117,985.18	(3,467,459.12)	4,370,991.42	5,105,961.09	4,713,019.71	2,557,427.07		152,732,418.98
1 9 9000000 312 9000000 312 9000000 312 9000000 312 9000000 312 9000000 312 9000000 312 9000000		9	IVO	99,630,394.26	(3,362,583.21)	3,954,700.03	4,619,671.49	4,264,153.68	2,313,858.78	27,518,450.63	138,938,645.66
12 300000 1020020 1020		10	IZZI	138,386,186.63	(3,750,141.14)	5,493,061.23	6,416,703.72	5,922,891.02	3,213,939.83	34,338,813.51	190,021,454.81
Image: start Image: start<		11	OHAOZARA	107,357,937.13	(3,439,858.64)	4,261,434.88	4,977,982.93	4,594,890.41	2,493,326.53	29,188,506.17	149,434,219.40
BARNINSI Josebano BARRINSI		12	OHAUKWU	118,461,236.90	(3,550,891.64)	4,702,166.04	5,492,821.77	5,070,108.61	2,751,194.30	32,064,314.44	164,990,950.42
I AM00200 DisP22000 I SSM0402 SSM0402 SSM0200 SSM2200 SSM2200 <thssm200< th=""> <thssm200< th=""></thssm200<></thssm200<>		13	ONICHA	129,744,447.57	(3,663,723.75)	5,150,038.54	6,016,002.75	5,553,026.95	3,013,240.40	34,504,933.01	180,317,965.47
I AM00200 DisP22000 I SSM0402 SSM0402 SSM0200 SSM2200 SSM2200 <thssm200< th=""> <thssm200< th=""></thssm200<></thssm200<>	EBONYI TOTAL			1.464.033.297.08	(45.401.963.48)	58,112,913,84	67.884.433.61	62.660.225.57	34.001.333.86	393.998.875.40	2,035,289,115.87
1 1 0000000 0223340 02334200 0223340 02233400 02233400 02233400 02233400 02334400 02334400 02334400 02344400 02444200 02442400 02444000 02444000 0244440 0244440 02444440 02444440 02444444		1			(,,,,,,,,,,,,						
1 9 MANDARI MARTINA 9 MARRINA 9 MARRINA <t< td=""><td></td><td></td><td></td><td></td><td></td><td></td><td></td><td></td><td></td><td></td><td></td></t<>											
1 0				, . ,	-						
1 5 5 5 5 5 3		3	ESAN CENTRAL	84,658,841.21	-	3,360,423.53	3,925,469.11	3,623,375.30	1,966,153.04	28,581,153.21	126,115,415.41
1 1 000000000 000000000 000000000 000000000 000000000 0000		4	ESAN NORTH EAST	87,158,771.37	-	3,459,655.04	4,041,386.11	3,730,371.63	2,024,212.49	29,427,181.27	129,841,577.90
1 0		5	ESAN SOUTH EAST	104,359,110.70	-	4,142,400.33	4,838,933.06	4,466,541.46	2,423,680.51	32,343,012.53	152,573,678.59
i i Constraint Constraint <thconstraint< th=""> Constraint <t< td=""><td></td><td>6</td><td>ESAN WEST</td><td>88,701,471.30</td><td>-</td><td>3,520,890.52</td><td>4,112,918.16</td><td>3,796,398.76</td><td>2,060,040.81</td><td>29,818,731.45</td><td>132,010,451.01</td></t<></thconstraint<>		6	ESAN WEST	88,701,471.30	-	3,520,890.52	4,112,918.16	3,796,398.76	2,060,040.81	29,818,731.45	132,010,451.01
i i Constraint Constraint <thconstraint< th=""> Constraint <t< td=""><td></td><td>7</td><td>ETSAKO CENTRAL</td><td>88,783,057.40</td><td>-</td><td>3,524,128.98</td><td>4,116,701.16</td><td>3,799,890.63</td><td>2,061,935.60</td><td>27,934,094.84</td><td>130,219,808.60</td></t<></thconstraint<>		7	ETSAKO CENTRAL	88,783,057.40	-	3,524,128.98	4,116,701.16	3,799,890.63	2,061,935.60	27,934,094.84	130,219,808.60
P C					_						149,693,480.83
Image Image <th< td=""><td></td><td></td><td></td><td></td><td></td><td></td><td></td><td></td><td></td><td></td><td>164,744,374.40</td></th<>											164,744,374.40
1 0	EDO				-				,,		
1 04000 14547290 0.51115427 0.9732130 0.4313963 0.431963 0.431963 0.431963 0.431963 0.4319633 0.4319633 0.4319633					-						121,461,615.19
1 0 0 4 5 5 3 5 3 5		11	IKPOBA OKHA	141,536,166.09	-	5,618,095.60	6,562,762.26	6,057,709.28	3,287,096.30	44,602,161.69	207,663,991.22
14 0004.NERTN MAT 101482.91129 4.422.944.7 1044.647.07 4.402.188.97 2.528.243.81 30.292.913.913.91 30.292.913.913.91 30.292.913.91 30.292.913.91 30.292.913.91 30.292.913.91 30.292.913.91 30.292.913.91 30.292.913.91 30.292.913.91 30.292.913.91 30.292.913.91 30.292.913.91 30.292.913.91 30.292.913.91 30.292.913.91 30.292.913.91 <td> </td> <td>12</td> <td>OREDO</td> <td>145,663,232.37</td> <td>-</td> <td>5,781,914.17</td> <td>6,754,126.46</td> <td>6,234,346.59</td> <td>3,382,945.05</td> <td>44,817,044.13</td> <td>212,633,608.78</td>		12	OREDO	145,663,232.37	-	5,781,914.17	6,754,126.46	6,234,346.59	3,382,945.05	44,817,044.13	212,633,608.78
11 0YASDUTIVUET 11884/2027 0. 4/17/07120 51502230 5064/1799 22/079121 20/07120 15129 14 0YMAVEAT 5054/0500 0. 4/17/05125 4.0212027 4.4416462 2.4210189 12/97/178 151297 15 UMAMMED 816446202 0. 4.0222927 4.9210741 4.4313421 2.47028147 2.9216028 2.8704602 2.8206020 12/202 160 0.000107 1.9256098749 0. 4.0721075 4.4012755 4.4072145 4.6072445 2.8704270 12/203 12/203 2 0.000107 1.9256098749 0. 3.0719630 4.4072155 4.4072145 2.2002015 2.2002760 12/203 12/203 12/203 12/203 12/203 12/203 12/203 12/203 14/201215 12/203 14/201215 12/204 2.901760 12/203 12/203 12/203 12/203 12/203 12/203 12/203 12/203 12/203 12/203 12/203 12/203 12/203		13	ORHIONWON	114,171,900.43	-	4,531,906.36	5,293,933.42	4,886,526.18	2,651,576.92	33,246,905.15	164,782,748.47
10 000000000000000000000000000000000000		14	OVIA NORTH EAST	108,882,911.29	-	4,321,966.76	5,048,693.07	4,660,158.89	2,528,743.18	31,506,869.67	156,949,342.86
12 0 MMNWEST 05.04,00,00 1.04,00,00 1.04,00,00 1.04,00,00 1.04,00,00 1.04,00,00 1.02,00,00		15	OVIA SOUTH WEST	118,836,738.77	-	4,717,071.10	5,510,233.08	5,086,179.99	2,759,915.12	30,392,193.34	167,302,331.39
17 0 MWNRTST 05.04,0002 -		16	OWAN FAST	104 244 506 30		4 137 851 25	483361907	4 461 636 42	2 / 21 018 89	31 539 177 38	151,637,809.31
10 UHUMMONDE 90.39.46.49 - 4.22292.70 44230/161 4.53.40.31 2.470.81X.9 2.825.60 EFO TOX - 7700.162.46 99.790.817 80.600.771 2.825.60 50.002.26 7200.226 7221.000 1223.092.26 7221.000 123.092.26 721.000 1317.93 2 APDEM 95.024.070 - 3.075.87.77 4.410.72.13 4.01.04.94 2.209.420.13 120.022.40 120.022.40 120.022.40 120.022.40 120.022.40 120.022.40 120.022.40 120.022.40 120.022.40 120.023.41 140.023.40 120.023.41 140.023.40 120.024.41 140.023.40 120.024.41 140.023.41 140.023.41 140.023.41 140.023.41 140.023.41 140.											
DO TOTAL 1440.341,874.23 0 77,000.142.44 88,070.841.87 48,040.877 45,040,971.94 59,071,400.00					-						
Image: state		18	UHUNMWODE	106,389,466.98	-	4,222,992.70	4,933,076.81	4,553,440.15	2,470,834.37	29,515,605.55	152,085,416.57
1 ANYENE 95.12077.01 - 3.375.827.57 4.410.72.13 4.071.264.54 2.280.22.13 27.601.775.00 19.402.02 2 FON 90.697.469.00 - 3.005.91.55 3.081.912.56 2.200.22.15 2.300.72.700 19.402.02 4 EXITI EAT 92.652.12.64 - 3.277.7404.01 4.424.700.02 4.203.553.05 2.200.72.77.01 2.480.712.01 14.201.12.17.14 - 3.077.67.14 4.343.553.01 2.300.72.701 2.480.712.01 14.273.11 14.273.11 14.273.11 14.217.11 </td <td>EDO TOTAL</td> <td></td> <td></td> <td>1,940,361,874.23</td> <td>-</td> <td>77,020,162.48</td> <td>89,970,881.87</td> <td>83,046,958.67</td> <td>45,063,791.94</td> <td>594,190,403.87</td> <td>2,829,654,073.07</td>	EDO TOTAL			1,940,361,874.23	-	77,020,162.48	89,970,881.87	83,046,958.67	45,063,791.94	594,190,403.87	2,829,654,073.07
No S DEFON 90,099,090 - 3,000,1950 4,205,5415 3,000,19124 2,100,4410 2,200,2730 12,202,000 4 DENTEAT 99,352,1264 - 3,77,0000 4,442,7022 4,000,283.64 2,275,016.49 26,881,7329 14,297,94 5 DENTIWET 91,193,822,11 - 3,377,611.44 4,597,522.00 4,405,553.60 2,233,76,67 22,88,768,79 22,317,642 10,022,4 7 DEMIRE 01,224,083,91 - 3,377,641,25 3,473,543,00 4,305,754,73 4,433,754,73 4,433,754,73 4,303,346,00 2,227,744,4 10,022,4 148,541 60 0.900,000,000,000,000,000,000,000,000,00		1	ADO EKITI	125,009,887.48	-	4,962,106.28	5,796,470.22	5,350,389.07	2,903,282.96	37,271,166.00	181,293,302.00
Image: space		2	AIYEKIRE	95,124,077.01	-	3,775,827.57	4,410,722.15	4,071,284.54	2,209,202.15	27,601,275.00	137,192,388.41
N S EXITSOUTH WEST 91,195,892.21 3.037,451.41 4.499,532.20 4.245,554.00 2.303,76.77 28,61,023.03 142,91.51 A BKTT WEST 101121,071.54 4.013,070.54 4.048,971.36 4.337,94.27 2.304,04.780 2.921,199.06 110,032.42 P URRC 83,333,39.07 3.307,642.55 388,63.99.17 3.366,62.11 11,051.61.00 242,37,268.44 110,332.42 P URRC 102,77.09.150 4.497,531.90 4.798,232.00 4.799,272.00 2.366,78.30 2.237,361.84 2.232,746.14 123,224,330.01 122,327,361.84 123,232,64.02 122,323,62.02 147,701.14 2.232,746.14 123,232,64.02 123,232,64.02 123,232,62.02 147,701.14 2.232,73,61.84 123,232,74.02 123,232,62.02 147,733,23 147,233,23 147,233,23 147,233,23 147,233,23 147,233,23 147,233,23 142,233,23 147,233,23 123,226,24.13 123,226,24.13 123,226,24.13 123,226,24.13 123,226,24.13 123,226,24.13 123,226,24.13<		3	EFON	90,699,469.93	-	3,600,198.50	4,205,561.55	3,881,912.56	2,106,443.18	23,909,275.08	128,402,860.80
Image: https://prob/state 1011210713 Image: https://prob/state 101210713 Image: https://prob/state 101210714 Image: https://prob/state 101210714 Image: https://prob/state 101210714 Image: https://prob/state Image: https://prob/state <thttps: prob="" state<="" th=""> Image: https://prob/state</thttps:>		4	EKITI EAST	93,652,126.66	-	3,717,400.40	4,342,470.62	4,008,285.46	2,175,016.94	26,984,173.59	134,879,473.68
1 EMURE 65.324,390.87 . 3.307,8425 3.803,593.19 3.566.201 1.935,10.20 2.4327,7844 1.053,744 1 IDO-OSI 102,048,983.91 . 4.074,519.05 4.799,327.7 4.933,343.03 2.383,393.79 2.293,744.02 1.65,519.9 10 IEEO 109,853,332.09 . 4.459,754.41 5.072,623.02 4.700,702.7 2.550,746.05 1.324,710.07 1.95,44.11 12 IEEO 109,853,332.09 . 4.407,685.05 4.439,710.07 2.386,96.07 3.821,433.03 1.022,11 1.022,11 1.042,851.11 1.043,83.3 3.086,985.30 1.075,071.41 1.021,21,71.15 1.042,851.11 1.043,83.33 3.086,985.30 1.075,071.41 1.212,92,61.11 1.043,83.33 3.086,985.30 1.075,071.41 1.212,92,61.11 1.032,86.11 1.043,83.33 3.086,985.30 1.075,071.41 1.212,92,61.11 1.032,86.11 1.043,83.33 3.086,985.30 1.075,071.41 1.212,92,61.11 1.021,92,81.11 1.012,83.11 1.012,83.11 1.012,83.11 1.0121,92,11.11 1.012,84.11		5	EKITI SOUTH WEST	99,195,852.21	-	3,937,451.44	4,599,522.60	4,245,555.40	2,303,766.79	28,631,023.03	142,913,171.48
1 EMURE 65.324,390.87 . 3.307,8425 3.803,593.19 3.566.201 1.935,10.20 2.4327,7844 1.053,744 1 IDO-OSI 102,048,983.91 . 4.074,519.05 4.799,327.7 4.933,343.03 2.383,393.79 2.293,744.02 1.65,519.9 10 IEEO 109,853,332.09 . 4.459,754.41 5.072,623.02 4.700,702.7 2.550,746.05 1.324,710.07 1.95,44.11 12 IEEO 109,853,332.09 . 4.407,685.05 4.439,710.07 2.386,96.07 3.821,433.03 1.022,11 1.022,11 1.042,851.11 1.043,83.3 3.086,985.30 1.075,071.41 1.021,21,71.15 1.042,851.11 1.043,83.33 3.086,985.30 1.075,071.41 1.212,92,61.11 1.043,83.33 3.086,985.30 1.075,071.41 1.212,92,61.11 1.032,86.11 1.043,83.33 3.086,985.30 1.075,071.41 1.212,92,61.11 1.032,86.11 1.043,83.33 3.086,985.30 1.075,071.41 1.212,92,61.11 1.021,92,81.11 1.012,83.11 1.012,83.11 1.012,83.11 1.0121,92,11.11 1.012,84.11		6	FKITI WEST	101 121 071 54	-	4 013 870 54	4 688 791 36	4 327 954 27	2 348 478 90	29 511 950 66	146,012,117.27
RKN 8RID2-059102.04.8963.91											
NTT 1 UEBO 109830332.09 - A439.573.43 5.092.623.20 A4700708.27 2.250.746.50 3.201.170.87 10 IKERE 95,905.993.33 - 3.806.84.97 4.444.678.04 4.104.750.06 2.227.218.84 2.7550.746.05 1.804.27 11 IKCEE 102.779.091.50 - A4707.885.50 4.766.705.85 A.398.917.07 2.286.956.97 2.828.133.04 1472.312.3 12 ILEDEMEI 7.212.284.72 - 2.862.054.86 3.343.838.35 3.086.91.07 2.207.176.62 2.525.44.23 128.226.88 13 IEEPOCHUNFEICOUM 89.206.344.18 - 3.240.950.86 4.136.282.51 3.912.557.82 2.439.888.19 137.712.82 14 ISCORN 89.206.344.18 - 3.640.950.81 4.136.282.51 4.049.846.30 2.221.972.41 2.329.84 4.321.748.41 15 MOBA 95.675.092.81 - 4.644.4559 4.540.227.41 4.049.846.45 2.270.975.45 2.731.449.1 132.045.04 142.217.860.1 <td< td=""><td></td><td></td><td></td><td></td><td>-</td><td></td><td></td><td></td><td></td><td></td><td></td></td<>					-						
10 INERE 95,905,999.3 3.806,864.77 4.446,978.40 4.104,750.40 2.227,361.81 27,550,764.00 138,042.7 11 IKOLE 102,776,071.50 4.079,883.50 4.476,5470.58 4.398,917.07 2.366,985.47 2.82,2433.40 147231.7 12 ILEJEMEJI 7,2126,284.72 2.824,297.86 3.344,383.5 3.066,985.50 1.475,071.41 2.127,055.18 10.438.82 13 IREPODUN/FLODUN 9.415,198.84 3.240,900.84 4.436,278.42 3.918,052.74 2.727,974.24 2.749,774.41 3.0306,527.41 2.217,974.42 2.749,774.41 3.306,527.41 2.219,954.42 2.675,844.15 13.306,55 EKITTOTAL 1.540,717,694.10 4.454,455.93 5.402,021.57 4.968,276.51 2.775,751.53 3.144,106.78 165,635.55 2 ANINRI 96,162,141.32 4.297,757.65 5.751,142.02 2.797,575.65 2.7351,676.2 7.531,869.44 167,813.7 2 ANINRI 96,162,141.32	EKITI				-	4,074,519.05	4,/59,637.74	4,393,348.50	2,383,963.79	28,259,544.62	
11 IKOLE 102779.09150		9	IJERO	109.830.332.69							146,519,997.62
12 ILEJEMEJI 72.126.284.72 . 2.862.959.86 3.344.358.35 3.086.965.30 1.075.071.61 2.1292.651.81 10.4388.33 13 IREPODUN/FELODUN 91.415.198.94 . 3.628.684.41 4.228.748.54 3.912.545.56 2.123.065.95 2.643.384.62 11.711.5 14 ISE/ORUN 89.206.344.18 . 3.540.900.88 4.436.267.84 4.094.864.30 2.221.972.4 27.788.987.34 137.724.8 15 MOBA 95.675.0075.8 . 3.797.664.13 4.436.267.84 4.094.864.30 2.221.972.4 27.788.987.34 137.724.8 16 OYE 9.300.371.44 . 3.691.668.05 4.312.996.3 3.980.527.64 2.215.974.42 22.789.987.34 137.724.8 15 OYE 9.300.371.44 . 4.642.445.97 5.692.645.1 2.207.515.13 3.441.405.71 5.656.55 2 ANINRI 9.816.2141.22 . 3.896.419.62 4.551.91.00 4.201.312.86 2.207.575.13 3.141.410.57 1.656.355 2 AN		10		. ,	-	4,359,573.43	5,092,623.20	4,700,708.27	2,550,746.50	32,014,170.87	146,519,997.62 158,548,154.96
International Internat			IKERE		-						
International Internat International International		11		95,905,999.35	-	3,806,864.97	4,446,978.40	4,104,750.60	2,227,361.84	27,550,764.06	158,548,154.96
International Interna International International<			IKOLE	95,905,999.35 102,779,091.50	-	3,806,864.97 4,079,683.50	4,446,978.40 4,765,670.58	4,104,750.60 4,398,917.07	2,227,361.84 2,386,985.47	27,550,764.06 28,821,433.60	158,548,154.96 138,042,719.22
In MOBA 95.07500958 3.777.696.13 4.436.267.84 4.094.864.30 2.221.972.4 27.498,973.4 137.724 16 OYE 93003571.64 3.691.656.85 4.312.398.35 3.980.527.48 2.159.954.62 26.578.411.54 133.006.55 EKITITOTAL 1540,717.694.10 61.156,602.10 71.440.142.94 65.942.266.83 35.782.285.01 442.41.456.71 22.174.90.64 2 ANINRI 98.162.141.92 3.896.419.62 4.551.591.40 4.201.312.86 2.279.759.45 27.531.696.29 140.622.99 3 ENUGU EAST 132.872.862.40 5.274.216.93 6.161.061.38 5.666.922.25 3.085.896.04 3.290.01.40 178.137.7 5 ENUGU NORTH 124.905.371.64 4.957.957.66 5.791.64.02 5.345.915.82 2.900.855.4 3.420.061.40 178.137.7 5 ENUGU SOUTH 120.769.109.93 4.479.377.409 5.599.83.45 5.168.84.95 2.804.733.33 31.449.6010 170.586.0 6 EZEAGU 116.115.668.64 4.4609.061.73 5.384.062.24		12	IKOLE	95,905,999.35 102,779,091.50 72,126,284.72	-	3,806,864.97 4,079,683.50 2,862,959.86	4,446,978.40 4,765,670.58 3,344,358.35	4,104,750.60 4,398,917.07 3,086,985.30	2,227,361.84 2,386,985.47 1,675,091.61	27,550,764.06 28,821,433.60 21,292,651.81	158,548,154.96 138,042,719.22 147,231,781.71
Init OYE 93.003.571.64 . 3.691.65.68 4.312.393.35 3.990.527.48 2.159.954.62 2.6758.41.54 133.03.05 EKITI TOTAL 1.540.717.694.10 . 64.156.602.10 71.440.142.94 65.542.276.83 35.782.285.01 442.11.456.71 2.217.450.6 2 ANINRI 116.502.989.42 . 4.624.435.93 5.6402.0157 4.966.296.15 2.705.715.13 31.414.106.78 165.535.5 2 ANINRI 98.162.141.32 . 3.896.419.62 4.551.591.40 4.201.312.66 2.279.757.45 27.531.696.29 140.622.9 3 ENUGU ASTH 132.872.862.40 . 5.274.216.93 6.161.061.38 5.686.922.25 3.085.896.40 36.293.716.44 189.374.6 4 ENUGU NORTH 12.490.5371.44 . 4.973.774.09 5.597.83.45 5.168.84.95 2.804.733 31.446.00.10 170.586.0 6 EEXAGU 116.15.668.64 . 4.609.061.73 5.348.062.24 4.969.718.2 2.970.315.85 163.755.9 7 IGBO ETE		12 13	IKOLE ILEJEMEJI IREPODUN/IFELODUN	95,905,999.35 102,779,091.50 72,126,284.72 91,415,198.84	-	3,806,864.97 4,079,683.50 2,862,959.86 3,628,608.44	4,446,978.40 4,765,670.58 3,344,358.35 4,238,748.54	4,104,750.60 4,398,917.07 3,086,985.30 3,912,545.56	2,227,361.84 2,386,985.47 1,675,091.61 2,123,065.58	27,550,764.06 28,821,433.60 21,292,651.81 26,453,386.82	158,548,154.96 138,042,719.22 147,231,781.71 104,388,331.65
KITITOTAL 1540,717,694.10 61156,802.10 71,440,142.94 65,942,296.83 35,782,285.01 442,413,66.1 2217,450.6 1 AGWU 116,502,989,42 - 64,624,435.93 5,402,021.57 4,966,296,15 2,705,715.13 31,414,106,78 165,635.55 2 ANINRI 98,162,114.32 - 3,876,22,015 4,455,1591,40 4,201,312.86 2,279,759,45 2,735,146 198,734,44 3 ENUGUEAST 132,872,862,40 - 4,957,957,66 5,791,624,02 5,345,915,82 2,900,855,44 342,300,61,00 178,131,7 5 ENUGU SOUTH 120,769,109,93 - 4,793,774,09 5,539,83,45 5,168,884,95 2,804,793,33 31,449,609,10 107,586,00 6 EZEAGU 116,115,668,46 - 4,609,061,73 5,384,062,24 4,969,718,92 2,696,7198,2 2,970,131,55 163,476,55 7 IGBO ETTIT 117,240,354,99 - 4,653,704,71 5,436,211,81 5,017,852,00 2,722,400,02 32,084,009,59 167,154,99 8		12 13 14	IKOLE ILEJEMEJI IREPODUN/IFELODUN ISE/ORUN	95,905,999.35 102,779,091.50 72,126,284.72 91,415,198.84 89,206,346.18	-	3,806,864.97 4,079,683.50 2,862,959.86 3,628,608.44 3,540,930.88	4,446,978.40 4,765,670.58 3,344,358.35 4,238,748.54 4,136,328.25	4,104,750.60 4,398,917.07 3,086,985.30 3,912,545.56 3,818,007.27	2,227,361.84 2,386,985.47 1,675,091.61 2,123,065.58 2,071,766.24	27,550,764.06 28,821,433.60 21,292,651.81 26,453,386.82 25,525,444.25	158,548,154.96 138,042,719.22 147,231,781.71 104,388,331.65 131,771,553.77 128,298,823.06
FINANCE Characterization		12 13 14 15	IKOLE ILEJEMEJI IREPODUN/IFELODUN ISE/ORUN MOBA	95,905,999.35 102,779,091.50 72,126,284.72 91,415,198.84 89,206,346.18 95,675,009.58	-	3,806,864.97 4,079,683.50 2,862,959.86 3,628,608.44 3,540,930.88 3,797,696.13	4,446,978.40 4,765,670.58 3,344,358.35 4,238,748.54 4,136,328.25 4,436,267.84	4,104,750.60 4,398,917.07 3,086,985.30 3,912,545.56 3,818,007.27 4,094,864.30	2,227,361.84 2,386,985.47 1,675,091.61 2,123,065.58 2,071,766.24 2,221,997.24	27,550,764.06 28,821,433.60 21,292,651.81 26,453,386.82 25,525,444.25 27,498,987.34	158,548,154.96 138,042,719,22 147,231,781,71 104,388,331,65 131,771,553,77 128,298,823,06 137,724,822,43
PANE 2 ANINRI 98,162,141.32 . 3.896,419.62 4.551,591.40 4.201,312.86 2.279,759.45 27,531,696.29 140,622,9 3 ENUGUEAST 132,872,862.40 5.274,216.93 6.161,061.38 5.866,922.25 3.085,896.00 36,293,716.44 198,737.40 4 ENUGU NORTH 124,905,371.64 4.957,957.66 5.791,624.02 5.345,915.82 2.900,855.64 34,230,061.00 170,856.00 5 ENUGU NORTH 120,709,109.93 4.793,774.09 5.599,833.45 5.168,884.95 2.804,793.33 31,449,609.10 170,856.00 6 EZEAGU 116,15,668.46 4.609,061.73 5.384,062.24 4.969,718.92 2.696,719.82 2970,131.58 163,745.55 7 IGBO ETITI 117,240,354.99 4.653,704.71 5.438,211.81 5.017,855.20 2.722,840.02 320,840,995.99 167,154.99 8 IGBO ETITI 117,240,354.99 4.533,03.76 5,430,911.38 2.946,976.80 351,088,191.01 181,272.31<		12 13 14 15	IKOLE ILEJEMEJI IREPODUN/IFELODUN ISE/ORUN MOBA	95,905,999.35 102,779,091.50 72,126,284.72 91,415,198.84 89,206,346.18 95,675,009.58 93,003,571.64	-	3,806,864.97 4,079,683.50 2,862,959,86 3,628,608.44 3,540,930.88 3,797,696.13 3,691,656.85	4,446,978.40 4,765,670.58 3,344,358.35 4,238,748.54 4,136,328.25 4,436,267.84 4,312,398.36	4,104,750.60 4,398,917.07 3,086,985.30 3,912,545.56 3,818,007.27 4,094,864.30 3,980,527.48	2,227,361.84 2,386,985.47 1,675,091.61 2,123,065.58 2,071,766.24 2,221,997.24 2,159,954.62	27,550,764.06 28,821,433.60 21,292,651.81 26,453,386.82 25,525,444.25 27,498,987.34 26,758,441.54	158,548,154.96 138,042,719,22 147,231,781,71 104,388,331.65 131,771,553,77 128,298,823.06 137,724,822,43 133,906,550.50
N N	EKITI TOTAL	12 13 14 15 16	IKOLE ILEJEMEJI IREPODUN/IFELODUN ISE/ORUN MOBA OYE	95,905,999.35 102,779,091.50 72,126,284.72 91,415,198.84 89,206,346.18 95,675,009.58 93,003,571.64 1,540,717,694.10	-	3,806,864.97 4,079,683.50 2,862,959,86 3,628,608.44 3,540,930.88 3,797,696.13 3,691,656.85 61,156,802,10	4,446,978.40 4,765,670.58 3,344,358.35 4,238,748.54 4,136,328.25 4,436,267.84 4,312,398.36 71,440,142.94	4,104,750.60 4,398,917.07 3,086,985.30 3,912,545.56 3,818,007.27 4,094,864.30 3,980,527.48 65,942,296.83	2,227,361.84 2,386,985.47 1,675.091.61 2,123,065.58 2,071,766.24 2,221,997.24 2,159,954.62 35,782,285.01	27,550,764.06 28,821,433.60 21,292,651.81 26,453,386.82 25,525,444.25 27,498,987.34 26,758,441.54 442,411,456.71	158,548,154.96 138,042,719,22 147,231,781,71 104,388,331,65 131,771,553,77 128,298,823,06 137,724,822,43 133,906,550,50 2,217,450,677,68
4 ENUGU NORTH 124,905,371.64 4,957,957.66 5,791,624.02 5,345,915.82 2,900,855.64 34,230,061.40 178,131.7 5 ENUGU SOUTH 120,769,109.93 4,793,774.09 5,599,833.45 5,168,884.95 2,804,793.33 31,449,609.10 170,586.00 6 EZEAGU 116,115,668.46 4,609,061.73 5,384,062.24 4,969,718.92 2,696,719.82 29,701,315.85 163,476.55 7 IGBO ETTITI 117,240,354.99 4,653,704.71 5,436,211.81 5,017,855.20 2,722,84.002 32,084,009.59 167,154.97 8 IGBO EZE NORTH 126,891,261.87 5,036,785.01 5,883,705.96 5,430,911.38 2,946,976.80 35,108,819.10 181,298.47 9 IGBO EZE SOUTH 115,461,702.19 4,853,103.38 5,353,739.07 4,941,729.34 2,681,531.83 2,835,174.55 161,373.55 10 ISI UZO 107,976,032.44 4,487,121.83 5,241,618.49 4,838,237.28 2,625,373.90 2,8438,904.0	EKITI TOTAL	12 13 14 15 16	IKOLE ILEJEMEJI IREPODUN/IFELODUN ISE/ORUN MOBA OYE	95,905,999.35 102,779,091.50 72,126,284.72 91,415,198.84 89,206,346.18 95,675,009.58 93,003,571.64 1,540,717,694.10	-	3,806,864.97 4,079,683.50 2,862,959,86 3,628,608.44 3,540,930.88 3,797,696.13 3,691,656.85 61,156,802,10	4,446,978.40 4,765,670.58 3,344,358.35 4,238,748.54 4,136,328.25 4,436,267.84 4,312,398.36 71,440,142.94	4,104,750.60 4,398,917.07 3,086,985.30 3,912,545.56 3,818,007.27 4,094,864.30 3,980,527.48 65,942,296.83	2,227,361.84 2,386,985.47 1,675.091.61 2,123,065.58 2,071,766.24 2,221,997.24 2,159,954.62 35,782,285.01	27,550,764.06 28,821,433.60 21,292,651.81 26,453,386.82 25,525,444.25 27,498,987.34 26,758,441.54 442,411,456.71	158,548,154.96 138,042,719,22 147,231,781,71 104,388,331.65 131,771,553,77 128,298,823.06 137,724,822,43 133,906,550.50
5 ENUGU SOUTH 120,769,109,93 . 4,793,774.09 5,599,833.45 5,168,884.95 2,804,793.33 31,449,609,10 170,586,0 6 EZEAGU 116,115,668.4 . 4,609,061.73 5,384,062.24 4,969,718.92 2,696,719.82 29,701,315.85 163,476,55 7 IGBO ETITI 117,240,354.99 . 4,653,704,71 5,436,211.81 5,017,855.20 2,722,840.02 32,084,009.95 167,154,9 8 IGBO EZE NORTH 126,891,261.87 . 5,036,785.01 5,883,705,96 5,430,911.38 2,946,976.80 35,108,81.91.01 181,278,44 9 IGBO EZE SOUTH 115,461,702.19 . 4,583,103.38 5,353,739.07 4,941,729.34 2,681,531.83 28,351,745.58 161,373.55 10 ISIUZO 107,976,032.44 . 4,487,121.83 5,241,618.49 4,838,237.28 2,625,373.90 28,438,904.07 158,674.94 11 NKANU WEST 109,757,457.33 . 4,356,680.74 5,089,244.10 4,697,589.22 2,549,054.01 28,313,591.14	EKITI TOTAL	12 13 14 15 16 1	IKOLE ILEJEMEJI IREPODUN/IFELODUN ISE/ORUN MOBA OYE OYE AGWU	95,905,999.35 102,779,091.50 72,126,284.72 91,415,198.84 89,206,346.18 95,675,009.58 93,003,571.64 1,540,717,694.10 116,502,989.42	-	3,806,864.97 4,079,683.50 2,862,959,86 3,628,608.44 3,540,930.88 3,797,696.13 3,691,656.85 61,156,802.10 4,624,435.93	4,446,978.40 4,765,670.58 3,344,358.35 4,238,748.54 4,136,328.25 4,436,267.84 4,312,398.36 71,440,142.94 5,402,021.57	4,104,750.60 4,398,917.07 3,086,985.30 3,912,545.56 3,818,007.27 4,094,864.30 3,980,527.48 65,942,296.83 4,986,296.15	2,227,361.84 2,386,985.47 1,675,091.61 2,123,065.58 2,071,766.24 2,221,997.24 2,159,954.62 35,782,285.01 2,705,715.13	27,550,764,06 28,821,433,60 21,292,651,81 26,453,386,82 25,525,444,25 27,498,987,34 26,758,441,54 442,411,456,71 31,414,106,78	158,548,154.96 138,042,719,22 147,231,781,71 104,388,331,65 131,771,553,77 128,298,823,06 137,724,822,43 133,906,550,50 2,217,450,677,68
5 ENUGU SOUTH 120,769,109,93 . 4,793,774.09 5,599,833.45 5,168,884.95 2,804,793.33 31,449,609,10 170,586,0 6 EZEAGU 116,115,668.4 . 4,609,061.73 5,384,062.24 4,969,718.92 2,696,719.82 29,701,315.85 163,476,55 7 IGBO ETITI 117,240,354.99 . 4,653,704,71 5,436,211.81 5,017,855.20 2,722,840.02 32,084,009.95 167,154,9 8 IGBO EZE NORTH 126,891,261.87 . 5,036,785.01 5,883,705,96 5,430,911.38 2,946,976.80 35,108,81.91.01 181,278,44 9 IGBO EZE SOUTH 115,461,702.19 . 4,583,103.38 5,353,739.07 4,941,729.34 2,681,531.83 28,351,745.58 161,373.55 10 ISIUZO 107,976,032.44 . 4,487,121.83 5,241,618.49 4,838,237.28 2,625,373.90 28,438,904.07 158,674.94 11 NKANU WEST 109,757,457.33 . 4,356,680.74 5,089,244.10 4,697,589.22 2,549,054.01 28,313,591.14	EKITI TOTAL	12 13 14 15 16 1 2	IKOLE ILEJEMEJI IREPODUN/IFELODUN ISE/ORUN MOBA OYE AGWU ANINRI	95,905,999.35 102,779,091.50 72,126,284.72 91,415,198.84 89,206,346.18 95,675,009.58 93,003,571.64 1,540,717,694.10 116,502,989.42 98,162,141.32	-	3,806,864.97 4,079,683.50 2,862,959.86 3,628,608.44 3,540,930.88 3,797,696.13 3,691,656.85 61,156,802.10 4,624,435.93 3,896,419.62	4,446,978.40 4,765,670.58 3,344,358.35 4,238,748.54 4,136,328.25 4,436,267.84 4,312,398.36 71,440,142.94 5,402,021.57 4,551,591.40	4,104,750.60 4,398,917.07 3,086,985.30 3,912,545.56 3,818,007.27 4,094,864.30 3,980,527.48 65,942,296.83 4,986,296.15 4,201,312.86	2,227,361.84 2,386,985.47 1,675,091.61 2,123,065.58 2,071,766.24 2,221,997.24 2,159,954.62 35,782,285.01 2,705,715.13 2,279,759.45	27,550,764,06 28,821,433,60 21,292,651,81 26,453,386,82 25,525,444,25 27,498,987,34 26,758,441,54 442,411,456,71 31,414,106,78 27,531,696,29	158,548,154.96 138,042,719,22 147,231,781,71 104,388,331.65 131,771,553,77 128,298,823.06 137,724,822,43 133,906,550.50 2,217,450,677.68 165,635,564,98
6 EZEAGU 116,115,668,46 · 4,609,061,73 5,384,062,24 4,999,718,92 2,696,719,82 29,701,315,85 163,476,5 7 IGBO ETITI 117,240,354,99 · 4,653,704,71 5,436,211,81 5,017,855,20 2,722,840,02 32,084,009,95 167,154,9 8 IGBO EZE NORTH 126,891,261,87 · 5,036,785,01 5,883,705,96 5,430,011,38 2,946,976,80 35,108,81,01.0 181,298,4 9 IGBO EZE NORTH 115,461,702,19 · 4,583,103,38 5,353,739,07 4,941,729,34 2,681,531,83 28,351,745,58 161,375,55 10 ISI UZO 107,976,032,44 · 4,285,969,37 5,006,642,83 4,621,344,72 2,507,681,44 28,417,265,14 152,814,99 11 NKANU WEAST 113,043,647,84 · 4,487,12183 5,241,618,49 4,883,8237,28 2,625,373,90 28,438,904,07 158,674,94 12 NKANU WEAST 109,757,457,33 · 4,356,680,74 5,089,244,10 4,697,589,22 2,549,054,01 28,313,591,14	EKITI TOTAL	12 13 14 15 16 1 2 3	IKOLE ILEJEMEJI IREPODUN/IFELODUN ISE/ORUN MOBA OYE OYE AGWU ANINRI ENUGU EAST	95,905,999.35 102,779,091.50 72,126,284.72 91,415,198.84 89,206,346.18 95,675,009.58 93,003,571.64 1,540,717,694.10 116,502,989.42 98,162,141.32 132,872,862.40	-	3,806,864,97 4,079,683,50 2,862,959,86 3,628,608,44 3,540,930,88 3,797,696,13 3,691,656,85 61,156,802,10 4,624,435,93 3,896,419,62 5,274,216,93	4,446,978.40 4,765,670.58 3,344,358.35 4,238,748.54 4,136,328.25 4,436,267.84 4,312,398.36 71,440,142.94 5,402,021.57 4,551,591.40 6,161,061.38	4,104,750.60 4,398,917.07 3,086,985.30 3,912,545.56 3,818,007.27 4,094,864.30 3,980,527.48 65,942,296.83 4,986,296.15 4,201,312.86 5,686,922.25	2,227,361.84 2,386,985.47 1,675,091.61 2,123,065.58 2,071,766.24 2,221,997.24 2,159,954.62 35,782,285.01 2,705,715.13 2,279,759.45 3,085,896.04	27,550,764,06 28,821,433,60 21,292,651,81 26,453,386,82 25,525,444,25 27,498,987,34 26,758,441,54 442,411,456,71 31,414,106,78 27,531,696,29 36,293,716,48	158,548,154.96 138,042,719,22 147,231,781,71 104,388,331,65 131,771,553,77 128,298,823,06 137,724,822,43 133,906,550,50 2,217,450,677,68 165,635,564,98 140,622,920,94
7 IGBO ETITI 117,240,354.99 . 4,653,704,71 5,436,211.81 5,017,855.20 2,722,840.02 32,084,009.99 167,154,9 8 IGBO EZE NORTH 126,891,261.87 . 5,036,785.01 5,883,705.96 5,430,911.38 2,946,976.80 35,108,819.10 1812,984 9 IGBO EZE SOUTH 115,461,702.19 . 4,583,103.38 5,353,739.07 4,941,729.34 2,681,531.83 28,351,745.58 161,373.55 10 ISIUZO 107,976,032.44 . 4,285,969.37 5,006,642.83 4,621,344.72 2,507,681.44 28,417,265.14 152,814.99 11 NKANU EAST 113,043,647.84 . 4,487,121.83 5,241,618.49 4,838,237.28 2,652,373.90 28,438,904.07 158,674.99 12 NKANU WEST 109,757,457.33 . 4,356,680.74 5,009,244.10 4,697,589.22 2,549,054.01 28,313,591.14 154,763.64 13 NSUKKA 142,150,265.48 . 5,642,471.48 6,591,236.88 6,083,992.57 3,301,358.41 38,134,773.85 <	EKITI TOTAL	12 13 14 15 16 1 2 3 4	IKOLE ILEJEMEJI IREPODUN/IFELODUN ISE/ORUN MOBA OYE OYE AGWU ANINRI ENUGU EAST ENUGU NORTH	95,905,999,35 102,779,091,50 72,126,284,72 91,415,198,84 89,206,346,18 95,675,009,58 93,003,571,64 1,540,717,694,10 116,502,989,42 98,162,141,32 132,872,862,40 124,905,371,64	-	3,806,864,97 4,079,683,50 2,862,959,86 3,628,608,44 3,540,930,88 3,797,696,13 3,691,656,85 61,156,802,10 4,624,435,93 3,896,419,62 5,274,216,93 4,957,957,66	4,446,978.40 4,765,670.58 3,344,358.35 4,238,748.54 4,136,328.25 4,436,267.84 4,312,398.36 71,440,142.94 5,402,021.57 4,551,591.40 6,161,061.38 5,791,624.02	4,104,750.60 4,398,917.07 3,086,985.30 3,912,545.56 3,818,007.27 4,094,864.30 3,980,527.48 65,942,296.83 4,986,296.15 4,201,312.86 5,686,922.25 5,345,915.82	2,227,361.84 2,386,985.47 1,675,091.61 2,123,065.58 2,071,766.24 2,221,997.24 2,159,954.62 35,782,285.01 2,705,715.13 2,279,759.45 3,085,896.04 2,900,855.64	27,550,764,06 28,821,433,60 21,292,651,81 26,453,386,82 25,525,444,25 27,498,987,34 26,758,441,54 442,411,456,71 31,414,106,78 27,531,696,29 36,293,716,48 34,230,061,40	158,548,154.96 138,042,719,22 147,231,781,71 104,388,331,65 131,771,553,77 128,298,823,06 137,724,822,43 133,906,550,50 2,217,450,677,68 140,622,920,94 189,374,675,49 178,131,786,17
8 IGBO EZE NORTH 126,891,261,87 · 5,036,785.01 5,883,705.96 5,430,911.38 2,946,976.80 35,108,819.10 181,298.4 9 IGBO EZE NORTH 115,461,702.19 · 4,583,103.38 5,353,739.07 4,941,729.34 2,681,531.83 28,351,745.58 161,373,55 10 ISIUZO 107,976,032.44 · 4,285,969.37 5,006,642.83 4,621,344.72 2,507,681.44 28,417,265.14 152,814.9 11 NKANU EAST 113,043,47.84 · 4,487,121.83 5,241,618.49 4,838,237.28 2,625,373.90 28,438,904.07 158,674.90 12 NKANU WEST 109,757,457.33 · 4,435,680.74 5,089,244.10 4,697,589.22 2,549,054.01 28,313,591.14 154,763.6 13 NSUKKA 142,150,265.48 · 5,642,471.48 6,591,236.88 6,083,992.57 3,301,358.41 38,134,773.85 201,904.00 14 OJI RIVER 97,535,076.97 · 3,871,529.11 4,522,515.62 4,174,474.68 2,265,702.05.91 30,228,606.64	EKITI TOTAL	12 13 14 15 16 1 2 3 4 5	IKOLE ILEJEMEJI IREPODUN/IFELODUN ISE/ORUN MOBA OYE OYE AGWU ANINRI ENUGU EAST ENUGU NORTH ENUGU SOUTH	95,905,999,35 102,779,091.50 72,126,284.72 91,415,198,84 89,206,346.18 95,675,009,58 93,003,571.64 1,540,717,694.10 116,502,989,42 98,162,141.32 132,872,862,40 124,905,371.64 120,769,109,93		3,806,864,97 4,079,683.50 2,862,959.86 3,628,608.44 3,540,930.88 3,797,696.13 3,691,656.85 61,156,802.10 4,624,435.93 3,896,419,62 5,274,216.93 4,957,957.66 4,793,774.09	4,446,978.40 4,765,670.58 3,344,358.35 4,238,748.54 4,136,328.25 4,436,267.84 4,312,398.36 71,440,142.94 5,402,021.57 4,551,591.40 6,161,061.38 5,791,624.02 5,599,833.45	4,104,750.60 4,398,917.07 3,086,985.30 3,912,545.56 3,818,007.27 4,094,864.30 3,980,527.48 65,942,296.83 4,986,296.15 4,201,312.86 5,686,922.25 5,345,915.82 5,168,884.95	2,227,361.84 2,386,985.47 1,675,091.61 2,123,065.58 2,071,766.24 2,221,997.24 2,159,954.62 35,782,285.01 2,705,715.13 2,279,759.45 3,085,896.04 2,900,855.64 2,804,793.33	27,550,764,06 28,821,433,60 21,292,651,81 26,453,386,82 25,525,444,25 27,498,987,34 26,758,441,54 442,411,456,71 31,414,106,78 27,531,696,29 36,293,716,48 34,230,061,40 31,449,609,10	158,548,154.96 138,042,719,22 147,231,781.71 104,388,331.65 131,771,553.77 128,298,823.06 137,724,822.43 133,906,550.50 2,217,450,677,68 145,635,564.98 140,622,920.94 189,374,675.49 178,131,786.17 170,586,004,84
FNUGU 9 IGBO EZE SOUTH 115,461,702.19 - 4,583,103.38 5,353,739.07 4,941,729.34 2,681,531.83 28,351,745.8 161,373.5 10 ISI UZO 107,976,032.44 - 4,285,969.37 5,006,642.83 4,621,344.72 2,507,681.44 28,417,265.14 152,814.9 11 NKANU EAST 113,043,647.84 - 4,487,121.83 5,241,618.49 4,838,237.28 2,625,373.00 28,438,904.07 158,674.94 12 NKANU WEST 109,757,457.33 - 4,435,680.74 5,089,244.10 4,697,589.22 2,549,054.01 28,313,591.14 154,763.64 13 NSUKKA 142,150,265.48 - 5,642,471.48 6,591,236.88 6,083,992.57 3,01,358.41 38,14,773.85 201,904.00 14 OJI RIVER 97,535,57.07 - 3,871,529.11 4,522,515.62 4,174,474.68 2,265,196.24 2,710,156.74 139,477.35 15 UDENU 107,955,557.02 - 4,285,156.63 5,005,693.42 4,620,468.38 2,507,205.91 30,228,666.64 <td>EKITI TOTAL</td> <td>12 13 14 15 16 1 2 3 3 4 5 6</td> <td>IKOLE ILEJEMEJI IREPODUN/IFELODUN ISE/ORUN MOBA OYE AGWU AGWU ANINRI ENUGU EAST ENUGU NORTH ENUGU SOUTH EXUGU SOUTH</td> <td>95,905,999,35 102,779,091.50 72,126,284.72 91,415,198,84 89,206,346.18 95,675,009,58 93,003,571.64 1,540,717,694.10 116,502,989,42 98,162,141.32 132,872,862,40 124,905,371.64 120,769,109,93 116,115,668,46</td> <td></td> <td>3,806,864,97 4,079,683.50 2,862,959.86 3,628,608.44 3,540,930.88 3,797,696.13 3,691,656.85 61,156,802.10 4,624,435.93 3,896,419,62 5,274,216.93 4,957,957.66 4,793,774.09 4,609,061.73</td> <td>4,446,978.40 4,765,670.58 3,344,358.35 4,238,748.54 4,136,328.25 4,436,267.84 4,312,398.36 71,440,142.94 5,402,021.57 4,551,591.40 6,161,061.38 5,791,624.02 5,599,833.45 5,384,062.24</td> <td>4,104,750.60 4,398,917.07 3,086,985.30 3,912,545.56 3,818,007.27 4,094,864.30 3,980,527.48 65,942,296.83 4,986,296.15 4,201,312.86 5,686,922.25 5,345,915.82 5,148,884.95 4,969,718.92</td> <td>2,227,361.84 2,386,985.47 1,675,091.61 2,123,065.58 2,071,766.24 2,221,997.24 2,159,954.62 35,782,285.01 2,705,715.13 2,279,759.45 3,085,896.04 2,900,855.64 2,804,793.33 2,696,719.82</td> <td>27,550,764,06 28,821,433,60 21,292,651,81 26,453,386,82 25,525,444,25 27,498,987,34 26,758,441,54 442,411,456,71 31,414,106,78 27,531,696,29 36,293,716,48 34,230,061,40 31,449,609,10 29,701,315,85</td> <td>158,548,154.96 138,042,719,22 147,231,781,71 104,388,331,65 131,771,553,77 128,298,823,06 137,724,822,43 133,906,550,50 2,217,450,677,68 145,635,564,98 140,622,920,94 189,374,675,49 178,131,786,17 170,586,004,84 163,476,547,02</td>	EKITI TOTAL	12 13 14 15 16 1 2 3 3 4 5 6	IKOLE ILEJEMEJI IREPODUN/IFELODUN ISE/ORUN MOBA OYE AGWU AGWU ANINRI ENUGU EAST ENUGU NORTH ENUGU SOUTH EXUGU SOUTH	95,905,999,35 102,779,091.50 72,126,284.72 91,415,198,84 89,206,346.18 95,675,009,58 93,003,571.64 1,540,717,694.10 116,502,989,42 98,162,141.32 132,872,862,40 124,905,371.64 120,769,109,93 116,115,668,46		3,806,864,97 4,079,683.50 2,862,959.86 3,628,608.44 3,540,930.88 3,797,696.13 3,691,656.85 61,156,802.10 4,624,435.93 3,896,419,62 5,274,216.93 4,957,957.66 4,793,774.09 4,609,061.73	4,446,978.40 4,765,670.58 3,344,358.35 4,238,748.54 4,136,328.25 4,436,267.84 4,312,398.36 71,440,142.94 5,402,021.57 4,551,591.40 6,161,061.38 5,791,624.02 5,599,833.45 5,384,062.24	4,104,750.60 4,398,917.07 3,086,985.30 3,912,545.56 3,818,007.27 4,094,864.30 3,980,527.48 65,942,296.83 4,986,296.15 4,201,312.86 5,686,922.25 5,345,915.82 5,148,884.95 4,969,718.92	2,227,361.84 2,386,985.47 1,675,091.61 2,123,065.58 2,071,766.24 2,221,997.24 2,159,954.62 35,782,285.01 2,705,715.13 2,279,759.45 3,085,896.04 2,900,855.64 2,804,793.33 2,696,719.82	27,550,764,06 28,821,433,60 21,292,651,81 26,453,386,82 25,525,444,25 27,498,987,34 26,758,441,54 442,411,456,71 31,414,106,78 27,531,696,29 36,293,716,48 34,230,061,40 31,449,609,10 29,701,315,85	158,548,154.96 138,042,719,22 147,231,781,71 104,388,331,65 131,771,553,77 128,298,823,06 137,724,822,43 133,906,550,50 2,217,450,677,68 145,635,564,98 140,622,920,94 189,374,675,49 178,131,786,17 170,586,004,84 163,476,547,02
10 ISIUZO 107,976,032.44 - 4,285,969,37 5,006,642.83 4,621,344.72 2,507,681.44 28,417,265.14 152,814,9 11 NKANU EAST 113,043,647.84 - 4,487,121.83 5,241,618.49 4,838,237.28 2,625,373.00 28,438,004.07 158,674,99 12 NKANU WEST 109,757,457.33 - 4,356,680.74 5,089,244.10 4,697,589.22 2,549,054.01 28,313,591.14 154,763,64 13 NSUKKA 142,150,265.48 - 5,642,471.48 6,591,236.88 6,083,992.57 3,301,358.41 38,134,773.85 201,904,0 14 OJI RIVER 97,535,076.97 - 3,871,529.11 4,522,515.62 4,174,474.68 2,265,196.24 27,101,569.74 139,470.33 15 UDENU 107,955,557.02 - 4,285,156.63 5,005,693.42 4,620,468.38 2,507,205.91 30,228,606.64 154,602.64 16 UDI 122,582,095.55 - 4,865,738.21 5,683,898.13 5,246,480.24 2,846,898.88 33,576,071.34 174,801.14	EKITI TOTAL	12 13 14 15 16 1 2 3 3 4 5 6 6 7	IKOLE ILEJEMEJI IREPODUN/IFELODUN ISE/ORUN MOBA OYE AGWU AGWU ANINRI ENUGU EAST ENUGU NORTH ENUGU SOUTH EXUGU SOUTH EZEAGU IGBO ETITI	95,905,999.35 102,779,091.50 72,126,284.72 91,415,198.84 89,206,346.18 95,675,009.58 93,003,571.64 1,540,717,694.10 116,502,989.42 98,162,141.32 132,872,862.40 124,905,371.64 120,769,109.93 116,115,668.46 117,240,354.99		3,806,864.97 4,079,683.50 2,862,959,86 3,628,608,44 3,540,930,88 3,797,696.13 3,691,656,85 61,156,802,10 4,624,435,93 3,896,419,62 5,274,216,93 4,957,957,66 4,793,774,09 4,609,061,73 4,653,704,71	4,446,978.40 4,765,670.58 3,344,358.35 4,238,748.54 4,136,328.25 4,436,267.84 4,312,398.36 71,440,142.94 5,402,021.57 4,551,591.40 6,161,061.38 5,791,624.02 5,599,833.45 5,384,062.24 5,436,211.81	4,104,750.60 4,398,917.07 3,086,985.30 3,912,545.56 3,818,007.27 4,094,864.30 3,980,527,48 65,942,296.83 4,986,296.15 4,201,312.86 5,686,922.25 5,345,915.82 5,168,884.95 4,969,718.92 5,017,855.20	2,227,361.84 2,386,985.47 1,675,091.61 2,123,065.58 2,071,766.24 2,221,997.24 2,159,954.62 35,782,285.01 2,705,715.13 2,279,759.45 3,085,896.04 2,900,855.64 2,804,793.33 2,696,719.82 2,722,840.02	27,550,764.06 28,821,433.60 21,292,651.81 26,453,386.82 25,525,444.25 27,498,987.34 26,758,441.54 442,411,456.71 31,414,106.78 27,531,696.29 36,293,716.48 34,230,061.40 31,449,609,10 29,701,315.85 32,084,009,59	158,548,154.96 138,042,719,22 147,231,781,71 104,388,331,65 131,771,553,77 128,298,823,06 137,724,822,43 133,906,550,50 2,217,450,677,68 145,635,564,98 140,622,920,94 189,374,675,49 178,131,786,17 170,586,004,84 163,476,547,02 167,154,976,31
11 NKANU EAST 113,043,647,84 - 4,487,121.83 5,241,618.49 4,838,237.28 2,625,373.90 28,438,904.07 158,674,9 12 NKANU WEST 109,757,457.33 - 4,356,680.74 5,089,244.10 4,697,589.22 2,549,054.01 28,313,591.14 154,763,64 13 NSUKKA 142,150,265.48 - 5,642,471.48 6,591,236.88 6,083,992.57 3,301,358.41 38,13,477.385 201,904,00 14 OJI RIVER 97,535,076.97 - 3,871,529.11 4,522,515.62 4,174,474.68 2,265,196.24 27,101,569.74 139,470,33 15 UDENU 107,955,557.02 - 4,285,156.63 5,005,693.42 4,620,468.38 2,507,205.91 30,228,606.64 154,602.64 16 UDI 122,582,095.55 - 4,865,738.21 5,683,898.13 5,246,480.24 2,846,898.88 33,576,071.34 174,801.11 17 UZO UWANI 101,514,916.75 - 4,029,503.72 4,707,053.21 4,344,810.73 2,357,625.73 26,974,560.99 143,928.44<	EKITI TOTAL	12 13 14 15 16 1 2 3 3 4 5 6 6 7	IKOLE ILEJEMEJI IREPODUN/IFELODUN ISE/ORUN MOBA OYE AGWU AGWU ANINRI ENUGU EAST ENUGU NORTH ENUGU SOUTH EXUGU SOUTH EZEAGU IGBO ETITI	95,905,999.35 102,779,091.50 72,126,284.72 91,415,198.84 89,206,346.18 95,675,009.58 93,003,571.64 1,540,717,694.10 116,502,989.42 98,162,141.32 132,872,862.40 124,905,371.64 120,769,109.93 116,115,668.46 117,240,354.99		3,806,864.97 4,079,683.50 2,862,959,86 3,628,608,44 3,540,930,88 3,797,696.13 3,691,656,85 61,156,802,10 4,624,435,93 3,896,419,62 5,274,216,93 4,957,957,66 4,793,774,09 4,609,061,73 4,653,704,71	4,446,978.40 4,765,670.58 3,344,358.35 4,238,748.54 4,136,328.25 4,436,267.84 4,312,398.36 71,440,142.94 5,402,021.57 4,551,591.40 6,161,061.38 5,791,624.02 5,599,833.45 5,384,062.24 5,436,211.81	4,104,750.60 4,398,917.07 3,086,985.30 3,912,545.56 3,818,007.27 4,094,864.30 3,980,527,48 65,942,296.83 4,986,296.15 4,201,312.86 5,686,922.25 5,345,915.82 5,168,884.95 4,969,718.92 5,017,855.20	2,227,361.84 2,386,985.47 1,675,091.61 2,123,065.58 2,071,766.24 2,221,997.24 2,159,954.62 35,782,285.01 2,705,715.13 2,279,759.45 3,085,896.04 2,900,855.64 2,804,793.33 2,696,719.82 2,722,840.02	27,550,764.06 28,821,433.60 21,292,651.81 26,453,386.82 25,525,444.25 27,498,987.34 26,758,441.54 442,411,456.71 31,414,106.78 27,531,696.29 36,293,716.48 34,230,061.40 31,449,609,10 29,701,315.85 32,084,009,59	158,548,154.96 138,042,719,22 147,231,781,71 104,388,331,65 131,771,553,77 128,298,823,06 137,724,822,43 133,906,550,50 2,217,450,677,68 145,635,564,98 140,622,920,94 189,374,675,49 178,131,786,17 170,586,004,84 163,476,547,02
12 NKANU WEST 109,757,457,33 . 4,356,680,74 5,089,244.10 4,697,589,22 2,549,054.01 28,313,591.14 154,763,6 13 NSUKKA 142,150,265,48 . 5,642,471.48 6,591,236,88 6,083,992.57 3,301,358.41 38,134,773.85 201,904.00 14 OJI RIVER 97,535,076.97 . 3,871,529.11 4,522,515.62 4,174,474.68 2,265,196.24 27,101,569.74 139,470.33 15 UDENU 107,955,557.02 . 4,285,156.63 5,005,693.42 4,620,468.38 2,507,205.91 30,228,606.64 154,602,6 16 UDI 122,582,095.55 . 4,865,738.21 5,683,898.13 5,246,480.24 2,846,898.88 33,576,071.34 174,801.14 17 UZO UWANI 101,514,916.75 . 4,002,503.72 4,707,053.21 4,344,810.73 2,357,625.73 26,974,560.99 143,928.44		12 13 14 15 16 1 2 3 3 4 5 6 6 7 8	IKOLE ILEJEMEJI IREPODUN/IFELODUN ISE/ORUN MOBA OYE AGWU ANINRI AGWU ENUGU EAST ENUGU NORTH ENUGU SOUTH ENUGU SOUTH EXUGU SOUTH IGBO ETITI	95,905,999,35 102,779,091.50 72,126,284.72 91,415,198.84 89,206,346.18 95,675,009.58 93,003,571.64 1,540,717,694.10 116,502,989.42 98,162,141.32 132,872,862.40 124,905,371.64 120,769,109.93 116,115,668.46 117,240,354.99 126,891,261.87		3,806,864.97 4,079,683.50 2,862,959,86 3,628,608,44 3,540,930,88 3,797,696.13 3,691,656,85 61,156,802.10 4,624,435.93 3,896,419,62 5,274,216,93 4,957,957,66 4,793,774.09 4,609,061,73 4,653,704,71 5,036,785.01	4,446,978.40 4,765,670.58 3,344,358.35 4,238,748.54 4,136,328.25 4,436,267.84 4,312.398.36 71,440,142.94 5,402,021.57 4,551,591.40 6,161,061.38 5,791,624.02 5,599,833.45 5,384,062.24 5,436,211.81 5,883,705.96	4,104,750.60 4,398,917.07 3,086,985.30 3,912,545.56 3,818,007.27 4,094,864.30 3,980,527.48 65,942,296.83 4,986,296.15 4,201,312.86 5,686,922.25 5,345,915.82 5,168,884.95 4,969,718.92 5,017,855.20 5,430,911.38	2,227,361.84 2,386,985.47 1,675,091.61 2,123,065.58 2,071,766.24 2,221,997.24 2,159,954.62 35,782,285.01 2,705,715.13 2,279,759.45 3,085,896.04 2,900,855.64 2,804,793.33 2,696,719.82 2,722,840.02 2,924,976.80	27,550,764,06 28,821,433,60 21,292,651,81 26,453,386,82 25,525,444,25 27,498,987,34 26,758,441,54 442,411,456,71 31,414,106,78 27,531,696,29 36,293,716,48 34,230,061,40 31,449,609,10 29,701,315,85 32,084,009,59 35,108,819,10	158,548,154.96 138,042,719,22 147,231,781,71 104,388,331.65 131,771,553,77 128,298,823.06 137,724,822,43 133,906,550.50 2,217,450,677.68 165,635,564,98 140,622,920,94 189,374,675,49 178,131,786,17 170,586,004.84 163,476,547.02 167,154,976,31
13 NSUKKA 142,150,265,48 - 5,642,471,48 6,591,236,88 6,083,992.57 3,301,358,41 38,134,773.85 201,904,00 14 OJI RIVER 97,535,076.97 - 3,871,529.11 4,522,515.62 4,174,474.68 2,265,196.24 27,101,569.74 139,470,33 15 UDENU 107,955,557.02 - 4,285,156.63 5,005,693.42 4,620,468.38 2,507,205,91 30,228,606.64 154,602,6 16 UDI 122,582,095.55 - 4,865,738.21 5,683,898.13 5,246,480.24 2,846,898.88 33,576,071.34 174,801,13 17 UZO UWANI 101,514,916.75 - 4,002,503.72 4,707,053.21 4,344,810.73 2,357,625.73 26,974,560.99 143,928.44		12 13 14 15 16 1 2 3 3 4 5 6 6 7 7 8 8 9	IKOLE ILEJEMEJI IREPODUN/IFELODUN ISE/ORUN MOBA OYE AGWU ANINRI ENUGU EAST ENUGU NORTH ENUGU SOUTH ENUGU SOUTH EZEAGU IGBO EZITII IGBO EZE NORTH	95,905,999.35 102,779,091.50 72,126,284,72 91,415,198.84 89,206,346.18 95,675,009.58 93,003,571.64 1,540,717,694.10 116,502,989.42 98,162,141.32 132,872,862.40 124,905,371.64 120,769,109.93 116,115,668.46 117,240,354.99 126,891,261.87 115,461,702.19		3,806,864.97 4,079,683.50 2,862,959,86 3,628,608,44 3,540,930,88 3,797,696,13 3,691,656,85 61,156,802.10 4,624,435,93 3,896,419,62 5,274,216,93 4,957,957,66 4,793,774,09 4,609,061,73 4,653,704,71 5,036,785,01 4,583,103,38	4,446,978.40 4,765,670.58 3,344,358.35 4,238,748.54 4,136,328.25 4,436,267.84 4,312,398.36 71,440,142,94 5,402,021.57 4,551,591.40 6,161,061.38 5,791,624.02 5,599,833.45 5,384,062.24 5,436,211.81 5,883,705.96 5,353,739.07	4,104,750.60 4,398,917.07 3,086,985.30 3,912,545.56 3,818,007.27 4,094,864.30 3,980,527.48 65,942,296.83 4,986,296.15 4,201,312.86 5,686,922.25 5,345,915.82 5,168,884.95 4,969,718.92 5,017,855.20 5,430,911.38 4,941,729.34	2,227,361.84 2,386,985.47 1,675,091.61 2,123,065.58 2,071,766.24 2,221,997.24 2,159,954.62 35,782,285.01 2,705,715.13 2,279,759.45 3,085.896.04 2,900,855.64 2,804,793.33 2,696,719.82 2,722,840.02 2,946,976.80 2,681,531.83	27,550,764,06 28,821,433,60 21,292,651,81 26,453,386,82 25,525,444,25 27,498,987,34 26,758,441,54 442,411,456,71 31,414,106,78 32,058,441,54 34,230,061,40 31,449,609,10 29,701,315,85 32,084,009,59 35,108,819,10 28,351,745,58	158,548,154.96 138,042,719,22 147,231,781,71 104,388,331,65 131,771,553,77 128,298,823,06 137,724,822,43 133,906,550,50 2,217,450,677,68 140,622,920,94 189,374,675,49 178,131,786,17 170,586,004,84 163,476,547,02 167,154,976,31 181,298,460,12
13 NSUKKA 142,150,265,48 - 5,642,471,48 6,591,236,88 6,083,992.57 3,301,358,41 38,134,773.85 201,904,00 14 OJI RIVER 97,535,076.97 - 3,871,529.11 4,522,515.62 4,174,474.68 2,265,196.24 27,101,569.74 139,470,33 15 UDENU 107,955,557.02 - 4,285,156.63 5,005,693.42 4,620,468.38 2,507,205,91 30,228,606.64 154,602,6 16 UDI 122,582,095.55 - 4,865,738.21 5,683,898.13 5,246,480.24 2,846,898.88 33,576,071.34 174,801,13 17 UZO UWANI 101,514,916.75 - 4,002,503.72 4,707,053.21 4,344,810.73 2,357,625.73 26,974,560.99 143,928.44		12 13 14 15 16 1 2 3 3 4 5 5 6 7 7 8 8 9 9 10	IKOLE ILEJEMEJI IREPODUN/IFELODUN ISE/ORUN MOBA OYE AMOBA OYE AMOBA OYE ENUGU ADA ENUGU ADA ENUGU ADATH ENUGU NORTH ENUGU SOUTH ENUGU SOUTH IGBO EZE NORTH IGBO EZE NORTH IGBO EZE SOUTH	95,905,999.35 102,779,091.50 72,126,284,72 91,415,198,84 89,206,346,18 95,675,009.58 93,003,571,64 1,540,717,694,10 116,502,989,42 98,162,141.32 132,872,862,40 1124,905,371,64 120,769,109,93 116,115,668,46 117,240,354,99 126,891,261,87 115,461,702,19 107,976,032,44		3,806,864,97 4,079,683,50 2,862,959,86 3,628,608,44 3,540,930,88 3,797,696,13 3,691,656,85 61,156,802,10 4,624,435,93 3,896,419,62 5,274,216,93 4,957,957,66 4,793,774,09 4,609,061,73 4,653,704,71 5,036,785,01 4,583,103,38 4,285,969,37	4,446,978.40 4,765,670.58 3,344,358.35 4,238,748.54 4,136,328.25 4,436,267.84 4,312,398.36 71,440,142.94 5,402,021.57 4,551,591.40 6,161,061.38 5,791,624.02 5,599,833.45 5,384,062.24 5,436,211.81 5,883,705.96 5,353,739.07 5,006,642.83	4,104,750.60 4,398,917.07 3,086,985.30 3,912,545.56 3,818,007.27 4,094,864.30 3,980,527.48 65,942,296.83 4,986,296.15 4,201,312.86 5,686,922.25 5,345,915.82 5,168,884.95 4,969,718.92 5,017,855.20 5,430,911.38 4,941,729.34 4,621,344.72	2,227,361.84 2,386,985.47 1,675,091.61 2,123,065.58 2,071,766.24 2,221,997.24 2,159,954.62 35,782,285.01 2,705,715.13 2,279,759.45 3,085,896.04 2,900,855.64 2,804,793.33 2,696,719.82 2,722,840.02 2,946,976.80 2,681,531.83 2,507,681.44	27,550,764,06 28,821,433,60 21,292,651,81 26,453,386,82 25,525,444,25 27,498,987,34 26,758,441,54 442,411,456,71 31,414,106,78 36,293,716,48 34,230,061,40 31,449,609,10 29,701,315,85 32,084,009,59 35,108,819,10 28,351,745,58 28,417,265,14	158,548,154.96 138,042,719,22 147,231,781,71 104,388,331.65 131,771,553,77 128,298,823.06 137,724,822,43 133,906,550,50 2,217,450,677.68 140,622,920,94 189,374,675,49 178,131,786,17 170,586,004,84 163,476,547,02 167,154,976,31 181,298,460,12 161,373,551,39
14 OJI RIVER 97,535,076.97 - 3,871,529.11 4,522,515.62 4,174,474.68 2,265,196.24 27,101,569.74 139,470.3 15 UDENU 107,955,557.02 - 4,285,156.63 5,005,693.42 4,620,468.38 2,507,205.91 30,228,606.64 154,602.64 16 UDI 122,582,095.55 - 4,865,738.21 5,683,898.13 5,246,480.24 2,846,898.88 33,576,071.34 174,801.1 17 UZO UWANI 101,514,916.75 - 4,002,503.72 4,707,053.21 4,344,810.73 2,357,625.73 26,974,569.09 143,928.44		12 13 14 15 16 1 2 3 3 4 5 6 6 7 7 8 8 9 9 10 11	IKOLE ILEJEMEJI IREPODUN/IFELODUN ISE/ORUN MOBA OYE AMOBA OYE AMOBA OYE ANINRI ENUGU EAST ENUGU NORTH ENUGU SOUTH ENUGU SOUTH ENUGU SOUTH IGBO EZE NORTH IGBO EZE NORTH IGBO EZE SOUTH ISI UZO NKANU EAST	95,905,999.35 102,779,091.50 72,126,284,72 91,415,198,84 89,206,346,18 95,675,009,58 93,003,571,64 1,540,717,694,10 116,502,989,42 98,162,141.32 132,872,862,40 124,905,371,64 120,769,109,93 116,115,668,46 117,240,354,99 126,891,261,87 115,461,702,19 107,976,032,44 113,043,647,84		3,806,864,97 4,079,683,50 2,862,959,86 3,628,608,44 3,540,930,88 3,797,696,13 3,691,656,85 61,156,802,10 4,624,435,93 3,896,419,62 5,274,216,93 4,957,957,66 4,793,774,09 4,609,061,73 4,653,704,71 5,036,785,01 4,583,103,38 4,285,969,37 4,487,121,83	4,446,978.40 4,765,670.58 3,344,358.35 4,238,748.54 4,136,328.25 4,436,267.84 4,312,398.36 71,440,142.94 5,402,021.57 4,551,591.40 6,161,061.38 5,791,624.02 5,599,833.45 5,384,062.24 5,436,211.81 5,883,705.96 5,353,739.07 5,006,642.83 5,241,618.49	4,104,750.60 4,398,917.07 3,086,985.30 3,912,545.56 3,818,007.27 4,094,864.30 3,980,527.48 65,942,296.83 4,986,296.15 4,201,312.86 5,686,922.25 5,345,915.82 5,168,884.95 4,969,718.92 5,017,855.20 5,430,911.38 4,941,729.34 4,621,344.72 4,838,237.28	2,227,361.84 2,386,985.47 1,675,091.61 2,123,065.58 2,071,766.24 2,221,997.24 2,159,954.62 35,782,285.01 2,705,715.13 2,279,759.45 3,085,896.04 2,900,855.64 2,804,793.33 2,696,719.82 2,722,840.02 2,946,976.80 2,681,531.83 2,507,681.44 2,625,373.90	27,550,764,06 28,821,433,60 21,292,651,81 26,453,386,82 25,525,444,25 27,498,987,34 26,758,441,54 442,411,456,71 31,414,106,78 27,531,696,29 36,293,716,48 34,230,061,40 31,449,609,10 29,701,315,85 32,084,009,59 35,108,819,10 28,351,745,58 28,417,265,14 28,438,904,07	158,548,154.96 138,042,719,22 147,231,781,71 104,388,331,65 131,771,553,77 128,298,823,06 137,724,822,43 133,906,550,50 2,217,450,677,68 165,635,564,98 140,622,920,94 189,374,675,49 178,131,786,17 170,586,004,84 163,476,547,02 167,154,976,31 181,298,460,12 161,373,551,39 152,814,935,94
15 UDENU 107,955,557.02 - 4,285,156.63 5,005,693.42 4,620,468.38 2,507,205.91 30,228,606.44 154,602.64 16 UDi 122,582,095.55 - 4,865,738.21 5,683,898.13 5,246,480.24 2,846,898.88 33,576,071.34 174,801.14 17 UZO UWANI 101,514,916.75 - 4,002,503.72 4,707,053.21 4,344,810.73 2,357,625.73 26,974,56.90 143,928.44		12 13 14 15 16 7 3 4 5 6 6 7 7 8 9 9 10 11 11 12	IKOLE ILEJEMEJI IREPODUN/IFELODUN ISE/ORUN MOBA OYE AGWU ANINRI ENUGU EAST ENUGU NORTH ENUGU SOUTH ENUGU SOUTH ENUGU SOUTH IGBO EZENORTH IGBO EZE NORTH IGBO EZE SOUTH IGBO EZE SOUTH ISI UZO NKANU EAST NKANU WEST	95,905,999,35 102,779,091,50 72,126,284,72 91,415,198,84 89,206,346,18 95,675,009,58 93,003,571,64 1,540,717,694,10 116,502,989,42 98,162,141,32 132,872,862,40 124,905,371,64 120,769,109,93 116,115,668,46 117,240,354,99 126,891,261,87 115,461,702,19 107,976,032,44 113,043,647,84 109,757,457,33		3,806,864,97 4,079,683,50 2,862,959,86 3,628,608,44 3,540,930,88 3,797,696,13 3,691,656,85 61,156,802,10 4,624,435,93 3,896,419,62 5,274,216,93 4,957,957,66 4,793,774,09 4,609,061,73 4,653,704,71 5,036,785,01 4,583,103,38 4,285,969,37 4,487,121,83 4,356,680,74	4,446,978.40 4,765,670.58 3,344,358.35 4,238,748.54 4,136,328.25 4,436,267.84 4,312,398.36 71,440,142.94 5,402,021.57 4,551,591.40 6,161,061.38 5,791,624.02 5,599,833.45 5,384,062.24 5,436,211.81 5,883,705.96 5,353,739.07 5,006,642.83 5,241,618.49 5,089,244.10	4,104,750.60 4,398,917.07 3,086,985.30 3,912,545.56 3,818,007.27 4,094,864.30 3,980,527.48 65,942,296.83 4,986,296.15 4,201,312.86 5,686,922.25 5,345,915.82 5,168,884.95 4,969,718.92 5,017,855.20 5,430,911.38 4,941,729.34 4,621,344.72 4,838,237.28 4,697,589.22	2,227,361.84 2,386,985.47 1,675,091.61 2,123,065.58 2,071,766.24 2,221,997.24 2,159,954.62 35,782,285.01 2,705,715.13 2,279,759.45 3,085,896.04 2,290,855.64 2,804,793.33 2,696,719.82 2,722,840.02 2,946,976.80 2,681,531.83 2,507,681.44 2,625,373.90 2,549,054.01	27,550,764,06 28,821,433,60 21,292,651,81 26,453,386,82 25,525,444,25 27,498,987,34 26,758,441,54 442,411,456,71 31,414,106,78 27,531,696,29 36,293,716,48 34,230,061,40 31,449,609,10 29,701,315,85 32,088,410,0159 35,108,819,10 28,351,745,58 28,417,265,14 28,438,904,07 28,313,591,14	158,548,154.96 138,042,719,22 147,231,781,71 104,388,331,65 131,771,553,77 128,298,823,06 137,724,822,43 133,906,550,50 2,217,450,677,68 140,622,920,94 189,374,675,49 178,131,786,17 170,586,004,84 163,476,547,02 167,154,976,31 181,298,460,12 161,373,551,39 152,814,935,94 158,674,903,42 154,763,616,54
16 UDI 122,582,095.55 - 4,865,738.21 5,683,898.13 5,246,480.24 2,846,898.88 33,576,071.34 174,801.1 17 UZO UWANI 101,514,916.75 - 4,002,503.72 4,707,053.21 4,344,810.73 2,357,625.73 26,974,560.99 143,928.44		12 13 14 15 16 3 3 4 5 6 7 7 8 8 9 10 11 11 12 13	IKOLE ILEJEMEJI IREPODUN/IFELODUN ISE/ORUN MOBA OYE AGWU ANINRI ENUGU EAST ENUGU EAST ENUGU NORTH ENUGU SOUTH ENUGU SOUTH IGBO EZEAGU IGBO ETITI IGBO EZE NORTH IGBO EZE SOUTH IGBO EZE SOUTH IGBO EZE SOUTH NKANU EAST NKANU WEST	95,905,999,35 102,779,091,50 72,126,284,72 91,415,198,84 89,206,346,18 95,675,009,58 93,003,571,64 1,540,717,694,10 116,502,989,42 98,162,141,32 132,872,862,40 124,905,371,64 120,769,109,93 116,115,668,46 117,240,354,99 126,891,261,87 115,461,702,19 107,976,032,44 113,043,647,84 109,757,457,33 142,150,265,48		3,806,864,97 4,079,683,50 2,862,959,86 3,628,608,44 3,540,930,88 3,797,696,13 3,691,656,85 61,156,802,10 4,624,435,93 3,896,419,62 5,274,216,93 4,957,957,66 4,793,774,09 4,609,061,73 4,653,704,71 5,036,785,01 4,583,103,38 4,285,969,37 4,487,121,83 4,356,680,74 5,642,471,48	4,446,978.40 4,765,670.58 3,344,358.35 4,238,748,54 4,136,328,25 4,436,267.84 4,312,398.36 71,440,142,94 5,402,021,57 4,551,591,40 6,161,061.38 5,791,624.02 5,599,833,45 5,384,062,24 5,436,211.81 5,883,705,96 5,353,739,07 5,066,642,83 5,241,618.49 5,089,244,10 6,591,236.88	4,104,750.60 4,398,917.07 3,086,985.30 3,912,545.56 3,818,007.27 4,094,864.30 3,980,527.48 65,942,296.83 4,986,296.15 4,201,312.86 5,686,922.25 5,345,915.82 5,168,884.95 4,969,718.92 5,017,855.20 5,430,911.38 4,941,729,34 4,621,344.72 4,838,237.28 4,697,589,22 6,083,992.57	2,227,361.84 2,386,985.47 1,675,091.61 2,123,065.58 2,071,766.24 2,221,997.24 2,159,954.62 35,782,285.01 2,705,715.13 2,279,759.45 3,085,896.04 2,200,855.64 2,804,793.33 2,696,719.82 2,722,840.02 2,946,976.80 2,681,531.83 2,507,681.44 2,625,373.90 2,549,054.01 3,301,358.41	27,550,764,06 28,821,433,60 21,292,651,81 26,453,386,82 25,525,444,25 27,498,987,34 26,758,441,54 442,411,456,71 31,414,106,78 27,531,696,29 36,293,716,48 34,230,061,40 31,449,609,10 29,701,315,85 32,084,009,59 35,108,819,10 28,351,745,58 28,417,265,14 28,3438,904,07 28,313,591,14 38,134,773,85	158,548,154.96 138,042,719.22 147,231,781.71 104,388,331.65 131,771,553.77 128,298,823.06 137,724,822,43 133,906,550,50 2,217,450,677,68 140,622,920,94 189,374,675,49 178,131,786,17 170,586,004,84 163,476,547,02 167,154,976,31 181,298,460,12 161,373,551,39 152,814,935,94 158,674,903,42 154,763,616,54 201,904,098,66
17 UZO UWANI 101,514,916.75 - 4,029,503.72 4,707,053.21 4,344,810.73 2,357,625.73 26,974,569.09 143,928,4		12 13 14 15 16 1 3 3 4 5 6 6 7 7 8 9 9 10 11 11 12 13 14	IKOLE ILEJEMEJI IREPODUN/IFELODUN ISE/ORUN MOBA OYE AGWU ANINRI ENUGU EAST ENUGU EAST ENUGU NORTH ENUGU SOUTH EZEAGU IGBO EZE NORTH IGBO EZE NORTH IGBO EZE NORTH IGBO EZE SOUTH IGBO EZE SOUTH NKANU WEST NKANU WEST NSUKKA OJI RIVER	95,905,999,35 102,779,091,50 72,126,284,72 91,415,198,84 89,206,346,18 95,675,009,58 93,003,571,64 1,540,717,694,10 116,502,989,42 98,162,141,32 132,872,862,40 124,905,371,64 120,769,109,93 116,115,668,46 117,240,354,99 126,891,261,87 115,461,702,19 107,976,032,44 113,043,647,84 109,757,457,33 142,150,265,48 97,535,076,97		3,806,864,97 4,079,683.50 2,862,959.86 3,628,608,44 3,540,930,88 3,797,696,13 3,691,656,85 61,156,802,10 4,624,435,93 3,896,419,62 5,274,216,93 4,957,957,66 4,793,774,09 4,609,061,73 4,653,704,71 5,036,785,01 4,583,103,38 4,285,969,37 4,487,121,83 4,356,680,74 5,642,471,48 3,871,529,11	4,446,978.40 4,765,670.58 3,344,358.35 4,238,748,54 4,136,328,25 4,436,267.84 4,312,398.36 71,440,142,94 5,402,021.57 4,551,591.40 6,161,061.38 5,791,624.02 5,599,833.45 5,384,062,24 5,384,062,24 5,383,705,96 5,353,739.07 5,006,642,83 5,241,618,49 5,089,244.10 6,591,236.88 4,522,515.62	4,104,750.60 4,398,917.07 3,086,985.30 3,912,545.56 3,818,007.27 4,094,864.30 3,980,527.48 65,942,296.83 4,986,296.15 4,201,312.86 5,686,922.25 5,345,915.82 5,168,884.95 4,969,718.92 5,017,855.20 5,430,911.38 4,941,729.34 4,621,344.72 4,838,237.28 4,697,589.22 6,083,992.57 4,174,474.68	2,227,361.84 2,386,985.47 1,675,091.61 2,123,065.58 2,071,766.24 2,221,997.24 2,159,954.62 35,782,285.01 2,705,715.13 2,279,759.45 3,085,896.04 2,290,855.64 2,804,793.33 2,696,719.82 2,722,840.02 2,946,976.80 2,681,531.83 2,507,681.44 2,625,373.90 2,549,054.01 3,301,358.41 2,265,196.24	27,550,764,06 28,821,433,60 21,292,651,81 26,453,386,82 25,525,444,25 27,498,987,34 26,758,441,54 442,411,456,71 31,414,106,78 27,531,696,29 36,293,716,48 34,230,061,40 31,449,609,10 29,701,315,85 32,084,009,59 35,108,819,10 28,351,745,58 28,417,265,14 28,438,904,07 28,313,591,14 38,134,773,85 27,101,569,74	158,548,154.96 138,042,719.22 147,231,781,71 104,388,331.65 131,771,553,77 128,298,823.06 137,724,822,43 133,906,550,50 2,217,450,677,68 140,622,920,94 189,374,675,49 178,131,786,17 170,586,004,84 163,476,547,02 167,154,976,31 181,298,460,12 161,373,551,39 152,814,935,94 158,674,903,42 154,763,616,54 201,904,098,66 139,470,362,35
		12 13 14 15 16 1 3 3 4 5 6 6 7 7 8 9 9 10 11 11 12 13 14	IKOLE ILEJEMEJI IREPODUN/IFELODUN ISE/ORUN MOBA OYE AGWU ANINRI ENUGU EAST ENUGU EAST ENUGU NORTH ENUGU SOUTH ENUGU SOUTH EXEAGU IGBO EZE NORTH IGBO EZE NORTH IGBO EZE SOUTH IGBO EZE NORTH IGBO EZE NORTH NKANU WEST NKANU WEST NKANU WEST NSUKKA	95,905,999,35 102,779,091,50 72,126,284,72 91,415,198,84 89,206,346,18 95,675,009,58 93,003,571,64 1,540,717,694,10 116,502,989,42 98,162,141,32 132,872,862,40 124,905,371,64 120,769,109,93 116,115,668,46 117,240,354,99 126,891,261,87 115,461,702,19 107,976,032,44 113,043,647,84 109,757,457,33 142,150,265,48 97,535,076,97 107,955,557,02		3,806,864,97 4,079,683.50 2,862,959,86 3,628,608,44 3,540,930,88 3,797,696,13 3,691,656,85 61,156,802,10 4,624,435,93 3,896,419,62 5,274,216,93 4,957,957,66 4,793,774,09 4,609,061,73 4,653,704,71 5,036,785,01 4,583,103,38 4,285,969,37 4,487,121,83 4,356,680,74 5,542,471,48 3,871,529,11 4,285,156,63	4,446,978.40 4,765,670.58 3,344,358.35 4,238,748,54 4,136,328,25 4,436,267.84 4,312,398.36 71,440,142,94 5,402,021.57 4,551,591.40 6,161,061.38 5,791,624.02 5,599,833,45 5,384,062,24 5,436,211.81 5,883,705,96 5,353,739,07 5,006,642,83 5,241,618,49 5,089,244,10 6,591,236.88 4,522,515,62 5,005,693,42	4,104,750,60 4,398,917,07 3,086,985,30 3,912,545,56 3,818,007,27 4,094,864,30 3,980,527,48 65,942,296,83 4,986,296,15 4,201,312,86 5,686,922,25 5,345,915,82 5,168,884,95 4,969,718,92 5,017,855,20 5,430,911,38 4,941,729,34 4,621,344,72 4,838,237,28 4,697,589,22 6,083,992,57 4,174,474,68 4,620,468,38	2,227,361.84 2,386,985.47 1,675,091.61 2,123,065.58 2,071,766.24 2,221,997.24 2,159,954.62 35,782,285.01 2,705,715.13 2,279,759.45 3,085,896.04 2,900,855.44 2,804,793.33 2,696,719.82 2,722,840.02 2,946,976.80 2,681,531.83 2,507,681.44 2,625,373.90 2,549,054.01 3,301,358.41 2,265,196.24 2,507,205.91	27,550,764.06 28,821,433.60 21,292,651.81 26,453,386.82 25,525,444.25 27,498,987.34 26,758,441.54 442,411,456.71 31,414,106.78 27,531,696.29 36,293,716.48 34,230,061.40 31,449,609,10 29,701,315.85 32,084,009,59 35,108,819,10 28,351,745,58 28,417,265.14 28,438,904.07 28,313,591.14 38,134,773.85 27,101,569,74 30,228,606,64	158,548,154.96 138,042,719,22 147,231,781,71 104,388,331,65 131,771,553,77 128,298,823,06 137,724,822,43 133,906,550,50 2,217,450,677,68 140,622,920,94 189,374,675,479 178,131,786,17 170,586,004,84 163,476,547,02 167,154,976,31 181,298,460,12 161,373,551,39 152,814,935,94 158,674,903,42 154,763,616,54 201,904,098,66 139,470,362,35 154,602,687,99
		12 13 14 15 16 7 3 4 5 6 7 7 8 8 9 9 10 11 11 12 13 14 15	IKOLE ILEJEMEJI IREPODUN/IFELODUN ISE/ORUN MOBA OYE AGWU ANINRI ENUGU EAST ENUGU EAST ENUGU NORTH ENUGU SOUTH ENUGU SOUTH EXEAGU IGBO EZE NORTH IGBO EZE NORTH IGBO EZE SOUTH IGBO EZE NORTH IGBO EZE NORTH NKANU WEST NKANU WEST NKANU WEST NSUKKA	95,905,999,35 102,779,091,50 72,126,284,72 91,415,198,84 89,206,346,18 95,675,009,58 93,003,571,64 1,540,717,694,10 116,502,989,42 98,162,141,32 132,872,862,40 124,905,371,64 120,769,109,93 116,115,668,46 117,240,354,99 126,891,261,87 115,461,702,19 107,976,032,44 113,043,647,84 109,757,457,33 142,150,265,48 97,535,076,97 107,955,557,02		3,806,864,97 4,079,683.50 2,862,959,86 3,628,608,44 3,540,930,88 3,797,696,13 3,691,656,85 61,156,802,10 4,624,435,93 3,896,419,62 5,274,216,93 4,957,957,66 4,793,774,09 4,609,061,73 4,653,704,71 5,036,785,01 4,583,103,38 4,285,969,37 4,487,121,83 4,356,680,74 5,542,471,48 3,871,529,11 4,285,156,63	4,446,978.40 4,765,670.58 3,344,358.35 4,238,748,54 4,136,328,25 4,436,267.84 4,312,398.36 71,440,142,94 5,402,021.57 4,551,591.40 6,161,061.38 5,791,624.02 5,599,833,45 5,384,062,24 5,436,211.81 5,883,705,96 5,353,739,07 5,006,642,83 5,241,618,49 5,089,244,10 6,591,236.88 4,522,515,62 5,005,693,42	4,104,750,60 4,398,917,07 3,086,985,30 3,912,545,56 3,818,007,27 4,094,864,30 3,980,527,48 65,942,296,83 4,986,296,15 4,201,312,86 5,686,922,25 5,345,915,82 5,168,884,95 4,969,718,92 5,017,855,20 5,430,911,38 4,941,729,34 4,621,344,72 4,838,237,28 4,697,589,22 6,083,992,57 4,174,474,68 4,620,468,38	2,227,361.84 2,386,985.47 1,675,091.61 2,123,065.58 2,071,766.24 2,221,997.24 2,159,954.62 35,782,285.01 2,705,715.13 2,279,759.45 3,085,896.04 2,900,855.44 2,804,793.33 2,696,719.82 2,722,840.02 2,946,976.80 2,681,531.83 2,507,681.44 2,625,373.90 2,549,054.01 3,301,358.41 2,265,196.24 2,507,205.91	27,550,764.06 28,821,433.60 21,292,651.81 26,453,386.82 25,525,444.25 27,498,987.34 26,758,441.54 442,411,456.71 31,414,106.78 27,531,696.29 36,293,716.48 34,230,061.40 31,449,609,10 29,701,315.85 32,084,009,59 35,108,819,10 28,351,745,58 28,417,265.14 28,438,904.07 28,313,591.14 38,134,773.85 27,101,569,74 30,228,606,64	158,548,154.96 138,042,719,22 147,231,781,71 104,388,331,65 131,771,553,77 128,298,823,06 137,724,822,43 133,906,550,50 2,217,450,677,68 140,622,920,94 189,374,675,49 178,131,786,17 170,586,004,84 163,476,547,02 167,154,976,31 181,298,460,12 161,373,551,39 152,814,935,94 158,674,903,42 154,763,616,54 201,904,098,66 139,470,362,35
1,71,411,/30,31.19 - /0,233,030.14 71,411,/30,30 84,3/0,944.0/ 43,/83,482.3/ 52/,350,431.19 2,/98,614,/		12 13 14 15 16 7 3 4 5 6 7 7 8 8 9 9 10 11 11 12 13 14 15 16	IKOLE ILEJEMEJI IREPODUN/IFELODUN ISE/ORUN MOBA OYE AGWU ANINRI ENUGU EAST ENUGU EAST ENUGU NORTH ENUGU SOUTH ENUGU SOUTH EXEAGU IGBO EZE NORTH IGBO EZE NORTH IGBO EZE SOUTH IGBO EZE SOUTH IGBO EZE SOUTH SI UZO NKANU EAST NKANU WEST NKANU WEST NSUKKA OJI RIVER	95,905,999.35 102,779,091.50 72,126,284.72 91,415,198.84 89,206,346.18 95,675,009.58 93,003,571.64 15,407,17,694.10 116,502,889.42 98,162,141.32 132,872,862.40 124,905,371.64 110,769,109.93 116,115,668.46 117,240,354.99 126,891,261.87 115,461,702.19 107,976,032.44 113,043,647.84 109,757,457.33 142,150,265.48 97,535,076.97 107,955,557.02 122,582,095.55		3,806,864,97 4,079,683.50 2,862,959,86 3,628,608,44 3,540,930,88 3,797,696,13 3,691,656,85 61,156,802,10 4,624,435,93 3,896,419,62 5,274,216,93 4,957,957,66 4,793,774,09 4,609,061,73 4,653,704,71 5,036,785,01 4,583,103,38 4,285,969,37 4,487,121,83 4,356,680,74 5,642,471,48 3,871,529,11 4,285,156,63 4,865,738,21	4,446,978.40 4,765,670.58 3,344,358.35 4,238,748,54 4,136,328,25 4,436,267,84 4,312,398.36 71,440,142,94 5,402,021,57 4,551,591,40 6,161,061,38 5,791,624,02 5,599,833,45 5,384,062,24 5,436,211,81 5,883,705,96 5,353,739,07 5,006,642,83 5,241,618,49 5,089,244,10 6,591,236,88 4,522,515,62 5,005,693,42 5,683,898,13	4,104,750,60 4,398,917,07 3,086,985,30 3,912,545,56 3,818,007,27 4,094,864,30 3,980,527,48 65,942,296,83 4,986,296,15 4,201,312,86 5,686,922,25 5,345,915,82 5,345,915,82 5,168,884,95 4,969,718,92 5,017,855,20 5,430,911,38 4,941,729,34 4,621,344,72 4,838,237,28 4,627,589,22 6,083,992,57 4,174,474,68 4,620,468,38 5,246,480,24	2,227,361.84 2,386,985.47 1,675,091.61 2,123,065.58 2,071,766.24 2,221,997.24 2,159,954.62 35,782,285.01 2,705,715.13 2,279,759.45 3,085,896.04 2,900,855.64 2,804,793.33 2,696,719.82 2,722,840.02 2,946,976.80 2,681,531.83 2,507,681.44 2,625,373.90 2,549,054.01 3,301,358.41 2,265,196.24 2,507,205.91 2,846,898.88	27,550,764,06 28,821,433,60 21,292,651,81 26,453,386,82 25,525,444,25 27,498,987,34 26,758,441,54 442,411,456,71 31,414,106,78 27,531,696,29 36,293,716,48 34,230,061,40 31,449,609,10 29,701,315,85 32,084,009,59 35,108,819,10 28,351,745,58 28,417,265,14 28,438,904,07 28,313,591,14 38,134,773,85 27,101,569,71 30,228,606,64 33,576,071,34	158,548,154.96 138,042,719,22 147,231,781,71 104,388,331,65 131,771,553,77 128,298,823,06 137,724,822,43 133,906,550,50 2,217,450,677,68 140,622,920,94 189,374,675,479 178,131,786,17 170,586,004,84 163,476,547,02 167,154,976,31 181,298,460,12 161,373,551,39 152,814,935,94 158,674,903,42 154,763,616,54 201,904,098,66 139,470,362,35 154,602,687,99

	1	AKKO	161,968,837.35	(4,907,596.13)	6,429,144.14	7,510,186.28	6,932,222.04	3,761,633.38	38,700,088.28	220,394,515.34
	2	BALANGA	117,627,032.80	(4,907,596.13)	4,669,053.39	5,454,141.32	5,034,404.90	2,731,820.39	31,147,316.81	161,756,173.48
	3	BILLIRI	118,389,024.16	(4,907,596.13)	4,699,299.65	5,489,473.41	5,067,017.92	2,749,517.20	30,520,149.39	162,006,885.60
	4	DUKKU	129,000,817.05	(4,907,596.13)	5,120,521.08	5,981,522.02	5,521,199.76	2,995,970.01	30,824,299.97	174,536,733.76
	5	FUNAKAYE	125,470,949.36	(4,907,596.13)	4,980,407.54	5,817,848.78	5,370,122.39	2,913,990.85	32,566,083.45	172,211,806.24
GOMBE	6	GOMBE	136,621,925.40	(4,907,596.13)	5,423,031.15	6,334,898.29	5,847,381.12	3,172,965.88	34,489,658.08	186,982,263.79
	7	KALTUNGO	107,124,214.37	(4,907,596.13)	4,252,157.55	4,967,145.65	4,584,887.14	2,487,898.45	27,365,385.72	145,874,092.75
	8	KWAMI	114,910,452.35	(4,907,596.13)	4,561,222.23	5,328,178.66	4,918,136.00	2,668,729.37	30,107,502.75	157,586,625.23
	9	NAFADA	104,761,851.83	(4,907,596.13)	4,158,386.62	4,857,607.40	4,483,778.67	2,433,033.94	26,664,983.47	142,452,045.79
	10	SHOMGOM	99,353,354.27	(4,907,596.13)	3,943,703.28	4,606,825.67	4,252,296.45	2,307,424.68	27,468,758.35	137,024,766.57
	11	YAMALTU/DEBA	135,601,215.71	(4,907,596.13)	5,382,515.40	6,287,569.92	5,803,695.03	3,149,260.48	33,721,023.87	185,037,684.28
GOMBE TOTAL		1	1,350,829,674.64	(53,983,557.43)	53,619,442.03	62,635,397.40	57,815,141.42	31,372,244.64	343,575,250.14	1,845,863,592.83
	1	ABOH MBAISE	105,998,951.67	-	4,207,491.70	4,914,969.36	4,536,726.20	2,461,764.87	30,518,889.16	152,638,792.97
	2	AHIAZU MBAISE	99,750,356.54	-	3,959,461.77	4,625,233.91	4,269,288.04	2,316,644.83	29,027,068.52	143,948,053.62
	3	EHIME MBANO	91,639,612.94	-	3,637,516.27	4,249,154.19	3,922,150.42	2,128,277.46	26,617,793.25	132,194,504.53
	4	EZINIHITTE MBAISE	97,465,797.56	-	3,868,779.15	4,519,303.27	4,171,509.54	2,263,587.26	28,707,065.46	140,996,042.23
	5	IDEATO NORTH	104,513,189.66		4,148,516.29	4,846,077.41	4,473,135.99	2,427,258.90	28,273,864.85	148,682,043.11
		IDEATO SOUTH		-	4,162,407.49	4,862,304.37	4,488,114.17	2,435,386.51		
	6		104,863,149.28	-					28,362,650.79	149,174,012.60
	7	IHITTE UBOMA	93,858,049.30		3,725,574.24	4,352,018.86	4,017,098.90	2,179,799.38	26,003,765.90	134,136,306.57
	8	IKEDURU	99,415,113.11	-	3,946,154.72	4,609,689.31	4,254,939.71	2,308,859.00	27,725,959.82	142,260,715.67
	9	ISIALA MBANO	111,850,042.67	-	4,439,743.21	5,186,273.30	4,787,151.30	2,597,653.11	30,704,779.06	159,565,642.65
	10	ISU	98,859,783.63	-	3,924,111.63	4,583,939.75	4,231,171.76	2,295,961.79	28,639,255.43	142,534,223.99
	11	MBAITOLI	121,939,394.01	-	4,840,227.00	5,654,097.29	5,218,972.79	2,831,972.51	33,044,616.86	173,529,280.46
	12	NGOR/OKPALA	103,562,564.33	-	4,110,782.45	4,801,998.72	4,432,449.49	2,405,181.17	28,365,845.39	147,678,821.56
	13	NJABA	93,555,739.23	-	3,713,574.43	4,338,001.32	4,004,160.11	2,172,778.40	27,472,440.72	135,256,694.20
IMO	14	NKWANGELE	91,044,972.85	-	3,613,912.79	4,221,581.86	3,896,699.99	2,114,467.29	26,469,575.60	131,361,210.39
	15	NKWERRE	81,106,638.72	-	3,219,423.44	3,760,760.25	3,471,342.00	1,883,655.18	23,557,059.50	116,998,879.09
	16	OBOWO	87,918,537.09	-	3,489,812.96	4,076,615.00	3,762,889.39	2,041,857.61	25,845,241.12	127,134,953.17
	17	OGUTA	103,213,208.88	-	4,096,915.23	4,785,799.78	4,417,497.17	2,397,067.59	27,345,741.45	146,256,230.10
	18	OHAJI/EGBEMA	111,716,153.45	-	4,434,428.65	5,180,065.11	4,781,420.88	2,594,543.61	29,728,435.19	158,435,046.88
	19	OKIGWE	97,879,697.58	-	3,885,208.38	4,538,495.02	4,189,224.34	2,273,199.85	26,696,513.16	139,462,338.34
-	20	ONUIMO	86,955,858.94	-	3,451,600.69	4,031,977.45	3,721,687.03	2,019,499.96	24,708,021.72	124,888,645.79
	21	ORLU	95,639,496.06	-	3,796,286.47	4,434,621.15	4,093,344.33	2,221,172.46	27,328,201.26	137,513,121.72
	22	ORSU	93,036,486.59	-	3,692,963.36	4,313,924.56	3,981,936.24	2,160,719.05	25,959,101.70	133,145,131.50
	23	ORU	89,990,291.26	-	3,572,048.57	4,172,678.29	3,851,559.91	2,089,972.91	25,465,987.16	129,142,538.11
	24	ORU WEST	93,093,771.46	-	3,695,237.21	4,316,580.75	3,984,388.01	2,162,049.46	25,807,749.71	133,059,776.61
	05									
	25	OWERRIMUNICIPAL	93.946.312.79	-	3.729.077.74	4.356.111.47	4.020.876.55	2.181.849.25	26.393.688.64	134.627.916.44
	25 26	OWERRI MUNICIPAL	93,946,312.79 99.942.907.49	-	3,729,077.74	4,356,111.47	4,020,876.55	2,181,849.25	26,393,688.64 29,297.886.71	
		OWERRI NORTH	99,942,907.49		3,967,104.84	4,634,162.13	4,277,529.17	2,321,116.72	29,297,886.71	144,440,707.06
			99,942,907.49 89,407,390.80	-	3,967,104.84 3,548,911.09	4,634,162.13 4,145,650.31	4,277,529.17 3,826,611.93	2,321,116.72 2,076,435.39	29,297,886.71 24,709,106.69	144,440,707.06 127,714,106.19
IMO TOTAL	26 27	OWERRI NORTH OWERRI WEST	99,942,907.49 89,407,390.80 2,642,163,467.91	-	3,967,104.84 3,548,911.09 104,877,271.76	4,634,162.13 4,145,650.31 122,512,084.17	4,277,529.17 3,826,611.93 113,083,875.35	2,321,116.72 2,076,435.39 61,362,731.54	29,297,886.71 24,709,106.69 742,776,304.80	144,440,707.06 127,714,106.19 3,786,775,735.55
IMO TOTAL	26 27 1	OWERRI NORTH OWERRI WEST AUYO	99,942,907.49 89,407,390.80 2,642,163,467.91 93,366,187.06	-	3,967,104.84 3,548,911.09 104,877,271.76 3,706,050.40	4,634,162.13 4,145,650.31 122,512,084.17 4,329,212.14	4,277,529.17 3,826,611.93 113,083,875.35 3,996,047.33	2,321,116.72 2,076,435.39 61,362,731.54 2,168,376.16	29,297,886.71 24,709,106.69 742,776,304.80 27,149,016.31	144,440,707.06 127,714,106.19 3,786,775,735.55 134,714,889.40
IMO TOTAL	26 27 1 2	OWERRI NORTH OWERRI WEST AUYO BABURA	99,942,907,49 89,407,390.80 2,642,163,467.91 93,366,187.06 110,425,238.31	-	3,967,104.84 3,548,911.09 104,877,271.76 3,706,050.40 4,383,187.44	4,634,162.13 4,145,650.31 122,512,084.17 4,329,212.14 5,120,207.84	4,277,529.17 3,826,611.93 113,083,875.35 3,996,047.33 4,726,170.06	2,321,116.72 2,076,435.39 61,362,731.54 2,168,376.16 2,564,562.84	29,297,886.71 24,709,106.69 742,776,304.80 27,149,016.31 31,735,988.07	134,627,916.44 144,440,707.06 127,714,106.19 3,786,775,735.55 134,714,889.40 158,955,354.56
IMO TOTAL	26 27 1 2 3	OWERRI NORTH OWERRI WEST AUYO BABURA BIRNIN KUDU	99,942,907.49 89,407.390.80 2,642,163,467.91 93,366,187.06 110,425,238.31 137,040,732.27	-	3,967,104.84 3,548,911.09 104,877,271.76 3,706,050.40 4,383,187.44 5,439,655.15	4,634,162.13 4,145,650.31 122,512,084.17 4,329,212.14 5,120,207.84 6,354,317.56	4,277,529.17 3,826,611.93 113,083,875.35 3,996,047.33 4,726,170.06 5,865,305.94	2,321,116.72 2,076,435.39 61,362,731.54 2,168,376.16 2,564,562.84 3,182,692.43	29,297,886.71 24,709,106.69 742,776,304.80 27,149,016.31 31,735,988.07 38,081,319.09	144,440,707.06 127,714,106.19 3,786,775,735.55 134,714,889.40 158,955,354.56 195,964,022.44
IMO TOTAL	26 27 1 2 3 4	OWERRI NORTH OWERRI WEST AUYO BABURA BIRNIN KUDU BIRNIWA	99,942,907.49 89,407,390.80 2,642,163,467.91 93,366,187.06 110,425,238.31 137,040,732.27 103,655,294.13	-	3,967,104.84 3,548,911.09 104,877,271.76 3,706,050.40 4,383,187.44 5,439,655.15 4,114,463.24	4,634,162.13 4,145,650.31 122,512,084.17 4,329,212.14 5,120,207.84 6,354,317.56 4,806,298.43	4,277,529.17 3,826,611.93 113,083,875.35 3,996,047.33 4,726,170.06 5,865,305.94 4,436,418.30	2,321,116.72 2,076,435.39 61,362,731.54 2,168,376.16 2,564,562.84 3,182,692.43 2,407,334.77	29,297,886.71 24,709,106.69 742,776,304.80 27,149,016.31 31,735,988.07 38,081,319.09 27,771,542.52	144,440,707.06 127,714,106.19 3,786,775,735.55 134,714,889.40 158,955,354.56 195,964,022.44 147,191,351.38
IMO TOTAL	26 27 1 2 3 4 5	OWERRI NORTH OWERRI WEST AUYO BABURA BIRNIN KUDU BIRNIWA GAGARAWA	99,942,907.49 89,407,390.80 2,642,163,467.91 93,366,187.06 110,425,238.31 137,040,732.27 103,655,294.13 88,945,284.60	-	3,967,104.84 3,548,911.09 104,877,271.76 3,706,050.40 4,383,187.44 5,439,655.15 4,114,463.24 3,530,568.38	4,634,162.13 4,145,650.31 122,512,084.17 4,329,212.14 5,120,207.84 6,354,317.56 4,806,298.43 4,124,223.32	4,277,529.17 3,826,611.93 113,083,875.35 3,996,047.33 4,726,170.06 5,865,305.94 4,436,418.30 3,806,833.91	2,321,116.72 2,076,435.39 61,362,731.54 2,168,376.16 2,564,562.84 3,182,692.43 2,407,334.77 2,065,703.23	29,297,886.71 24,709,106.69 742,776,304.80 27,149,016.31 31,735,988.07 38,081,319.09 27,771,542.52 24,038,374.38	144,440,707.06 127,714,106.19 3,786,775,735,55 134,714,889,40 158,955,354,56 195,964,022,44 147,191,351,38 126,510,987,81
IMO TOTAL	26 27 1 2 3 4 5 6	OWERRI NORTH OWERRI WEST AUYO BABURA BIRNIN KUDU BIRNIWA GAGARAWA BUJI	99,942,907.49 89,407,390.80 2,642,163,467,91 93,366,187.06 110,425,238.31 137,040,732.27 103,655,294.13 88,945,284.60 87,252,962.19	-	3,967,104.84 3,548,911.09 104,877,271.76 3,706,050.40 4,383,187.44 5,439,655.15 4,114,463.24 3,530,568.38 3,463,393.82	4,634,162.13 4,145,650.31 122,512,084.17 4,329,212.14 5,120,207.84 6,354,317.56 4,806,298.43 4,124,223.32 4,045,753.56	4,277,529.17 3,826,611.93 113,083,875.35 3,996,047.33 4,726,170.06 5,865,305.94 4,436,418.30 3,806,833.91 3,734,402.97	2,321,116.72 2,076,435.39 61,362,73154 2,168,376.16 2,564,562.84 3,182,692.43 2,407,334.77 2,065,703.23 2,026,400.02	29,297,886,71 24,709,106,69 742,776,304.80 27,149,016,31 31,735,988,07 38,081,319,09 27,771,542,52 24,038,374,38 25,061,672,92	144,440,707.06 127,714,106.19 3,786,775,735.55 134,714,889.40 158,955,354.56 195,964,022.44 147,191,351.38
IMO TOTAL	26 27 1 2 3 4 5 6 7	OWERRI NORTH OWERRI WEST AUYO BABURA BIRNIN KUDU BIRNIN KUDU BIRNIWA GAGARAWA BUJI DUTSE	99,942,907.49 89,407,390.80 2,642,163,467.91 93,366,187.06 110,425,238.31 137,040,732.27 103,655,294.13 88,945,284.60 87,252,962.19 122,479,204.68	-	3,967,104.84 3,548,911.09 104,877,271.76 3,706,050.40 4,383,187.44 5,439,655.15 4,114,463,24 3,530,568.38 3,463,393.82 4,861,654.09	4,634,162.13 4,145,650.31 122,512,084.17 4,329,212.14 5,120,207.84 6,354,317.56 4,806,298.43 4,124,223.32 4,045,753.56 5,679,127.28	4,277,529.17 3,826,611.93 113,083,875.35 3,996,047.33 4,726,170.06 5,865,305.94 4,436,418.30 3,806,833.91 3,734,402.97 5,242,076.53	2,321,116.72 2,076,435.39 61,362,731.54 2,168,376.16 2,564,562.84 3,182,692.43 2,407,334.77 2,065,703.23 2,026,400.02 2,844,509.30	29,297,886,71 24,709,106,69 742,776,304.80 27,149,016,31 31,735,988,07 38,081,319,09 27,771,542,52 24,038,374,38 25,061,672,92 34,028,991,74	144,440,707.06 127,714,106.19 3,786,775,735,55 134,714,889,40 158,955,354,56 195,964,022,44 147,191,351,38 126,510,987,81 125,584,585,48 175,135,563,63
IMO TOTAL	26 27 1 2 3 4 5 6 7 8	OWERRI NORTH OWERRI WEST AUYO BABURA BIRNIN KUDU BIRNIN KUDU BIRNIWA GAGARAWA BUJI DUTSE GARKI	99,942,907.49 89,407,390.80 2,642,163,467.91 93,366,187.06 110,425,238.31 137,040,732.27 103,655,294.13 88,945,284.60 87,252,962.19 122,479,204.68 102,793,000,07		3,967,104.84 3,548,911.09 104,877,271.76 3,706,050,40 4,383,187,44 5,439,655,15 4,114,463,24 3,530,568,38 3,463,393,82 4,861,654,09 4,080,235,59	4,634,162.13 4,145,650.31 122,512,084.17 4,329,212.14 5,120,207.84 6,354,317.56 4,806,298.43 4,124,223.32 4,045,753.56 5,679,127.28 4,766,315.49	4,277,529.17 3,826,611.93 113,083,875.35 3,996,047.33 4,726,170.06 5,865,305.94 4,436,418.30 3,806,833.91 3,734,402.97 5,242,076.53 4,399,512.35	2,321,116.72 2,076,435.39 61,362,731.54 2,168,376.16 2,564,562.84 3,182,692.43 2,407,334.77 2,065,703.23 2,026,400.02 2,844,509.30 2,387,308.49	29,297,886,71 24,709,106,69 742,776,304.80 27,149,016,31 31,735,988,07 38,081,319,09 27,771,542,52 24,038,374,38 25,061,672,92 34,028,991,74 28,366,511,88	144,440,707.06 127,714,106.19 3,786,775,735.55 134,714,889,40 158,955,354,56 195,964,022,44 147,191,351.38 126,510,987,81 125,584,585,48 175,135,563,63 146,794,883,86
IMO TOTAL	26 27 1 2 3 4 5 6 7	OWERRI NORTH OWERRI WEST AUYO BABURA BIRNIN KUDU BIRNIN KUDU BIRNIWA GAGARAWA BUJI DUTSE	99,942,907.49 89,407,390.80 2,642,163,467.91 93,366,187.06 110,425,238.31 137,040,732.27 103,655,294.13 88,945,284.60 87,252,962.19 122,479,204.68		3,967,104.84 3,548,911.09 104,877,271.76 3,706,050.40 4,383,187.44 5,439,655.15 4,114,463,24 3,530,568.38 3,463,393.82 4,861,654.09	4,634,162.13 4,145,650.31 122,512,084.17 4,329,212.14 5,120,207.84 6,354,317.56 4,806,298.43 4,124,223.32 4,045,753.56 5,679,127.28	4,277,529.17 3,826,611.93 113,083,875.35 3,996,047.33 4,726,170.06 5,865,305.94 4,436,418.30 3,806,833.91 3,734,402.97 5,242,076.53	2,321,116.72 2,076,435.39 61,362,731.54 2,168,376.16 2,564,562.84 3,182,692.43 2,407,334.77 2,065,703.23 2,026,400.02 2,844,509.30	29,297,886,71 24,709,106,69 742,776,304.80 27,149,016,31 31,735,988,07 38,081,319,09 27,771,542,52 24,038,374,38 25,061,672,92 34,028,991,74	144,440,707.06 127,714,106.19 3,786,775,735.55 134,714,889,40 158,955,354,56 195,964,022,44 147,191,351.38 126,510,987,81 125,584,585,48 175,135,563,63 146,794,883,86
IMO TOTAL	26 27 1 2 3 4 5 6 7 8	OWERRI NORTH OWERRI WEST AUYO BABURA BIRNIN KUDU BIRNIN KUDU BIRNIWA GAGARAWA BUJI DUTSE GARKI	99,942,907.49 89,407,390.80 2,642,163,467.91 93,366,187.06 110,425,238.31 137,040,732.27 103,655,294.13 88,945,284.60 87,252,962.19 122,479,204.68 102,793,000,07		3,967,104.84 3,548,911.09 104,877,271.76 3,706,050,40 4,383,187,44 5,439,655,15 4,114,463,24 3,530,568,38 3,463,393,82 4,861,654,09 4,080,235,59	4,634,162.13 4,145,650.31 122,512,084.17 4,329,212.14 5,120,207.84 6,354,317.56 4,806,298.43 4,124,223.32 4,045,753.56 5,679,127.28 4,766,315.49	4,277,529.17 3,826,611.93 113,083,875.35 3,996,047.33 4,726,170.06 5,865,305.94 4,436,418.30 3,806,833.91 3,734,402.97 5,242,076.53 4,399,512.35	2,321,116.72 2,076,435.39 61,362,731.54 2,168,376.16 2,564,562.84 3,182,692.43 2,407,334.77 2,065,703.23 2,026,400.02 2,844,509.30 2,387,308.49	29,297,886,71 24,709,106,69 742,776,304.80 27,149,016,31 31,735,988,07 38,081,319,09 27,771,542,52 24,038,374,38 25,061,672,92 34,028,991,74 28,366,511,88	144,440,707.06 127,714,106.19 3,786,775,735,55 134,714,889,40 158,955,354,56 195,964,022,44 147,191,351,38 126,510,967,81 125,584,585,48 175,135,563,63 146,794,883,86 129,385,413,43
IMO TOTAL	26 27 1 2 3 4 5 6 7 8 9	OWERRI NORTH OWERRI WEST AUYO BABURA BIRNIN KUDU BIRNIN KUDU BIRNIWA GAGARAWA BUJI DUTSE GARKI GUMEL	99,942,907.49 89,407,390.80 2,642,163,467.91 93,366,187.06 110,425,238.31 137,040,732.27 103,655,294.13 88,945,284.60 87,252,962.19 122,479,204.68 102,793,000.07 90,039,846,27		3,967,104.84 3,548,911.09 104,877,271.76 3,706,050,40 4,383,187,44 5,439,655.15 4,114,463,24 3,530,568,38 3,463,393,82 4,861,654.09 4,080,235.59 3,574,015.59	4,634,162.13 4,145,650.31 122,512,084.17 4,329,212.14 5,120,207.84 6,354,317.56 4,806,298.43 4,124,223.32 4,045,753.56 5,679,127.28 4,766,315.49 4,174,976.06	4,277,529,17 3,826,611,93 113,083,875.35 3,996,047,33 4,726,170.06 5,865,305,94 4,436,418.30 3,806,833,91 3,734,402,97 5,242,076,53 4,399,512,35 3,853,680,85	2,321,116.72 2,076,435.39 61,362,731.54 2,168,376.16 2,564,562.84 3,182,692.43 2,407,334.77 2,065,703.23 2,026,400.02 2,844,509.30 2,387,308.49 2,091,123.80	29,297,886.71 24,709,106.69 742,776,304.80 27,149,016.31 31,735,988.07 38,081,319,09 27,771,542.52 24,038,374.38 25,061,672.92 34,028,991,74 28,368,511.88 25,651,770.87	144,440,707.06 127,714,106.19 3,786,775,735.55 134,714,889.40 158,955,354.56 195,964,022,44 147,191,351.38 126,510,987.81 125,584,585.48 175,135,563.63 146,794,883.86 129,385,413.43 135,714,303.04
IMO TOTAL	26 27 1 2 3 4 5 6 7 7 8 8 9 10	OWERRI NORTH OWERRI WEST AUYO BABURA BIRNIN KUDU BIRNIWA GAGARAWA BUJI DUTSE GARKI GUMEL GURI	99,942,907,49 89,407,390,80 2,642,163,467,91 93,366,187,06 110,425,238,31 137,040,732,27 103,655,294,13 88,945,284,60 87,252,962,19 122,479,204,68 102,793,000,07 90,039,846,27 95,122,196,52		3,967,104.84 3,548,911.09 104,877,271.76 3,706,050.40 4,383,187.44 5,439,655.15 4,114,463,24 3,530,568.38 3,463,393,82 4,861,654.09 4,080,235.59 3,574,015.59 3,775,752.93	4,634,162.13 4,145,650.31 122,512,084.17 4,329,212.14 5,120,207.84 6,354,317.56 4,806,298.43 4,124,223.32 4,045,753.56 5,679,127.28 4,766,315.49 4,174,976.06 4,410,634.95	4,277,529,17 3,826,611,93 113,083,875.35 3,996,047.33 4,726,170.06 5,865,305.94 4,436,418.30 3,806,833.91 3,734,402.97 5,242,076,53 4,399,512.35 3,853,680.85 4,071,204.05	2,321,116.72 2,076,435.39 61,362,731.54 2,168,376.16 2,564,562.84 3,182,692.43 2,407,334.77 2,065,703.23 2,026,400.02 2,844,509.30 2,387,308.49 2,091,123.80 2,209,158.47	29,297,886,71 24,709,106,69 742,776,304.80 27,149,016,31 31,735,988,07 38,081,319,09 27,771,542,52 24,038,374,38 25,061,672,92 34,028,991,74 28,368,511,88 25,651,770,87 26,125,356,11	144,440,707.06 127,714,106.19 3,786,775,735.55 134,714,889.40 158,955,354.56 195,964,022.44 147,191,351.38 126,510,987.81 125,584,585.48 175,135,563.63 146,794,883.86 129,385,413.43 135,714,303.04 188,067,201.63
IMO TOTAL	26 27 1 2 3 4 5 6 7 8 9 10 11	OWERRI NORTH OWERRI WEST AUYO BABURA BIRNIN KUDU BIRNIWA GAGARAWA BUJI DUTSE GARKI GUMEL GURI GURI GWARAM	99,942,907,49 89,407,390,80 2,642,163,467,91 93,366,187,06 110,425,238,31 137,040,732,27 103,655,294,13 88,945,284,60 87,252,962,19 122,479,204,68 102,793,000,07 90,039,846,27 95,122,196,52 132,320,494,58	- - - - - - - - - - - - - - - - - -	3,967,104.84 3,548,911.09 104,877,271.76 3,706,050.40 4,383,187.44 5,439,655.15 4,114,463.24 3,530,568.38 3,463,393.82 4,861,654.09 4,080,235.59 3,574,015.59 3,775,752.93 5,252,291.40	4,634,162.13 4,145,650.31 122,512,084.17 4,329,212.14 5,120,207.84 6,354,317.56 4,806,298.43 4,124,223.32 4,045,753.56 5,679,127.28 4,766,315.49 4,174,976.06 4,410,634.95 6,135,449,14	4,277,529,17 3,826,611.93 113,083,875.35 3,996,047.33 4,726,170.06 5,865,305.94 4,436,418.30 3,806,833.91 3,734,402,97 5,242,076,53 4,399,512.35 3,853,680.85 4,071,204.05 5,663,281.06	2,321,116.72 2,076,435.39 61,362,731.54 2,168,376.16 2,564,562.84 3,182,692.43 2,407,334.77 2,065,703.23 2,026,400.02 2,844,509.30 2,387,308.49 2,091,123.80 2,209,158.47 3,073,067,62	29,297,886,71 24,709,106,69 742,776,304.80 27,149,016,31 31,735,988,07 38,081,319,09 27,771,542,52 24,038,374,38 25,061,672,92 34,028,991,74 28,368,511,88 25,651,770,87 26,125,356,11 35,622,617,84	144,440,707.06 127,714,106.19 3,786,775,735,55 134,714,889.40 158,955,354,56 195,964,022,44 147,191,351.38 126,510,987,81 125,584,585,48 175,135,563,63 146,794,883,86 129,385,413,43 135,714,303,04 188,067,201,63 139,409,881,94
IMO TOTAL	26 27 1 2 3 4 5 6 7 7 8 9 10 11 11 12	OWERRI NORTH OWERRI WEST AUYO BABURA BIRNIN KUDU BIRNIWA GAGARAWA BUJI DUTSE GARKI GUMEL GURI GURI GWARAM GWIWA	99,942,907,49 89,407,390,80 2,642,163,467,91 93,366,187,06 110,425,238,31 137,040,732,27 103,655,294,13 88,945,284,60 87,252,962,19 122,479,204,68 102,793,000,07 90,039,846,27 95,122,196,52 132,320,494,58 97,832,950,12	- - - - - - - - - - - - - - - - - - -	3,967,104.84 3,548,911.09 104,877,271.76 3,706,050.40 4,383,187.44 5,439,655.15 4,114,463.24 3,530,568.38 3,463,393.82 4,861,654.09 4,080,235.59 3,574,015.59 3,775,752.93 5,252,291.40 3,883,352.80	4,634,162,13 4,145,650,31 122,512,084,17 4,329,212,14 5,120,207,84 6,354,317,56 4,806,298,43 4,124,223,32 4,045,753,56 5,679,127,28 4,766,315,49 4,174,976,06 4,410,634,95 6,135,449,14 4,536,327,43	4,277,529,17 3,826,611.93 113,083,875.35 3,996,047.33 4,726,170.06 5,865,305,94 4,436,418.30 3,806,833,91 3,734,402,97 5,242,076,53 4,399,512,35 3,853,680,85 4,071,204,05 5,663,281.06 4,187,223,57	2,321,116.72 2,076,435.39 61,362,731.54 2,168,376.16 2,564,562.84 3,182,692.43 2,407,334.77 2,065,703.23 2,026,400.02 2,884,509.30 2,287,308.49 2,091,123.80 2,209,158.47 3,073,067.62 2,272,114.17	29,297,886,71 24,709,106,69 742,776,304.80 27,149,016,31 31,735,988,07 38,081,319,09 27,771,542,52 24,038,374,38 25,061,672,92 34,028,991,74 28,368,511,88 25,651,770,87 26,125,356,11 35,622,617,84 26,697,913.86	144,440,707.06 127,714,106.19 3,786,775,735,55 134,714,889,40 158,955,354,56 195,964,022,44 147,191,351,38 126,510,987,81 125,584,585,48 175,135,563,63 146,794,883,86 129,385,413,43 135,714,303,04 188,067,201,63 139,409,881,94 120,706,641,80
	26 27 3 4 5 6 7 8 9 10 11 12 13	OWERRI NORTH OWERRI WEST AUYO BABURA BIRNIN KUDU BIRNIWA GAGARAWA BUJI DUTSE GARKI GUMEL GURI GURI GWARAM GWIWA HADEJIA	99,942,907.49 89,407,390.80 2,642,163,467,91 93,366,187.06 110,425,238.31 137,040,732.27 103,655,294.13 88,945,284.60 87,252,962.19 122,479,204.68 102,793,000.07 90,039,846,27 95,122,196.52 132,320,494.58 97,832,950.12 82,586,956.92	- - - - - - - - - - - - - - - - - - -	3,967,104.84 3,548,911.09 104,877,271.76 3,706,050,40 4,383,187,44 5,439,655.15 4,114,463,24 3,530,568,38 3,463,393,82 4,861,654.09 4,080,235.59 3,574,015.59 3,574,015.59 3,775,752,93 5,252,291,40 3,883,352,80 3,278,182,76	4,634,162.13 4,145,650.31 122,512,084.17 4,329,212.14 5,120,207.84 6,354,317.56 4,806,298.43 4,124,223.32 4,045,753.56 5,679,127.28 4,766,315.49 4,174,976.06 4,410,634.95 6,135,449.14 4,536,327.43 3,829,399.79	4,277,529,17 3,826,611,93 113,083,875.35 3,996,047.33 4,726,170.06 5,865,305,94 4,436,418.30 3,806,833,91 3,734,402,97 5,242,076,53 4,399,512,35 3,853,680.85 4,071,204.05 5,663,281.06 4,187,223,57 3,534,699,22	2,321,116.72 2,076,435.39 61,362,73154 2,168,376.16 2,564,562.84 3,182,692.43 2,407,334.77 2,065,703.23 2,026,400.02 2,844,509.30 2,387,308.49 2,091,123.80 2,209,158.47 3,073,067.62 2,272,114.17 1,918,034.72	29,297,886,71 24,709,106,69 742,776,304.80 27,149,016.31 31,735,988,07 38,081,319,09 27,771,542,52 24,038,374,38 25,061,672,92 34,028,991,74 28,368,511,88 25,651,770,87 26,125,356,11 35,622,617,84 26,697,913,86 25,5559,368,40	144,440,707,06 127,714,106,19 3,786,775,755,55 134,714,889,40 158,955,354,56 195,964,022,44 147,191,351,38 126,510,987,81 125,584,585,482 175,135,563,63 146,794,883,86 129,385,413,43 135,714,303,04 188,067,201,63 139,409,881,94 120,706,641,80 163,778,244,45
	26 27 1 2 3 4 5 6 7 7 8 8 9 10 11 12 13 14	OWERRI NORTH OWERRI WEST AUYO BABURA BIRNIN KUDU BIRNIWA GAGARAWA BUJI DUTSE GARKI GUMEL GURI GURI GWARAM GWIWA HADEJIA JAHUN	99,942,907.49 89,407,390.80 2,642,163,467.91 93,366,187.06 110,425,238.31 137,040,732.27 103,655,294.13 88,945,284.60 87,252,962.19 122,479,204.68 102,793,000.07 90,039,846.27 95,122,196.52 132,320,494.58 97,832,950.12 82,586,956.92 113,513,136.90		3,967,104.84 3,548,911.09 104,877,271.76 3,706,050,40 4,383,187,44 5,439,655,15 4,114,463,24 3,530,568,38 3,463,393,82 4,861,654.09 4,080,235,59 3,574,015,59 3,775,752,93 5,252,291,40 3,883,352,80 3,278,182,76 4,505,757,59	4,634,162.13 4,145,650.31 122,512,084.17 4,329,212.14 5,120,207.84 6,354,317.56 4,806,298.43 4,124,223.32 4,045,753.56 5,679,127.28 4,766,315.49 4,174,976.06 4,410,634.95 6,135,449,14 4,536,327.43 3,829,399.79 5,263,387.81	4,277,529,17 3,826,611,93 113,083,875.35 3,996,047.33 4,726,170.06 5,865,305,94 4,436,418.30 3,806,833,91 3,734,402,97 5,242,076,53 4,399,512,35 3,853,680.85 4,071,204,05 5,663,281,06 4,187,223,57 3,534,699,22 4,858,331,28	2,321,116.72 2,076,435.39 61,362,731.54 2,168,376.16 2,564,562.84 3,182,692.43 2,407,334.77 2,065,703.23 2,026,400.02 2,844,509.30 2,387,308.49 2,091,123.80 2,209,158.47 3,0073,067.62 2,272,114.17 1,918,034.72 2,636,277.52	29,297,886,71 24,709,106,69 742,776,304,80 27,149,016,31 31,735,988,07 38,081,319,09 27,771,542,52 24,038,374,38 25,061,672,92 34,028,991,74 28,368,511,88 25,651,770,87 26,125,356,11 35,622,617,84 26,697,913,86 25,5559,368,40 33,001,353,33	144,440,707,06 127,714,106,19 3,786,775,735,55 134,714,889,40 158,955,354,56 195,964,022,44 147,191,351,38 126,510,987,81 125,584,585,48 175,135,563,63 146,794,883,86 129,385,41343 135,714,303,04 188,067,201,63 139,409,881,94 120,706,641,80 163,778,244,45 182,621,281,03
	26 27 1 2 3 4 5 6 7 7 8 9 10 11 12 13 14 15	OWERRI NORTH OWERRI WEST AUYO BABURA BIRNIN KUDU BIRNIWA GAGARAWA BUJI DUTSE GARKI GUMEL GURI GUREL GURI GWARAM GWIWA HADEJIA JAHUN KAFIN HAUSA	99,942,907.49 89,407,390.80 2,642,163,467.91 93,366,187.06 110,425,238.31 137,040,732.27 103,655,294.13 88,945,284.60 87,252,962.19 122,479,204.68 102,793,000,07 90,039,846,27 95,122,196.52 132,320,494.58 97,832,950.12 82,586,956.92 113,513,1136,90 127,673,219,27		3,967,104.84 3,548,911.09 104,877,271.76 3,706,050,40 4,383,187,44 5,439,655,15 4,114,463,24 3,530,568,38 3,463,393,82 4,861,654,09 4,080,235,59 3,574,015,59 3,574,015,59 3,575,52,93 5,252,291,40 3,883,352,80 3,278,182,76 4,505,757,59 5,067,823,80	4,634,162.13 4,145,650.31 122,512,084.17 4,329,212.14 5,120,207.84 6,354,317.56 4,806,298.43 4,124,223.32 4,045,753.56 5,679,127.28 4,766,315.49 4,174,976.06 4,410,634.95 6,135,449.14 4,536,327.43 3,829,399,79 5,263,387.81 5,919,963.84	4,277,529,17 3,826,611,93 113,083,875.35 3,996,047.33 4,726,170.06 5,865,305,94 4,436,418.30 3,806,833,91 3,734,402,97 5,242,076,53 4,399,512,35 3,853,680,85 4,071,204,05 5,663,281.06 4,187,223,57 3,534,699,22 4,858,331,28 5,464,378,94	2,321,116.72 2,076,435.39 61,362,731.54 2,168,376.16 2,564,562.84 3,182,692.43 2,407,334.77 2,065,703.23 2,026,400.02 2,844,509.30 2,387,308.49 2,091,123.80 2,209,158.47 3,073,067.62 2,272,114.17 1,918,034.72 2,636,277.52 2,965,137,31	29,297,886,71 24,709,106,69 742,776,304,80 27,149,016,31 31,735,988,07 38,081,319,09 27,771,542,52 24,038,374,38 25,061,672,92 34,028,991,74 28,368,511,88 25,651,770,87 26,125,356,11 35,622,617,84 26,697,913,86 25,559,368,40 33,001,353,35 35,530,757,86	144,440,707.06 127,714,106.19 3,786,775,735.55 134,714,889.40 158,955,354.56 195,964,022.44 147,191,351.38 126,510,967,81 125,584,585,48 175,135,563,63 146,794,883.86 129,385,413,43 135,714,303,04 188,067,201,63 139,409,881,94 120,706,641.80 163,778,244,45 182,621,281.03 134,708,391,17
	26 27 3 4 5 6 7 7 8 9 10 11 11 12 13 14 15 16	OWERRI NORTH OWERRI WEST AUYO BABURA BIRNIN KUDU BIRNIWA GAGARAWA BUJI DUTSE GARKI GUMEL GURI GURI GWARAM GWIWA HADEJIA JAHUN KAFIN HAUSA KAUGAMA	99,942,907.49 89,407,390.80 2,642,163,467.91 93,366,187.06 110,425,238.31 137,040,732.27 103,655,294.13 88,945,284.60 87,252,962.19 122,479,204.68 102,793,000.07 90,039,846.27 95,122,196.52 132,320,494.58 97,832,950.12 82,586,956.92 113,513,136.90 127,673,219.27 93,572,175.59		3,967,104.84 3,548,911.09 104,877,271.76 3,706,050,40 4,383,187,44 5,439,655,15 4,114,463,24 3,530,568,38 3,463,393,82 4,861,654,09 4,080,235,59 3,574,015,59 3,775,752,93 5,252,291,40 3,883,352,80 3,278,182,76 4,505,757,59 5,067,823,80 3,714,226,85	4,634,162.13 4,145,650.31 122,512,084.17 4,329,212.14 5,120,207.84 6,354,317.56 4,806,298.43 4,124,223.32 4,045,753.56 5,679,127.28 4,766,315.49 4,174,976.06 4,410,634.95 6,135,449.14 4,536,327.43 3,829,399,79 5,263,387.81 5,919,963.84 4,338,763.44	4,277,529,17 3,826,611,93 113,083,875.35 3,996,047.33 4,726,170.06 5,865,305,94 4,436,418.30 3,806,833,91 3,734,402,97 5,242,076,53 4,399,512,35 3,853,480,85 4,071,204,05 5,663,281.06 4,187,223,57 3,534,699,22 4,858,331,28 5,464,378,94 4,004,863,58	2,321,116.72 2,076,435.39 61,362,731.54 2,168,376.16 2,564,562.84 3,182,692.43 2,407,334.77 2,065,703.23 2,026,400.02 2,844,509.30 2,209,123.80 2,209,158.47 3,0073,067.62 2,272,114.17 1,918,034.72 2,636,277.52 2,965,137.31 2,173,160,12	29,297,886,71 24,709,106,69 742,776,304,80 27,149,016,31 31,735,988,07 38,081,319,09 27,771,542,52 24,038,374,38 25,061,672,92 34,028,991,74 28,368,511,88 25,651,770,87 26,125,356,11 35,622,617,84 26,697,913,86 25,559,368,40 33,001,353,35 35,530,757,86 26,905,201,58	144,440,707,06 127,714,106,19 3,786,775,735,55 134,714,889,40 158,955,354,56 195,964,022,44 147,191,351,38 126,510,987,81 125,584,585,48 175,135,563,63 146,794,883,86 129,385,413,42 135,714,303,04 188,067,201,63 139,409,881,94 120,706,641,80 163,778,244,45 182,621,281,03 134,708,391,17 143,002,933,92
	26 27 3 4 5 6 7 7 8 9 10 11 11 12 13 14 15 16 17	OWERRI NORTH OWERRI WEST AUYO BABURA BIRNIN KUDU BIRNIWA GAGARAWA BUJI DUTSE GARKI GUMEL GURI GURI GURI GWARAM GWIWA HADEJIA JAHUN KAFIN HAUSA KAUGAMA KAZAURE	99,942,907.49 89,407,390.80 2,642,163,467.91 93,366,187.06 110,425,238.31 137,040,732.27 103,655,294.13 88,945,284.60 87,252,962.19 122,479,204.68 102,793,000.07 90,039,846,27 95,122,196.52 132,320,494.58 97,832,950.12 82,586,956.92 113,513,136.90 127,673,219.27 93,572,175.59 99,017,099,43		3,967,104.84 3,548,911.09 104,877,271.76 3,706,050,40 4,383,187,44 5,439,655.15 4,114,463,24 3,530,568,38 3,463,393,82 4,861,654.09 4,080,235.59 3,574,015.59 3,574,015.59 3,775,752,93 5,252,291,40 3,883,352,80 3,278,182,76 4,505,757,59 5,067,823,80 3,714,226,85 3,3930,356,08	4,634,162.13 4,145,650.31 122,512,084.17 4,329,212.14 5,120,207.84 6,354,317.56 4,806,298.43 4,124,223.32 4,045,753.56 5,679,127.28 4,766,315.49 4,174,976.06 4,410,634.95 6,135,449.14 4,536,327.43 3,829,399.79 5,263,387.81 5,919,963.84 4,338,763.44	4,277,529,17 3,826,611,93 113,083,875,35 3,996,047,33 4,726,170,06 5,865,305,94 4,436,418,30 3,806,833,91 3,734,402,97 5,242,076,53 4,399,512,35 3,853,680,88 4,071,204,05 5,663,281,06 4,187,223,57 3,534,699,22 4,858,331,28 5,464,378,94 4,004,863,58 4,237,904,83	2,321,116.72 2,076,435.39 61,362,731.54 2,168,376.16 2,564,562.84 3,182,692.43 2,407,334.77 2,065,703.23 2,026,400.02 2,844,509.30 2,2844,509.30 2,387,308.49 2,091,123.80 2,209,158.47 3,073,067.62 2,272,114.17 1,918,034.72 2,636,277,52 2,965,137,31 2,173,160,12 2,299,615.36	29,297,886.71 24,709,106.69 742,776,304.80 27,149,016.31 31,735,988.07 38,081,319,09 27,771,542.52 24,038,374.38 25,061,672.92 34,028,991,74 28,368,511.88 25,651,770.87 26,125,356.11 35,622,617.84 26,697,913.86 25,559,368.40 33,001,353,35 35,530,757.86 26,905,201,58 26,905,201,58	144,440,707,06 127,714,106,19 3,786,775,735,55 134,714,889,40 158,955,354,56 195,964,022,44 147,191,351,38 126,510,967,81 125,584,585,48 175,135,563,63 146,794,883,86 129,385,413,43 135,714,303,04 188,067,201,63 139,409,881,94 120,706,641,80 163,778,244,45 182,621,281,03 134,708,391,17 143,002,933,92 149,716,232,14
	26 27 3 4 5 6 7 8 9 10 11 12 13 14 15 16 17 18 19	OWERRI NORTH OWERRI NORTH OWERRI WEST AUYO BABURA BIRNIN KUDU BIRNIWA GAGARAWA BUJI DUTSE GARKI GUMEL GURI GURI GURI GURI GWARAM GWIWA HADEJIA JAHUN KAFIN HAUSA KAUGAMA KAUGAMA KIYAWA	99,942,907,49 89,407,390,80 2,642,163,467,91 93,366,187,06 110,425,238,31 137,040,732,27 103,655,294,13 88,945,284,60 87,252,962,19 122,479,204,68 102,793,000,07 90,039,846,27 95,122,196,52 132,320,494,58 97,832,950,12 82,586,956,92 113,513,136,90 127,673,219,27 93,572,175,59 99,017,099,43 103,273,103,72 106,696,255,09		3,967,104.84 3,548,911.09 104,877,271.76 3,706,050,40 4,383,187,44 5,439,655,15 4,114,463,24 3,530,568,38 3,463,393,82 4,861,654,09 4,080,235,59 3,574,015,59 3,775,752,93 5,252,291,40 3,883,352,80 3,278,182,76 4,505,757,59 5,067,823,80 3,714,226,85 3,930,356,08 4,099,292,68 4,235,170,26	4,634,162,13 4,145,650,31 122,512,084,17 4,329,212,14 5,120,207,84 6,354,317,56 4,806,298,43 4,124,223,32 4,045,753,56 5,679,127,28 4,766,315,49 4,174,976,06 4,410,634,95 6,135,449,14 4,536,327,43 3,829,399,79 5,263,387,81 5,919,963,84 4,338,763,44 4,591,234,18 4,788,576,99 4,947,301,99	4,277,529,17 3,826,611,93 113,083,875,35 3,996,047,33 4,726,170,06 5,865,305,94 4,436,418,30 3,806,833,91 3,734,402,97 5,242,076,53 4,399,512,35 3,853,680,85 4,071,204,05 5,663,281,06 4,187,223,57 3,534,699,22 4,858,331,28 5,464,378,94 4,004,863,58 4,237,904,83 4,420,060,65 4,566,570,60	2,321,116.72 2,076,435.39 61,362,731.54 2,168,376.16 2,564,562.84 3,182,692.43 2,407,334.77 2,065,703.23 2,026,400.02 2,844,509.30 2,2844,509.30 2,387,308.49 2,091,123.80 2,209,158.47 3,073,067.62 2,272,114.17 1,918,034.72 2,636,277.52 2,965,137.31 2,173,160.12 2,299,615.36 2,398,458.62 2,477,959.35	29,297,886,71 24,709,106,69 742,776,304,80 27,149,016,31 31,735,988,07 38,081,319,09 27,771,542,52 24,038,374,38 25,061,672,92 34,028,991,74 28,368,511,88 25,651,770,87 26,125,356,11 35,622,617,84 26,697,913,86 25,559,368,40 33,001,353,35 35,530,757,86 26,905,201,58 28,926,724,04 30,0736,739,48 29,615,010,90	144,440,707,06 127,714,106,19 3,786,775,735,55 134,714,889,40 158,955,354,56 195,964,022,44 147,191,351,38 126,510,987,81 125,584,585,48 175,135,563,63 146,794,883,86 129,385,413,43 135,714,303,04 188,067,201,63 139,409,881,94 120,706,641,80 163,778,244,45 182,621,281,03 134,708,391,17 143,002,933,92 149,716,232,14 152,538,268,15
	26 27 3 4 5 6 7 8 9 10 11 12 13 14 15 16 17 18 19 20	OWERRI NORTH OWERRI NORTH OWERRI WEST AUYO BABURA BIRNIN KUDU BIRNIWA GAGARAWA BUJI DUTSE GARKI GUMEL GURI GUMEL GURI GURI GWARAM GWIWA HADEJIA JAHUN KAFIN HAUSA KAUGAMA KAZAURE KIRI-KASAMMA KIYAWA MAIGATARI	99,942,907,49 89,407,390,80 2,642,163,467,91 93,366,187,06 110,425,238,31 137,040,732,27 103,655,294,13 88,945,284,60 87,252,962,19 122,479,204,68 102,793,000,07 90,039,846,27 95,122,196,52 132,320,494,58 97,832,950,12 82,586,956,92 113,513,136,90 127,673,219,277 93,572,175,59 99,017,099,43 103,273,103,72 106,696,255,09 107,618,824,03		3,967,104,84 3,548,911.09 104,877,271,76 3,706,050,40 4,383,187,44 5,439,655,15 4,114,463,24 3,530,568,38 3,463,393,82 4,861,654,09 4,080,235,59 3,574,015,59 3,775,752,93 5,252,291,40 3,883,352,80 3,278,182,76 4,505,757,59 5,067,823,80 3,278,182,76 4,505,757,59 5,067,823,80 3,714,226,85 3,930,356,08 4,099,292,68 4,235,170,26	4,634,162,13 4,145,650,31 122,512,084,17 4,329,212,14 5,120,207,84 6,354,317,56 4,806,298,43 4,124,223,32 4,045,753,56 5,679,127,28 4,766,315,49 4,174,976,06 4,410,634,95 6,135,449,14 4,536,327,43 3,829,399,79 5,263,387,81 5,919,963,84 4,338,763,44 4,538,763,99 4,970,079,75	4,277,529,17 3,826,611,93 113,083,875,35 3,996,047,33 4,726,170,06 5,865,305,94 4,436,418,30 3,806,833,91 3,734,402,97 5,242,076,53 4,399,512,35 3,853,680,85 4,071,204,05 5,663,281,06 4,187,223,57 3,534,699,22 4,858,331,28 5,464,378,94 4,004,863,58 4,237,904,83 4,420,060,65 4,566,570,60 4,606,056,30	2,321,116.72 2,076,435.39 61,362,731.54 2,168,376.16 2,564,562.84 3,182,692.43 2,407,334.77 2,065,703.23 2,026,400.02 2,844,509.30 2,2844,509.30 2,387,308.49 2,091,123.80 2,209,1158.47 3,073,067.62 2,272,114.17 1,918,034.72 2,636,277.52 2,965,137,31 2,173,160.12 2,299,615.36 2,398,458.62 2,497,355 3,2499,385.48	29,297,886,71 24,709,106,69 742,776,304,80 27,149,016,31 31,735,988,07 38,081,319,09 27,771,542,52 24,038,374,38 25,061,672,92 34,028,991,74 28,368,511,88 25,551,770,87 26,125,356,11 35,622,617,84 26,697,913,86 25,559,368,40 33,001,353,35 35,530,757,86 26,905,201,58 28,926,724,04 30,0736,739,48 29,615,010,90 30,0025,005,41	144,440,707,06 127,714,106,19 3,786,775,735,55 134,714,809,40 158,955,354,56 195,964,022,44 147,191,351,38 126,510,987,81 125,584,585,48 175,135,563,63 146,794,883,86 129,385,413,43 135,714,303,04 188,067,201,63 139,409,881,94 120,706,641,80 163,778,244,45 182,621,281,03 134,708,391,17 143,002,933,92 149,716,232,14 152,538,268,19 154,011,141,42
	26 27 3 4 5 6 7 8 8 9 10 11 12 13 14 15 16 17 18 19 20 21	OWERRI NORTH OWERRI WEST AUYO BABURA BIRNIN KUDU BIRNIWA GAGARAWA BUJI DUTSE GARKI GUMEL GUMEL GUMEL GUMEL GUMEL GUMEL GUMEL GUMEL GUMEL KAL GWIWA HADEJIA JAHUN KAFIN HAUSA KAUGAMA KAZAURE KIRI-KASAMMA KIYAWA MAIGATARI MALAM MADORI	99,942,907,49 89,407,390,80 2,642,163,467,91 93,366,187,06 110,425,238,31 137,040,732,27 103,655,294,13 88,945,284,60 87,252,962,19 122,479,204,68 102,793,000,07 90,039,846,27 95,122,196,52 132,320,494,58 97,832,950,12 82,586,956,92 113,513,136,90 127,673,219,27 93,572,175,59 99,017,099,43 103,273,103,72 106,696,255,09 107,618,824,03 100,817,259,36		3,967,104.84 3,548,911.09 104,877,271.76 3,706,050.40 4,383,187,44 5,439,655.15 4,114,463,24 3,530,568,38 3,443,393,82 4,861,654,09 4,080,235,59 3,574,015,59 3,574,015,59 3,574,015,59 3,5752,291,40 3,883,352,80 3,278,182,76 4,505,757,59 5,067,823,80 3,714,226,88 3,930,356,08 4,099,292,68 4,235,170,26 4,271,790,44 4,001,811,11	4,634,162,13 4,145,650,31 122,512,084,17 4,329,212,14 5,120,207,84 6,354,317,56 4,806,298,43 4,124,223,32 4,045,753,56 5,679,127,28 4,766,315,49 4,174,976,06 4,410,634,59 6,135,449,14 4,536,327,43 3,829,399,79 5,263,387,81 5,919,963,84 4,338,763,44 4,591,234,18 4,788,76,99 4,947,301,99 4,990,079,75 4,674,704,16	4,277,529,17 3,826,611,93 113,083,875,35 3,996,047,33 4,726,170,06 5,865,305,94 4,436,418,30 3,806,833,91 3,734,402,97 5,242,076,53 4,399,512,35 3,853,680,85 4,071,204,05 5,663,281,06 4,187,223,57 3,534,699,22 4,858,331,28 5,464,378,94 4,004,863,58 4,237,904,83 4,420,060,65 4,566,570,60 4,606,056,30 4,314,951,19	2,321,116.72 2,076,435.39 61,362,731.54 2,168,376.16 2,564,562.84 3,182,692.43 2,407,334.77 2,065,703.23 2,026,400.02 2,844,509,30 2,387,308.49 2,091,123.80 2,209,1158.47 3,073,067.62 2,272,114.17 1,918,034.72 2,636,277.52 2,965,137.31 2,173,160.12 2,299,615.36 2,398,458,62 2,477,959.35 2,499,385,48 2,341,423.04	29,297,886,71 24,709,106,69 742,776,304,80 27,149,016,31 31,735,988,07 38,081,319,09 27,771,542,52 24,038,374,38 25,061,672,92 34,028,991,74 28,368,511,88 25,651,770,87 26,125,356,11 35,622,617,84 26,697,913,86 25,559,368,40 33,001,353,35 35,530,757,86 26,905,201,58 28,926,724,04 30,736,739,48 29,615,010,90 30,025,005,41 28,921,841,72	144,440,707,06 127,714,106,19 3,786,775,735,55 134,714,889,40 158,955,354,56 195,964,022,44 147,191,351,38 126,510,987,81 125,584,585,48 175,135,563,65 146,794,883,86 129,385,413,43 135,714,303,04 188,067,201,65 139,409,881,94 120,706,641,80 163,778,244,45 182,621,281,03 134,708,391,17 143,002,933,92 149,716,232,14 152,538,268,19 154,011,141,42 145,071,90,58
	26 27 1 2 3 4 5 6 7 8 8 9 10 11 12 13 14 15 16 17 18 19 20 21 22	OWERRI NORTH OWERRI NORTH OWERRI WEST AUYO BABURA BIRNIN KUDU BIRNIWA GAGARAWA BUJI DUTSE GARKI GUMEL GUMEL GURI GUMEL GURI GWIVA HADEJIA JAHUN KAFIN HAUSA KAUGAMA KAZAURE KIRI-KASAMMA KAIGATARI MAIGATARI MAIGA	99,942,907,49 89,407,390,80 2,642,163,467,91 93,366,187,06 110,425,238,31 137,040,732,27 103,655,294,13 88,945,284,60 87,252,962,19 122,479,204,68 102,793,000,07 90,039,846,27 95,122,196,52 132,320,494,58 97,832,950,12 82,586,956,92 113,513,136,90 127,673,219,277 93,572,175,59 99,017,099,43 103,273,103,72 106,696,255,09 107,618,824,03 100,817,259,36 92,475,550,48		3,967,104,84 3,548,911.09 104,877,271,76 3,706,050,40 4,383,187,44 5,439,655,15 4,114,463,24 3,530,568,38 3,463,393,82 4,861,654,09 4,080,235,59 3,574,015,59 3,574,015,59 3,574,015,59 3,574,015,59 3,572,291,40 3,883,352,80 3,278,182,76 4,505,757,59 5,067,823,80 3,714,226,88 3,3930,356,08 4,099,292,68 4,235,170,26 4,227,1790,44 4,001,811,11 3,670,697,73	4,634,162,13 4,145,650,31 122,512,084,17 4,329,212,14 5,120,207,84 6,354,317,56 4,806,298,43 4,124,223,32 4,045,753,56 5,679,127,28 4,766,315,49 4,174,976,06 4,410,634,59 6,135,449,14 4,536,327,43 3,829,399,79 5,263,387,81 5,5919,963,84 4,338,763,44 4,338,763,44 4,5591,234,18 4,788,576,99 4,947,301,99 4,990,079,75 4,674,704,16 4,287,915,02	4,277,529,17 3,826,611.93 113,083,875.35 3,996,047,33 4,726,170.06 5,865,305,94 4,436,418.30 3,806,833,91 3,734,402,97 5,242,076,53 4,399,512.35 3,853,680,85 4,071,204,05 5,663,281.06 4,187,223,57 3,534,699,22 4,858,331,28 5,464,378,94 4,004,863,58 4,237,904,83 4,420,60,65 4,566,570,60 4,314,951,19 3,957,928,32	2,321,116.72 2,076,435.39 61,362,731.54 2,168,376.16 2,564,562,84 3,182,692,43 2,407,334.77 2,065,703,23 2,026,400,02 2,844,509,30 2,209,102,20 2,844,509,30 2,209,1123,80 2,209,1123,80 2,209,1123,80 2,209,1123,80 2,209,1123,80 2,272,114,17 1,918,034,72 2,636,277,52 2,965,137,31 2,173,160,12 2,299,615,36 2,398,458,62 2,477,959,35 2,499,385,48 2,341,423,04 2,147,691,64	29,297,886,71 24,709,106,69 742,776,304,80 27,149,016,31 31,735,988,07 38,081,319,09 27,771,542,52 24,038,374,38 25,061,672,92 34,028,991,74 28,368,511,88 25,651,770,87 26,125,356,11 35,622,617,84 26,697,913,86 25,559,368,40 33,001,353,35 35,530,757,86 26,905,201,58 28,926,724,04 30,736,739,48 29,615,010,90 30,025,005,41 28,921,841,72 26,933,410,56	144,440,707.02 127,714,106.19 3,786,775,735.55 134,714,899.4(158,955,354.5c 195,964,022.4c 147,191,351.38 126,510,987.81 125,584,585.44 175,135,563.6c 146,794,883.8c 129,385,413.42 135,714,303.0c 139,409,881.9c 120,706,641.8c 163,778,244.45 182,621,281.03 134,708,391.17 143,002,933.92 149,716,232.12 152,538,268.15 154,011,141.42 152,538,268.15 154,011,141.42 152,538,268.15 133,473,193,75 133,473,193,75 133,473,193,75 133,473,193,75 133,473,193,75 133,473,193,75 144,713,193,75 133,473,193,75 145,713,955 133,473,193,75 133,473,193,75 145,713,955 133,473,193,75 145,713,955 133,473,193,75 145,713,955 133,473,193,75 145,713,955 133,473,193,75 145,713,955 133,473,193,75 145,713,955 133,473,193,75 145,713,955 133,473,193,75 145,714,955 145,714 145,714,955 145,714
	26 27 1 2 3 4 5 6 7 8 9 10 11 12 13 14 15 16 17 18 19 20 21 22 23	OWERRI NORTH OWERRI WEST AUYO BABURA BIRNIN KUDU BIRNIWA GAGARAWA BUJI DUTSE GARKI GUMEL GUMEL GUMEL GUMEL GUMEL GUMEL GUMEL GUMEL GUMEL KIRI-KASAMAA KAZAURE KIRI-KASAMMA KIYAWA MAIGATARI MALAM MADORI MIGA RINGIM	99,942,907,49 89,407,390,80 2,642,163,467,91 93,366,187,06 110,425,238,31 137,040,732,27 103,655,294,13 88,945,284,60 87,252,962,19 122,479,204,68 102,793,000,07 90,039,846,27 95,122,196,52 132,320,494,58 97,832,950,12 82,586,956,92 113,513,136,90 127,673,219,277 93,572,175,59 99,017,099,43 103,273,103,72 106,696,255,09 107,618,824,03 100,817,259,36 92,475,550,48 113,487,706,19		3,967,104.84 3,548,911.09 104,877,271.76 3,706,050.40 4,383,187,44 5,439,655.15 4,114,463,24 3,530,568.38 3,463,393,82 4,861,654.09 4,080,235.59 3,574,015.59 3,574,015.59 3,574,015.59 3,575,757.93 5,252,291.40 3,383,352.80 3,278,182,76 4,505,757.59 5,067,823.80 3,714,226,85 3,930,356.08 4,099,292,68 4,235,170,26 4,271,790,44 4,001,811.11 3,670,697.73 4,504,748,15	4,634,162,13 4,145,650,31 122,512,084,17 4,329,212,14 5,120,207,84 6,354,317,56 4,806,298,43 4,124,223,32 4,045,753,56 5,679,127,28 4,766,315,49 4,174,976,06 4,410,634,59 6,135,449,14 4,536,327,43 3,829,399,79 5,263,387,81 5,5919,963,84 4,338,763,44 4,338,763,44 4,591,234,18 4,788,576,59 4,674,704,116 4,287,915,02 5,262,208,63	4,277,529,17 3,826,611.93 113,083,875.35 3,996,047,33 4,726,170.06 5,865,305,94 4,436,418.30 3,806,833,91 3,734,402,97 5,242,076,53 4,399,512,35 3,853,680,85 4,071,204,05 5,663,281.06 4,187,223,57 3,534,699,22 4,858,331,28 5,464,378,94 4,004,863,58 4,237,904,83 4,420,060,65 4,566,570,60 4,566,570,60 4,314,951,19 3,957,928,32 4,857,242,85	2,321,116.72 2,076,435.39 61,362,731.54 2,168,376.16 2,564,562.84 3,182,692.43 2,407,334.77 2,065,703.23 2,026,400.02 2,844,509.30 2,209,102 2,874,308,49 2,091,123.80 2,209,158.47 3,073,067.62 2,272,114.17 1,918,034.72 2,636,277.52 2,965,137.31 2,173,160.12 2,299,615.36 2,398,458,62 2,477,959,35 2,499,385,48 2,341,423.04 2,147,691.64 2,635,686.90	29,297,886,71 24,709,106,69 742,776,304.80 27,149,016,31 31,735,988,07 38,081,319,09 27,771,542,52 24,038,374,38 25,061,672,92 34,028,991,74 28,368,511,88 25,551,770,87 26,125,356,11 35,622,617,84 26,697,913,86 25,559,368,40 33,001,353,35 35,530,757,86 26,905,201,58 28,926,724,04 30,736,739,48 29,615,010,90 30,025,005,41 28,921,841,72 26,933,410,56 30,766,937,54	144,440,707.06 127,714,106,19 3,786,775,735,55 134,714,889,40 158,955,354,56 195,964,022,44 147,191,351,38 126,510,987,81 125,584,585,48 175,135,563,63 146,794,883,86 129,385,413,43 135,714,303,04 188,067,201,63 139,409,881,94 120,706,641,80 163,778,244,45 182,621,281,03 134,708,391,17 143,002,933,92 149,716,232,14 152,538,268,19 154,011,141,42 145,071,99,58 133,473,193,75 161,514,530,28
	26 27 3 4 5 6 7 7 8 9 10 11 11 12 13 14 15 16 17 18 19 20 21 22 23 24	OWERRI NORTH OWERRI NORTH AUYO BABURA BIRNIN KUDU BIRNIN KUDU BIRNIWA GAGARAWA BUJI DUTSE GARKI GUMEL GURI GURI GURI GWARAM GWIWA HADEJIA JAHUN KAFIN HAUSA KAUGAMA KAZAURE KIRI-KASAMMA KIYAWA MAIGATARI MIGA RINGIM RONI	99,942,907.49 89,407,390.80 2,642,163,467.91 93,366,187.06 110,425,238.31 137,040,732.27 103,655,294.13 88,945,284.60 87,252,962.19 122,479,204.68 102,793,000,07 90,039,846,27 95,122,196.52 132,320,494.58 97,832,950.12 82,586,956.92 113,513,136,90 127,673,219,27 93,572,175.59 99,017,099,43 103,273,103,72 106,696,255.09 107,618,824,03 100,817,259,36 92,475,550,48 113,487,706,19 83,925,118,44		3,967,104.84 3,548,911.09 104,877,271.76 3,706,050,40 4,383,187,44 5,439,655,15 4,114,463,24 3,530,568,38 3,463,393,82 4,861,654,09 4,080,235,59 3,574,015,59 3,775,752,93 5,252,291,40 3,883,352,80 3,278,182,76 4,505,757,59 5,067,823,80 3,3714,226,88 3,3930,356,08 4,099,292,68 4,235,170,26 4,271,790,44 4,001,811,11 3,670,697,73 4,504,748,15 3,331,299,33	4,634,162,13 4,145,650,31 122,512,084,17 4,329,212,14 5,120,207,84 6,354,317,56 4,806,298,43 4,124,223,32 4,045,753,56 5,679,127,28 4,766,315,49 4,174,976,06 4,410,634,95 6,135,449,14 4,536,327,43 3,829,399,79 5,263,387,81 5,919,963,84 4,338,763,44 4,591,234,18 4,788,576,99 4,947,301,99 4,947,301,99 4,947,301,99 4,947,791,502 5,262,208,63 3,891,447,78	4,277,529,17 3,826,611,93 113,083,875,35 3,996,047,33 4,726,170,06 5,865,305,94 4,436,418,30 3,806,833,91 3,734,402,97 5,242,076,53 4,399,512,35 3,853,680,85 4,071,204,05 5,663,281,06 4,187,223,57 3,534,699,22 4,858,331,28 5,464,378,94 4,004,863,58 4,237,904,83 4,420,660,56 4,566,570,60 4,314,951,19 3,957,928,32 4,857,242,85 3,591,972,17	2,321,116.72 2,076,435.39 61,362,731.54 2,168,376.16 2,564,562.84 3,182,692.43 2,407,334.77 2,065,703.23 2,026,400,02 2,844,509.30 2,209,158.47 3,073,067.62 2,209,158.47 3,073,067.62 2,272,114.17 1,918,034.72 2,636,277.52 2,636,277.52 2,965,137.31 2,173,160.12 2,299,615.36 2,398,458.62 2,398,458.62 2,341,423,04 2,147,691.64 2,635,686.90 1,949,112.75	29,297,886,71 24,709,106,69 742,776,304,80 27,149,016,31 31,735,988,07 38,081,319,09 27,771,542,52 24,038,374,38 25,061,672,92 34,028,991,74 28,368,511,88 25,651,770,87 26,125,356,11 35,622,617,84 26,697,913,86 25,559,368,40 33,001,353,35 35,530,757,86 26,905,201,58 28,926,724,04 30,736,739,48 29,615,010,90 30,025,005,41 28,921,841,72 26,933,410,56 30,766,937,54	144,440,707,06 127,714,106,19 3,786,775,735,55 134,714,889,40 158,955,354,56 195,964,022,44 147,191,351,38 126,510,987,83 125,584,585,48 175,135,563,63 146,794,883,86 129,385,413,42 135,714,303,04 188,067,201,63 139,409,881,94 120,706,641,88 163,778,244,45 182,621,281,03 134,708,391,17 143,002,933,92 149,716,232,14 152,538,268,19 154,011,141,42 145,071,990,58 133,473,193,75 161,514,530,28 120,572,115,25 120,572,115,25 120,572,115,25 120,572,115,25 120,572,115,25 142,722,115,25 120,572,115,25 120,572,115,25 120,572,115,25 120,572,115,25 120,572,115,25 120,572,115,25 120,572,115,25 120,572,115,25 120,572,115,25 120,572,115,25 120,572,115,25 120,572,115,25 120,572,115,25 120,572,115,25 120,572,115,25 120,572,115,25 120,572,115,25 120,572,115,25 140,72,115,25
	26 27 1 2 3 4 5 6 7 8 9 10 11 12 13 14 15 16 17 18 19 20 21 22 23	OWERRI NORTH OWERRI WEST AUYO BABURA BIRNIN KUDU BIRNIWA GAGARAWA BUJI DUTSE GARKI GUMEL GUMEL GUMEL GUMEL GUMEL GUMEL GUMEL GUMEL GUMEL KIRI-KASAMAA KAZAURE KIRI-KASAMMA KIYAWA MAIGATARI MALAM MADORI MIGA RINGIM	99,942,907,49 89,407,390,80 2,642,163,467,91 93,366,187,06 110,425,238,31 137,040,732,27 103,655,294,13 88,945,284,60 87,252,962,19 122,479,204,68 102,793,000,07 90,039,846,27 95,122,196,52 132,320,494,58 97,832,950,12 82,586,956,92 113,513,136,90 127,673,219,277 93,572,175,59 99,017,099,43 103,273,103,72 106,696,255,09 107,618,824,03 100,817,259,36 92,475,550,48 113,487,706,19		3,967,104.84 3,548,911.09 104,877,271.76 3,706,050.40 4,383,187,44 5,439,655.15 4,114,463,24 3,530,568.38 3,463,393,82 4,861,654.09 4,080,235.59 3,574,015.59 3,574,015.59 3,574,015.59 3,575,757.93 5,252,291.40 3,383,352.80 3,278,182,76 4,505,757.59 5,067,823.80 3,714,226,85 3,930,356.08 4,099,292,68 4,235,170,26 4,271,790,44 4,001,811.11 3,670,697.73 4,504,748,15	4,634,162,13 4,145,650,31 122,512,084,17 4,329,212,14 5,120,207,84 6,354,317,56 4,806,298,43 4,124,223,32 4,045,753,56 5,679,127,28 4,766,315,49 4,174,976,06 4,410,634,59 6,135,449,14 4,536,327,43 3,829,399,79 5,263,387,81 5,5919,963,84 4,338,763,44 4,338,763,44 4,591,234,18 4,788,576,59 4,674,704,116 4,287,915,02 5,262,208,63	4,277,529,17 3,826,611.93 113,083,875.35 3,996,047,33 4,726,170.06 5,865,305,94 4,436,418.30 3,806,833,91 3,734,402,97 5,242,076,53 4,399,512,35 3,853,680,85 4,071,204,05 5,663,281.06 4,187,223,57 3,534,699,22 4,858,331,28 5,464,378,94 4,004,863,58 4,237,904,83 4,420,060,65 4,566,570,60 4,566,570,60 4,314,951,19 3,957,928,32 4,857,242,85	2,321,116.72 2,076,435.39 61,362,731.54 2,168,376.16 2,564,562.84 3,182,692.43 2,407,334.77 2,065,703.23 2,026,400.02 2,844,509.30 2,209,102 2,874,308,49 2,091,123.80 2,209,158.47 3,073,067.62 2,272,114.17 1,918,034.72 2,636,277.52 2,965,137.31 2,173,160.12 2,299,615.36 2,398,458,62 2,477,959,35 2,499,385,48 2,341,423.04 2,147,691.64 2,635,686.90	29,297,886,71 24,709,106,69 742,776,304.80 27,149,016,31 31,735,988,07 38,081,319,09 27,771,542,52 24,038,374,38 25,061,672,92 34,028,991,74 28,368,511,88 25,551,770,87 26,125,356,11 35,622,617,84 26,697,913,86 25,559,368,40 33,001,353,35 35,530,757,86 26,905,201,58 28,926,724,04 30,736,739,48 29,615,010,90 30,025,005,41 28,921,841,72 26,933,410,56 30,766,937,54	144,440,707,06 127,714,106,19 3,786,775,735,55 134,714,889,40 158,955,354,56 195,964,022,44 147,191,351,38 126,510,987,83 125,584,585,48 175,135,563,63 146,794,883,86 129,385,413,42 135,714,303,04 188,067,201,63 139,409,881,94 120,706,641,88 163,778,244,45 182,621,281,03 134,708,391,17 143,002,933,92 149,716,232,14 152,538,268,19 154,011,141,42 145,071,990,58 133,473,193,75 161,514,530,28 120,572,115,25 120,572,115,25 120,572,115,25 120,572,115,25 120,572,115,25 142,722,115,25 120,572,115,25 120,572,115,25 120,572,115,25 120,572,115,25 120,572,115,25 120,572,115,25 120,572,115,25 120,572,115,25 120,572,115,25 120,572,115,25 120,572,115,25 120,572,115,25 120,572,115,25 120,572,115,25 120,572,115,25 120,572,115,25 120,572,115,25 120,572,115,25 140,72,115,25
	26 27 3 4 5 6 7 7 8 9 10 11 11 12 13 14 15 16 17 18 19 20 21 22 23 24	OWERRI NORTH OWERRI NORTH AUYO BABURA BIRNIN KUDU BIRNIN KUDU BIRNIWA GAGARAWA BUJI DUTSE GARKI GUMEL GURI GURI GURI GWARAM GWIWA HADEJIA JAHUN KAFIN HAUSA KAUGAMA KAZAURE KIRI-KASAMMA KIYAWA MAIGATARI MIGA RINGIM RONI	99,942,907.49 89,407,390.80 2,642,163,467.91 93,366,187.06 110,425,238.31 137,040,732.27 103,655,294.13 88,945,284.60 87,252,962.19 122,479,204.68 102,793,000,07 90,039,846,27 95,122,196.52 132,320,494.58 97,832,950.12 82,586,956.92 113,513,136,90 127,673,219,27 93,572,175.59 99,017,099,43 103,273,103,72 106,696,255.09 107,618,824,03 100,817,259,36 92,475,550,48 113,487,706,19 83,925,118,44		3,967,104.84 3,548,911.09 104,877,271.76 3,706,050,40 4,383,187,44 5,439,655,15 4,114,463,24 3,530,568,38 3,463,393,82 4,861,654,09 4,080,235,59 3,574,015,59 3,775,752,93 5,252,291,40 3,883,352,80 3,278,182,76 4,505,757,59 5,067,823,80 3,3714,226,88 3,3930,356,08 4,099,292,68 4,235,170,26 4,271,790,44 4,001,811,11 3,670,697,73 4,504,748,15 3,331,299,33	4,634,162,13 4,145,650,31 122,512,084,17 4,329,212,14 5,120,207,84 6,354,317,56 4,806,298,43 4,124,223,32 4,045,753,56 5,679,127,28 4,766,315,49 4,174,976,06 4,410,634,95 6,135,449,14 4,536,327,43 3,829,399,79 5,263,387,81 5,919,963,84 4,338,763,44 4,591,234,18 4,788,576,99 4,947,301,99 4,947,301,99 4,947,301,99 4,947,791,502 5,262,208,63 3,891,447,78	4,277,529,17 3,826,611,93 113,083,875,35 3,996,047,33 4,726,170,06 5,865,305,94 4,436,418,30 3,806,833,91 3,734,402,97 5,242,076,53 4,399,512,35 3,853,680,85 4,071,204,05 5,663,281,06 4,187,223,57 3,534,699,22 4,858,331,28 5,464,378,94 4,004,863,58 4,237,904,83 4,420,660,56 4,566,570,60 4,314,951,19 3,957,928,32 4,857,242,85 3,591,972,17	2,321,116.72 2,076,435.39 61,362,731.54 2,168,376.16 2,564,562.84 3,182,692.43 2,407,334.77 2,065,703.23 2,026,400,02 2,844,509.30 2,209,158.47 3,073,067.62 2,209,158.47 3,073,067.62 2,272,114.17 1,918,034.72 2,636,277.52 2,636,277.52 2,965,137.31 2,173,160.12 2,299,615.36 2,398,458.62 2,398,458.62 2,341,423,04 2,147,691.64 2,635,686.90 1,949,112.75	29,297,886,71 24,709,106,69 742,776,304,80 27,149,016,31 31,735,988,07 38,081,319,09 27,771,542,52 24,038,374,38 25,061,672,92 34,028,991,74 28,368,511,88 25,651,770,87 26,125,356,11 35,622,617,84 26,697,913,86 25,559,368,40 33,001,353,35 35,530,757,86 26,905,201,58 28,926,724,04 30,736,739,48 29,615,010,90 30,025,005,41 28,921,841,72 26,933,410,56 30,766,937,54	144,440,707.06 127,714,106.19 3,786,775,735.55 134,714,889,40 158,955,354,56 195,964,022,44 147,191,351.38 126,510,987,81 125,584,585,48 175,135,563,63 146,794,883,86 129,385,413,43 135,714,303,04 188,067,201,63 139,409,881,94 120,706,641,80 163,778,244,45 182,621,281,03 134,708,391,17 143,002,93,92 149,716,232,14 152,538,268,19 154,011,141,42 145,071,990,58 133,473,193,75 161,514,530,28 120,572,115,25 148,435,757,68
	26 27 3 4 5 6 7 8 9 10 11 12 13 14 15 16 17 18 19 20 21 22 23 24 25	OWERRI NORTH OWERRI NORTH AUYO BABURA BIRNIN KUDU BIRNIN KUDU BIRNIWA GAGARAWA BUJI DUTSE GARKI GUMEL GURI GURI GURI GURI GWARAM GWIWA HADEJIA JAHUN KAFIN HAUSA KAUGAMA KAZAURE KIRI-KASAMMA KIYAWA MAIGATARI MALAM MADORI MIGA RINGIM RONI SULE TAKARKAR	99,942,907.49 89,407,390.80 2,642,163,467,91 93,366,187.06 110,425,238.31 137,040,732.27 103,655,294.13 88,945,284.60 87,252,962.19 122,479,204.68 102,793,000.07 90,039,846,27 95,122,196,52 132,320,494.58 97,832,950.12 82,586,956.92 113,513,136,90 127,673,219.27 93,572,175,59 99,017,039,43 103,273,103,72 106,696,255.09 107,618,824.03 100,817,259,36 92,475,550,48 113,487,706,19 83,925,118,44 105,336,045,44		3,967,104,84 3,548,911.09 104,877,271.76 3,706,050,40 4,383,187,44 5,439,655,15 4,114,463,24 3,530,568,38 3,463,393,82 4,861,654,09 4,080,235,59 3,574,015,59 3,574,015,59 3,575,291,40 3,883,352,80 3,278,182,76 4,505,757,59 5,067,823,80 3,3714,226,85 3,3930,356,08 4,099,292,68 4,235,170,26 4,271,790,44 4,001,811,111 3,670,697,73 4,504,748,115 3,331,299,35 4,181,178,49	4,634,162,13 4,145,650,31 122,512,084,17 4,329,212,14 5,120,207,84 6,354,317,56 4,806,298,43 4,124,223,32 4,045,753,56 5,679,127,28 4,766,315,49 4,174,976,06 4,410,634,95 6,135,449,14 4,536,327,43 3,829,399,79 5,263,387,81 5,919,963,84 4,338,763,44 4,338,763,44 4,338,763,44 4,338,763,44 4,338,763,44 4,338,763,44 4,4591,234,18 4,788,576,99 4,947,301,99 4,990,079,75 4,674,704,16 4,287,915,02 5,262,208,63 3,891,447,78	4,277,529,17 3,826,611,93 113,083,875,35 3,996,047,33 4,726,170,06 5,865,305,94 4,436,418,30 3,806,833,91 3,734,402,97 5,242,076,53 4,399,512,35 3,853,680,85 4,071,204,05 5,663,281,06 4,187,223,57 3,534,699,22 4,858,331,28 5,464,378,94 4,004,863,58 4,237,904,83 4,420,060,65 4,566,570,60 4,606,056,30 4,314,951,19 3,957,928,32 4,857,242,85 3,591,972,17 4,508,354,00	2,321,116.72 2,076,435.39 61,362,731,54 2,168,376,16 2,564,562,84 3,182,692,43 2,407,334,77 2,065,703,23 2,026,400,02 2,844,509,30 2,209,158,47 3,073,067,62 2,272,114,17 1,918,034,72 2,636,277,52 2,636,277,52 2,965,137,31 2,173,160,12 2,299,615,36 2,299,615,36 2,299,615,36 2,299,615,36 2,299,615,36 2,299,615,36 2,299,615,36 2,299,615,36 2,299,85,88 2,2477,959,35 2,499,385,48 2,341,423,04 2,147,691,64 2,635,686,90 1,949,112,75 2,446,369,26	29,297,886,71 24,709,106,69 742,776,304,80 27,149,016,31 31,735,988,07 38,081,319,09 27,771,542,52 24,038,374,38 25,061,672,92 34,028,991,74 28,368,511,88 25,651,770,87 26,125,356,11 35,622,617,84 26,697,913,86 26,597,913,86 26,597,913,86 26,597,518,86 26,905,201,58 28,926,724,04 30,0736,739,48 29,615,010,90 30,025,005,41 28,921,841,72 26,933,410,56 30,766,937,54 23,883,164,75 23,883,164,75	144,440,707.06 127,714,106.19 3,786,775,735,55 134,714,889,40 158,955,354,56 195,964,022,44 147,191,351,38 126,510,987,81

KAUN 1600054278 () 6.708,4522 7.83,459.7 7.233,841 3.325,0541 4.3711723 238,420,3376 1 GIWA 139,865,487.9 () 5.551,780.18 6.485,240.0 5.986,204.71 3.324,253.5 3.3779.744.3 199,716,553.95 4 GWAGWADA 107,844,277.21 () 7.027,583.95 8.209,228.67 7.577,467.95 4.111,763.3 4.747,54.81 25,211,418.40 6 IKARA 118,640.073.3 () 4.470,733.22 4.490,219.20 2.754.510.3 3.324,243.8 15,897,722.96 7 JABA 103,220,575 () 4.470,533.2 4.470,533.2 4.426,453.6 2.401,927.6 3.83,161.548 197,072,829.6 7 JABA 103,220,575.6 () 4.503,917.6 7.044,496.27 6.506,629.8 3.33,036.95 3.23,89.498 121,894,472.7 10 KACHA 152,017,448 () 4.503,917.6 7.044,492.7 6.506,629.8 3.33,036.958.4 3.23,038.158.45 3.23,038.158.45 3.23,038.158.45 3.23,039.458.5	1 1 1.98.0 3.98.00 <th></th> <th></th> <th></th> <th></th> <th></th> <th></th> <th></th> <th>r</th> <th></th> <th>1</th> <th></th>								r		1	
			1	BIRNIN GWARI	166,208,743.05	-	6,597,441.73	7,706,782.63	7,113,688.84	3,860,102.75	36,726,567.22	228,213,326.22
			2	CHIKUN	169,005,427.78	-	6,708,452.52	7,836,459.57	7,233,386.19	3,925,054.15	43,711,723.54	238,420,503.76
			3	GIWA	139,865,487.91	-	5,551,780.18	6,485,296.10	5,986,204.71	3,248,295.76	38,779,794.63	199,916,859.30
			4	GWAGWADA	107 694 424 77	_	4 274 791 32	4 993 585 22	4 609 291 99	2 501 141 2	28 197 873 81	152 271 108 37
A Biol (Partial Partial Partinter Partinter Partial Partinter Partial Partial Partinter Parti												
1 3.M. 3.	1 3.98 3.99 3		5			-						251,418,340.31
1 0	Normal Normal<		6	IKARA	118,604,027.33	-	4,707,833.92	5,499,442.69	5,076,220.00	2,754,510.53	33,204,243.06	169,846,277.54
	No. No. <td></td> <td>7</td> <td>JABA</td> <td>103,422,478.55</td> <td>-</td> <td>4,105,221.92</td> <td>4,795,503.21</td> <td>4,426,453.86</td> <td>2,401,927.76</td> <td>30,880,679.67</td> <td>150,032,264.97</td>		7	JABA	103,422,478.55	-	4,105,221.92	4,795,503.21	4,426,453.86	2,401,927.76	30,880,679.67	150,032,264.97
	NAME 1 0		8	JEMA'A	137,803,671.65	-	5,469,939.05	6,389,693.61	5,897,959.54	3,200,411.20	38,316,154.86	197,077,829.96
	Image: bit is selected bit is bit bit is bit bit bit is bit is bit is bit is bit bit is bit is bit		0	КАСНІА	152 011 784 48		6033 911 76	7 048 496 72	6 506 062 89	3 530 386 5	36 238 998 04	211 369 640 43
11 10 0000000 112 0000000 112 0000000 112 0000000 112 0000000 112 0000000 112 0000000 112 0000000 112 0000000 112 0000000 112 0000000 112 00000000 112 00000000 112 00000000 112 00000000 112 00000000 112 00000000 112 00000000 112 00000000 112 00000000 112 00000000 112 00000000 112 00000000 112 00000000 112 00000000 112 00000000 112 00000000 112 00000000 112 00000000 112 000000000 112 000000000000000000000000000000000000	1 1 Non-Norm 10000000 1000000 1000000<											
Norm 1 Social Social Social Social	Net Normal Source Source <td></td> <td>10</td> <td>KADUNA NORTH</td> <td>143,605,668.52</td> <td>-</td> <td>5,700,241.83</td> <td>6,658,721.14</td> <td>6,146,283.42</td> <td>3,335,159.33</td> <td>43,075,454.50</td> <td>208,521,528.72</td>		10	KADUNA NORTH	143,605,668.52	-	5,700,241.83	6,658,721.14	6,146,283.42	3,335,159.33	43,075,454.50	208,521,528.72
19 500 1070909 0.0 500000 5000000 20000000 2000000 20000000 20000000 20000000 20000000 20000000 200000000 200000000 2000000000000 2000000000000000000000000000000000000	1 0.0000 0.0000 0.00000 0.00000 0.00000 0.000000<		11	KADUNA SOUTH	153,321,515.08	-	6,085,899.83	7,109,226.43	6,562,119.00	3,560,804.27	45,769,531.90	222,409,096.51
1 5.0000 0.00000 0.00000 0.0000	1 Mather Base (1) Mather Sample Sample <td>KADUNA</td> <td>12</td> <td>KAGARKO</td> <td>132,496,476.91</td> <td>-</td> <td>5,259,276.80</td> <td>6,143,609.10</td> <td>5,670,813.05</td> <td>3,077,154.70</td> <td>36,038,220.08</td> <td>188,685,550.64</td>	KADUNA	12	KAGARKO	132,496,476.91	-	5,259,276.80	6,143,609.10	5,670,813.05	3,077,154.70	36,038,220.08	188,685,550.64
1 5.0000 0.00000 0.00000 0.0000	1 Mather Base (1) Mather Sample Sample <td></td> <td>13</td> <td>KAURA</td> <td>114,790,667,68</td> <td>-</td> <td>4.556.467.53</td> <td>5.322.624.48</td> <td>4,913,009,25</td> <td>2,665,947,44</td> <td>34,931,319,30</td> <td>167.180.035.68</td>		13	KAURA	114,790,667,68	-	4.556.467.53	5.322.624.48	4,913,009,25	2,665,947,44	34,931,319,30	167.180.035.68
No. No. <td>No. Signed Signed</td> <td></td>	No. Signed											
1 500 6932999 6932999 6932994 6929997 69339947 69339947 693399	1 MON MONO MON		14	KAURU	118,196,709.88	-	4,691,665.98	5,480,556.16	5,058,786.93	2,745,050.8	31,762,571.70	167,935,341.47
12 Left 4 / 200 / 000 15 / 200 / 000 1 / 200 /	17 19 19 199 10		15	KUBAU	136,824,262.43	-	5,431,062.66	6,344,280.27	5,856,041.09	3,177,665.04	38,515,667.03	196,148,978.52
1 9900P 9322459 1 9422459 1 9423495 1 9423495 1 9423495 1 9423495 1 9423495 1 9423495 1 9423495 1 9423495 1 9423495 1 9423495 1 9423495 1 9423495 1 9423495 1 9423495 1 942345 1 9423455 1 9423495 1 9423495 1 9423495 1 9423495 1 9423495 1 9423495 1 9423495 1 9423495 1 9423495 1 9423495 1 9423495 1 9423495 1 9423495 1 9443495 1 9443495 1 9443495 1 9443495 1 9443495 1 9443495 1 9443495 1 9443495 1 9443495 1 9443495 1 9443495 1 9443495 1 9443495 1 9443495 1 94	10 990090 99224690 1 99242400 40752560 40755560 40755560 </td <td></td> <td>16</td> <td>KUDAN</td> <td>106,125,488.90</td> <td>-</td> <td>4,212,514.43</td> <td>4,920,836.65</td> <td>4,542,141.96</td> <td>2,464,703.63</td> <td>29,893,064.27</td> <td>152,158,749.84</td>		16	KUDAN	106,125,488.90	-	4,212,514.43	4,920,836.65	4,542,141.96	2,464,703.63	29,893,064.27	152,158,749.84
1 9890000 10000000 0 9000000 0 0000000 000000000000000000000000000000000000	No. No. <td></td> <td>17</td> <td>LERE</td> <td>147,665,450.40</td> <td>-</td> <td>5,861,389.64</td> <td>6,846,965.49</td> <td>6,320,040.98</td> <td>3,429,445.42</td> <td>41,476,162.50</td> <td>211,599,454.42</td>		17	LERE	147,665,450.40	-	5,861,389.64	6,846,965.49	6,320,040.98	3,429,445.42	41,476,162.50	211,599,454.42
1 9890000 10000000 0 9000000 0 0000000 000000000000000000000000000000000000	1 9400000 10300000 0 9202000 0400000 92020000 9202000 92020000		18	ΜΔΚΔΡΕΙ	99 321 866 79		394245343	4 605 365 66	4 250 948 79	2 306 693 4	30 331 086 92	144 758 414 99
No No<	No. No. <td></td>											
1 500 10000737 1 555000 6.044,1740 575,0760 6.043,031 30,070,2740 6.053,031 30,070,2740 6.053,031 30,070,2740 6.053,031 30,070,2740 6.053,031 30,070,2740 6.053,031,031 6.053,031 6.053,031<	11 530 40037202 (.) 5489490 64941780 5494940 500370740 5003701 5003701 5003701 5003701 60037010 6003701 600370		19	SABON GARI	131,055,076.55	-	5,202,062.27	6,076,774.11	5,609,121.51	3,043,679.03	38,806,556.99	189,793,270.44
12 20x00000 154455330 - 42715000 7208000 6474520 5401501 4304350 72111000 00 20x0xxxx 159977355 - 6308003 72308000 6474520 72497010 8601500 64715200 00 11017220 2008000 11017220 2008000 64715200 2008000 64715200 2008000 64715200 2008000 64715200 2008000 64715200 201807200<	12 2		20	SANGA	109,880,123.27	-	4,361,549.80	5,094,931.89	4,702,839.29	2,551,902.86	30,516,374.06	157,107,721.16
ja 28 288 19889796 (················· 19989796 (······················ 19989797 299899777 299899777 29989797 <td>Image Image <th< td=""><td></td><td>21</td><td>SOBA</td><td>140,057,073.22</td><td>-</td><td>5,559,384.92</td><td>6,494,179.54</td><td>5,994,404.51</td><td>3,252,745.22</td><td>39,192,260.44</td><td>200,550,047.84</td></th<></td>	Image Image <th< td=""><td></td><td>21</td><td>SOBA</td><td>140,057,073.22</td><td>-</td><td>5,559,384.92</td><td>6,494,179.54</td><td>5,994,404.51</td><td>3,252,745.22</td><td>39,192,260.44</td><td>200,550,047.84</td></th<>		21	SOBA	140,057,073.22	-	5,559,384.92	6,494,179.54	5,994,404.51	3,252,745.22	39,192,260.44	200,550,047.84
ja 28 288 19889796 (················· 19989796 (······················ 19989797 299899777 299899777 29989797 <td>Image Image <th< td=""><td></td><td>22</td><td>ZANGON KATAF</td><td>156.695.628.63</td><td></td><td>6.219.830.92</td><td>7.265 677 65</td><td>6.706 530 14</td><td>3,639 166 1</td><td>40.584.626.37</td><td>221.111 459 84</td></th<></td>	Image Image <th< td=""><td></td><td>22</td><td>ZANGON KATAF</td><td>156.695.628.63</td><td></td><td>6.219.830.92</td><td>7.265 677 65</td><td>6.706 530 14</td><td>3,639 166 1</td><td>40.584.626.37</td><td>221.111 459 84</td></th<>		22	ZANGON KATAF	156.695.628.63		6.219.830.92	7.265 677 65	6.706 530 14	3,639 166 1	40.584.626.37	221.111 459 84
NAME 121140012 121417121 449472100 111807200 720749121 60314071 60314711 6031471 6031471	NAME 1											
1 Allici Signification Allicitation Alg. Signification Alg. Signif	1 AMC 202/52748 (····································		1 1	ZARIA		-		, ,,,,,,,,				
1 2 4.450.0 4.552.00 4.452.00 </td <td>1 0.4000 0.014020 0.410400 0.40000 0.20000 0.2000</td> <td>KADUNA TOTA</td> <td>AL .</td> <td></td> <td>3,121,696,601.32</td> <td>-</td> <td>123,911,721.13</td> <td>144,747,121.60</td> <td>133,607,762.59</td> <td>72,499,613.63</td> <td>860,516,087.19</td> <td>4,456,978,907.45</td>	1 0.4000 0.014020 0.410400 0.40000 0.20000 0.2000	KADUNA TOTA	AL .		3,121,696,601.32	-	123,911,721.13	144,747,121.60	133,607,762.59	72,499,613.63	860,516,087.19	4,456,978,907.45
No. No. Statu Statu <thstatu< th=""> Statu Stat</thstatu<>	N N		1	AJINGI	102,675,074.88	-	4,075,554.70	4,760,847.53	4,394,465.18	2,384,569.74	30,612,481.50	148,902,993.53
No. No. Statu Statu <thstatu< th=""> Statu Stat</thstatu<>	N N		2	ALBASU	105,166,260.19		4,174,439.09	4,876,359.04	4,501,087.24	2,442,426.09	31,577,855.22	152,738,426.86
Name Name <th< td=""><td>1 0</td><td></td><td></td><td></td><td></td><td>-</td><td></td><td></td><td></td><td></td><td></td><td></td></th<>	1 0					-						
No. No. <td>N O</td> <td></td>	N O											
Image: state Image: state<	1 0		4	BEBEJI	104,028,380.40	-	4,129,272.41	4,823,597.73	4,452,386.29	2,415,999.49	31,499,858.61	151,349,494.93
N NAA 162,142,316.2 () 64,66,022.7 7,73,232.2 64,97,974,97 3,252,027 4,256,026.2 2,251,64.0 2,251,82.0 2,251,82.0 2,251,82.0 2,251,82.0 2,251,82.0 2,251,82.0 2,251,82.0 2,251,82.0 2,251,82.0 2,251,82.0 2,251,82.0 2,251,82.0 2,251,82.0 2,251,82.0 2,251,82.0 2,221,92.0 2,721,22.0 2,721,72.0 2,721,72.0 2,721,72.0 2,721,72.0 2,721,72.0 2,721,72.0 2,721,72.0 2,721,72.0 2,721,72.0 2,721,72.0 2,721,72.0 2,721,72.0 2,721,72.0	1 DMA 10.314.28.10 () 4.463.00271 7.512.32.1 6.479.09.40 7.556.00.8 5.021.66.00.8		5	BICHI	126,085,821.57	-	5,004,814.10	5,846,359.23	5,396,438.75	2,928,270.93	36,818,575.93	182,080,280.50
Image: stand	Image: biolest Image:		6	BUNKURE	100,453,194.29	-	3,987,360.01	4,657,823.16	4,299,369.30	2,332,967.84	30,416,826.97	146,147,541.56
Image: stand	Image: biolest Image:		7	DALA	140 140 201 00		6 426 022 76	7 510 000 01	6 020 640 60	2745 442 9	45 259 200 77	222 140 241 11
P OMMARINADU Signification Addition Signification <	P DMMRNHQU 11331300 Constraints Field Status Status <tttatus< th=""> <ttt>Status <tttatus<< td=""><td></td><td></td><td></td><td></td><td></td><td></td><td></td><td></td><td></td><td></td><td></td></tttatus<<></ttt></tttatus<>											
10 0	10 0.0000011060 0.19.52.074 0.11.200007 0.20.772.024 0.000002 0.20.772.024 0.000002 0.20.772.024 0.000002 0.20.772.024 0.000002 0.20.772.024 0.000002 0.20.772.024 <td></td> <td>8</td> <td>DANBATTA</td> <td>110,470,164.42</td> <td>-</td> <td>4,384,970.72</td> <td>5,122,290.97</td> <td>4,728,092.89</td> <td>2,565,606.23</td> <td>32,651,664.70</td> <td>159,922,789.94</td>		8	DANBATTA	110,470,164.42	-	4,384,970.72	5,122,290.97	4,728,092.89	2,565,606.23	32,651,664.70	159,922,789.94
Int DOGUNA IndexAca3 Conception Additional state Additional state <td>11 000000 10080,00</td> <td></td> <td>9</td> <td>DAWAKIN KUDU</td> <td>118,751,138.60</td> <td>-</td> <td>4,713,673.32</td> <td>5,506,263.96</td> <td>5,082,516.32</td> <td>2,757,927.10</td> <td>33,701,725.61</td> <td>170,513,244.92</td>	11 000000 10080,00		9	DAWAKIN KUDU	118,751,138.60	-	4,713,673.32	5,506,263.96	5,082,516.32	2,757,927.10	33,701,725.61	170,513,244.92
11 6AGG 100,564941 () 4.310,1412 5.05,0792 4.447,6812 2.221,2843 2.100,74.0 15.117972/36 14 GABASAWA 11.155,96,40 () 4.400,14120 2.420,726.4 4.455,884.2 2.240,726.2 2.231,287.2 2.135,287.2 1.553,587.5 15 GARIN MALLMA 1000,725.27 () 3.99,163.44 4.462,801.8 4.453,884.2 2.230,276.2 3.730,756.4 3.730,756.7 3.730,756.7 3.730,756.7 3.730,756.7 3.730,756.7 3.730,756.7 3.730,756.7 3.730,756.7 <td>10 FAGCE 108.84/94.10 () 4.4.10.141.10 5.58.04.79.20 4.4.47.48.11 2.52.01.24.20 2.52.01.25.40 1.55.05.85.40 13 CARASYMA 11.85.556.80 () 4.4.01.041.17 4.447.400.10 4.23.02.02.20 2.52.07.25.40 1.55.867.85.1 14 GARMO 100.052.12.57 () 3.79.04.164 4.43.04.00.00 2.33.81.21.00</td> <td></td> <td>10</td> <td>DAWAKIN TOFA</td> <td>119,582,837.94</td> <td>-</td> <td>4,746,686.55</td> <td>5,544,828.28</td> <td>5,118,112.83</td> <td>2,777,242.84</td> <td>35,057,082.34</td> <td>172,826,790.77</td>	10 FAGCE 108.84/94.10 () 4.4.10.141.10 5.58.04.79.20 4.4.47.48.11 2.52.01.24.20 2.52.01.25.40 1.55.05.85.40 13 CARASYMA 11.85.556.80 () 4.4.01.041.17 4.447.400.10 4.23.02.02.20 2.52.07.25.40 1.55.867.85.1 14 GARMO 100.052.12.57 () 3.79.04.164 4.43.04.00.00 2.33.81.21.00		10	DAWAKIN TOFA	119,582,837.94	-	4,746,686.55	5,544,828.28	5,118,112.83	2,777,242.84	35,057,082.34	172,826,790.77
11 6AGG 100,564941 () 4.310,1412 5.05,0792 4.447,6812 2.221,2843 2.100,74.0 15.117972/36 14 GABASAWA 11.155,96,40 () 4.400,14120 2.420,726.4 4.455,884.2 2.240,726.2 2.231,287.2 2.135,287.2 1.553,587.5 15 GARIN MALLMA 1000,725.27 () 3.99,163.44 4.462,801.8 4.453,884.2 2.230,276.2 3.730,756.4 3.730,756.7 3.730,756.7 3.730,756.7 3.730,756.7 3.730,756.7 3.730,756.7 3.730,756.7 3.730,756.7 <td>10 FAGCE 108.84/94.10 () 4.4.10.141.10 5.58.04.79.20 4.4.47.48.11 2.52.01.24.20 2.52.01.25.40 1.55.05.85.40 13 CARASYMA 11.85.556.80 () 4.4.01.041.17 4.447.400.10 4.23.02.02.20 2.52.07.25.40 1.55.867.85.1 14 GARMO 100.052.12.57 () 3.79.04.164 4.43.04.00.00 2.33.81.21.00</td> <td></td> <td>11</td> <td>DOGUWA</td> <td>110 836 763 74</td> <td></td> <td>4 399 522 41</td> <td>5 139 289 49</td> <td>4 743 783 24</td> <td>2 574 120 25</td> <td>29 228 795 25</td> <td>156 922 274 42</td>	10 FAGCE 108.84/94.10 () 4.4.10.141.10 5.58.04.79.20 4.4.47.48.11 2.52.01.24.20 2.52.01.25.40 1.55.05.85.40 13 CARASYMA 11.85.556.80 () 4.4.01.041.17 4.447.400.10 4.23.02.02.20 2.52.07.25.40 1.55.867.85.1 14 GARMO 100.052.12.57 () 3.79.04.164 4.43.04.00.00 2.33.81.21.00		11	DOGUWA	110 836 763 74		4 399 522 41	5 139 289 49	4 743 783 24	2 574 120 25	29 228 795 25	156 922 274 42
Image: https://production.org/produ	KANO 13 GABAGAWAA 113/65/64.80 (
1 GABNO 1012.02.31.1 () A407.037 A407.000 A4.31.400 Z.350.370 291.09.4.0 M46.05.05.01 15 GABNI MALLAN 1000.75.128.7 () 3.399.6041 4.448.1133 4.408.8000 2.338.122.1 213.00.14.0 613.735.269 16 GARNI MALLAN 124.297.037.20 () 4.433.894.30 5.598.516.10 4.459.800.7 2.258.77.48 232.02.78.08 108.045.00 17 GCEZNW 124.297.037.72.2 () 4.972.97.954 4.379.804.0 7.337.856.0 2.383.28.70 102.057.9	1 GARKO 101020151 () 40171317 4.492,000 4.331,704 2.230,201 7.91104.04 1463,053,053 15 GARJN NALLAN 1006,751263 () 4.393,1040 4.464,1133 4.008,800 2.238,2121 2.138,1046 1431,24420 16 GARJN NALLAN 124,297,072 () 4.393,1904 5.512,1224 5.375,8597 2.238,2374 3.232,826 7.138,455 1512,457,232 17 GARMA 124,391,074 () 5.322,5277 4.023,5712 4.393,574 3.449,9305 3.138,457 149,592,573 10 MARDO 149,81756 () 5.232,729 4.452,5742 2.238,3247 3.248,9450 149,592,973 12 KARDO MUCRUM 144,81576 () 5.232,729 4.452,874 4.193,9214 2.449,941,923 3.244,942,944 141,923,933 3.152,912,93 3.152,912,94 3.152,912,94 3.152,912,94 3.152,912,94 3.152,912,94 3.152,912,94 3.152,912,94 3.152,912,94 3.152,912,94 3.152,912,94 3.152,		12	FAGGE	108,584,994.17	-	4,310,141.32	5,034,879.22	4,647,408.12	2,521,824.23	32,100,745.89	157,199,992.95
11 6.48UNMAILAM 100.07.178.07 () 3.39.6.16/41 4.468.1138 4.43.084.08 2.23.81.221 2.13.01.161 4.13.01.23.02.028 16 GCAWA 108.00.75.56 () 4.43.18.444 5.05.51.422 6.46.689902 2.23.87.224 3.232.02.88 3.13.01.65.3 1.00.21.05.02 17 GCAWA 1.02.07.07.22 () 5.272.327.37 6.473.01.72 2.43.93.04.04 4.99.93.04.04 4.99.93.04.04 4.99.92.04.01 4.99.01.04.01 4.99.01.04.01 4.99.01.04.01 4.99.01.04.01 4.99.01.04.01 4.99.01.04.01 4.99.01.04.01 4.99.01.04.01 4.99.01.04.01 4.99.01.04.01 4.99.01.04.01 4.99.01.04.01 4.99.01.01.01 4.99.01.01.01 4.99.01.01.01 4.99.01.01.01 4.99.01.01.01 4.99.01.01.01 4.99.01.01.01 4.99.01.01.01 4.99.01.01.01 4.99.01.01.01 4.99.01.01.01 4.99.01.01 4.99.01.01.01 4.99.01.01.01 4.99.01.01.01 4.99.01.01 4.99.01.01 4.99.01.01 4.99.01.01 4.99.01.01 4.99.01.01 4.99.01.01 4.99.01.01 4.99.01.01 4.99.01.01 4.99.	15 GARUN MAILLAM 100,751,18:07 () 1,096,164 4,464,1138 4,468,4138 4,458,4138 4,458,4138 4,456,4138 4,456,4138 4,456,4138 4,456,4138 4,456,4138 4,456,4138 4,456,4138 4,456,4138 4,456,4138 4,255,422 4,225,428 4,225,428 4,225,428 4,225,428 4,235,423 4,248,438 4,164,4138 10 GARUN MAILLAM 10,807,01726 () 4,476,427 4,473,2172 4,473,5493 4,473,2473 4,449,5493 4,473,5473 4,473,5493 4,493,5493	KANO	13	GABASAWA	113,455,966.80	-	4,503,488.30	5,260,736.94	4,855,884.42	2,634,949.77	32,837,735.42	163,548,761.66
16 GAVA 108,864,745.66 (····································	16 CANA 108,06A/856 C A.3189A36 S.045,1642 A.46569P0 Z.256,742 Z.252,268 J.157,852,07 17 GEXAWA 134,9497078 C A.431,99400 S.761,2249 S.377,852.85 Z.986,649.8 Z.138,465.7 Z.460,465.46 18 GOWAEC 142,3197,422 C A.972,657.7 Z.495,642.0 Z.228,82.8 Z.988,34.9 Z.148,045.1 Z.446,046.44 20 GOWAEC 142,818,75.8 C S.723,759 G.668,746.6 A.171,211.0 Z.386,47.0 Z.988,34.9		14	GARKO	101,203,231.51	-	4,017,131.77	4,692,600.96	4,331,470.69	2,350,387.02	29,911,054.56	146,505,876.51
16 GAVA 108,864,745.66 (····································	16 CANA 108,06A/856 C A.3189A36 S.045,1642 A.46569P0 Z.256,742 Z.252,268 J.157,852,07 17 GEXAWA 134,9497078 C A.431,99400 S.761,2249 S.377,852.85 Z.986,649.8 Z.138,465.7 Z.460,465.46 18 GOWAEC 142,3197,422 C A.972,657.7 Z.495,642.0 Z.228,82.8 Z.988,34.9 Z.148,045.1 Z.446,046.44 20 GOWAEC 142,818,75.8 C S.723,759 G.668,746.6 A.171,211.0 Z.386,47.0 Z.988,34.9		15	GARUN MALLAM	100,675,128.57	-	3,996,169.41	4,668,113.83	4,308,868.03	2,338,122.13	27,138,016.16	143,124,418.12
17 GEZNVA 124247307 (····) 49315940 5.7612459 5.3178558 2.8852955 310.84557 802.455297 18 GWALE 149319974 (····) 5.57252437 6.47265712 6.393.0744 3.46931054 4199259733 19 GWARZO 12027037282 (····) 4.076.6942 4.722.17912 4.395.6433 2.288.324 9.308.0970 4149.0257334 10 KANO 99619442 (···) 3.309.1348 4.498.2640 6.171.2170 3.348.070 2.983.424 2.983.424 3.4340.0132 12 KANO 99619428 (···) 3.309.1348 4.449.2640 4.107.344 2.228.679 2.858.611.42 3.997.0308 12 KANO 9964.0428 (···) 3.309.1348 4.449.2640 4.415.0055 2.249.3024 2.858.11.48 1.997.350.07 12 KANO 1224.943.507 1.557.278.44 5.537.349 5.347.549 2.204.943 3.807.470 1.997.257.87 12 KAMOR 9.897.947.9 1.885.537 <td>1 GEZAWA 124,2497.073 (···) 4,91194.00 5,741,2249 5,317,8588 2,288,5247 311,84.57 100,245,5029 18 GWARZO 192,037,922 (···) 5,329,52437 6,427,52712 6,439,53074 3,288,5247 31,08,657 31,08,657 31,08,657 31,08,657 31,08,657 31,08,657 31,08,657 31,08,657 31,08,657 31,08,657 31,08,657 31,08,657 31,08,657 31,08,657 31,08,657 32,08,578 31,08,057 32,08,078 31,08,078 32,08,078 31,08,078 31,08,078 31,08,078 31,08,078 31,08,078 31,08,078 31,08,078 31,08,078 31,08,078 31,08,078 31,08,078 31,08,078 31,08,078 31,08,078 31,08,078 31,08,078 31,08,078 31,08,078 31,03,08,078 31,03,08,078 31,03,08,078 31,03,08,078 31,03,08,078 31,03,08,078 31,03,08,078 31,03,08,078 31,03,08,078 31,03,08,078 31,03,08,078 31,03,08,078 31,03,08,078 31,03,08,078 31,03,08,078 31,03,08,078 31,03,08,078</td> <td></td> <td>16</td> <td></td> <td></td> <td></td> <td></td> <td>5 045 161 42</td> <td>4 656 899 02</td> <td></td> <td></td> <td></td>	1 GEZAWA 124,2497.073 (···) 4,91194.00 5,741,2249 5,317,8588 2,288,5247 311,84.57 100,245,5029 18 GWARZO 192,037,922 (···) 5,329,52437 6,427,52712 6,439,53074 3,288,5247 31,08,657 31,08,657 31,08,657 31,08,657 31,08,657 31,08,657 31,08,657 31,08,657 31,08,657 31,08,657 31,08,657 31,08,657 31,08,657 31,08,657 31,08,657 32,08,578 31,08,057 32,08,078 31,08,078 32,08,078 31,08,078 31,08,078 31,08,078 31,08,078 31,08,078 31,08,078 31,08,078 31,08,078 31,08,078 31,08,078 31,08,078 31,08,078 31,08,078 31,08,078 31,08,078 31,08,078 31,08,078 31,08,078 31,03,08,078 31,03,08,078 31,03,08,078 31,03,08,078 31,03,08,078 31,03,08,078 31,03,08,078 31,03,08,078 31,03,08,078 31,03,08,078 31,03,08,078 31,03,08,078 31,03,08,078 31,03,08,078 31,03,08,078 31,03,08,078 31,03,08,078		16					5 045 161 42	4 656 899 02			
10 CWALE 149381/07-64 - 5.979.574.57 6.672.6557.12 4.379.307.44 3.469.31.05 4.179.578.34 4.199.589.34 4.199.519.34 4.199.1103 2.282.879.67 4.189.0135 4.148.0015 2.286.879.17 4.199.1103 4.199.1	1 0 0 1 0											
NAME NUMBER NO Add06A462 Add06A464 Add06A4642 Add06A4642 Add06A4642 Add06A4642 Add06A4642 Add06A4642 Add06A4642 Add06A4642 Add06A4644444444444444444444444444444444	Image: space		17	GEZAWA	124,249,760.78	-	4,931,934.03	5,761,224.59	5,317,855.85	2,885,629.45	37,118,145.57	180,264,550.29
NABC 989619440 3.780.16678 4.588.6767 4.425.5422 2.298.3442 9.783.442 9.183.01132 21 KAND MUNCINU 144.18575.88 5.723.3753 6.485.704.94 6.112.310 3.348.69700 2.218.5876 28.595.6122 19.19.17.0069 23 KARDY 9595.09927 3.384.1933 4.4405.201 4.107.194.4 2.228.6876 28.59.64122 19.19.17.0069 23 KURU 1249.45407 4.8907.214 5.723.3983 5.44009.75 2.249.2024 2.80.94.012 19.0021.0021 24 KURU 1249.45407 4.89.577.817 5.793.3983 5.444009.75 2.46.97.270 1.97.255.275 7 KURA 9.89.75.787 3.385.8543 4.419.573.68 4.202.226.6813 2.833.113 1.97.92.85437 24 MUADOB 9.89.75.98.79 3.385.8543 4.419.7312 4.480.7152 2.680.747 1.98.92.256.57 24 MADOBI 9.59.79.3842 3.386.942.	NAME 989.04.00 989.04.00 9.0.0 9.0.00.00 9.0.00.		18	GWALE	149,381,967.46	-	5,929,524.57	6,926,557.12	6,393,507.44	3,469,310.54	41,939,589.34	214,040,456.46
1 KANO MUNCIPAL 144.188.5758 5.72.3.379.59 6.668.749.45 6.11.231.70 3.348.6770 42.48.50.41 208.266.138.12 22 KARAVE 95.963.09.927 3.380.9131.48 4.449.266.01 4.107.194.46 2.228.687.96 28.637.64.12 19.197.000.89 23 KIBIN 96.864.642.66 3.844.192.95 4.440.584.14 4.145.000.55 2.249.202.69 28.38.114.48 13.979.332.067 24 KIBU 124.943.340.77 4.999.972.74 5.797.337.85 5.547.549.45 2.901.72.09 3.607.651.12 18.001.100.21 25 KIBU 17.945.574.17 5.897.598.79 3.885.845.23 4.597.238.92 4.189.911.03 2.227.656.13 2.882.181.91 19.392.555.57 28 MADOBI 95.957.984.20 3.885.845.23 4.597.239.21 4.867.518.13 2.228.61.13 2.883.218.191 19.392.555.57 28 MADOBI 95.957.984.20 3.885.845.23 4.197.512.13 4.867.518.13 2.228.61.1	1 KANO MUNICIPM 144,18575.88 Color 5723,3795 6.685,7404 6.171,2317 3.348,0770 6.24,85,081 2.002,641,312 22 KARAYE 959,630927 Color 3.380,1134 4.449,6261 4.415,0055 2.249,6206 8.83,81,448 1.93,93,50,67 24 KIBIYA 958,64,2486 Color 3.344,1935 4.449,6341 4.415,0055 2.249,6206 8.83,81,448 1.93,93,50,67 25 KIBIYA 958,64,2486 Color 3.66,77,214 5.347,848 2.249,6205 8.35,81,488 1.93,93,50,67 26 KUBOKI 72,64,54341 Color 5.66,7441 5.91,78,91 Color 3.93,65,67 27 KURA 97,85,7877 Color 3.386,864 4.449,453 4.109,0156 2.222,661,01 2.832,103 1.93,99,701,13 28 MADORI 113,277,956 Color 3.45,99,286 4.449,453 4.409,597 2.266,102,8 3.002,803 2.93,99,703 20 MANORI 114,17,485,1 Color 3.45,497,29 <td></td> <td>19</td> <td>GWARZO</td> <td>102,703,792.82</td> <td>-</td> <td>4,076,694.62</td> <td>4,762,179.12</td> <td>4,395,694.30</td> <td>2,385,236.70</td> <td>31,206,195.98</td> <td>149,529,793.54</td>		19	GWARZO	102,703,792.82	-	4,076,694.62	4,762,179.12	4,395,694.30	2,385,236.70	31,206,195.98	149,529,793.54
1 KANO MUNCIPAL 144,188,5788 5,72,379;9 6,685,749,4 6,17,1231,70 3,348,6770 42,148,504.1 208,263,131,2 22 KARAVE 95,63,099,27 3,380,131,48 4,449,2620.1 4,107,194,44 2,228,687.9 28,637,641.20 19,197,400,89 23 KIBIN 96,644,424.60 3,844,192.95 4,405,543.14 4,145,000,55 2,249,202.97 28,381,14.48 19,197,400,89 24 KIBU 124,943,340.77 4,959,972,74 5,753,378.5 5,547,549.45 2,940,370.70 13,850,755.87 25 KUBGTSO 127,644,541.17 3,886,845.3 4,597,238.97 4,867,974.95 2,860,794.70 13,952,555.75 28 MAD081 95,575,987.97 3,886,845.3 4,452,768 4,103,701.84 2,228,61.91 2,882,718.19 19,952,555.57 28 MAD081 95,959,384.22 3,886,845.33 4,452,768 4,103,703.85 2,426,42.84 3,832,1501.61 12,928,556,27 28 MA	1 KANO MUNICIPM 144,18575.88 Color 5723,3795 6.685,7404 6.171,2317 3.348,0770 6.24,85,081 2.002,641,312 22 KARAYE 959,630927 Color 3.380,1134 4.449,6261 4.415,0055 2.249,6206 8.83,81,448 1.93,93,50,67 24 KIBIYA 958,64,2486 Color 3.344,1935 4.449,6341 4.415,0055 2.249,6206 8.83,81,448 1.93,93,50,67 25 KIBIYA 958,64,2486 Color 3.66,77,214 5.347,848 2.249,6205 8.35,81,488 1.93,93,50,67 26 KUBOKI 72,64,54341 Color 5.66,7441 5.91,78,91 Color 3.93,65,67 27 KURA 97,85,7877 Color 3.386,864 4.449,453 4.109,0156 2.222,661,01 2.832,103 1.93,99,701,13 28 MADORI 113,277,956 Color 3.45,99,286 4.449,453 4.409,597 2.266,102,8 3.002,803 2.93,99,703 20 MANORI 114,17,485,1 Color 3.45,497,29 <td></td> <td>20</td> <td>KABO</td> <td>98,961,944,62</td> <td>-</td> <td>3.928.166.78</td> <td>4.588.676.76</td> <td>4.235.544.22</td> <td>2.298.334.42</td> <td>29.388.344.72</td> <td>143.401.011.52</td>		20	KABO	98,961,944,62	-	3.928.166.78	4.588.676.76	4.235.544.22	2.298.334.42	29.388.344.72	143.401.011.52
22 KARAYE 959509927 380913148 4.44962601 4.101194.6 2228.6976 28.6396.12 19.197.00089 23 KIBIYA 96844246 3.8411939 4.4905814 4.150.005 2.249.202.0 28.338.1148 13.993.320.67 24 KIRU 1249433077 4.95947274 5.793.39385 5.347.549.5 2.091.7420 36.076.1012 18.002.1002.1 25 KUMOTSO 127.646.5411 5.967.681.4 4.199.913.206.7 2.64.970.70 19.959.256.57 26 KUNCH 9.897.578.79 3.805.591.8 4.45592.68 4.107.058.8 2.228.61.0 2.83.10.34 19.959.256.57 27 KURA 9.587.598.79 3.805.591.8 4.449.457.86 4.107.058.8 2.228.61.0 2.83.51.03.4 19.897.256.55 28 MADOB 9.959.93.842 3.805.991 4.449.578.61 4.241.262.88 3.351.0012 14.897.816.0 29 MANDADA 118.177.786.1 4.54997.527<	12 KARAYE 59,50,309/20 Control 3,80,91,314 4,449,20,61 4,11,71,40,109 2,22,8,27,10 2,8,3,8,114 1,9,19,7,00,109 24 KIBIYA 9,64,424,48 Control 3,84,11,93 5,347,549,54 2,249,220 8,38,114,10 1,9,19,7,20,012 24 KIBIYA 12,443,540,77 Control 4,459,742,7 5,73,73,938 5,347,549,54 2,00,72,00 3,00,70,103 1,00,21,200,200,20 1,00,21,200,200,20				144 100 575 00							
23 KIBYA 968464288 3.844193.55 4.490,584.14 4.14500055 2.249,02.04 9.8351.14.81 13.993,32.02.7 24 KIRU 124,943,340.77 4.959,472.74 5.793,393.85 5.347,549.45 2.90,174.20 36,076,101.32 18.002,100.021 25 KUMBOTSO 127,64,574.11 5.067,481.44 5.919,563.91 5.464,009.79 2.964,973.00 37.955.78.14 19.850,785.74.15 7 KUNCH 97,895,741.77 3.885,845.23 4.449,529.86 4.100,321.06 2.227,572.47 2.880,794.77 19.959,255.65.77 26 KUNCH 97,895,741.77 3.885,845.23 4.449,538.8 4.410,321.06 2.225,861.43 12.880,784.70 19.959,255.65.75 28 MAKODA 113,727,756.0 4.454,276.98 4.410,321.06 2.225,861.43 12.880,784.70.43 14.980,940.44 14.950,202.59 14.950,470.43 14.950,202.59 14.950,470.43 14.950,202.65 14.950,202.65 14.950,202.65 14.950,202.650,703 12.661,223.8 3.302,602	1 23 KIBIYA 9,684,64268 () 3,844,1939 4,490,58414 4,145,000,5 2,249,202,9 28,38,114.8 19,933,320,27,7 24 KIBU 124,434,5407 () 4,959,7274 5,793,3938 5,347,549.45 2,201,720 3,067,61.02 10,802,100.21 25 KUMBOTSO 127,445,94.11 () 5,067,481.44 5,919,563.91 5,446,009.9 2,204,530.13 2,860,747.07 13,959,256.57 26 KUNAC 9,895,71.79 () 3,885,852.3 4,445,292.88 4,103,321.68 2,226,518.13 2,882,181.93 13,959,256.57 27 KURA 9,895,71.79 () 3,808,954.91 4,445,428.8 4,103,321.68 2,228,01.9 2,331,303.43 13,959,256.57 28 MADOBI 9,597,934.82 () 3,808,954.91 4,407,358.41 4,222,801.94 2,831,303.43 14,859,500.00 210 MAKODA 113,777,950 () 7,864,122.31 9,818,772.74 4,846,738.41 4,248,269.73 3,302,804.9 14,932,910.33 14,945,950.00											
24 KRU 124,943,540.77 4,999,472.74 5,793,393.85 5,347,549.85 2,901,742.09 3,607,610.12 180,001,000.21 25 KUMBGTSO 127,664,394.11 - 5,067,481.44 5,919,563.15 5,464,00979 2,964,937.00 3,795,578.91 185,037,165.15 7 KUNCH 97,895,741.77 - 3,885,845.23 4,453,92.89 4,410,911.00 2,273,572.47 2,680,794.70 19,929,255.65 27 KUNCH 97,895,741.87 - 3,886,846.23 4,445,29.88 4,103,210.86 2,226,568.13 2,883,183.33 13,890,473.15 28 MADOBI 95,959,384.82 - 3,886,846.23 5,273,341.21 4,867,518.61 2,228,601.66 3,351,501.62 1,495,459.600 30 MINJBIR 114,617,455.61 - 4,549,592.9 5,313,413.21 4,460,238.44 5,660,843.33 2,284,900.48 3,321,501.62 1,443,279,403.44 1,461,228 1,443,279,103.33 3,302,800.41 1,650,202.59 1,432,279,103.33 3,302,800.41 1,650,202.59 1,432,279,103.33 1,243,474.49	14 NRU 124,943407 () 44,9594727 57333938 5.347,5494 2.0917400 36076.103 1800218020 25 KUMBOTSO 127,6459411 () 5.067,4114 5.9933845 5.4640097 2.0943730 372,657.80 13037,657.85 7 KUNCH 97895741.29 () 3.885,8453 4.4587286 4.18991103 2.225,854.13 2.8837,813 139322,855.45 7 KURA 95872598.79 () 3.805,8423 4.444,4308 4.100.316 2.225,854.13 2.8837,813.43 139322,856.45 7 KURA 95872598.79 () 3.805,8423 5.537,341.21 4.487,918.44 2.228,614.04 2.831,303.44 139322,856.45 13803,478.45 7 MAXOB 113,727,795.04 () 4.549,593.24 5.410,63.34 4.005,571.05 2.841,243.34 1.405,552.04 1.3002,802.04 1.405,552.04 3.302,802.04 1.405,552.04 3.302,802.04 1.405,552.04 3.841,564.3 3.302,802.04 1.405,552.04 3.841,564.5 3.302,802.04 1.405,552.04 </td <td></td> <td>22</td> <td>KARAYE</td> <td>95,963,099.27</td> <td>-</td> <td>3,809,131.48</td> <td>4,449,626.01</td> <td>4,107,194.46</td> <td>2,228,687.96</td> <td>28,639,661.72</td> <td>139,197,400.89</td>		22	KARAYE	95,963,099.27	-	3,809,131.48	4,449,626.01	4,107,194.46	2,228,687.96	28,639,661.72	139,197,400.89
10 125 KUMBOTSO 127664594.11 - 5.067.481.4 5.919.563.91 5.464.000.79 2.964.937.00 3.795.57.89 185.037.165.15 27 KURA 97.8957.4179 - 3.885.845.23 4.539.238.96 4.189.911.03 2.273.572.47 2.680.7947.07 139.592.565.57 28 KURA 95.872.987.9 - 3.886.840.23 4.445.427.88 4.103.321.66 2.2248.611.8 2.883.218.19 139.285.656.77 28 MADOBI 95.959.384.82 - 3.388.864.04 4.444.945.88 4.107.035.48 2.2248.610.16 2.883.218.19 139.285.656.77 29 MAKODA 113.727.795.60 - 4.541.278.19 5.273.341.12 4.867.950.01 2.646.125.28 3.300.280.294.01 1465.458.205.295 30 MINBIR 119.110.595.10 - 7.786.162.23 9.188.792.79 8.481.647.99 2.640.223.84 5.608.043.33 2.843.90.038.34 31 RININ GADO 98.293.031.71 - 3.399.731.91 4.554.924.80 4.203.398.73 2.643.255.075 139.665.2	Normal Numberson 127.644.594.11 Ome Soci7.481.44 Soci7.481.44 Soci7.481.49 Soci7.481.49 <th< td=""><td></td><td>23</td><td>KIBIYA</td><td>96,846,424.86</td><td></td><td>3,844,193.95</td><td>4,490,584.14</td><td>4,145,000.55</td><td>2,249,202.69</td><td>28,358,114.48</td><td>139,933,520.67</td></th<>		23	KIBIYA	96,846,424.86		3,844,193.95	4,490,584.14	4,145,000.55	2,249,202.69	28,358,114.48	139,933,520.67
KANO RUNCHI 97,895,741,79 3,885,845,23 4,453,9238,66 4,189,911.03 2,272,572,47 2,6,807,947,07 139,592,256,55 27 KURA 95,872,598,79 3,805,539,18 4,445,429,88 4,103,321.06 2,226,569,13 2,8832,181,93 139,285,656,77 28 MADOBI 95,959,384,82 3,806,984,04 4,449,453,78 4,107,035,48 2,228,601,69 2,835,130,34 138,904,783,15 29 MAKODA 113,727,756,0 4,514,278,19 5,273,341,12 4,867,518,61 2,641,262,48 33,502,830,24 165,052,025,96 30 MINJIBIR 114,617,485,61 4,549,592,29 5,314,594,35 4,905,597,10 2,661,925,38 3,300,280,24 165,052,025,96 31 NASSARAWA 199,1059,510 7,866,126,23 9,188,792,79 8,481,473,91 4,602,398,44 56,080,843,33 2,284,290,05,397,16 2,884,269,286 143,237,910,33 33 RIMIN GADO 99,259,275,44 3,899,2731,9 4,554,240,34 5,	KMO C KUNCHI 97,895,74179 C 3,885,845.23 4,539,238.96 4,189,911.03 2,273,572.47 2,6,807,947.07 139,592,256,55 27 KURA 95,875,987.99 C 3,885,845.23 4,453,292.89 4,103,210.6 2,226,586.13 2,883,216.19 139,285,565.77 28 MADOBI 95,959,384.82 C 3,886,984.04 4,444,945.378 4,4107,035.44 2,228,601.09 2,883,130.34 138,904,763.15 29 MAKODA 113,727,795.60 C 4,514,278.19 5,273,341.12 4,867,518.61 2,441,262.44 33,3002.800.24 1454,545.900.24 30 MINIBIR 114,617,485.61 C 4,549,793.29 5,314,594.35 4,406,792.877.10 2,641,922.34 33,002.800.24 1264,302.052.97 31 NASSARAWA 198,170,575.10 C 7,864,522.37 9,189.792.79 8,814.473.97 4,402,459.24 2,205,297.67 2,882,692.86 143,237,710.33 33 RIMIN GADO 99,259,275.44 C 3,999,68.94 4,602,463.42 4,248,269.99		24	KIRU	124,943,540.77	-	4,959,472.74	5,793,393.85	5,347,549.45	2,901,742.09	36,076,101.32	180,021,800.21
KANO Relation Relation <th< td=""><td>KMO C KUNCHI 97,895,74179 C 3,885,845.23 4,539,238.96 4,189,911.03 2,273,572.47 2,6,807,947.07 139,592,256,55 27 KURA 95,875,987.99 C 3,885,845.23 4,453,292.89 4,103,210.6 2,226,586.13 2,883,216.19 139,285,565.77 28 MADOBI 95,959,384.82 C 3,886,984.04 4,444,945.378 4,4107,035.44 2,228,601.09 2,883,130.34 138,904,763.15 29 MAKODA 113,727,795.60 C 4,514,278.19 5,273,341.12 4,867,518.61 2,441,262.44 33,3002.800.24 1454,545.900.24 30 MINIBIR 114,617,485.61 C 4,549,793.29 5,314,594.35 4,406,792.877.10 2,641,922.34 33,002.800.24 1264,302.052.97 31 NASSARAWA 198,170,575.10 C 7,864,522.37 9,189.792.79 8,814.473.97 4,402,459.24 2,205,297.67 2,882,692.86 143,237,710.33 33 RIMIN GADO 99,259,275.44 C 3,999,68.94 4,602,463.42 4,248,269.99</td><td></td><td>25</td><td>KUMBOTSO</td><td>127.664.594.11</td><td></td><td>5.067.481.44</td><td>5.919.563.91</td><td>5,464.009.79</td><td>2,964.937.00</td><td>37.956.578.91</td><td>185.037.165.15</td></th<>	KMO C KUNCHI 97,895,74179 C 3,885,845.23 4,539,238.96 4,189,911.03 2,273,572.47 2,6,807,947.07 139,592,256,55 27 KURA 95,875,987.99 C 3,885,845.23 4,453,292.89 4,103,210.6 2,226,586.13 2,883,216.19 139,285,565.77 28 MADOBI 95,959,384.82 C 3,886,984.04 4,444,945.378 4,4107,035.44 2,228,601.09 2,883,130.34 138,904,763.15 29 MAKODA 113,727,795.60 C 4,514,278.19 5,273,341.12 4,867,518.61 2,441,262.44 33,3002.800.24 1454,545.900.24 30 MINIBIR 114,617,485.61 C 4,549,793.29 5,314,594.35 4,406,792.877.10 2,641,922.34 33,002.800.24 1264,302.052.97 31 NASSARAWA 198,170,575.10 C 7,864,522.37 9,189.792.79 8,814.473.97 4,402,459.24 2,205,297.67 2,882,692.86 143,237,710.33 33 RIMIN GADO 99,259,275.44 C 3,999,68.94 4,602,463.42 4,248,269.99		25	KUMBOTSO	127.664.594.11		5.067.481.44	5.919.563.91	5,464.009.79	2,964.937.00	37.956.578.91	185.037.165.15
127 KURA 95872598.79 3.80553918 4.4454296 4.103.32106 2.226,8613 2.8832.1819 139285,657 28 MADOBI 95,959,8482 3.808,9840 4.449,45378 4.107,035.8 2.228,601.69 28.351,303.4 138,904,763.15 29 MAKODA 113,727,75.00 4.543,278.19 5.273,341.2 4.867,518.61 2.241,222.8 3.300,280.24 14545,696.00 30 MINJIBIR 114,617,485.61 4.549,593.29 5.314,594.35 4.005,597.10 2.661,925.38 3.300,280.24 165,502.598.69 31 NASSARAWA 198,170,595.10 7.866,126.23 9.188,792.79 8.481,647.39 4.002,984.4 5.660,843.3 2.843,90,03.48 32 RANO 99,259,275.44 3.399,973.19 4.462,463.42 4.248,269.90 2.205,279.71 2.881,269.16 143,237,910.33 33 RIMIN GADO 98,234.01.17 3.899,721.19 4.452,251.20 2.205,279.11 2.851,441.25 149,351,575.78	12 KURA 95872987 Constraints Addedse A	L						, ,				
127 KURA 95872598.79 3.8055391.8 4.4454296 4.103.321.06 3.226.581.3 2.8832.181.93 13.9285.657.7 28 MADOBI 95,959.384.22 3.808,984.04 4.449,453.78 4.107.035.8 2.228.601.69 2.8351.303.41 13.809.047.315 29 MAKODA 113.727.795.00 4.543.278.19 5.273.341.12 4.867.518.61 2.641.252.84 3.33.002.802.04 14.545.69.800 30 MINJIBIR 114.617.485.61 4.549.593.29 5.314.594.35 4.905.597.10 2.661.925.38 3.3002.802.04 165.5502.598.66 31 NASSARAWA 198.170.595.10 7.866.126.23 9.188.792.79 8.481.647.39 4.602.988.4 5.660.804.33 2.843.900.34 32 RANO 99.259.275.44 3.399.923.17 4.4607.528.77 5.452.300.44 5.032.760.97 2.281.420.91 2.431.251.97 13.940.555.78 33 RIMIN GADO 97.021.948.09 3.851.611.12 4.498.722.81 4.152.512.90 2.253.277.11	12 KURA 95872987 Constraints Addedse A		26	KUNCHI	97,895,741.79	-	3,885,845.23	4,539,238.96	4,189,911.03	2,273,572.47	26,807,947.07	139,592,256.55
28 MADOBI 95,95,98.482 - 3808,98.404 4.449,453.78 4.107,035.48 2.228,601.69 28,351,33.34 138,904,753.15 29 MAKODA 113,727,795.60 - 4.514,273.19 5.273,341.12 4.867,518.61 2.641,222.84 33,521,501.62 146,545,698.00 30 MINJIBIR 114,617,485.61 - 4.5549,592.29 5.314,594.35 4.905,597.10 2.661,223 33,002,803.41 165,052,025.98 31 NASSARAWA 198,170,595.10 - 7.866,126.23 9,188,792.79 8.481,647.39 4.602,397.64 5.608,084.33 2.284,390.403.48 32 RANO 99,259,275.44 - 3.399,973.19 4.554,924.80 4.204,389.73 2.281,429.05 2.643,255.075 139,606,598.68 33 RIMIN GADO 99,259,275.44 - 3.899,273.19 4.554,924.80 4.204,389.73 2.281,429.05 2.643,255.075 139,606,598.68 34 ROCO 117,588,622.28 - 4.667,528.77 5.545,240.23 5.003,260.97 2.730,928.35 3.343,554.05 <t< td=""><td>128 MADDBI 959593842 () 330089404 4449453 41070354 22280109 22831030 1380947315 29 MAKODA 1137277950 () 4412281 25733412 488751861 2.248.0192 33028304 164545.0002 30 MINJIBIR 114.6174851 () 4545932 5.3145943 44095371 2.6619253 33028304 165020278 31 NASSAWA 198170591 () 7.78661263 9.1887971 8.481479 4.402394 5.6080433 28882678 1432371033 32 RANO 99259754 () 3.3999684 4.46024634 4.242899 2.2052391 2.88826928 1432371033 33 RIMINGADO 98292011 () 3.3999684 4.4602454 4.242899 2.2051795 2.88826928 1432371033 34 RROO 912959754 () 3.3899721 4.5525404 4.2043973 2.214245 1432371033 34 SIMAIA 11239203 () 3.46475287 5.56</td><td> </td><td></td><td></td><td></td><td></td><td></td><td></td><td></td><td></td><td></td><td></td></t<>	128 MADDBI 959593842 () 330089404 4449453 41070354 22280109 22831030 1380947315 29 MAKODA 1137277950 () 4412281 25733412 488751861 2.248.0192 33028304 164545.0002 30 MINJIBIR 114.6174851 () 4545932 5.3145943 44095371 2.6619253 33028304 165020278 31 NASSAWA 198170591 () 7.78661263 9.1887971 8.481479 4.402394 5.6080433 28882678 1432371033 32 RANO 99259754 () 3.3999684 4.46024634 4.242899 2.2052391 2.88826928 1432371033 33 RIMINGADO 98292011 () 3.3999684 4.4602454 4.242899 2.2051795 2.88826928 1432371033 34 RROO 912959754 () 3.3899721 4.5525404 4.2043973 2.214245 1432371033 34 SIMAIA 11239203 () 3.46475287 5.56											
29 MAKODA 113,727,756.0 . 4.514278.19 5.273,341.12 4.4867,518.61 2.641,262.84 33,521,501.62 1.46454,568.00 30 MINJIBIR 114,617,485.61 . 4.569,592.29 5.314,594.35 4.905,597.10 2.661,925.38 33,002,830.24 1.650,502.05.98 31 NASSARAWA 198,170,595.10 . 7.866,126.23 9.188,792.79 8.481,647.39 4.602,398.44 56.080,843.33 28439,040.34 32 RANO 992,592,75.44 . 3.939,968.94 4.602,434.24 4.248,269.90 2.205,2397.65 28.882,952.65 139,306,598.88 33 RIMIN GADO 98,234,031.17 . 3.899,273.19 4.554,924.80 4.204,389.73 2.281,429.05 2.643,255.075 139,306,598.88 34 ROGO 117,588,623.28 . 4.667,528.77 5.452,360.34 5.032,760.99 2.273,072.83 33,843,554.05 149,315,757.88 35 SHANONO 97,021,948.09 . 3.851,161.12 4.498,728.11 4.152,512.90 2.253,279.11 285,91,441.25	NAKO MAKODA 113.727.7500 0 4.514.278.19 5.273.31.12 4.867.518.01 2.641.262.84 3.351.51.02 1.464.54.58.00 30 MINJIBIR 114.01.456.01 0 4.549.593.29 5.31.549.35 4.905.570.10 2.661.253.31 3.300.28.024 1.650.50.275.95 1.050.20.275.94 0 7.786.61.263 9.188.7027 8.841.647.39 4.402.398.49 4.402.398.41 5.608.043.31 2.84.390.043.48 30 RANO 9.92.59.754 0 3.399.96.94 4.402.428.05 2.23.02.99 2.88.82.62 1.43.27.97.033 33 RIMIN GADO 9.82.40.01.7 0 3.899.731 4.54.92.48 4.24.26.89 2.28.12.99 1.93.68.55.94 34 ROGO 117.586.232 0 4.466.75.27 5.54.24.08 5.03.27.60 2.23.07.21 2.81.94.05 1.94.66.56.55.75.76 35 SHANONO 9.70.21.94.09 0 4.487.51.41 5.54.92.40 4.45.51.55.76.77 2.85.19.41 3.43.54.56 3.64.65.66.56.56 36 SMANAIL 112.14.92.01 <t< td=""><td> </td><td></td><td></td><td></td><td></td><td></td><td></td><td></td><td></td><td></td><td></td></t<>											
30 MINJIBIR 114.617.485.61 4.549.592.20 5.314.594.35 4.905.597.10 2.661.925.81 33.002.80.02 165.052.025.80 31 NASSARAWA 198.170.595.10 7.866.126.23 9.188.792.70 8.481.647.39 4.402.398.44 56.080.843.53 284.390.403.40 32 RANO 99.259.275.44 3.939.968.94 4.602.463.42 4.248.269.00 2.305.237.67 28.882.692.86 143.237.910.33 33 RIMIN GADO 98.234.031.17 3.899.273.19 4.554.924.80 4.204.389.73 2.281.429.05 26.432.550.75 139.606.598.68 34 ROGO 117.588.623.28 4.667.528.77 5.452.360.34 5.032.760.9 2.273.078.35 33.843.554.05 149.315.757.87 35 SHANONO 97.021.948.09 3.851.161.12 4.4498.728.1 4.152.512.90 2.253.279.11 2.85.91.441.25 140.369.052.04 36 SUMAILA 102.799.011.37 4.428.459.32 5.050.201.7 2.861.93.03 5.456.83.854.41	NAME MINJIBIR 114.617.485.61 4.5459.592.9 5.53.14594.33 4.905.597.10 2.6461925.88 3.30.02.80.04 165.050.025.97.64 31 NASSARAWA 198.170.595.10 7.7866.126.23 9.188.792.74 8.481.447.39 4.4602.398.44 5.608.08.43.33 2.288.269.02 2.308.27.07 2.888.269.02 1.43.23.791.03 3.3 33 RIMIN GADO 9.925.927.54 3.389.972.31 4.4602.488.40 4.204.389.73 2.281.420.55 2.888.269.26 1.43.23.791.03 34 RIMIN GADO 9.82.34.031.17 3.389.972.31 4.467.528.7 5.452.360.3 5.032.760.97 2.281.420.5 3.388.355.65 1.49.30.575.78 34 RIGO 17.588.623.28 3.381.161.2 4.447.92.28 4.152.512.07 2.253.279.1 2.85.91.440.5 1.40.408.65.29 36 SUMAILA 12.279.91.37 4.43.248.1 5.690.956.1 5.255.7417 2.851.963.5 3.54.658.65 37 TAKAI 107.03.721.816 3.364.1051					-						
31 NASSARAWA 198,170,595.0 . 7,866,126.23 9,188,792.79 8,881,647.39 4,602,398.44 56,080,843.53 228,390,03.48 32 RANO 99,259,275.44 . 3,939,968.94 4,602,463.42 4,248,269.90 2,305,239.76 28,882,692.86 143,237,910.33 33 RIMIN GADO 98,234,031.17 . 3,899,273.19 4,554,924.80 4,204,389.73 2,281,429.05 26,432,550.75 139,665,98.68 34 ROGO 117,588,623.28 . 4,667,528.77 5,452,360.34 5,032,760.99 2,730,928.35 33,843,554.05 169,315,755.78 35 SHANONO 97,021,948.09 . 3,851,161.12 4,498,722.81 4,152,512.90 2,253,279.11 2,85,91,441.25 140,369,065.29 36 SUMAILA 122,799,011.37 . 4,478,434.1 5,693,956.11 5,255,764.17 2,851,936.63 35,405,836.85 176,880,853.54 37 TAKAI 107,837,218.16 . 4,280,459.20 5,000,266.27 4,615,403.51 2,504,457.56 32,336,724.79 <	NAS NASSARAWA 198,170.591 $-7.866.12c3$ 9,187.927 8,481.647.99 4,602.396.44 56.080.84.35 284.930.04.84 32 RANO 992.5927.54 $$ 3.3939.68.94 4,602.463.42 4.248.269.90 2.205.239.76 28.882.692.86 143.237.91.33 33 RIMIN GADO 98.234.031.7 $$ 3.8992.73.19 4.554.924.80 4.204.389.3 2.281.4205 2.643.255.75 139.665.898.69 34 ROGO 117.588.623.8 $$ 3.8992.73.19 4.554.924.80 5.032.760.9 2.253.279.11 28.51.94.10 140.309.052.95 35 SHANON 97.021.948.9 $$ 3.851.161.1 4.498.722.81 4.155.212.0 2.253.279.11 28.51.94.10 140.309.052.95 36 SUMAILA 107.873.218.6 $$ 4.480.459.2 5.000.026.27 4.415.51.20 2.264.457.65 3.23.674.74 140.680.859.44 37 TAKAI 112.134.923.0 $$ 3.364.361.95 5.050.206.27 4.415.103.1 2.264.458.3 2.462.683.67 4.462.458.45		29	MAKODA	113,727,795.60	-	4,514,278.19	5,273,341.12	4,867,518.61	2,641,262.84	33,521,501.62	164,545,698.00
32 RANO 99,259,275,44 3,393,968,94 4,602,463,42 4,248,269,90 2,305,239,76 28,882,692,86 143,237,91,33 33 RIMIN GADO 98,234,031,17 3,899,273,19 4,554,924,80 4,204,389,73 2,281,429,05 26,432,550,75 139,606,598,88 34 ROGO 117,588,623,28 4,667,528,77 5,452,360,34 5,032,760,99 2,730,928,35 33,843,554,05 169,315,757,89 35 SHANONO 97,021,940,09 3,851,161,12 4,498,722,81 4,152,512,90 2,253,279,11 28,591,441,25 140,369,065,29 36 SUMAILA 122,799,011,37 4,874,348,41 5,693,956,11 5,255,764,17 2,851,934,63 35,405,836,85 176,880,853,44 37 TAKAI 107,837,218,16 4,4280,459,32 5,000,206,27 4,615,403,51 2,504,457,56 32,336,724,79 156,574,469,00 38 TARAUNI 112,134,923,01 3,3504,105,71 4,093,311,03 3,778,300,55 2,050,22,212 26,607,246,2	12 RANO 99,259,275.44 (1) 3,399,968.94 4,602,463.42 4,248,269.00 2,305,237.67 2,888,269.26 1,13,269,058.86 33 RIMIN GADO 98,234,031.7 (1) 3,899,273.19 4,554,924.80 4,204,389.73 2,281,429.05 2,643,255.07 1,39,60,598.68 34 ROGO 117,586,23.28 (1) 4,667,528.7 5,452,360.34 5,032,760.9 2,233,721.03 2,859,141.25 1,40,369,052.27 35 SHANONO 97,021,940.9 (1) 3,851,161.12 4,498,728.1 4,155,212.90 2,253,271.1 2,859,141.25 1,40,369,052.27 36 SJMAILA 122,799,013.7 (1) 4,874,348.1 5,693,956.1 5,255,764.17 2,851,936.3 3,540,580.85 1,663,693,674.47 37 TAKAI 107,837,218.16 (1) 4,428,0459.20 5,000,202.7 4,615,403.51 2,260,472.65 1,233,472.447.447.445.45 5,993,483 1,250,474.45 1,233,472.447.447.445.45 1,239,412.45 1,233,472.447.447.445.45 1,250,412.45 1,233,472.447.457.457.457.457.457.457.457.457.457	[30	MINJIBIR	114,617,485.61		4,549,593.29	5,314,594.35	4,905,597.10	2,661,925.38	33,002,830.24	165,052,025.98
32 RANO 99,259,275,44 3,393,968,94 4,602,463,42 4,248,269,90 2,305,239,76 28,882,692,86 143,237,91,33 33 RIMIN GADO 98,234,031,17 3,899,273,19 4,554,924,80 4,204,389,73 2,281,429,05 26,432,550,75 139,606,598,88 34 ROGO 117,588,623,28 4,667,528,77 5,452,360,34 5,032,760,99 2,730,928,35 33,843,554,05 169,315,757,89 35 SHANONO 97,021,940,09 3,851,161,12 4,498,722,81 4,152,512,90 2,253,279,11 28,591,441,25 140,369,065,29 36 SUMAILA 122,799,011,37 4,874,348,41 5,693,956,11 5,255,764,17 2,851,934,63 35,405,836,85 176,880,853,44 37 TAKAI 107,837,218,16 4,4280,459,32 5,000,206,27 4,615,403,51 2,504,457,56 32,336,724,79 156,574,469,00 38 TARAUNI 112,134,923,01 3,3504,105,71 4,093,311,03 3,778,300,55 2,050,22,212 26,607,246,2	12 RANO 99,259,275.44 (1) 3,399,968.94 4,602,463.42 4,248,269.00 2,305,237.67 2,888,269.26 1,13,269,058.86 33 RIMIN GADO 98,234,031.7 (1) 3,899,273.19 4,554,924.80 4,204,389.73 2,281,429.05 2,643,255.07 1,39,60,598.68 34 ROGO 117,586,23.28 (1) 4,667,528.7 5,452,360.34 5,032,760.9 2,233,721.03 2,859,141.25 1,40,369,052.27 35 SHANONO 97,021,940.9 (1) 3,851,161.12 4,498,728.1 4,155,212.90 2,253,271.1 2,859,141.25 1,40,369,052.27 36 SJMAILA 122,799,013.7 (1) 4,874,348.1 5,693,956.1 5,255,764.17 2,851,936.3 3,540,580.85 1,663,693,674.47 37 TAKAI 107,837,218.16 (1) 4,428,0459.20 5,000,202.7 4,615,403.51 2,260,472.65 1,233,472.447.447.445.45 5,993,483 1,250,474.45 1,233,472.447.447.445.45 1,239,412.45 1,233,472.447.447.445.45 1,250,412.45 1,233,472.447.457.457.457.457.457.457.457.457.457		31	NASSARAWA	198,170,595.10	-	7,866,126.23	9,188,792.79	8,481,647.39	4,602,398.44	56,080,843.53	284,390,403.48
33 RIMIN GADO 98,234,031.17 3.899,273.19 4,554,924.80 4,204,389.73 2,281,42905 26,432,550.75 139,606,598.68 34 ROGO 117,588,6232.8 4,667,528.77 5,452,360.34 5,032,760.99 2,730,928.35 33,835,540.5 169,315,757.78 35 SHANONO 97,021,948.09 3,851,161.12 4,498,722.81 4,152,512.90 2,253,279.11 28,591,441.25 140,369,065.29 36 SUMAILA 122,799.011.37 4,874,348.41 5,693,956.11 5,255,764.17 2,851,936.66 35,405,88.65 17,680,853.54 37 TAKAI 107,837,218.16 4,280,459.32 5,000,206.27 4,451,403.51 2,504,457.56 32,336,724.79 156,574,469.60 38 TARAUNI 112,134,923.01 3,504,015.71 5,199,482.66 4,799,341.01 2,604,269.29 3,34,59,297.22 162,648,367.44 39 TOFA 88,278,613.03 3,363,400.98 4,513,020.78 4,165,710.55 2,260,440.55 29,620,526.26 <td>AM RIMIN GADO 98,234,031.7 () 3.899,273.9 4.554,924.00 4.204,387.37 2.281,429.05 2.64,32,550.7 139,606,986.8 NAMO RGGO 117,588,623.28 () 3.466,752.87 5.452,360.34 5.503,760.97 2.231,279.05 3.384,355.40 149,606,752.87 3.5 SHANONO 97,021,480 () 3.881,161.12 4.498,722.81 4.152,512.97 2.253,271.1 2.851,944.12 140,606,952.97 3.6 SUMAILA 122,799,013.7 () 4.487,448.41 5.693,956.11 5.255,764.17 2.851,936.3 3.5405,836.85 176,880,853.84 3.6 TAKAI 107,837,218.16 () 4.487,494.41 5.693,956.11 5.255,764.17 2.851,936.3 3.5405,836.85 176,880,853.84 3.7 TAKAI 107,837,218.16 () 4.487,494.41 5.693,956.1 5.255,764.17 2.851,936.3 3.5405,836.3 176,8808,854.44 3.7 TAKAI 107,837,218.16 () 3.834,059.1 4.619,313,020.8 2.250,445.55 2.460,724.25 2.46</td> <td> </td> <td></td>	AM RIMIN GADO 98,234,031.7 () 3.899,273.9 4.554,924.00 4.204,387.37 2.281,429.05 2.64,32,550.7 139,606,986.8 NAMO RGGO 117,588,623.28 () 3.466,752.87 5.452,360.34 5.503,760.97 2.231,279.05 3.384,355.40 149,606,752.87 3.5 SHANONO 97,021,480 () 3.881,161.12 4.498,722.81 4.152,512.97 2.253,271.1 2.851,944.12 140,606,952.97 3.6 SUMAILA 122,799,013.7 () 4.487,448.41 5.693,956.11 5.255,764.17 2.851,936.3 3.5405,836.85 176,880,853.84 3.6 TAKAI 107,837,218.16 () 4.487,494.41 5.693,956.11 5.255,764.17 2.851,936.3 3.5405,836.85 176,880,853.84 3.7 TAKAI 107,837,218.16 () 4.487,494.41 5.693,956.1 5.255,764.17 2.851,936.3 3.5405,836.3 176,8808,854.44 3.7 TAKAI 107,837,218.16 () 3.834,059.1 4.619,313,020.8 2.250,445.55 2.460,724.25 2.46											
34 ROGO 117,588,632,8 4,667,528.77 5,452,360,34 5,032,760,99 2,730,928,35 33,843,554,05 169,315,755.78 35 SHANONO 97,021,948,09 3,851,161,12 4,498,722.81 4,152,512.90 2,253,279.11 28,591,441,25 140,369,065,29 36 SUMAILA 122,799,01.37 4,874,348.41 5,693,956.11 5,255,764.17 2,851,936.63 35,405,836.85 176,880,853.54 37 TAKAI 107,837,218.16 4,280,459.32 5,000,206.27 4,4154,03.51 2,504,457.56 32,336,724.79 156,57,446,60 38 TARAUNI 112,134,923.01 4,451,051.17 5,199,482.66 4,799,344.10 2,604,269.29 33,459,297.22 162,648,367.44 39 TOFA 88,278,613.03 3,363,400,98 4,513,020.78 4,165,710.55 2,260,440.55 29,620,526.26 141,753,405.00 40 TSANYAWA 97,330,305.90 3,863,400.98 4,513,020.78 4,165,710.55 2,260,440.55 29,620,526.26	KANO 34 ROGO 117,588,623.28 (
KANO 35 SHANONO 97,021,948.09 3,851,161.12 4,498,722.81 4,152,512.90 2,253,279.11 28,591,441.25 140,369,065.29 36 SUMAILA 122,799,011.37 4,874,348.41 5,693,956.11 5,255,764.17 2,851,936.63 35,405,836.85 176,880,853.54 37 TAKAI 107,837,218.16 4,4280,459.22 5,000,206.27 4,415,403.51 2,504,457.56 32,336,724.79 156,574,469.60 38 TARAUNI 112,134,923.01 4,451,051.17 5,199,482.66 4,799,344.10 2,604,269.29 33,459,297.22 162,648,367.44 39 TOFA 88,278,613.03 3,363,400.98 4,513,020.78 4,165,710.55 2,260,440.55 29,620,526.26 141,753,405.00 40 TSANYAWA 97,330,305.99 3,863,400.98 4,513,020.78 4,165,710.55 2,260,440.55 29,620,526.26 141,753,405.00 41 TUDUN WADA 120,011,723.78 3,659,575.88 6,506,107.11 6,005,414.16 3,258,719.39 <td>KANO SHANONO 97,021,948.09 (1) 3,8851,61.12 4,498,722.81 4,152,51.20 2,253,279.11 28,591,441.20 140,369,065.99 36 SUMAILA 122,799.11.37 (1) 4,873,484.4 5,693,956.1 5,255,764.71 2,851,936.63 5,36,058,06.69 176,808,853.64 176,</td> <td></td> <td>33</td> <td></td> <td></td> <td>-</td> <td></td> <td></td> <td></td> <td></td> <td></td> <td></td>	KANO SHANONO 97,021,948.09 (1) 3,8851,61.12 4,498,722.81 4,152,51.20 2,253,279.11 28,591,441.20 140,369,065.99 36 SUMAILA 122,799.11.37 (1) 4,873,484.4 5,693,956.1 5,255,764.71 2,851,936.63 5,36,058,06.69 176,808,853.64 176,		33			-						
36 SUMAILA 122,799,011.37 4,874,348.41 5,693,956.11 5,255,764.17 2,851,936.63 35,405,836.85 176,880,853.54 37 TAKAI 107,837,218.16 4,280,459.32 5,000,206.27 4,615,403.51 2,504,457.56 32,336,724.79 156,574,469.60 38 TARAUNI 112,134,923.01 4,451,051.17 5,199,482.66 4,799,344.10 2,604,269.29 33,459,297.22 162,648,367.44 39 TOFA 88,278,613.03 3,364,000.98 4,513,020.78 4,165,710.53 2,260,405.55 29,620,526.26 141,753,405.00 40 TSANYAWA 97,330,35.90 3,863,400.98 4,513,020.78 4,165,710.53 2,260,440.55 29,620,526.26 141,753,405.00 41 TUDUN WADA 120,011,723.78 4,763,710.62 5,564,714.90 5,136,469.03 2,787,203.47 34,084,656.38 172,348,478.17 42 UNGGGO 140,314,309.63 5,569,595.58 6,506,107.11 6,005,414.16 3,258,719.39 42,397,563	36 SUMAILA 122.799.0113 4.874.348.41 5.693.956.11 5.255.764.71 2.851.936.33 354.058.86.86 176.880.853.64 37 TAKAI 107.837.218.61 4.4874.348.41 5.693.956.11 5.255.764.17 2.851.936.63 354.058.86.86 176.880.853.64 38 TAKAI 107.837.218.61 4.4280.459.21 5.000.026.27 4.451.050.15 2.604.269.29 33.459.297.22 162.648.87.44 38 TARAUNI 112.134.923.01 4.451.051.17 5.199.482.6 4.799.344.10 2.604.269.29 33.459.297.22 162.648.87.44 39 TOFA 88.278.613.03 3.504.105.11 4.093.311.03 3.778.300.55 2.050.202.07 2.6007.246.25 127.71.796.73 40 TSANYAWA 97.330.305.90 3.863.400.98 4.513.020.78 4.165.710.53 2.260.440.55 2.94.205.262.62 141.75.346.760.70 41 TUDUN WADA 120.011.72.78 3.656.957.558 6.506.107.11 6.0055.414.16 3.258.71.99 4.2397.56		34	ROGO	117,588,623.28	-	4,667,528.77	5,452,360.34	5,032,760.99	2,730,928.35	33,843,554.05	169,315,755.78
37 TAKAI 107,837,218.16 . 4,280,459.32 5,000,206.27 4,615,403.51 2,504,457.56 32,336,724.79 156,574,469.60 38 TARAUNI 112,134,923.01 . 4,451,051.17 5,199,482.66 4,799,344.10 2,604,269.29 33,459,297.22 162,648,367.44 39 TOFA 88,278,613.03 . 3,504,105.71 4,093,311.03 3,778,300.55 2,050,220.17 26,007,246.25 127,711,767.73 40 TSANYAWA 97,330,305.90 . 3,863,400.98 4,513,020.78 4,165,710.53 2,260,440.55 29,620,526.26 141,753,405.00 41 TUDUN WADA 120,011,723.78 . 4,763,710.62 5,564,714.90 5,136,469.03 2,787,203.47 34,084,656.38 172,348,478.17 42 UNGOGO 140,314,309.63 . 5,569,595.58 6,506,107.11 6,005,414.16 3,258,719.39 42,397,563.21 204,051,709.07 43 WARAWA 91,569,395.11 . 3,634,729.06 4,245,888.32 3,919,145.12 2,126,64.67 2,787,898.38	37 TAKAI 107,837,218.10 4,280,459,32 5,000,206.27 4,615,403.51 2,504,457.56 32,336,724.79 1156,574,469.60 38 TARAUNI 112,134,923.01 4,451,051.17 5,199,482.66 4,799,344.10 2,604,269.29 33,459,297.22 162,648,367.44 39 TOFA 88,278,613.03 3,504,105.11 4,093,311.03 3,778,300.55 2,050,220.17 2,6007,246.26 127,711,767.73 40 TSANYAWA 97,330,305.90 3,863,400.98 4,513,020.78 4,165,710.53 2,260,40.055 2,96,002,626.26 141,753,405.00 41 TUDUN WADA 12,001,723.78 3,659,595.58 6,506,107.11 6,005,414.16 3,258,719.39 3,408,456.43 17,23,48,478.17 42 UNGOGO 140,314,309.63 5,569,595.58 6,506,107.11 6,005,414.16 3,258,719.39 4,239,758.21 2,248,478.17 43 WARAWA 91,569,395.1 3,634,729.06 4,245,898.22 3,919,145.12 2,126,640.70 2,738,78.48 </td <td>KANO</td> <td>35</td> <td>SHANONO</td> <td>97,021,948.09</td> <td></td> <td>3,851,161.12</td> <td>4,498,722.81</td> <td>4,152,512.90</td> <td>2,253,279.11</td> <td>28,591,441.25</td> <td>140,369,065.29</td>	KANO	35	SHANONO	97,021,948.09		3,851,161.12	4,498,722.81	4,152,512.90	2,253,279.11	28,591,441.25	140,369,065.29
37 TAKAI 107,837,218.16 . 4,280,459.32 5,000,206.27 4,615,403.51 2,504,457.56 32,336,724.79 156,574,469.60 38 TARAUNI 112,134,923.01 . 4,451,051.17 5,199,482.66 4,799,344.10 2,604,269.29 33,459,297.22 162,648,367.44 39 TOFA 88,278,613.03 . 3,504,105.71 4,093,311.03 3,778,300.55 2,050,220.17 26,007,246.25 127,711,767.73 40 TSANYAWA 97,330,305.90 . 3,863,400.98 4,513,020.78 4,165,710.53 2,260,440.55 29,620,526.26 141,753,405.00 41 TUDUN WADA 120,011,723.78 . 4,763,710.62 5,564,714.90 5,136,469.03 2,787,203.47 34,084,656.38 172,348,478.17 42 UNGOGO 140,314,309.63 . 5,569,595.58 6,506,107.11 6,005,414.16 3,258,719.39 42,397,563.21 204,051,709.07 43 WARAWA 91,569,395.11 . 3,634,729.06 4,245,888.32 3,919,145.12 2,126,64.67 2,787,898.38	37 TAKAI 107,837,218.10 4,280,459,32 5,000,206.27 4,615,403.51 2,504,457.56 32,336,724.79 1156,574,469.60 38 TARAUNI 112,134,923.01 4,451,051.17 5,199,482.66 4,799,344.10 2,604,269.29 33,459,297.22 162,648,367.44 39 TOFA 88,278,613.03 3,504,105.11 4,093,311.03 3,778,300.55 2,050,220.17 2,6007,246.26 127,711,767.73 40 TSANYAWA 97,330,305.90 3,863,400.98 4,513,020.78 4,165,710.53 2,260,40.055 2,96,002,626.26 141,753,405.00 41 TUDUN WADA 12,001,723.78 3,659,595.58 6,506,107.11 6,005,414.16 3,258,719.39 3,408,456.43 17,23,48,478.17 42 UNGOGO 140,314,309.63 5,569,595.58 6,506,107.11 6,005,414.16 3,258,719.39 4,239,758.21 2,248,478.17 43 WARAWA 91,569,395.1 3,634,729.06 4,245,898.22 3,919,145.12 2,126,640.70 2,738,78.48 </td <td></td> <td>36</td> <td>SUMAILA</td> <td>122,799,011.37</td> <td>-</td> <td>4,874,348.41</td> <td>5,693,956.11</td> <td>5,255,764.17</td> <td>2,851,936.63</td> <td>35,405,836.85</td> <td>176,880,853.54</td>		36	SUMAILA	122,799,011.37	-	4,874,348.41	5,693,956.11	5,255,764.17	2,851,936.63	35,405,836.85	176,880,853.54
38 TARAUNI 112,134,92301 4,451,051.17 5,199,482.66 4,799,344.10 2,604,269.29 33,459,297.22 162,484,87.44 39 TOFA 88,278,61303 3,504,105.71 4,093,31103 3,778,300.55 2,050,220.17 2,6007,246.25 127,711,796,73 40 TSANYAWA 97,330,305.90 3,863,400.98 4,513,020.78 4,165,710.53 2,260,440.55 29,620,526.26 141,753,405.00 41 TUDUN WADA 120,011,723.78 4,763,710.62 5,564,714.90 5,136,469.03 2,787,203.47 34,084,656.38 172,248,478,17 42 UNGOGO 140,314,309.63 5,569,555.86 6,506,107.11 6,005,414.16 3,258,719.39 42,397,563.21 204,061,709.07 43 WARAWA 91,569,355.11 3,634,729.06 4,245,898.32 3,919,415.12 2,126,646.76 27,878,983.88 133,374,798.19	38 TARAUNI 112.134,92301 4.451.051.7 5.199,482.6 4.799,344.0 2.604,269.9 33,459,297.2 162,448,37.4 39 TOFA 88,278,613.03 3.504,105.7 4.093,311.03 3.778,300.55 2.605,022.01 2.6007,246.25 127,711,767.37 40 TSANYAWA 97,330,359.0 3.863,400.8 4.513,020.8 4.165,710.53 2.260,40.55 2.9420,526.26 141,75,406.07 41 TUDUN WADA 120,017,23.78 3.455,569,575.8 6.506,107.11 6.005,414.65 3.258,713.9 3.4084,656.3 172,348,748.17 42 UNGOGO 140,314,309.63 5.569,595.8 6.506,107.11 6.005,414.65 3.258,713.9 42,397,563.21 2.204,051.709.07 43 WARAWA 91,569,395.11 3.634,729.65 4.245,898.32 3.919,145.12 2.126,646.70 2.787,898.88 133,374,788.19 44 WUDL 10.767,268.18 3.643,729.65 4.245,898.32 3.919,145.12 2.126,646.70 2.787,898.88 <t< td=""><td>ı L</td><td></td><td></td><td></td><td></td><td></td><td></td><td></td><td></td><td></td><td></td></t<>	ı L										
39 TOFA 88,278,613.03 3,504,105.71 4,093,311.03 3,778,300.55 2,050,220.17 26,007,246.25 127,711,76,73 40 TSANYAWA 97,330,305.90 3,863,400.98 4,513,020.78 4,165,710.53 2,260,440.55 29,620,526.25 141,753,405.00 41 TUDUN WADA 120011,723.78 4,763,710.62 5,564,714.90 5,136,469.03 2,787,203.47 34,084,656.38 172,348,478.17 42 UNGOGO 140,314,309.63 5,569,555.58 6,506,107.11 6,005,414.16 3,258,719.39 42,397,563.21 204061,709.07 43 WARAWA 91,569,355.11 3,634,729.06 4,245,898.32 3,919,145.12 2,126,646.70 27,878,983.88 13,374,798.19	39 TOFA 8827861303					-						
40 TSANYAWA 97,330,305.90	40 TSANYAWA 97,330,305.90 - 3.863,400.98 4.513,02078 4.165,710.53 2.260,440.55 29,620,526.26 141,753,405.00 41 TUDUN WADA 120,011,723.78 - 4.763,710.62 5.564,714.90 5.136,469.03 2.787,203.47 34,084,656.38 172,348,478.17 42 UNGOGO 140,314,309.63 - 5.564,575.58 6.506,107.11 6.005,414.16 3.258,719.39 42,397,563.21 204,051,709.07 43 WARAWA 91,569,395.11 - 3.633,729.06 4.245,898.32 3.919,145.12 2.126,646.70 27,878,983.88 133,374,788.19 44 WUDIL 107,672,861.86 - 4.273,935.41 4.992,585.39 4.608,369.10 2.500,640.48 31,278,647.23 155,327,039.44	F	38	TARAUNI	112,134,923.01	-	4,451,051.17	5,199,482.66	4,799,344.10	2,604,269.29	33,459,297.22	162,648,367.44
41 TUDUN WADA 120,011,723.78 - 4,763,710.62 5,564,714.90 5,136,469.03 2,787,203.47 34,084,656.38 172,348,478.17 42 UNGGGO 140,314,309.63 - 5,569,595.58 6,506.107.11 6,005,414.16 3,258,719.39 42,397,563.21 2040,517,09.07 43 WARAWA 91,569,395.11 - 3,634,729.06 4,245,898.32 3,919,145.12 2,126,646.70 27,878,983.88 133,374,798.19	41 TUDUN WADA 12001172378 44763710.62 55.64714.90 55.136.46903 2.787.203.47 34.084.656.38 172.348.478.17 42 UNGOGO 140.314.309.63 55.695.955.8 6.600.11 6.005.414.16 3.258.719.39 42.397.563.21 204.051.70.07 43 WARAWA 91.569.395.11 3.634.729.06 4.245.898.32 3.919.145.12 2.126.646.70 27.87.898.38 133.374.798.19 44 WUDIL 107.672.861.86 4.273.935.41 4.992.585.39 4.608.369.10 2.500.640.48 31.278.647.23 155.327.034.46	-		TOFA	88,278,613.03	-	3,504,105.71	4,093,311.03	3,778,300.55	2,050,220.17	26,007,246.25	127,711,796.73
41 TUDUN WADA 120,011,723.78 - 4,763,710.62 5,564,714.90 5,136,469.03 2,787,203.47 34,084,656.38 172,348,478.17 42 UNGGGO 140,314,309.63 - 5,569,595.58 6,506,107.11 6,005,414.16 3,258,719.39 42,397,563.21 2040,517,090.77 43 WARAWA 91,569,395.11 - 3,634,729.06 4,245,898.32 3,919,145.12 2,126,646.70 27,878,983.88 133,374,798.19	41 TUDUN WADA 12001172378 4.763.710.62 5.564.714.90 5.136.4690.3 2.787.203.47 34.084.656.38 172.348.478.17 42 UNGOGO 140.314.309.63 5.569.595.8 6.506.107.11 6.005.414.16 3.258.719.39 42.397.563.21 204.051.709.07 43 WARAWA 91.569.395.11 3.634.729.06 4.245.898.32 3.919.145.12 2.126.646.70 27.87.898.38 133.374.798.19 44 WUDIL 107.672.861.86 4.273.935.41 4.992.585.39 4.608.369.10 2.500.640.48 31.278.647.23 155.327.039.46	-		10111			3,863,400.98	4,513,020.78	4,165,710.53	2,260,440.55	29,620,526.26	141,753,405.00
42 UNGOGO 140,314,309,63 - 5,569,595,58 6,506,107.11 6,005,414.16 3,258,719.39 42,397,563.21 204,051,709,07 43 WARAWA 91,569,395.11 - 3,634,729.06 4,245,898.32 3,919,145.12 2,126,646.70 27,878,983.88 133,374,798.19	42 UUGOGO 140,314,309,63 - 5,569,595,58 6,606,107,11 6,005,414,16 3,258,719,39 42,397,563,21 204,051,709,07 43 WARAWA 91,569,395,11 - 3,634,729,06 4,245,898,32 3,919,145,12 2,126,646,70 27,878,983,88 133,374,788,19 44 WUDIL 107,672,861,86 - 4,273,935,41 4,992,585,39 4,608,369,10 2,500,640,48 31,278,647,23 155,327,039,46	-	39		97,330,305.90	-						
43 WARAWA 91,569,395.11 - 3,634,729.06 4,245,898.32 3,919,145.12 2,126,646.70 27,878,983.88 133,374,798.19	43 WARAWA 91,569,395.11 - 3,634,729.06 4,245,898.32 3,919,145.12 2,126,646.70 27,878,983.88 133,374,798.19 44 WUDIL 107,672,861.86 - 4,273,935.41 4,992,585.39 4,608,369.10 2,500,640.40 31,278,647.23 155,327,039.46	-	39 40	TSANYAWA		-	4.763 710 62	5.564 714 90	5.136.469.03	2.787.203.47	34,084,656,38	172.348 478 17
	44 WUDIL 107,672,861.86 - 4,273,935.41 4,992,585.39 4,608,369.10 2,500,640.48 31,278,647.23 155,327,039.46	-	39 40 41	TSANYAWA TUDUN WADA	120,011,723.78	-						
44 WUDIL 107,672,861,86 - 4,273,935,41 4,992,585,39 4,608,369,10 2,500,640,48 31,278,647,23 155,377,039,46			39 40 41 42	TSANYAWA TUDUN WADA UNGOGO	120,011,723.78 140,314,309.63	-	5,569,595.58	6,506,107.11	6,005,414.16	3,258,719.39	42,397,563.21	204,051,709.07
	KANO TOTAL 4,970,008,536.59 - 197,278,079.99 230,449,823.24 212,715,009.00 115,425,598.49 1,450,722,882.22 7,176,599,929,53	-	39 40 41 42	TSANYAWA TUDUN WADA UNGOGO	120,011,723.78 140,314,309.63	-	5,569,595.58	6,506,107.11	6,005,414.16	3,258,719.39	42,397,563.21	204,051,709.07
AND TOTAL 4,970,008,536,59 - 197,278,079,99 230,449,823,24 212,715,000 M 115,425,508,40 1,450,722,882,92 7,474,500,090,53		-	39 40 41 42 43	TSANYAWA TUDUN WADA UNGOGO WARAWA	120,011,723.78 140,314,309.63 91,569,395.11		5,569,595.58 3,634,729.06	6,506,107.11 4,245,898.32	6,005,414.16 3,919,145.12	3,258,719.39 2,126,646.70	42,397,563.21 27,878,983.88	204,051,709.07 133,374,798.19

	1	BAKORI	109,411,383.93	-	4,342,943.80	5,073,197.34	4,682,777.37	2,541,016.66	27,846,225.95	153,897,545.05
	2	BATAGARAWA	112,742,016.71	-	4,475,148.97	5,227,632.43	4,825,327.55	2,618,368.69	29,968,167.52	159,856,661.88
	3	BATSARI	122,652,663.15	-	4,868,539.30	5,687,170.22	5,249,500.51	2,848,537.77	31,439,072.54	172,745,483.49
	4	BAURE	114,999,069.88	-	4,564,739.79	5,332,287.69	4,921,928.81	2,670,787.46	30,742,708.75	163,231,522.36
	5	BINDAWA	107,549,222.76	-	4,269,027.71	4,986,852.48	4,603,077.38	2,497,769.03	28,026,148.56	151,932,097.92
	6	CHARANCHI	100,599,899.90		3,993,183.30	4,664,625.62	4,305,648.26	2,336,374.99	27,137,505.66	143,037,237.73
	7	DAN-MUSA	100,929,116.33	-	4,006,251.12	4,679,890.76	4,319,738.63	2,344,020.85	25,695,593.20	141,974,610.90
	8	DANDUME	108,064,790.54	-	4,289,492.51	5,010,758.37	4,625,143.54	2,509,742.80	27,627,305.04	152,127,232.80
	9	DANJA	101,359,635.61		4,023,340.03	4,699,853.12	4,338,164.74	2,354,019.42	26,419,623.49	143,194,636.41
	10	DAURA	122,208,658.84		4,850,915.12	5,666,582.59	5,230,497.25	2,838,226.03	32,086,613.11	172,881,492.94
	11	DUTSI	100,860,896.73	-	4,003,543.23	4,676,727.55	4,316,818.85	2,342,436.49	26,077,258.18	142,277,681.04
	12	DUTSINMA	112,023,367.32	-	4,446,623.11	5,194,310.03	4,794,569.55	2,601,678.47	29,069,820.25	158,130,368.74
	13	FASKARI	122,080,074.32		4,845,811.13	5,660,620.37	5,224,993.86	2,835,239.73	30,658,925.69	171,305,665.09
	14	FUNTUA	121,794,625.92	-	4,834,480.62	5,647,384.67	5,212,776.75	2,828,610.35	32,439,225.26	172,757,103.58
	15	INGAWA	106,357,813.83	-	4,221,736.27	4,931,609.11	4,552,085.41	2,470,099.24	29,074,762.85	151,608,106.72
	16	JIBIA	119,820,086.26		4,756,103.81	5,555,829.03	5,128,266.99	2,782,752.80	29,074,461.47	167,117,500.36
	17	KAFUR	123,688,618.73		4,909,660.22	5,735,205.51	5,293,839.13	2,872,597.25	31,071,753.14	173,571,673.97
KATSINA							5,067,659.50			
	18 19	KAITA	118,404,014.35	-	4,699,894.67	5,490,168.47		2,749,865.34	29,957,679.57	166,369,281.90
			129,843,506.89	-	4,104,222.69	4,794,335.96	5,557,266.66		33,654,863.19 27,970,574.47	183,245,744.25
	20	KANKIA	103,397,304.98	-			4,425,376.44	2,401,343.12		147,093,157.66
	21	KATSINA	142,405,415.62	-	5,652,599.34	6,603,067.70	6,094,912.92	3,307,284.12	38,038,103.48	202,101,383.19
	22	KURFI	100,202,571.30	-	3,977,411.86	4,646,202.25	4,288,642.71	2,327,147.26	25,930,065.21	141,372,040.59
	23	KUSADA	94,664,867.39	-	3,757,599.84	4,389,429.47	4,051,630.49	2,198,537.27	24,826,178.21	133,888,242.67
	24	MAIADUA	115,158,392.26	-	4,571,063.88	5,339,675.16	4,928,747.76	2,674,487.63	30,968,923.00	163,641,289.70
	25	MALUMFASHI	114,596,428.86	-	4,548,757.47	5,313,617.99	4,904,695.88	2,661,436.35	29,868,411.43	161,893,347.98
	26	MANI	108,702,948.14	-	4,314,823.35	5,040,348.52	4,652,456.51	2,524,563.64	29,509,530.62	154,744,670.79
	27	MASHI	110,985,957.15	-	4,405,444.45	5,146,207.30	4,750,168.68	2,577,585.22	29,278,554.59	157,143,917.39
	28	MATAZU	93,485,090.03	-	3,710,770.10	4,334,725.45	4,001,136.34	2,171,137.61	25,794,083.50	133,496,943.03
	29	MUSAWA	111,860,824.79	-	4,440,171.19	5,186,773.24	4,787,612.77	2,597,903.52	29,192,963.27	158,066,248.78
	30	RIMI	100,905,196.76	-	4,005,301.67	4,678,781.65	4,318,714.88	2,343,465.34	28,109,811.07	144,361,271.37
	31	SABUWA	104,546,629.32	-	4,149,843.64	4,847,627.94	4,474,567.20	2,428,035.52	27,043,294.93	147,489,998.55
	32	SAFANA	112,176,387.08	-	4,452,697.03	5,201,405.27	4,801,118.75	2,605,232.27	29,920,188.16	159,157,028.56
	33	SANDAMU	108,720,050.33	-	4,315,502.20	5,041,141.52	4,653,188.48	2,524,960.83	27,117,855.82	152,372,699.19
	34	ZANGO	106,554,569.56	-	4,229,546.24	4,940,732.30	4,560,506.50	2,474,668.78	28,170,026.37	150,930,049.75
KATSINA TOTA	AL.		3,783,752,095.57	-	150,191,160.25	175,445,373.02	161,943,557.07	87,875,472.84	989,806,277.58	5,349,013,936.33
	1	ALIERU	85,314,391.14	-	3,386,444.74	3,955,865.71	3,651,432.66	1,981,377.82	23,072,075.13	121,361,587.20
	2	AREWA	139,400,336.73	-	5,533,316.61	6,463,727.92	5,966,296.37	3,237,492.89	30,188,029.46	190,789,199.97
	3	ARGUNGU	117,415,754.18	-	4,660,666.95	5,444,344.73	5,025,362.24	2,726,913.57	30,878,425.97	166,151,467.64
	4	AUGIE	96,946,478.66		3,848,165.46	4,495,223.44	4,149,282.83	2,251,526.38	26,165,056.32	137,855,733.08
	5	BAGUDO	129,113,811.34	-	5,125,006.25	5,986,761.35	5,526,035.89	2,998,594.24	33,430,072.16	182,180,281.22
	6	BIRNIN - KEBBI	157,962,937.75	-	6,270,135.12	7,324,440.35	6,760,770.63	3,668,598.65	35,274,685.79	217,261,568.29
	7	BUNZA	107,615,778.16	-	4,271,669.54	4,989,938.52	4,605,925.94	2,499,314.74	26,416,646.60	150,399,273.50
	8	DANDI KAMBA	114,326,134.81	-	4,538,028.50	5,301,084.97	4,893,127.37	2,655,158.93	27,791,653.16	159,505,187.74
	9	DANKO /WASAGU	142,028,947.04	-	5,637,655.91	6,585,611.57	6,078,800.17	3,298,540.86	35,080,779.24	198,710,334.79
	10	FAKAI	98,895,801.49	-	3,925,541.31	4,585,609.82	4,232,713.31	2,296,798.28	26,401,637.98	140,338,102.20
KEBBI	11	GWANDU	104,459,776.69	-	4,146,396.13	4,843,600.75	4,470,849.93	2,426,018.42	28,198,272.24	148,544,914.16
	12	JEGA	115,241,839.42		4,574,376.21	5,343,544.45	4,932,319.28	2,676,425.64	30,749,918.43	163,518,423.42
	13	KALGO	95,906,382.88	-	3,806,880.20	4,446,996.18	4,104,767.01	2,227,370.75	24,243,229.68	134,735,626.70
	14	KOKO/BESSE	110,058,842.13	-	4,368,643.82	5,103,218.74	4,710,488.41	2,556,053.50	28,414,420.47	155,211,667.07
	15	MAIYAMA	127,327,659.10	-	5,054,107.24	5,903,940.87	5,449,589.06	2,957,111.87	29,685,090.01	176,377,498.15
	16	NGASKI	102,014,129.80	-	4,049,319.33	4,730,200.76	4,366,176.91	2,369,219.67	26,615,857.39	144,144,903.87
	17	SAKABA	100,531,743.67	-	3,990,477.93	4,661,465.35	4,302,731.19	2,334,792.10	24,516,519.16	140,337,729.40
	18	SHANGA	104,326,746.35	-	4,141,115.67	4,837,432.39	4,465,156.27	2,422,928.86	26,759,313.28	146,952,692.81
	19	SURU	126,221,406.37	-	5,010,195.96	5,852,646.04	5,402,241.75	2,931,419.79	28,150,714.80	173,568,624.71
	20	YAURI	96,992,424.58	-	3,849,989.22	4,497,353.87	4,151,249.30	2,252,593.45	25,109,630.89	136,853,241.30
	21	ZURU	115,852,394.70	-	4,598,611.41	5,371,854.73	4,958,450.88	2,690,605.44	29,073,955.88	162,545,873.05
KEBBI TOTAL		L	2,387,953,716.98	-	94,786,743.51	110,724,862.53	102,203,767.39	55,458,855.84	596,215,984.01	3,347,343,930.26
L				1	,	, ,			, ,	

		454/	100 74/ 000 70	(4.00.4.400.04)	404407744	5 707 040 04	5 00 / 007 05	0.070.050.07	00 5 40 0 50 40	4/0.004.040.0/
	1	ADAVI	123,746,988.73	(4,284,409.31)	4,911,977.14	5,737,912.01	5,296,337.35	2,873,952.86	30,542,059.48	168,824,818.26
	2	AJAOKUTA	109,420,263.45	(4,284,409.31)	4,343,296.26	5,073,609.07	4,683,157.41	2,541,222.88	25,727,667.95	147,504,807.71
	3	ANKPA	138,093,675.18	(4,284,409.31)	5,481,450.36	6,403,140.52	5,910,371.61	3,207,146.42	34,469,556.10	189,280,930.89
	4	BASSA	109,341,157.69	(4,284,409.31)	4,340,156.26	5,069,941.08	4,679,771.71	2,539,385.69	26,792,858.03	148,478,861.16
	5	DEKINA	149,503,324.84	(4,284,409.31)	5,934,341.69	6,932,184.23	6,398,701.50	3,472,129.00	34,045,155.73	202,001,427.68
	6	IBAJI	116,239,929.22	(4,284,409.31)	4,613,994.10	5,389,823.97	4,975,037.25	2,699,605.70	26,077,748.53	155,711,729.46
	7	IDAH	97,535,857.18	(4,284,409.31)	3,871,560.08	4,522,551.80	4,174,508.07	2,265,214.36	23,165,594.09	131,250,876.25
	8	IGALAMELA	114,292,678.00	(4,284,409.31)	4,536,700.47	5,299,533.64	4,891,695.43	2,654,381.91	27,276,690.13	154,667,270.27
	9	IJUMU	112,087,273.11	(4,284,409.31)	4,449,159.77	5,197,273.22	4,797,304.70	2,603,162.65	25,583,488.76	150,433,252.90
	10	KABBA/BUNU	118,501,677.74	(4,284,409.31)	4,703,771.29	5,494,696.94	5,071,839.47	2,752,133.52	27,121,540.78	159,361,250.42
KOGI	11	KOGI	104,315,678.69	(4,284,409.31)	4,140,676.35	4,836,919.20	4,464,682.58	2,422,671.82	25,340,638.45	141,236,857.78
	12	KOTON KARFE	133,180,586.41	(4,284,409.31)	5,286,431.64	6,175,329.96	5,700,092.75	3,093,042.75	30,124,168.87	179,275,243.07
	13	MOPA-MURO	87,907,135.45	(4,284,409.31)	3,489,360.38	4,076,086.32	3,762,401.41	2,041,592.82	21,009,054.33	118,001,221.40
	14	OFU	127,803,775.62	(4,284,409.31)	5,073,006.07	5,926,017.49	5,469,966.72	2,968,169.41	29,937,796.78	172,894,322.77
	15	OGORI/MAGONGO	85,342,296.53	(4,284,409.31)	3,387,552.41	3,957,159.63	3,652,627.00	1,982,025.90	20,742,937.64	114,780,189.81
	16	OKEHI	123,726,880.27	(4,284,409.31)	4,911,178.97	5,736,979.62	5,295,476.71	2,873,485.85	30,409,754.58	168,669,346.68
	17	OKENE	154,740,509.33	(4,284,409.31)	6,142,224.98	7,175,022.49	6,622,851.57	3,593,759.60	37,658,556.29	211,648,514.95
	18	OLAMABORO	116,887,345.62	(4,284,409.31)	4,639,692.46	5,419,843.43	5,002,746.49	2,714,641.58	28,007,953.48	158,387,813.75
	10		110,674,309.10			5,131,756.77				
	20	OMALA YAGBA EAST	110,674,309.10	(4,284,409.31)	4,393,073.98	5,131,756.77	4,736,830.23	2,570,347.37	24,888,692.14 27,337,146.53	148,110,600.28
KOCITOTAL	21	YAGBA WEST	116,114,121.61	(4,284,409.31)	4,609,000.33	5,383,990.51	4,969,652.72	2,696,683.90	26,802,321.30	156,291,361.05
KOGI TOTAL			2,468,125,080.57	(89,972,595.51)	97,969,042.40	114,442,255.86	105,635,079.87	57,320,789.79	583,061,379.96	3,336,581,032.93
	1	ASA	100,282,252.03	-	3,980,574.68	4,649,896.89	4,292,053.02	2,328,997.80	26,832,042.06	142,365,816.49
	2	BARUTEN	164,908,349.96	-	6,545,824.30	7,646,485.88	7,058,032.37	3,829,901.87	31,836,361.95	221,824,956.33
	3	EDU	126,391,898.81	-	5,016,963.44	5,860,551.45	5,409,538.78	2,935,379.38	31,354,760.05	176,969,091.90
	4	EKITI	76,969,854.62		3,055,219.13	3,568,945.46	3,294,288.77	1,787,580.74	22,517,214.56	111,193,103.27
	5	IFELODUN	133,550,730.19	-	5,301,124.02	6,192,492.82	5,715,934.80	3,101,639.13	31,630,400.28	185,492,321.25
	6	ILORIN EAST	114,785,154.08	-	4,556,248.67	5,322,368.82	4,912,773.27	2,665,819.39	31,526,002.98	163,768,367.20
	7	ILORIN SOUTH	116,022,218.79	-	4,605,352.36	5,379,729.15	4,965,719.30	2,694,549.51	31,790,070.30	165,457,639.41
KWARA	8	ILORIN WEST	136,815,650.84	-	5,430,720.84	6,343,880.97	5,855,672.52	3,177,465.04	41,191,554.13	198,814,944.33
	9	IREPODUN	98,908,745.78	-	3,926,055.12	4,586,210.03	4,233,267.33	2,297,098.91	28,168,653.08	142,120,030.24
	10	KAI AMA	131,531,528.94	-	5,220,974.43	6,098,866.30	5,629,513.54	3,054,744.34	26,695,156.22	178,230,783.77
	11	MORO	104,268,903.95	-	4,138,819.69	4,834,750.34	4,462,680.63	2,421,585.51	25,768,599.98	145,895,340.10
	12	OFFA	92,615,063.33	-	3,676,235.51	4,294,383.97	3,963,899.44	2,150,931.74	24,616,251.41	131,316,765.40
	13	OKE-ERO	77,492,582.54	-	3,075,968.14	3,593,183.36	3,316,661.38	1,799,720.80	22,684,117.64	111,962,233.85
	14	OSIN	77,163,976.70	-	3,062,924.55	3,577,946.53	3,302,597.14	1,792,089.11	22,811,841.60	111,711,375.64
	15	OYUN	88,108,424.66	-	3,497,350.30	4,085,419.72	3,771,016.53	2,046,267.64	24,892,253.30	126,400,732.15
	16	PATEGI	106,641,682.85	-	4,233,004.09	4,944,771.58	4,564,234.92	2,476,691.94	25,981,071.40	148,841,456.78
KWARA TOTAI	L		1,746,457,018.06		69,323,359.26	80,979,883.26	74,747,883.75	40,560,462.84	450,296,350.94	2,462,364,958.11
	1	AGEGE	149,651,593.09	-	5,940,227.01	6,939,059.14	6,405,047.34	3,475,572.44	212,973,861.26	385,385,360.29
	2	AJEROMI/IFELODUN	192,357,343.62	-	7,635,376.71	8,919,243.40	8,232,841.81	4,467,389.01	226,485,597.28	448,097,791.83
	3	ALIMOSHO	310,212,898.31	-	12,313,500.98	14,383,980.84	13,277,027.39	7,204,516.69	262,265,724.97	619,657,649.18
	4	AMOWO-ODOFIN	121,244,696.73	-	4,812,651.89	5,621,885.50	5,189,239.93	2,815,838.56	204,428,411.24	344,112,723.86
	5	APAPA	101,936,001.73	-	4,046,218.14	4,726,578.12	4,362,833.05	2,367,405.19	198,352,391.52	315,791,427.75
	6	BADAGRY	113,960,689.17		4,523,522.60	5,284,139.95	4,877,486.40	2,646,671.66	199,782,791.34	331,075,301.13
	7	EPE	104,633,323.32		4,153,284.84	4,851,647.78	4,478,277.68	2,430,048.94	196,185,303.53	316,731,886.10
	8	ETI-OSA	126,228,973.20		5,010,496.32	5,852,996.90	5,402,565.60	2,931,595.52	202,597,178.80	348,023,806.35
	9	IBEJU-LEKKI	84,287,701.96		3,345,691.64	3,908,260.09	3,607,490.64	1,957,533.55	192,332,006.16	289,438,684.04
	10	IFAKO/IJAYE	143,719,018.15	-				3,337,791.79		
LAGOS					5,704,741.10	6,663,976.95	6,151,134.75		211,041,365.84	376,618,028.58
	11	IKEJA	124,237,981.42	-	4,931,466.47	5,760,678.41	5,317,351.70	2,885,355.88	204,128,841.60	347,261,675.47
	12	IKORODU	170,821,062.35	-	6,780,521.79	7,920,647.08	7,311,094.85	3,967,221.23	217,535,517.28	414,336,064.57
	13	KOSOFE	184,817,351.93	-	7,336,086.46	8,569,628.36	7,910,132.22	4,292,277.03	225,357,720.60	438,283,196.59
	14	LAGOS ISLAND	99,490,038.17	-	3,949,128.77	4,613,163.45	4,258,146.48	2,310,599.09	197,874,707.53	312,495,783.50
	15	LAGOS MAINLAND	120,050,709.37	-	4,765,258.10	5,566,522.58	5,138,137.60	2,788,108.89	204,401,528.33	342,710,264.88
	16	MUSHIN	179,724,931.33	-	7,133,949.39	8,333,502.52	7,692,178.01	4,174,008.48	223,405,756.16	430,464,325.89
	17	οιο	174,390,516.36	-	6,922,206.67	8,086,155.86	7,463,866.51	4,050,119.75	221,299,847.89	422,212,713.04
	18	OSHODI/ISOLO	178,067,301.16	-	7,068,151.90	8,256,641.37	7,621,231.89	4,135,510.97	222,712,586.98	427,861,424.27
	19	SOMOLU	137,718,407.33	-	5,466,554.59	6,385,740.06	5,894,310.25	3,198,431.04	209,522,119.81	368,185,563.09
	20	SURULERE	157,532,334.27	-	6,253,042.87	7,304,474.09	6,742,340.91	3,658,598.14	215,628,156.77	397,118,947.05
LAGOS TOTAL			2,975,082,872.98	-	118,092,078.25	137,948,922.46	127,332,735.03	69,094,593.83	4,248,311,414.89	7,675,862,617.44

	1	AKWANGA	103,073,609.73	(3,018,317.48)	4,091,374.02	4,779,326.83	4,411,522.37	2,393,825.48	26,033,515.67	141,764,856.62
	2	AWE	116,182,569.16	(3,018,317.48)	4,611,717.26	5,387,164.29	4,972,582.25	2,698,273.55	25,981,919.77	156,815,908.81
	3	DOMA	118,960,637.33	(3,018,317.48)	4,721,989.10	5,515,978.02	5,091,482.81	2,762,792.59	27,611,349.57	161,645,911.93
	4	KARU	140,357,340.70	(3,018,317.48)	5,571,303.65	6,508,102.37	6,007,255.88	3,259,718.76	31,581,702.12	190,267,106.00
NIGER	5	KEANA	100,221,181.45	(3,018,317.48)	3,978,150.56	4,647,065.17	4,289,439.21	2,327,579.47	23,973,477.12	136,418,575.50
	6	KEFFI	94,241,415.56	(3,018,317.48)	3,740,791.47	4,369,794.82	4,033,506.87	2,188,702.84	24,781,832.94	130,337,727.02
NASSARAWA	7	KOKONA	107,679,281.80	(3,018,317.48)	4,274,190.24	4,992,883.07	4,608,643.87	2,500,789.58	25,811,641.25	146,849,112.32
	8	LAFIA	168,492,109.88	(3,018,317.48)	6,688,077.03	7,812,658.00	7,211,416.32	3,913,132.64	39,130,314.58	230,229,390.96
	9	NASARAWA	156,149,144.33	(3,018,317.48)	6,198,138.93	7,240,338.21	6,683,140.76	3,626,474.34	30,638,871.48	207,517,790.57
	10	NASARAWA EGGON	119,451,718.03	(3,018,317.48)	4,741,481.91	5,538,748.50	5,112,500.93	2,774,197.66	28,185,293.65	162,785,623.21
	11	OBI	114,338,377.81	(3,018,317.48)	4,538,514.47	5,301,652.66	4,893,651.37	2,655,443.26	28,169,923.38	156,879,245.46
	12	тото	121,476,319.68	(3,018,317.48)	4,821,845.87	5,632,625.42	5,199,153.33	2,821,217.87	26,373,891.88	163,306,736.56
	13	WAMBA	97,516,964.16	(3,018,317.48)	3,870,810.14	4,521,675.77	4,173,699.45	2,264,775.58	23,590,184.69	132,919,792.31
		WAMBA								
INASSARAVVA I		ACAIE	1,558,140,669.62	(39,238,127.24)	61,848,384.64	72,248,013.11	66,687,995.43	36,186,923.63	361,863,918.11	2,117,737,777.29
	1	AGAIE	107,227,149.33	-	4,256,243.42	4,971,918.54	4,589,292.73	2,490,289.06	26,578,740.35	150,113,633.43
	2	AGWARA	92,061,818.82	-	3,654,275.18	4,268,731.07	3,940,220.72	2,138,082.95	22,028,295.60	128,091,424.34
	3	BIDA	105,429,894.99	-	4,184,903.73	4,888,583.29	4,512,370.73	2,448,548.86	29,910,412.84	151,374,714.44
	4	BORGU	171,624,381.72	-	6,812,408.52	7,957,895.47	7,345,476.70	3,985,877.86	28,932,984.01	226,659,024.28
	5	BOSSO	103,018,513.78	-	4,089,187.06	4,776,772.14	4,409,164.28	2,392,545.91	27,449,843.05	146,136,026.22
	6	EDATI	108,500,328.92	-	4,306,780.64	5,030,953.46	4,643,784.47	2,519,857.93	28,231,135.14	153,232,840.55
	7	GBAKO	102,770,174.82	-	4,079,329.57	4,765,257.13	4,398,535.44	2,386,778.38	26,250,780.91	144,650,856.25
	8	GURARA	91,831,662.47	-	3,645,139.42	4,258,059.16	3,930,370.09	2,132,737.71	24,051,204.39	129,849,173.24
	9	KATCHA	99,091,650.27	-	3,933,315.28	4,594,690.96	4,241,095.59	2,301,346.76	25,931,923.08	140,094,021.93
	10	KONTAGORA	109,127,742.50	-	4,331,685.02	5,060,045.43	4,670,637.60	2,534,429.25	27,726,206.60	153,450,746.39
	11	LAPAI	106,595,401.16	-	4,231,166.99	4,942,625.59	4,562,254.08	2,475,617.07	25,205,662.60	148,012,727.50
	12	LAVUN	124,036,628.84	-	4,923,474.04	5,751,342.07	5,308,733.86	2,880,679.58	31,220,562.88	174,121,421.27
NIGER	13	MAGAMA	127,059,533.41	-	5,043,464.33	5,891,508.39	5,438,113.35	2,950,884.81	29,516,933.85	175,900,438.15
NIGER	14	MARIGA				6,523,463.39	6,021,434.75		30,588,452.86	
			140,688,624.97		5,584,453.55			3,267,412.65		192,673,842.17
	15	MASHEGU	166,003,830.11	-	6,589,307.97	7,697,281.21	7,104,918.62	3,855,343.77	31,528,269.73	222,778,951.42
	16	MINNA	105,135,571.87	-	4,173,220.95	4,874,936.08	4,499,773.78	2,441,713.37	30,708,943.75	151,834,159.81
	17	MOKWA	142,700,604.95	-	5,664,316.50	6,616,755.07	6,107,546.95	3,314,139.73	33,331,413.75	197,734,776.95
	18	MUYA	96,391,192.61	-	3,826,124.09	4,469,475.88	4,125,516.74	2,238,630.18	24,815,317.94	135,866,257.44
	19	PAIKORO	110,935,160.74	-	4,403,428.15	5,143,851.97	4,747,994.60	2,576,405.50	28,096,419.22	155,903,260.18
	20	RAFI	127,951,283.90	-	5,078,861.22	5,932,857.17	5,476,280.03	2,971,595.20	29,533,569.91	176,944,447.43
	21	RIJAU	120,367,675.56	-	4,777,839.67	5,581,219.70	5,151,703.66	2,795,470.25	29,179,390.59	167,853,299.43
	22	SHIRORO	142,293,035.04	-	5,648,138.54	6,597,856.83	6,090,103.07	3,304,674.15	32,756,806.63	196,690,614.25
	23	SULEJA	104,062,469.59	-	4,130,625.54	4,825,178.38	4,453,845.30	2,416,791.19	31,622,058.53	151,510,968.53
	24	TAFA	84,690,332.69	-	3,361,673.55	3,926,929.31	3,624,723.13	1,966,884.42	23,603,356.82	121,173,899.90
	25	WUSHISHI	94,403,525.90	-	3,747,226.23	4,377,311.57	4,040,445.14	2,192,467.76	23,497,211.52	132,258,188.12
NIGER TOTAL			2,883,998,188.96	-	114,476,589.17	133,725,499.26	123,434,335.41	66,979,204.27	702,295,896.54	4,024,909,713.62
	1	ABEOKUTA NORTH	105,988,230.95	(5,788,847.52)	4,207,066.15	4,914,472.26	4,536,267.36	2,461,515.89	32,571,236.89	148,889,941.99
	2	ABEOKUTA SOUTH	109,416,631.10	(5,788,847.52)	4,343,152.08	5,073,440.64	4,683,001.95	2,541,138.52	35,521,666.33	155,790,183.10
	3	ADO-ODO/OTA	168,176,984.18	(5,788,847.52)	6,675,568.52	7,798,046.22	7,197,929.03	3,905,814.03	52,175,025.93	240,140,520.38
	4	EGBADO NORTH	110,577,778.91	(5,788,847.52)	4,389,242.34	5,127,280.85	4,732,698.76	2,568,105.51	31,395,682.22	153,001,941.08
	5	EGBADO SOUTH	99,097,446.19	(5,788,847.52)	3,933,545.34	4,594,959.70	4,241,343.65	2,301,481.37	30,613,546.28	138,993,475.01
	6	EWEKORO	75,380,929.16	(5,788,847.52)	2,992,148.78	3,495,270.01	3,226,283.20	1,750,678.86	23,760,574.31	104,817,036.79
	7	REMONORTH	73,434,345.74	(5,788,847.52)	2,972,148.78	3,475,270.01	3,142,969.96	1,705,470.57	24,047,184.70	102,861,015.76
	8	IFO	164,893,711.30	(5,788,847.52)	6,545,243.24	7,645,807.11	7,057,405.84	3,829,561.90	52,070,869.73	236,253,751.59
	9	IJEBU EAST	98,132,262.41	(5,788,847.52)	3,895,233.61	4,550,205.97	4,200,034.05	2,279,065.53	27,078,142.32	134,346,096.37
OGUN	10	IJEBU NORTH	122,606,666.40	(5,788,847.52)	4,866,713.52	5,685,037.44	5,247,531.86	2,847,469.53	37,574,532.09	173,039,103.32
	11	IJEBU ODE	94,591,096.78	(5,788,847.52)	3,754,671.61	4,386,008.87	4,048,473.13	2,196,823.98	29,720,382.71	132,908,609.57
	12	IKENNE	85,458,918.24	(5,788,847.52)	3,392,181.56	3,962,567.16	3,657,618.38	1,984,734.37	27,592,835.51	120,260,007.70
	13	IJEBU NORTH EAST	77,063,261.46	(5,788,847.52)	3,058,926.79	3,573,276.56	3,298,286.56	1,789,750.06	24,512,693.02	107,507,346.92
	14	IMEKO-AFON	88,594,005.64	(5,788,847.52)	3,516,624.81	4,107,935.19	3,791,799.26	2,057,544.98	25,391,691.82	121,670,754.18
	15	IPOKIA	92,794,968.46	(5,788,847.52)	3,683,376.61	4,302,725.82	3,971,599.33	2,155,109.93	29,503,028.96	130,621,961.60
	16	OBAFEMI/OWODE	112,514,178.38	(5,788,847.52)	4,466,105.22	5,217,068.00	4,815,576.13	2,613,077.28	34,230,141.45	158,067,298.94
	17	ODEDAH	94,453,405.74	(5,788,847.52)	3,749,206.14	4,379,624.40	4,042,579.99	2,193,626.19	27,033,116.46	130,062,711.40
	18	ODOGBOLU	87,784,614.91	(5,788,847.52)	3,484,497.09	4,070,405.28	3,757,157.56	2,038,747.35	28,098,427.09	123,445,001.76
	19	OGUN WATERSIDE	83,381,531.64	(5,788,847.52)	3,309,722.38	3,866,242.70	3,568,706.80	1,936,488.26	24,832,213.87	115,106,058.14
	20	SHAGAMU	113,092,912.93	(5,788,847.52)	4,489,077.34	5,243,902.82	4,840,345.81	2,626,518.06	35,710,570.01	160,214,479.44
OGUN TOTAL	I	!	2,057,433,880.52	(115,776,950.40)	81,667,184.81	95,399,287.67	88,057,608.59	47,782,722.16	633,433,561.70	2,887,997,295.04
			_,,,	,,,,,,,,,,,,,,,,,,,,,,,,,,,,,,,,,,,,	51,557,104.01		00,007,000.37		,,,	_,,,,,,,,,,,,,,,,,,,,,,,,,,,,,,,,,,,,

	1	AKOKO NORTH EAST	109,012,476.12	(2,620,951.49)	4,327,109.67	5,054,700.75	4,665,704.23	2,531,752.25	29,241,425.43	152,212,216.95
	2	AKOKO NORTH WEST	115,317,716.69	(2,620,951.49)	4,577,388.06	5,347,062.73	4,935,566.80	2,678,187.85	31,554,983.07	161,789,953.71
	3	AKOKO SOUTH WEST	117,402,927.54	(2,620,951.49)	4,660,157.82	5,443,749.99	5,024,813.26	2,726,615.67	32,500,948.05	165,138,260.83
	4	AKOKO SOUTH EAST	87,079,765.71	(2,620,951.49)	3,456,519.01	4,037,722.77	3,726,990.21	2,022,377.63	23,636,821.03	121,339,244.86
	5	AKURE NORTH	91,249,055.88	(2,620,951.49)	3,622,013.61	4,231,044.81	3,905,434.69	2,119,207.00	26,600,028.89	129,105,833.39
	6	AKURE SOUTH	140,228,340.53	(2,620,951.49)	5,566,183.15	6,502,120.88	6,001,734.70	3,256,722.80	39,958,544.38	198,892,694.96
	7	IDANRE	98,760,235.90	(2,620,951.49)	3,920,160.21	4,579,323.91	4,226,911.14	2,293,649.85	26,445,542.58	137,604,872.10
	8	IFEDORE	99,501,389.98	(2,620,951.49)	3,949,579.37	4,613,689.81	4,258,632.34	2,310,862.73	29,296,758.41	141,309,961.14
ONDO	9	OKITIPUPA	119,624,967.18	(2,620,951.49)	4,748,358.81	5,546,781.73	5,119,915.95	2,778,221.27	32,746,812.15	167,944,105.60
0.1.5 0	10	ILAJE	129,807,769.30	(2,620,951.49)	5,152,552.01	6,018,938.86	5,555,737.10	3,014,711.01	36,185,534.07	183,114,290.86
	11	ESE-EDO	99,322,320.82	(2,620,951.49)	3,942,471.45	4,605,386.71	4,250,968.23	2,306,703.95	28,009,935.02	139,816,834.68
	12	ILE-OLUJI-OKEIGBO	102,805,112.46	(2,620,951.49)	4,080,716.37	4,766,877.12	4,400,030.76	2,387,589.79	29,088,385.72	144,907,760.73
	13	IRELE	95,538,476.13	(2,620,951.49)	3,792,276.61	4,429,937.05	4,089,020.70	2,218,826.33	27,418,511.01	134,866,096.34
	14	ODIGBO	119,483,901.56	(2,620,951.49)	4,742,759.40	5,540,240.78	5,113,878.38	2,774,945.10	32,553,086.43	167,587,860.16
	15	ONDO EAST	79,297,700.14	(2,620,951.49)	3,147,619.95	3,676,883.22	3,393,919.92	1,841,643.62	23,174,627.87	111,911,443.23
	16	ONDO WEST	131,057,514.43	(2,620,951.49)	5,202,159.04	6,076,887.15	5,609,225.85	3,043,735.63	35,767,040.71	184,135,611.32
	17	OSE	105,596,801.72	(2,620,951.49)	4,191,528.88	4,896,322.43	4,519,514.30	2,452,425.17	27,402,537.98	146,438,178.99
	18	owo	123,893,025.63	(2,620,951.49)	4,917,773.89	5,744,683.46	5,302,587.69	2,877,344.48	31,862,026.88	171,976,490.55
ONDO TOTAL			1,964,979,497.72	(47,177,126.82)	77,997,327.30	91,112,354.15	84,100,586.24	45,635,522.13	543,443,549.67	2,760,091,710.39
	1	ATAKUMOSA EAST	77,427,345.74	(2,734,288.18)	3,073,378.65	3,590,158.45	3,313,869.27	1,798,205.71	23,250,618.05	109,719,287.68
	2	ATAKUMOSA WEST	77,644,540.16	(2,734,288.18)	3,081,999.90	3,600,229.34	3,323,165.13	1,803,249.92	22,795,296.31	109,514,192.57
	3	AIYEDADE	96,732,054.77	(2,734,288.18)	3,839,654.18	4,485,281.01	4,140,105.55	2,246,546.51	27,722,764.82	136,432,118.66
	4	AIYEDIRE	85,508,998.33	(2,734,288.18)	3,394,169.42	3,964,889.28	3,659,761.79	1,985,897.46	23,229,461.32	119,008,889.42
	5	BOLUWADURO	80,918,342.09	(2,734,288.18)	3,211,949.24	3,752,029.30	3,463,282.96	1,879,282.10	22,923,803.85	113,414,401.36
	6	BORIPE	92,162,017.17	(2,734,288.18)	3,658,252.43	4,273,377.08	3,944,509.18	2,140,410.00	27,057,684.06	130,501,961.74
	7	EDE NORTH	77,245,463.50	(2,734,288.18)	3,066,159.06	3,581,724.92	3,306,084.76	1,793,981.60	23,710,761.84	109,969,887.49
	8	EDE SOUTH	80,223,379.48	(2,734,288.18)	3,184,363.60	3,719,805.20	3,433,538.75	1,863,141.99	23,240,853.41	112,930,794.24
	9	EGBEDORE	78,903,674.29	(2,734,288.18)	3,131,979.60	3,658,612.99	3,377,055.73	1,832,492.59	23,144,412.47	111,313,939.49
	10	EJIGBO	89,571,262.26	(2,734,288.18)	3,555,415.75	4,153,248.71	3,833,625.58	2,080,241.21	26,652,812.97	127,112,318.30
	11	IFE CENTRAL	94,840,794.85	(2,734,288.18)	3,764,583.05	4,397,586.90	4,059,160.14	2,202,623.08	28,739,131.68	135,269,591.51
	12	IFE EAST	109,614,103.06	(2,734,288.18)	4,350,990.47	5,082,597.04	4,691,453.70	2,545,724.69	29,994,852.87	153,545,433.65
	13	IFE NORTH	102,176,154.94	(2,734,288.18)	4,055,750.71	4,737,713.56	4,373,111.55	2,372,982.61	27,921,794.79	142,903,219.99
	14	IFE SOUTH	89,065,961.73	(2,734,288.18)	3,535,358.50	4,129,818.89	3,811,998.85	2,068,505.89	26,815,376.22	126,692,731.90
	15	IFEDAYO	69,989,925.88	(2,734,288.18)	2,778,159.86	3,245,299.47	2,995,549.73	1,625,475.90	20,891,492.06	98,791,614.71
OSUN	16	IFELODUN	90,188,643.49	(2,734,288.18)	3,579,921.90	4,181,875.50	3,860,049.33	2,094,579.53	24,489,341.53	125,660,123.10
	17	ILA	79,513,620.29	(2,734,288.18)	3,156,190.62	3,686,895.02	3,403,161.25	1,846,658.24	22,397,839.12	111,270,076.36
	18	ILESHA EAST	82,893,809.97	(2,734,288.18)	3,290,362.89	3,843,627.98	3,547,832.44	1,925,161.21	25,082,332.70	117,848,839.01
	19	ILESHA WEST	87,842,105.43	(2,734,288.18)	3,486,779.10	4,073,071.01	3,759,618.14	2,040,082.53	24,899,637.41	123,367,005.44
	20	IREPODUN	86,932,744.28	(2,734,288.18)	3,450,683.18	4,030,905.66	3,720,697.73	2,018,963.14	25,860,550.73	123,280,256.55
	21	IREWOLE	94,057,952.99	(2,734,288.18)	3,733,509.16	4,361,288.01	4,025,654.72	2,184,442.03	27,313,312.80	132,941,871.52
	22	ISOKAN	85,373,192.31	(2,734,288.18)	3,388,778.78	3,958,592.21	3,653,949.33	1,982,743.44	24,876,853.24	120,499,821.13
	23	IWO	104,978,320.43	(2,734,288.18)	4,166,979.06	4,867,644.63	4,493,043.46	2,438,061.30	30,193,159.53	148,402,920.24
	24	OBOKUN	87,054,690.00	(2,734,288.18)	3,455,523.66	4,036,560.05	3,725,916.97	2,021,795.26	25,680,567.84	123,240,765.61
	25	ODO-OTIN	114,693,470.80	(2,734,288.18)	4,552,609.42	5,318,117.64	4,908,849.25	2,663,690.09	26,741,357.80	156,143,806.83
	26	OLA-OLUWA	78,505,006.50	(2,734,288.18)	3,116,155.00	3,640,127.52	3,359,992.85	1,823,233.76	23,274,487.18	110,984,714.64
	20	OLORUNDA	94,955,548.55	(2,734,288.18)	3,769,138.05	4,402,907.81	4,064,071.56	2,205,288.17	26,599,770.46	133,262,436.43
	27	ORIADE	95,260,009.74	(2,734,288.18)	3,781,223.25	4,402,707.81	4,084,071.38	2,203,288.17	27,615,775.67	133,282,438.43
	28	ORIADE	83,945,558.55	(2,734,288.18)	3,781,223.25	3,892,395.55	3,592,847.00	1,949,587.46	24,870,825.68	134,829,207.09
	30	OSOGBO	93,395,719.09	(2,734,288.18)	3,332,110.70	4,330,581.49	3,592,847.00	2,169,062.02	24,870,825.88	132,968,229.89
	30	030080								
OSUN TOTAL			2,661,614,410.66	(82,028,645.40)	105,649,351.85	123,413,987.31	113,916,370.39	61,814,468.54	766,089,549.94	3,750,469,493.30

-	1									
-	2	AFIJIO	91,919,142.50	(2,536,017.62)	3,648,611.83	4,262,115.44	3,934,114.21	2,134,769.38	30,874,711.29	134,237,447.04
-		AKINYELE	106,745,545.72	(2,536,017.62)	4,237,126.79	4,949,587.50	4,568,680.23	2,479,104.09	35,527,142.33	155,971,169.04
-	-									152,981,786.90
-	3	ATIBA	106,330,227.55	(2,536,017.62)	4,220,641.27	4,930,329.99	4,550,904.72	2,469,458.57	33,016,242.43	152,981,780.90
F	4	ATISBO	113,920,328.49	(2,536,017.62)	4,521,920.54	5,282,268.51	4,875,758.97	2,645,734.31	29,465,407.92	158,175,401.10
F	5	EGBEDA	115,583,601.23	(2,536,017.62)	4,587,942.00	5,359,391.29	4,946,946.59	2,684,362.86	39,759,332.01	170,385,558.37
	6	IBADAN NORTH	118.796.414.86	(2.536.017.62)	4,715,470,50	5.508.363.34	5.084.454.14	2.758.978.62	41.279.602.73	175.607.266.56
		-	., .,					, ,		
	7	IBADAN NORTH EAST	128,791,985.80	(2,536,017.62)	5,112,231.80	5,971,838.91	5,512,261.84	2,991,120.02	42,702,347.55	188,545,768.31
	8	IBADAN NORTH WEST	94,786,175.05	(2,536,017.62)	3,762,414.99	4,395,054.28	4,056,822.42	2,201,354.57	31,999,513.92	138,665,317.60
	9	IBADAN SOUTH EAST	112,491,186.06	(2,536,017.62)	4,465,192.57	5,216,001.90	4,814,592.06	2,612,543.29	38,823,433.05	165,886,931.32
L	10	IBADAN SOUTH WEST	117,773,102.60	(2,536,017.62)	4,674,851.44	5,460,914.30	5,040,656.65	2,735,212.78	39,820,330.90	172,969,051.04
	11	IBARAPA CENTRAL	85,177,722.66	(2,536,017.62)	3,381,019.86	3,949,528.66	3,645,583.28	1,978,203.77	28,994,474.80	124,590,515.41
	12	IBARAPA NORTH	88,830,176.95	(2,536,017.62)	3,525,999.33	4,118,886.00	3,801,907.33	2,063,029.93	28,880,734.78	128,684,716.69
-	40		07.000.505.00		0.454.540.07	400775704				
	13	IDO	87,080,505.29	(2,536,017.62)	3,456,548.37	4,037,757.06	3,727,021.86	2,022,394.80	29,011,472.51	126,799,682.27
	14	SAKI WEST	129,337,536.14	(2,536,017.62)	5,133,886.72	5,997,135.04	5,535,611.25	3,003,790.12	39,544,087.91	186,016,029.55
	15	IFELOJU	88,196,116.57	(2,536,017.62)	3,500,831.12	4,089,485.83	3,774,769.72	2,048,304.24	29,913,496.59	128,986,986.44
	16	IREPO	92.549.305.63	(2.536.017.62)	3.673.625.34	4.291.334.91	3.961.085.02	2.149.404.56	30.174.309.03	134.263.046.87
	10	IKEPO	72,347,303.03	(2,330,017.02)	3,073,023.34	4,271,334.71	3,701,063.02	2,147,404.30	30,174,307.03	134,203,040.87
OYO	17	ISEYIN	120,917,228.75	(2,536,017.62)	4,799,653.47	5,606,701.43	5,175,224.39	2,808,233.30	38,273,719.75	175,044,743.48
	18	ITESIWAJU	104,554,127.22	(2,536,017.62)	4,150,141.26	4,847,975.60	4,474,888.11	2,428,209.65	30,541,929.80	148,461,254.03
	19	AWOLAWI	95,982,217.48	(2,536,017.62)	3,809,890.35	4,450,512.49	4,108,012.71	2,229,131.97	28,994,535.07	137,038,282.45
-										
L	20	OLORUNSOGO	86,666,469.40	(2,536,017.62)	3,440,113.75	4,018,559.00	3,709,301.24	2,012,779.06	27,715,426.96	125,026,631.78
	21	KAJOLA	107,032,579.28	(2,536,017.62)	4,248,520.22	4,962,896.70	4,580,965.18	2,485,770.28	34,902,566.75	155,677,280.80
F	22	LAGELU	99,140,492.31	(2,536,017.62)	3,935,254.00	4,596,955.67	4,243,186.01	2,302,481.09	31,705,549.90	143,387,901.37
⊢			, , ,	1,7,1,7,1,7,1,7,		.,= . =, . = = . = .	, ,	_,,		
L	23	OGBOMOSHO NORTH	102,635,314.94	(2,536,017.62)	4,073,976.48	4,759,003.94	4,392,763.47	2,383,646.34	34,765,319.25	150,474,006.79
	24	OGBOMOSHO SOUTH	87,863,314.57	(2,536,017.62)	3,487,620.97	4,074,054.43	3,760,525.88	2,040,575.10	28,864,038.44	127,554,111.78
F	25	OGO-OLUWA	80,403,586.26	(2,536,017.62)	3,191,516.68	3,728,161.05	3,441,251.55	1,867,327.19	26,716,359.19	116,812,184.30
⊢								,,.		
L	26	OLUYOLE	106,579,533.21	(2,536,017.62)	4,230,537.14	4,941,889.82	4,561,574.93	2,475,248.55	35,006,722.96	155,259,488.98
	27	ONA-ARA	116,121,380.30	(2,536,017.62)	4,609,288.45	5,384,327.08	4,969,963.39	2,696,852.47	38,763,941.06	170,009,735.14
F	28	ORELOPE	88,937,937.46	(2,536,017.62)	3,530,276.74	4,123,882.65	3,806,519.45	2,065,532.60	29,082,597.70	129,010,728.98
F										
F	29	ORI IRE	106,958,176.87	(2,536,017.62)	4,245,566.91	4,959,446.80	4,577,780.78	2,484,042.33	31,866,545.98	152,555,542.05
	30	OYO EAST	90,308,389.36	(2,536,017.62)	3,584,675.06	4,187,427.89	3,865,174.42	2,097,360.56	30,252,245.36	131,759,255.03
	31	OYO WEST	90,702,625.83	(2,536,017.62)	3,600,323.77	4,205,707.88	3,882,047.63	2,106,516.48	30,999,059.81	132,960,263.79
		0.1/1 5.107			0.500.040.04	440500505	00/040//7			
F	32	SAKI EAST	90,262,180.00	(2,536,017.62)	3,582,840.84	4,185,285.25	3,863,196.67	2,096,287.37	29,431,111.11	130,884,883.63
	33	IFEDAPO	104,044,282.00	(2,536,017.62)	4,129,903.61	4,824,335.05	4,453,066.87	2,416,368.79	31,350,707.56	148,682,646.26
OYO TOTAL			3,357,418,908.36	(83,688,581.46)	133,268,414.14	155,677,115.70	143,696,613.00	77,974,129.03	1,089,019,016.38	4,873,365,615.16
	4	DADIVINU ADI								
	1	BARKIN LADI	122,729,255.19	-	4,871,579.52	5,690,721.65	5,252,778.63	2,850,316.58	29,921,006.05	171,315,657.62
L	2	BASSA	123,803,601.36	-	4,914,224.31	5,740,537.03	5,298,760.35	2,875,267.65	30,619,720.59	173,252,111.30
	3	BOKKOS	123,264,113.73	-	4,892,810.04	5,715,522.02	5,275,670.43	2,862,738.36	30,113,104.33	172,123,958.91
	4	JOS EAST	93.581.192.73		3.714.584.77	4.339.181.55	4.005.249.51	2.173.369.54	24,516,396,03	132.329.974.13
F					., ,		, ,	, .,		
L	5	JOS NORTH	162,818,503.67	-	6,462,870.55	7,549,583.69	6,968,587.52	3,781,366.39	45,232,992.86	232,813,904.68
	6	JOS SOUTH	140,796,580.65	-	5,588,738.71	6,528,469.09	6,026,055.23	3,269,919.85	37,844,170.97	200,053,934.50
	7	KANAM	123,597,363.17	-	4,906,037.95	5,730,974.16	5,289,933.41	2.870.477.89	29.356.284.13	171,751,070.71
					.,	-,,	-,	_,,		
	8		100 151 100 50		4 000 000 00	50/1071//		0.505.005.00	0/ /75 507.04	450 400 45 4 50
-		KANKE	109,156,409.53	-	4,332,822.92	5,061,374.66	4,671,864.54	2,535,095.02	26,675,587.91	152,433,154.58
PLATEAU	9	LANGTANG NORTH	109,156,409.53 111,959,079.30	-	4,332,822.92 4,444,071.28	5,061,374.66	4,671,864.54 4,791,818.04	2,535,095.02 2,600,185.42	26,675,587.91 27,834,024.31	152,433,154.58 156,820,507.47
PLATEAU	9 10			-	,,.			, ,		
PLATEAU	10	LANGTANG NORTH	111,959,079.30 106,209,412.17		4,444,071.28 4,215,845.66	5,191,329.12 4,924,728.01	4,791,818.04 4,545,733.86	2,600,185.42 2,466,652.70	27,834,024.31 25,764,281.39	156,820,507.47 148,126,653.79
PLATEAU		LANGTANG NORTH LANGTANG SOUTH MANGU	111,959,079.30 106,209,412.17 146,742,077.46	-	4,444,071.28 4,215,845.66 5,824,737.54	5,191,329.12 4,924,728.01 6,804,150.45	4,791,818.04 4,545,733.86 6,280,520.87	2,600,185.42 2,466,652.70 3,408,000.61	27,834,024.31 25,764,281.39 37,133,823.24	156,820,507.47 148,126,653.79 206,193,310.17
PLATEAU	10	LANGTANG NORTH	111,959,079.30 106,209,412.17	- - - -	4,444,071.28 4,215,845.66	5,191,329.12 4,924,728.01	4,791,818.04 4,545,733.86	2,600,185.42 2,466,652.70	27,834,024.31 25,764,281.39	156,820,507.47 148,126,653.79
PLATEAU	10 11	LANGTANG NORTH LANGTANG SOUTH MANGU	111,959,079.30 106,209,412.17 146,742,077.46	-	4,444,071.28 4,215,845.66 5,824,737.54	5,191,329.12 4,924,728.01 6,804,150.45	4,791,818.04 4,545,733.86 6,280,520.87	2,600,185.42 2,466,652.70 3,408,000.61	27,834,024.31 25,764,281.39 37,133,823.24	156,820,507.47 148,126,653.79 206,193,310.17
PLATEAU	10 11 12 13	LANGTANG NORTH LANGTANG SOUTH MANGU MIKANG PANKSHIN	111,959,079.30 106,209,412.17 146,742,077.46 98,794,446.35 131,892,497.59		4,444,071.28 4,215,845.66 5,824,737.54 3,921,518.15 5,235,302.62	5,191,329.12 4,924,728.01 6,804,150.45 4,580,910.18 6,115,603.73	4,791,818.04 4,545,733.86 6,280,520.87 4,228,375.34 5,644,962.90	2,600,185,42 2,466,652,70 3,408,000,61 2,294,444,37 3,063,127,63	27,834,024.31 25,764,281.39 37,133,823.24 25,228,190.37 30,910,610.55	156,820,507,47 148,126,653,79 206,193,310,17 139,047,884,76 182,862,105,02
PLATEAU	10 11 12 13 14	LANGTANG NORTH LANGTANG SOUTH MANGU MIKANG PANKSHIN QUAN-PAN	111,959,079.30 106,209,412.17 146,742,077.46 98,794,446.35 131,892,497.59 131,701,737.42	- - - - - - -	4,444,071,28 4,215,845,66 5,824,737,54 3,921,518,15 5,235,302,62 5,227,730,64	5,191,329,12 4,924,728,01 6,804,150,45 4,580,910,18 6,115,603,73 6,106,758,55	4,791,818.04 4,545,733.86 6,280,520.87 4,228,375.34 5,644,962.90 5,636,798.42	2,600,185,42 2,466,652.70 3,408,000.61 2,294,444.37 3,063,127.63 3,058,697.33	27,834,024.31 25,764,281.39 37,133,823.24 25,228,190.37 30,910,610.55 31,226,695.70	156,820,507,47 148,126,653,79 206,193,310,17 139,047,884,76 182,862,105,02 182,958,418,05
PLATEAU	10 11 12 13	LANGTANG NORTH LANGTANG SOUTH MANGU MIKANG PANKSHIN	111,959,079.30 106,209,412.17 146,742,077.46 98,794,446.35 131,892,497.59		4,444,071.28 4,215,845.66 5,824,737.54 3,921,518.15 5,235,302.62	5,191,329.12 4,924,728.01 6,804,150.45 4,580,910.18 6,115,603.73	4,791,818.04 4,545,733.86 6,280,520.87 4,228,375.34 5,644,962.90	2,600,185,42 2,466,652,70 3,408,000,61 2,294,444,37 3,063,127,63	27,834,024.31 25,764,281.39 37,133,823.24 25,228,190.37 30,910,610.55	156,820,507,47 148,126,653,79 206,193,310,17 139,047,884,76 182,862,105,02
PLATEAU	10 11 12 13 14	LANGTANG NORTH LANGTANG SOUTH MANGU MIKANG PANKSHIN QUAN-PAN	111,959,079.30 106,209,412.17 146,742,077.46 98,794,446.35 131,892,497.59 131,701,737.42	- - - - - - -	4,444,071,28 4,215,845,66 5,824,737,54 3,921,518,15 5,235,302,62 5,227,730,64	5,191,329,12 4,924,728,01 6,804,150,45 4,580,910,18 6,115,603,73 6,106,758,55	4,791,818.04 4,545,733.86 6,280,520.87 4,228,375.34 5,644,962.90 5,636,798.42	2,600,185,42 2,466,652.70 3,408,000.61 2,294,444.37 3,063,127.63 3,058,697.33	27,834,024.31 25,764,281.39 37,133,823.24 25,228,190.37 30,910,610.55 31,226,695.70	156,820,507,47 148,126,653,79 206,193,310,17 139,047,884,76 182,862,105,02 182,958,418,05
PLATEAU	10 11 12 13 14 15	LANGTANG NORTH LANGTANG SOUTH MANGU MIKANG PANKSHIN QUAN-PAN RIYOM	111,959,079.30 106,209,412.17 146,742,077.46 98,794,446.35 131,892,497.59 131,701,737.42 104,080,757.67	- - - - - - - -	4,444,07128 4,215,845,66 5,824,737,54 3,921,518,15 5,235,302,62 5,227,730,64 4,131,351,46	5,191,329,12 4,924,728,01 6,804,150,45 4,580,910,18 6,115,603,73 6,106,758,55 4,826,026,36	4,791,818,04 4,545,733,86 6,280,520,87 4,228,375,34 5,644,962,90 5,636,798,42 4,454,628,02	2,600,185,42 2,466,652,70 3,408,000,61 2,294,444,37 3,063,127,63 3,058,697,33 2,417,215,92	27,834,024.31 25,764,281.39 37,133,823.24 25,228,190.37 30,910,610.55 31,226,695.70 27,286,360.38	156,820,507,47 148,126,653,79 206,193,310,17 139,047,884,76 182,862,105,02 182,958,418,05 147,196,339,82
-	10 11 12 13 14 15 16 17	LANGTANG NORTH LANGTANG SOUTH MANGU MIKANG PANKSHIN QUAN-PAN RIYOM SHENDAM	111,959,079.30 106,209,412.17 146,742,077.46 98,794,446.35 131,892,497.59 131,701,737.42 104,080,757.67 132,617,789,21 140,906,991.39		4,444,07128 4,215,845,66 5,824,737,54 3,921,518,15 5,235,302,62 5,227,730,64 4,131,351,46 5,264,092,13 5,593,121,32	5,191,329,12 4,924,728,01 6,804,150,45 4,580,910,18 6,115,603,73 6,106,758,55 4,826,026,36 6,149,234,12 6,533,588,63	4,791,818,04 4,545,733,86 6,280,520,87 4,228,375,34 5,644,962,90 5,636,798,42 4,454,628,02 5,676,005,19 6,030,780,78	2,600,185,42 2,466,652,70 3,408,000,61 2,294,444,37 3,063,127,63 3,058,697,33 2,417,215,92 3,079,972,11 3,272,484,08	27,834,024.31 25,764,281.39 37,133,82324 25,228,190.37 30,910,610.55 31,226,695,70 27,286,360.38 31,895,031.34 29,104,091.09	156,820,507.47 148,126,653,79 206,193,310,17 139,047,884,76 182,862,105,02 182,958,418,05 147,196,339,82 184,682,124,10 191,441,057,29
PLATEAU	10 11 12 13 14 15 16 17	LANGTANG NORTH LANGTANG SOUTH MANGU PANKSHIN QUAN-PAN RIYOM SHENDAM WASE	111,959,079.30 106,209,412.17 146,742,077.46 98,794,446.35 131,892,497.59 131,701,737.42 104,080,757.67 132,617,789.21 140,906,991.39 2,104,651,808.59		4,444,07128 4,215,845,66 5,824,737,54 3,921,518,15 5,235,302,62 5,227,730,64 4,131,351,46 5,264,092,13 5,593,121,32 83,541,439,57	5,191,329,12 4,924,728,01 6,804,150,45 4,580,910,18 6,115,603,73 6,106,758,55 4,826,026,36 6,149,234,12 6,533,588,63 97,588,693,00	4,791,818,04 4,545,733,86 6,280,520,87 4,228,375,34 5,644,962,90 5,636,798,42 4,454,628,02 5,676,005,19 6,030,780,78 90,078,523,03	2,600,185,42 2,466,652,70 3,408,000,61 2,294,444,37 3,063,127,63 3,058,697,33 2,417,215,92 3,079,972,11 3,272,484,08 48,879,331,46	27,834,024.31 25,764,281.39 37,133,823.24 25,228,190.37 30,910,610.55 31,226,695,70 27,286,380.38 31,895,031.34 29,104,091.09 520,662,371.24	156,820,507.47 148,126,653,79 206,193,310,17 139,047,884,76 182,862,105.02 182,958,418.05 147,196,339,82 184,682,124,10 191,441,057,29 2,945,402,166,89
-	10 11 12 13 14 15 16 17	LANGTANG NORTH LANGTANG SOUTH MANGU MIKANG PANKSHIN QUAN-PAN RIYOM SHENDAM	111,959,079.30 106,209,412.17 146,742,077.46 98,794,446.35 131,892,497.59 131,701,737.42 104,080,757.67 132,617,789,21 140,906,991.39		4,444,07128 4,215,845,66 5,824,737,54 3,921,518,15 5,235,302,62 5,227,730,64 4,131,351,46 5,264,092,13 5,593,121,32	5,191,329,12 4,924,728,01 6,804,150,45 4,580,910,18 6,115,603,73 6,106,758,55 4,826,026,36 6,149,234,12 6,533,588,63	4,791,818,04 4,545,733,86 6,280,520,87 4,228,375,34 5,644,962,90 5,636,798,42 4,454,628,02 5,676,005,19 6,030,780,78	2,600,185,42 2,466,652,70 3,408,000,61 2,294,444,37 3,063,127,63 3,058,697,33 2,417,215,92 3,079,972,11 3,272,484,08	27,834,024.31 25,764,281.39 37,133,82324 25,228,190.37 30,910,610.55 31,226,695,70 27,286,360.38 31,895,031.34 29,104,091.09	156,820,507.47 148,126,653,79 206,193,310,17 139,047,884,76 182,862,105,02 182,958,418,05 147,196,339,82 184,682,124,10 191,441,057,29
-	10 11 12 13 14 15 16 17	LANGTANG NORTH LANGTANG SOUTH MANGU PANKSHIN QUAN-PAN RIYOM SHENDAM WASE	111,959,079.30 106,209,412.17 146,742,077.46 98,794,446.35 131,892,497.59 131,701,737.42 104,080,757.67 132,617,789.21 140,906,991.39 2,104,651,808.59		4,444,07128 4,215,845,66 5,824,737,54 3,921,518,15 5,235,302,62 5,227,730,64 4,131,351,46 5,264,092,13 5,593,121,32 83,541,439,57	5,191,329,12 4,924,728,01 6,804,150,45 4,580,910,18 6,115,603,73 6,106,758,55 4,826,026,36 6,149,234,12 6,533,588,63 97,588,693,00	4,791,818,04 4,545,733,86 6,280,520,87 4,228,375,34 5,644,962,90 5,636,798,42 4,454,628,02 5,676,005,19 6,030,780,78 90,078,523,03	2,600,185,42 2,466,652,70 3,408,000,61 2,294,444,37 3,063,127,63 3,058,697,33 2,417,215,92 3,079,972,11 3,272,484,08 48,879,331,46	27,834,024.31 25,764,281.39 37,133,823.24 25,228,190.37 30,910,610.55 31,226,695,70 27,286,380.38 31,895,031.34 29,104,091.09 520,662,371.24	156,820,507.47 148,126,653,79 206,193,310,17 139,047,884,76 182,862,105,02 182,958,418,05 147,196,339,82 184,682,124,10 191,441,057,29 2,945,402,166,89
-	10 11 12 13 14 15 16 17 L 1 2	LANGTANG NORTH LANGTANG SOUTH MANGU MIKANG PANKSHIN QUAN-PAN RIYOM SHENDAM WASE AHOADA AHOADA WEST	111,959,079.30 106,209,412.17 146,742,077.46 98,794,446.35 131,892,497.59 131,701,737.42 104,080,757.67 132,617,789,21 140,906,991.39 2,104,651,808.59 93,753,392.90 117,137,583.31		4,444,07128 4,215,845,66 5,824,737,54 3,921,518,15 5,235,302,62 5,227,730,64 4,131,351,46 5,264,092,13 5,593,121,32 83,541,439,57 3,721,420,04 4,649,625,32	5,191,329,12 4,924,728,01 6,804,150,45 4,580,910,18 6,115,603,73 6,106,758,55 4,826,026,36 6,149,234,12 6,533,588,63 97,588,693,00 4,347,166,14 5,431,446,48	4,791,818,04 4,545,733,86 6,280,520,87 4,228,375,34 5,644,962,90 5,636,798,42 4,454,628,02 5,676,005,19 6,030,780,78 90,078,523,03 4,012,619,63 5,013,456,60	2,600,185,42 2,466,652,70 3,408,000,61 2,294,444,37 3,063,127,63 3,058,697,33 2,417,215,92 3,079,972,11 3,272,484,08 48,879,331,46 2,177,368,79 2,720,453,21	27,834,024.31 25,764,281.39 37,133,82324 25,228,190.37 30,910,610.55 31,226,695,70 27,286,360.38 31,895,031.34 29,104,091.09 520,662,371.24 36,948,755,80 41,932,220.33	156,820,507,47 148,126,653,79 206,193,310,17 139,047,884,76 182,862,105,02 182,958,418,05 147,196,339,82 184,682,124,10 191,441,057,29 2,945,402,166,89 144,960,723,30 176,884,785,24
-	10 11 12 13 14 15 16 17 L 1 2 3	LANGTANG NORTH LANGTANG SOUTH MANGU MIKANG PANKSHIN QUAN-PAN RIYOM SHENDAM WASE AHOADA AHOADA WEST AKUKUTORU	111,959,079.30 106,209,412.17 146,742,077.46 98,794,446.35 131,892,497.59 131,701,737.42 104,080,757.67 132,617,789,21 140,906,991.39 2,104,651,808.59 93,753,392.90 117,137,583.31 107,908,284.72		4,444,07128 4,215,845,66 5,824,737,54 3,921,518,15 5,235,302,62 5,227,730,64 4,131,351,46 5,264,092,13 5,593,121,32 83,541,439,57 3,721,420,04 4,649,625,32 4,283,280,21	5,191,329,12 4,924,728,01 6,804,150,45 4,580,910,18 6,115,603,73 6,106,758,55 4,826,026,36 6,149,234,12 6,533,588,63 97,588,693,00 4,347,166,14 5,431,446,48 5,003,501,49	4,791,818,04 4,545,733,86 6,280,520,87 4,228,375,34 5,644,962,90 5,636,798,42 4,454,628,02 5,676,005,19 6,030,780,78 90,078,523,03 4,012,619,63 5,013,456,60 4,618,445,14	2,600,185,42 2,466,652,70 3,408,000,61 2,294,444,37 3,063,127,63 3,058,697,33 2,417,215,92 3,079,972,11 3,272,484,08 48,879,331,46 2,177,368,79 2,720,453,21 2,506,108,04	27,834,024.31 25,764,281.39 37,133,82324 25,228,190,37 30,910,610,55 31,226,695,70 27,286,360,38 31,895,031,34 29,104,091,09 520,662,371,24 36,948,755,80 41,932,220,33 36,301,335,78	156,820,507,47 148,126,653,79 206,193,310,17 139,047,884,76 182,862,105,02 182,958,418,05 147,196,339,82 184,682,124,10 191,441,057,29 2,945,402,166,89 144,960,723,30 176,884,785,24 160,620,955,38
-	10 11 12 13 14 15 16 17 L 1 2	LANGTANG NORTH LANGTANG SOUTH MANGU MIKANG PANKSHIN QUAN-PAN RIYOM SHENDAM WASE AHOADA AHOADA WEST	111,959,079.30 106,209,412.17 146,742,077.46 98,794,446.35 131,892,497.59 131,701,737.42 104,080,757.67 132,617,789,21 140,906,991.39 2,104,651,808.59 93,753,392.90 117,137,583.31		4,444,07128 4,215,845,66 5,824,737,54 3,921,518,15 5,235,302,62 5,227,730,64 4,131,351,46 5,264,092,13 5,593,121,32 83,541,439,57 3,721,420,04 4,649,625,32	5,191,329,12 4,924,728,01 6,804,150,45 4,580,910,18 6,115,603,73 6,106,758,55 4,826,026,36 6,149,234,12 6,533,588,63 97,588,693,00 4,347,166,14 5,431,446,48	4,791,818,04 4,545,733,86 6,280,520,87 4,228,375,34 5,644,962,90 5,636,798,42 4,454,628,02 5,676,005,19 6,030,780,78 90,078,523,03 4,012,619,63 5,013,456,60	2,600,185,42 2,466,652,70 3,408,000,61 2,294,444,37 3,063,127,63 3,058,697,33 2,417,215,92 3,079,972,11 3,272,484,08 48,879,331,46 2,177,368,79 2,720,453,21	27,834,024.31 25,764,281.39 37,133,82324 25,228,190.37 30,910,610.55 31,226,695,70 27,286,360.38 31,895,031.34 29,104,091.09 520,662,371.24 36,948,755,80 41,932,220.33	156,820,507,47 148,126,653,79 206,193,310,17 139,047,884,76 182,862,105,02 182,958,418,05 147,196,339,82 184,682,124,10 191,441,057,29 2,945,402,166,89 144,960,723,30 176,884,785,24
-	10 11 12 13 14 15 16 17 L 1 2 3	LANGTANG NORTH LANGTANG SOUTH MANGU MIKANG PANKSHIN QUAN-PAN RIYOM SHENDAM WASE AHOADA AHOADA WEST AKUKUTORU	111,959,079.30 106,209,412.17 146,742,077.46 98,794,446.35 131,892,497.59 131,701,737.42 104,080,757.67 132,617,789,21 140,906,991.39 2,104,651,808.59 93,753,392.90 117,137,583.31 107,908,284.72		4,444,07128 4,215,845,66 5,824,737,54 3,921,518,15 5,235,302,62 5,227,730,64 4,131,351,46 5,264,092,13 5,593,121,32 83,541,439,57 3,721,420,04 4,649,625,32 4,283,280,21	5,191,329,12 4,924,728,01 6,804,150,45 4,580,910,18 6,115,603,73 6,106,758,55 4,826,026,36 6,149,234,12 6,533,588,63 97,588,693,00 4,347,166,14 5,431,446,48 5,003,501,49	4,791,818,04 4,545,733,86 6,280,520,87 4,228,375,34 5,644,962,90 5,636,798,42 4,454,628,02 5,676,005,19 6,030,780,78 90,078,523,03 4,012,619,63 5,013,456,60 4,618,445,14	2,600,185,42 2,466,652,70 3,408,000,61 2,294,444,37 3,063,127,63 3,058,697,33 2,417,215,92 3,079,972,11 3,272,484,08 48,879,331,46 2,177,368,79 2,720,453,21 2,506,108,04	27,834,024.31 25,764,281.39 37,133,82324 25,228,190,37 30,910,610,55 31,226,695,70 27,286,360,38 31,895,031,34 29,104,091,09 520,662,371,24 36,948,755,80 41,932,220,33 36,301,335,78	156,820,507,47 148,126,653,79 206,193,310,17 139,047,884,76 182,862,105,02 182,958,418,05 147,196,339,82 184,682,124,10 191,441,057,29 2,945,402,166,89 144,960,723,30 176,884,785,24 160,620,955,38
-	10 11 12 13 14 15 16 17 L 1 2 3 4	LANGTANG NORTH LANGTANG SOUTH MANGU PANKSHIN QUAN-PAN RIYOM SHENDAM WASE AHOADA AHOADA AHOADA AHOADA AHOADA	111,959,079.30 106,209,412.17 146,742,077.46 98,794,446.35 131,892,497.59 131,701,737.42 104,080,757.67 132,617,789,21 140,906,991.39 2,104,651,808,59 93,753,392,90 117,137,583,31 107,908,284,72 115,189,931.88		4,444,07128 4,215,845,66 5,824,737,54 3,921,518,15 5,235,302,62 5,227,730,64 4,131,351,46 5,264,092,13 5,593,121,32 83,541,439,57 3,721,420,04 4,649,625,32 4,283,280,21 4,572,315,81	5,191,329,12 4,924,728,01 6,804,150,45 4,580,910,18 6,115,603,73 6,106,758,55 4,826,026,36 6,149,234,12 6,533,588,63 97,588,693,00 4,347,166,14 5,431,446,48 5,003,501,49 5,341,137,59	4.791,818,04 4.545,733,86 6.280,520,87 4.228,375,34 5,644,962,90 5,636,798,42 4,454,628,02 5,676,005,19 6,030,780,78 90,078,523,03 4,012,619,63 5,013,456,60 4,618,445,14 4,930,097,65	2,600,185,42 2,466,652,70 3,408,000,61 2,294,444,37 3,063,127,63 3,058,697,33 2,417,215,92 3,079,972,11 3,272,48,08 48,879,331,46 2,177,368,79 2,720,453,21 2,506,108,04 2,675,220,12	27,834,024.31 25,764,281.39 37,133,82324 25,228,190.37 30,910,610.55 31,226,695.70 27,286,360.38 31,895,031.34 29,104,09109 520,662,371.24 36,948,755,80 41,932,220.33 36,301,335.78 39,616,673.59	156,820,507,47 148,126,653,79 206,193,310,17 139,047,884,76 182,862,105,02 182,958,418,05 147,196,339,82 184,682,124,10 191,441,057,29 2,945,402,166,89 144,960,723,30 176,884,785,24 160,620,955,38 172,325,376,63
-	10 11 12 13 14 15 16 17 17 1 2 3 3 4 5 6	LANGTANG NORTH LANGTANG SOUTH MANGU PANKSHIN QUAN-PAN RIYOM SHENDAM WASE AHOADA AHOADA AHOADA AHOADA AHOADA BANNY BONNY	111,959,079.30 106,209,412.17 146,742,077.46 98,794,446.35 131,892,497.59 131,701,737.42 104,080,757.67 132,617,789,21 140,906,991.39 2,104,651,808,59 93,753,392.90 117,137,583.31 107,908,284.72 115,189,931.88 106,925,075.19 106,907,208.19		4,444,07128 4,215,845,66 5,824,737,54 3,921,518,15 5,235,302,62 5,227,730,64 4,131,351,46 5,264,092,13 5,593,121,32 83,541,439,57 3,721,420,04 4,649,625,32 4,283,280,21 4,572,315,81 4,224,252,98 4,243,543,77	5,191,329,12 4,924,728,01 6,804,150,45 4,580,910,18 6,115,603,73 6,106,758,55 4,826,026,36 6,149,234,12 6,533,588,63 97,588,693,00 4,347,166,14 5,431,446,48 5,003,501,49 5,341,137,59 4,957,911,94 4,957,083,48	4.791,818,04 4.545,733,86 6.280,520,87 4.228,375,34 5,644,962,90 5,636,798,42 4,454,628,02 5,676,005,19 6,030,780,78 90,078,523,03 4,012,619,63 5,013,456,60 4,618,445,14 4,930,097,65 4,576,364,04 4,575,599,33	2,600,185,42 2,466,652,70 3,408,000,61 2,294,444,37 3,063,127,63 3,058,697,33 2,417,215,92 3,079,972,11 3,272,484,08 48,879,331,46 2,177,368,79 2,720,453,21 2,506,108,04 2,675,220,12 2,483,273,56 2,482,858,61	27,834,024.31 25,764,281.39 37,133,82324 25,228,190.37 30,910,610.55 31,226,695.70 27,286,360.38 31,895,031.34 29,104,09109 520,662,371.24 36,948,755.80 41,932,220.33 36,301,335.78 39,616,673.59 40,164,638,90 39,878,812.09	156,820,507,47 148,126,653,79 206,193,310,17 139,047,884,76 182,862,105,02 182,958,418,05 147,196,339,82 184,682,124,10 191,441,057,29 2,945,402,166,89 144,960,723,30 176,884,785,24 160,620,955,38 172,325,376,63 163,351,516,61 163,045,105,49
-	10 11 12 13 14 15 16 17 1 2 3 3 4 5 6 6 7	LANGTANG NORTH LANGTANG SOUTH MANGU PANKSHIN QUAN-PAN RIYOM SHENDAM WASE AHOADA AHOADA AHOADA AHOADA AHOADA AHOADA BANNY DEGEMA	111,959,079.30 106,209,412.17 146,742,077.46 98,794,446.35 131,892,497.59 131,701,737.42 104,080,757.67 132,617,789,21 140,906,991.39 2,104,651,808,59 93,753,392,90 117,137,583,31 107,908,284,72 115,189,931.88 106,925,075.19 106,907,208,19 115,862,951.08		4,444,07128 4,215,845,66 5,824,737,54 3,921,518,15 5,235,302,62 5,227,730,64 4,131,351,46 5,264,092,13 5,593,121,32 83,541,439,57 3,721,420,04 4,649,625,32 4,283,280,21 4,572,315,81 4,244,252,98 4,243,543,77 4,599,030,44	5,191,329,12 4,924,728,01 6,804,150,45 4,580,910,18 6,115,603,73 6,106,758,55 4,826,026,36 6,149,234,12 6,533,588,63 97,588,693,00 4,347,166,14 5,431,446,48 5,003,501,49 5,341,137,59 4,957,911,94 4,957,083,48 5,372,344,21	4.791.818.04 4.545.733.86 6.280.520.87 4.228.375.34 5.644,962.90 5.636.798.42 4.454.628.02 5.676,005.19 6.030.780.78 90.078.523.03 4.012.619.63 5.013.456.60 4.618.445.14 4.930.097.65 4.575.599.33 4.575.599.33 4.958.902.69	2,600,185,42 2,466,652,70 3,408,000,61 2,294,444,37 3,063,127,63 3,058,697,33 2,417,215,92 3,079,972,11 3,272,484,08 48,879,331,46 2,177,368,79 2,720,453,21 2,506,108,04 2,675,220,12 2,483,273,56 2,482,858,61 2,690,850,60	27,834,024.31 25,764,281.39 37,133,82324 25,228,190.37 30,910,610.55 31,226,695,70 27,286,360.38 31,895,031.34 29,104,091.09 520,662,371.24 36,948,755,80 41,932,220.33 36,301,335,78 39,616,673,59 40,164,638,90 39,878,812.09 41,953,196,23	156,820,507,47 148,126,653,79 206,193,310,17 139,047,884,76 182,862,105,02 182,958,418,05 147,196,339,82 184,682,124,10 191,441,057,29 2,945,402,166,89 144,960,723,30 176,884,785,24 160,620,955,38 172,325,376,63 163,351,516,61 163,045,105,49 175,437,275,25
-	10 11 12 13 14 15 16 17 17 1 2 3 3 4 5 6	LANGTANG NORTH LANGTANG SOUTH MANGU PANKSHIN QUAN-PAN RIYOM SHENDAM WASE AHOADA AHOADA AHOADA AHOADA AHOADA BANNY BONNY	111,959,079.30 106,209,412.17 146,742,077.46 98,794,446.35 131,892,497.59 131,701,737.42 104,080,757.67 132,617,789,21 140,906,991.39 2,104,651,808,59 93,753,392.90 117,137,583.31 107,908,284.72 115,189,931.88 106,925,075.19 106,907,208.19		4,444,07128 4,215,845,66 5,824,737,54 3,921,518,15 5,235,302,62 5,227,730,64 4,131,351,46 5,264,092,13 5,593,121,32 83,541,439,57 3,721,420,04 4,649,625,32 4,283,280,21 4,572,315,81 4,224,252,98 4,243,543,77	5,191,329,12 4,924,728,01 6,804,150,45 4,580,910,18 6,115,603,73 6,106,758,55 4,826,026,36 6,149,234,12 6,533,588,63 97,588,693,00 4,347,166,14 5,431,446,48 5,003,501,49 5,341,137,59 4,957,911,94 4,957,083,48	4.791,818,04 4.545,733,86 6.280,520,87 4.228,375,34 5,644,962,90 5,636,798,42 4,454,628,02 5,676,005,19 6,030,780,78 90,078,523,03 4,012,619,63 5,013,456,60 4,618,445,14 4,930,097,65 4,576,364,04 4,575,599,33	2,600,185,42 2,466,652,70 3,408,000,61 2,294,444,37 3,063,127,63 3,058,697,33 2,417,215,92 3,079,972,11 3,272,484,08 48,879,331,46 2,177,368,79 2,720,453,21 2,506,108,04 2,675,220,12 2,483,273,56 2,482,858,61	27,834,024.31 25,764,281.39 37,133,82324 25,228,190.37 30,910,610.55 31,226,695.70 27,286,360.38 31,895,031.34 29,104,09109 520,662,371.24 36,948,755.80 41,932,220.33 36,301,335.78 39,616,673.59 40,164,638,90 39,878,812.09	156,820,507,47 148,126,653,79 206,193,310,17 139,047,884,76 182,862,105,02 182,958,418,05 147,196,339,82 184,682,124,10 191,441,057,29 2,945,402,166,89 144,960,723,30 176,884,785,24 160,620,955,38 172,325,376,63 163,351,516,61 163,045,105,49
-	10 11 12 13 14 15 16 17 1 2 3 3 4 5 6 6 7	LANGTANG NORTH LANGTANG SOUTH MANGU PANKSHIN QUAN-PAN RIYOM SHENDAM WASE AHOADA AHOADA AHOADA AHOADA AHOADA AHOADA BANNY DEGEMA	111,959,079.30 106,209,412.17 146,742,077.46 98,794,446.35 131,892,497.59 131,701,737.42 104,080,757.67 132,617,789,21 140,906,991.39 2,104,651,808,59 93,753,392,90 117,137,583,31 107,908,284,72 115,189,931.88 106,925,075.19 106,907,208,19 115,862,951.08		4,444,07128 4,215,845,66 5,824,737,54 3,921,518,15 5,235,302,62 5,227,730,64 4,131,351,46 5,264,092,13 5,593,121,32 83,541,439,57 3,721,420,04 4,649,625,32 4,283,280,21 4,572,315,81 4,244,252,98 4,243,543,77 4,599,030,44	5,191,329,12 4,924,728,01 6,804,150,45 4,580,910,18 6,115,603,73 6,106,758,55 4,826,026,36 6,149,234,12 6,533,588,63 97,588,693,00 4,347,166,14 5,431,446,48 5,003,501,49 5,341,137,59 4,957,911,94 4,957,083,48 5,372,344,21	4.791.818.04 4.545.733.86 6.280.520.87 4.228.375.34 5.644,962.90 5.636.798.42 4.454.628.02 5.676,005.19 6.030.780.78 90.078.523.03 4.012.619.63 5.013.456.60 4.618.445.14 4.930.097.65 4.575.599.33 4.575.599.33 4.958.902.69	2,600,185,42 2,466,652,70 3,408,000,61 2,294,444,37 3,063,127,63 3,058,697,33 2,417,215,92 3,079,972,11 3,272,484,08 48,879,331,46 2,177,368,79 2,720,453,21 2,506,108,04 2,675,220,12 2,483,273,56 2,482,858,61 2,690,850,60	27,834,024.31 25,764,281.39 37,133,82324 25,228,190.37 30,910,610.55 31,226,695,70 27,286,360.38 31,895,031.34 29,104,091.09 520,662,371.24 36,948,755,80 41,932,220.33 36,301,335,78 39,616,673,59 40,164,638,90 39,878,812.09 41,953,196,23	156,820,507,47 148,126,653,79 206,193,310,17 139,047,884,76 182,862,105,02 182,958,418,05 147,196,339,82 184,682,124,10 191,441,057,29 2,945,402,166,89 144,960,723,30 176,884,785,24 160,620,955,38 172,325,376,63 163,351,516,61 163,045,105,49 175,437,275,25
-	10 11 12 13 14 15 16 17 1 2 3 3 4 5 6 7 7 8 9	LANGTANG NORTH LANGTANG SOUTH MANGU MIKANG PANKSHIN QUAN-PAN RIYOM SHENDAM WASE AHOADA AHOADA AHOADA AHOADA WASE AHOADA AHOADA BONNY DEGEMA ELEME EMOHUA	111,959,079.30 106,209,412.17 146,742,077.46 98,794,446.35 131,892,497.59 131,701,737.42 104,080,757.67 132,617,789.21 140,906,991.39 2,104,651,808.59 93,753,392.90 117,137,583.31 107,908,284.72 115,189,931.88 106,925,075.19 106,907,208.19 115,862,951.08 112,249,282.81 107,066,365.28		4,444,07128 4,215,845,66 5,824,737,54 3,921,518,15 5,235,302,62 5,227,730,64 4,131,351,46 5,264,092,13 5,593,121,32 83,541,439,57 3,721,420,04 4,649,625,32 4,283,280,21 4,572,315,81 4,224,252,98 4,224,252,98 4,224,254,377 4,559,05,33 4,249,861,31	5,191,329,12 4,924,728,01 6,804,150,45 4,580,910,18 6,115,603,73 6,106,758,55 4,826,026,36 6,149,234,12 6,533,588,69 3,00 4,347,166,14 5,431,446,48 5,003,501,49 5,341,137,59 4,957,911,94 4,957,083,48 5,372,344,21 5,204,785,30 4,964,463,29	4.791,818,04 4.545,733,86 6.280,520,87 4.228,375,34 5,644,962,90 5,636,798,42 4,454,628,02 5,676,005,19 6,030,780,78 90,078,523,03 4,012,619,63 5,013,456,60 4,618,445,14 4,930,097,65 4,576,364,04 4,575,599,33 4,958,902,69 4,804,238,67 4,582,411,21	2,600,185,42 2,466,652,70 3,408,000,61 2,294,444,37 3,063,127,63 3,058,697,33 2,417,215,92 3,079,972,11 3,272,484,08 48,879,331,46 2,177,368,79 2,720,453,21 2,506,108,04 2,675,220,12 2,483,273,56 2,482,858,61 2,690,850,60 2,606,925,23 2,486,554,94	27,834,024.31 25,764,281.39 37,133,823.24 25,228,190.37 30,910,610.55 31,226,695,70 27,286,360.38 31,895,031.34 29,104,091.09 520,662,371.24 36,948,755,80 41,932,220.33 36,301,335,78 39,616,673,59 40,164,638,90 39,878,812.09 41,953,196,23 38,403,627,51 39,067,683,59	156,820,507,47 148,126,653,79 206,193,310,17 139,047,884,76 182,862,105,02 182,958,418,05 147,196,339,82 184,682,124,10 191,441,057,29 2,945,402,166,89 144,960,723,30 176,884,785,24 160,620,955,38 172,325,376,63 163,351,516,61 163,045,105,49 175,437,275,25 167,724,450,05 162,417,339,63
-	10 11 12 13 14 15 16 17 1 2 1 3 3 4 5 6 6 7 8 8 9 9 10	LANGTANG NORTH LANGTANG SOUTH MANGU MIKANG PANKSHIN QUAN-PAN RIYOM SHENDAM WASE AHOADA AHOADA AHOADA AHOADA AHOADA WEST AKUKUTORU ANDONI ASARITORU BONNY DEGEMA ELEME EMOHUA ETCHE	111,959,079.30 106,209,412.17 146,742,077.46 98,794,446.35 131,892,497.59 131,701,737.42 104,080,757.67 132,617,789,21 140,906,991.39 2,104,651,808,59 93,753,392,90 117,137,583,31 107,908,284,72 115,189,931,88 106,925,075.19 106,907,208,19 115,862,951,08 112,249,282,81 107,066,365,28 125,552,545,29		4,444,07128 4,215,845,66 5,824,737,54 3,921,518,15 5,235,302,62 5,227,730,64 4,131,351,46 5,264,092,13 5,593,121,32 83,541,439,57 3,721,420,04 4,649,625,32 4,283,280,21 4,572,315,81 4,244,252,98 4,243,543,77 4,559,033 4,249,86,131 4,983,646,38	5,191,329,12 4,924,728,01 6,804,150,45 4,580,910,18 6,115,603,73 6,106,758,55 4,826,026,36 6,149,234,12 6,533,588,69 3,00 4,347,166,14 5,431,446,48 5,003,501,49 5,341,137,59 4,957,911,94 4,957,083,48 5,372,344,21 5,204,785,30 4,964,63,29 5,821,632,23	4.791.818.04 4.545.733.86 6.280.520.87 4.228.375.34 5.644.962.90 5.636.798.42 4.454.628.02 5.676.005.19 6.030.780.78 90.078.523.03 4.012.619.63 5.013.456.60 4.618.445.14 4.930.097.65 4.575.599.33 4.955.599.33 4.955.599.33 4.958.902.69 4.804.238.67 4.582.411.21 5.373.614.67	2,600,185,42 2,466,652,70 3,408,000,61 2,294,444,37 3,063,127,63 3,058,697,33 2,417,215,92 3,079,972,11 3,272,484,08 48,879,331,46 2,177,368,79 2,720,453,21 2,506,108,04 2,675,220,12 2,483,273,56 2,482,858,61 2,690,850,60 2,606,925,23 2,486,554,94 2,915,885,87	27,834,024.31 25,764,281.39 37,133,823.24 25,228,190.37 30,910,610.55 31,226,695,70 27,286,360.38 31,895,031.34 29,104,091.09 520,662,371.24 36,948,755,80 41,932,220.33 36,301,335,78 39,616,673.59 40,164,638.90 39,878,812.00 41,953,196,23 38,403,627.51 39,067,683.59 41,933,968,32	156,820,507,47 148,126,653,79 206,193,310,17 139,047,884,76 182,862,105,02 182,958,418,05 147,196,339,82 184,682,124,10 191,441,057,29 2,945,402,166,89 144,960,723,30 176,884,785,24 160,620,955,38 172,325,376,63 163,351,516,61 163,045,105,49 175,437,275,25 167,724,450,05 162,417,339,63 186,581,292,77
-	10 11 12 13 14 15 16 17 1 2 3 3 4 5 6 7 7 8 9	LANGTANG NORTH LANGTANG SOUTH MANGU MIKANG PANKSHIN QUAN-PAN RIYOM SHENDAM WASE AHOADA AHOADA AHOADA AHOADA WASE AHOADA AHOADA BONNY DEGEMA ELEME EMOHUA	111,959,079.30 106,209,412.17 146,742,077.46 98,794,446.35 131,892,497.59 131,701,737.42 104,080,757.67 132,617,789.21 140,906,991.39 2,104,651,808.59 93,753,392.90 117,137,583.31 107,908,284.72 115,189,931.88 106,925,075.19 106,907,208.19 115,862,951.08 112,249,282.81 107,066,365.28		4,444,07128 4,215,845,66 5,824,737,54 3,921,518,15 5,235,302,62 5,227,730,64 4,131,351,46 5,264,092,13 5,593,121,32 83,541,439,57 3,721,420,04 4,649,625,32 4,283,280,21 4,572,315,81 4,224,252,98 4,224,252,98 4,224,254,377 4,559,05,33 4,249,861,31	5,191,329,12 4,924,728,01 6,804,150,45 4,580,910,18 6,115,603,73 6,106,758,55 4,826,026,36 6,149,234,12 6,533,588,69 3,00 4,347,166,14 5,431,446,48 5,003,501,49 5,341,137,59 4,957,911,94 4,957,083,48 5,372,344,21 5,204,785,30 4,964,463,29	4.791,818,04 4.545,733,86 6.280,520,87 4.228,375,34 5,644,962,90 5,636,798,42 4,454,628,02 5,676,005,19 6,030,780,78 90,078,523,03 4,012,619,63 5,013,456,60 4,618,445,14 4,930,097,65 4,576,364,04 4,575,599,33 4,958,902,69 4,804,238,67 4,582,411,21	2,600,185,42 2,466,652,70 3,408,000,61 2,294,444,37 3,063,127,63 3,058,697,33 2,417,215,92 3,079,972,11 3,272,484,08 48,879,331,46 2,177,368,79 2,720,453,21 2,506,108,04 2,675,220,12 2,483,273,56 2,482,858,61 2,690,850,60 2,606,925,23 2,486,554,94	27,834,024.31 25,764,281.39 37,133,823.24 25,228,190.37 30,910,610.55 31,226,695,70 27,286,360.38 31,895,031.34 29,104,091.09 520,662,371.24 36,948,755,80 41,932,220.33 36,301,335,78 39,616,673,59 40,164,638,90 39,878,812.09 41,953,196,23 38,403,627,51 39,067,683,59	156,820,507,47 148,126,653,79 206,193,310,17 139,047,884,76 182,862,105,02 182,958,418,05 147,196,339,82 184,682,124,10 191,441,057,29 2,945,402,166,89 144,960,723,30 176,884,785,24 160,620,955,38 172,325,376,63 163,351,516,61 163,045,105,49 175,437,275,25 167,724,450,05 162,417,339,63
-	10 11 12 13 14 15 16 17 1 2 1 3 3 4 5 6 6 7 8 8 9 9 10	LANGTANG NORTH LANGTANG SOUTH MANGU MIKANG PANKSHIN QUAN-PAN RIYOM SHENDAM WASE AHOADA AHOADA AHOADA AHOADA AHOADA WEST AKUKUTORU ANDONI ASARITORU BONNY DEGEMA ELEME EMOHUA ETCHE	111,959,079.30 106,209,412.17 146,742,077.46 98,794,446.35 131,892,497.59 131,701,737.42 104,080,757.67 132,617,789,21 140,906,991.39 2,104,651,808,59 93,753,392,90 117,137,583,31 107,908,284,72 115,189,931,88 106,925,075.19 106,907,208,19 115,862,951,08 112,249,282,81 107,066,365,28 125,552,545,29		4,444,07128 4,215,845,66 5,824,737,54 3,921,518,15 5,235,302,62 5,227,730,64 4,131,351,46 5,264,092,13 5,593,121,32 83,541,439,57 3,721,420,04 4,649,625,32 4,283,280,21 4,572,315,81 4,244,252,98 4,243,543,77 4,559,033 4,249,86,131 4,983,646,38	5,191,329,12 4,924,728,01 6,804,150,45 4,580,910,18 6,115,603,73 6,106,758,55 4,826,026,36 6,149,234,12 6,533,588,693,00 4,347,166,14 5,431,446,48 5,003,501,49 5,341,137,59 4,957,911,94 4,957,083,48 5,372,344,21 5,204,785,30 4,964,63,29 5,821,632,23	4.791.818.04 4.545.733.86 6.280.520.87 4.228.375.34 5.644.962.90 5.636.798.42 4.454.628.02 5.676.005.19 6.030.780.78 90.078.523.03 4.012.619.63 5.013.456.60 4.618.445.14 4.930.097.65 4.575.599.33 4.955.599.33 4.955.599.33 4.958.902.69 4.804.238.67 4.582.411.21 5.373.614.67	2,600,185,42 2,466,652,70 3,408,000,61 2,294,444,37 3,063,127,63 3,058,697,33 2,417,215,92 3,079,972,11 3,272,484,08 48,879,331,46 2,177,368,79 2,720,453,21 2,506,108,04 2,675,220,12 2,483,273,56 2,482,858,61 2,690,850,60 2,606,925,23 2,486,554,94 2,915,885,87	27,834,024.31 25,764,281.39 37,133,823.24 25,228,190.37 30,910,610.55 31,226,695,70 27,286,360.38 31,895,031.34 29,104,091.09 520,662,371.24 36,948,755,80 41,932,220.33 36,301,335,78 39,616,673.59 40,164,638.90 39,878,812.00 41,953,196,23 38,403,627.51 39,067,683.59 41,933,968,32	156,820,507,47 148,126,653,79 206,193,310,17 139,047,884,76 182,862,105,02 182,958,418,05 147,196,339,82 184,682,124,10 191,441,057,29 2,945,402,166,89 144,960,723,30 176,884,785,24 160,620,955,38 172,325,376,63 163,351,516,61 163,045,105,49 175,437,275,25 167,724,450,05 162,417,339,63 186,581,292,77
PLATEAU TOTAL	10 11 12 13 14 15 16 17 1 2 1 1 2 3 3 4 4 5 6 7 7 8 9 9 10 11 11 12	LANGTANG NORTH LANGTANG SOUTH MANGU MIKANG PANKSHIN QUAN-PAN RIYOM SHENDAM WASE AHOADA AHOADA AHOADA AHOADA WEST AHOADA WEST AKUKUTORU BONNY DEGEMA ELEME EMOHUA ETCHE GONAKA IKWERRE	111,959,079.30 106,209,412.17 146,742,077.46 98,794,446.35 131,892,497.59 131,701,737.42 104,080,757.67 132,617,789,21 140,906,991.39 2,104,651,808.59 93,753,392.90 117,137,583.31 107,908,284,72 115,189,931.88 106,925,075.19 106,907,208.19 115,862,951.08 112,249,282.81 107,066,365.28 125,552,545.29 111,817,133.41 107,018,588.87		4,444,07128 4,215,845,66 5,824,737,54 3,921,518,15 5,235,302,62 5,227,730,64 4,131,351,46 5,264,092,13 5,593,121,32 83,541,439,57 3,721,420,04 4,649,625,32 4,283,280,21 4,572,315,81 4,244,252,98 4,243,543,77 4,559,030,44 4,455,590,53 4,249,861,31 4,983,64,38 4,438,436,92 4,247,964,88	5,191,329,12 4,924,728,01 6,804,150,45 4,580,910,18 6,115,603,73 6,106,758,55 4,826,026,36 6,149,234,12 6,533,588,693,00 4,347,166,14 5,431,446,48 5,003,501,49 5,341,137,59 4,957,911,94 4,957,083,48 5,372,344,21 5,204,785,30 4,964,463,29 5,821,632,23 5,184,747,36 4,962,247,99	4.791,818,04 4.545,733,86 6.280,520,87 4.228,375,34 5,644,962,90 5,636,798,42 4,454,628,02 5,676,005,19 6,030,780,78 90,078,523,03 4,012,619,63 5,013,456,60 4,618,445,14 4,930,097,65 4,576,364,04 4,575,599,33 4,958,902,69 4,804,238,67 4,582,411,21 5,373,614,67 4,785,742,79 4,580,366,40	2,600,185,42 2,466,652,70 3,408,000,61 2,294,444,37 3,063,127,63 3,058,697,33 2,417,215,92 3,079,972,11 3,272,484,08 48,879,331,46 2,177,368,79 2,720,453,21 2,506,108,04 2,675,220,12 2,483,273,56 2,482,858,61 2,690,850,60 2,606,925,23 2,486,554,94 2,915,885,87 2,556,888,81 2,556,888,81 2,485,445,36	27,834,024,31 25,764,281,39 37,133,822,24 25,228,190,37 30,910,61055 31,226,695,70 27,286,360,38 31,895,031,34 29,104,091,09 520,662,371,24 36,948,755,80 41,932,220,33 36,301,335,78 39,616,673,59 40,164,638,90 39,878,812,09 41,953,194,23 38,403,627,51 39,067,683,59 41,933,966,32 41,933,966,32 41,933,968,32 40,690,724,18 38,333,828,39	156,820,507,47 148,126,653,79 206,193,310,17 139,047,884,76 182,862,105,02 182,958,418,05 147,196,339,82 184,682,124,10 191,441,057,29 2,945,402,166,89 144,960,723,30 176,884,785,24 160,620,955,38 172,325,376,63 163,351,516,61 163,045,105,49 175,437,275,25 167,724,450,05 162,417,339,63 186,581,292,77 169,513,673,47 161,628,441,89
PLATEAU TOTAL	10 11 12 13 14 15 16 17 1 2 3 3 4 5 6 6 7 7 8 9 9 10 11 12 13	LANGTANG NORTH LANGTANG SOUTH MANGU MIKANG PANKSHIN QUAN-PAN RIYOM SHENDAM WASE AHOADA AHOADA WEST AKUKUTORU ANDONI ASARITORU BONNY DEGEMA ELEME EMOHUA ELEME EMOHUA ETCHE GONAKA IKWERRE KHANA	111,959,079.30 106,209,412,17 146,742,077,46 98,794,446,35 131,892,497,59 131,701,737,42 104,080,757,67 132,617,789,21 140,906,991,39 2,104,651,808,59 93,753,392,90 117,137,583,31 107,908,284,72 115,189,931,88 106,925,075,19 106,907,208,19 115,862,951,08 112,249,282,81 107,066,365,28 125,552,545,29 111,817,133,41 107,018,588,87 127,049,666,29		4,444,07128 4,215,845,66 5,824,737,54 3,921,518,15 5,235,302,62 5,227,730,64 4,131,351,46 5,264,092,13 5,593,121,32 83,541,439,57 3,721,420,04 4,649,625,32 4,283,280,21 4,572,315,81 4,244,252,98 4,243,543,77 4,559,030,44 4,455,590,53 4,249,861,31 4,983,643,88 4,438,456,92 4,247,964,88 5,043,072,67	5.191,329,12 4.924,728.01 6.804,150.45 4.580,910.18 6.115,603.73 6.106,758.55 4.826.026.36 6.149,234.12 6.533,588.63 97,588,693.00 4.347,166.14 5,431,446.48 5,003,501.49 5,341,137,59 4.957,911.94 4.957,083.48 5,372,344.21 5,204,785.30 4.964,463.29 5,821,632.23 5,184,747,36 4.962,247,99 5,891,050.88	4.791,818.04 4.545,733.86 6.280,520.87 4.228,375.34 5.644,962.90 5.636,798.42 4.454,628.02 5.676,005.19 6.030,780.78 90078,523.03 4.012,619.63 5.013,456,60 4.618,445.14 4.930,097.65 4.576,364.04 4.575,599.33 4.958,902,69 4.804,238,67 4.582,411.21 5.373,614.67 4.582,742.79 4.580,366,40 5.437,691.04	2,600,185,42 2,466,652,70 3,408,000,61 2,294,444,37 3,063,127,63 3,058,697,33 2,417,215,92 3,079,972,11 3,272,484,08 48,879,331,46 2,177,368,79 2,720,453,21 2,506,108,04 2,675,220,12 2,483,273,56 2,482,858,61 2,690,850,60 2,606,925,23 2,486,554,94 2,915,885,87 2,556,888,81 2,485,445,36 2,950,655,65	27,834,024,31 25,764,281,39 37,133,822,24 25,228,190,37 30,910,61055 31,226,695,70 27,286,360,38 31,895,031,34 29,104,091,09 520,662,371,24 36,948,755,80 41,932,220,33 36,301,335,78 39,616,673,59 40,164,638,90 39,878,812,09 41,953,196,23 38,403,627,51 39,067,683,59 41,933,966,32 40,690,724,18 38,333,828,39 44,632,084,18	156,820,507,47 148,126,653,79 206,193,310,17 139,047,884,76 182,862,105,02 182,958,418,05 147,196,339,82 184,682,124,10 191,441,057,29 2,945,402,166,89 144,960,723,30 176,884,785,24 160,620,955,38 172,325,376,63 163,351,516,61 163,045,105,49 175,437,275,25 167,724,450,05 162,417,339,63 186,581,292,77 169,513,673,47 161,628,441,89 191,004,220,71
PLATEAU TOTAL	10 11 12 13 14 15 16 17 1 2 1 1 2 3 3 4 4 5 6 7 7 8 9 9 10 11 11 12	LANGTANG NORTH LANGTANG SOUTH MANGU MIKANG PANKSHIN QUAN-PAN RIYOM SHENDAM WASE AHOADA AHOADA AHOADA AHOADA WEST AHOADA WEST AKUKUTORU BONNY DEGEMA ELEME EMOHUA ETCHE GONAKA IKWERRE	111,959,079.30 106,209,412.17 146,742,077.46 98,794,446.35 131,892,497.59 131,701,737.42 104,080,757.67 132,617,789,21 140,906,991.39 2,104,651,808.59 93,753,392,90 117,137,583,31 107,908,284,72 115,189,931.88 106,925,075,19 106,907,208,19 115,862,951.08 112,249,282,81 107,066,365,28 125,552,545,29 111,817,133,41 107,018,588,87		4,444,07128 4,215,845,66 5,824,737,54 3,921,518,15 5,235,302,62 5,227,730,64 4,131,351,46 5,264,092,13 5,593,121,32 83,541,439,57 3,721,420,04 4,649,625,32 4,283,280,21 4,572,315,81 4,244,252,98 4,243,543,77 4,559,030,44 4,455,590,53 4,249,861,31 4,983,64,38 4,438,436,92 4,247,964,88	5,191,329,12 4,924,728,01 6,804,150,45 4,580,910,18 6,115,603,73 6,106,758,55 4,826,026,36 6,149,234,12 6,533,588,693,00 4,347,166,14 5,431,446,48 5,003,501,49 5,341,137,59 4,957,911,94 4,957,083,48 5,372,344,21 5,204,785,30 4,964,463,29 5,821,632,23 5,184,747,36 4,962,247,99	4.791,818,04 4.545,733,86 6.280,520,87 4.228,375,34 5,644,962,90 5,636,798,42 4,454,628,02 5,676,005,19 6,030,780,78 90,078,523,03 4,012,619,63 5,013,456,60 4,618,445,14 4,930,097,65 4,576,364,04 4,575,599,33 4,958,902,69 4,804,238,67 4,582,411,21 5,373,614,67 4,785,742,79 4,580,366,40	2,600,185,42 2,466,652,70 3,408,000,61 2,294,444,37 3,063,127,63 3,058,697,33 2,417,215,92 3,079,972,11 3,272,484,08 48,879,331,46 2,177,368,79 2,720,453,21 2,506,108,04 2,675,220,12 2,483,273,56 2,482,858,61 2,690,850,60 2,606,925,23 2,486,554,94 2,915,885,87 2,556,888,81 2,556,888,81 2,485,445,36	27,834,024,31 25,764,281,39 37,133,822,24 25,228,190,37 30,910,61055 31,226,695,70 27,286,360,38 31,895,031,34 29,104,091,09 520,662,371,24 36,948,755,80 41,932,220,33 36,301,335,78 39,616,673,59 40,164,638,90 39,878,812,09 41,953,194,23 38,403,627,51 39,067,683,59 41,933,966,32 41,933,966,32 41,933,968,32 40,690,724,18 38,333,828,39	156,820,507,47 148,126,653,79 206,193,310,17 139,047,884,76 182,862,105,02 182,958,418,05 147,196,339,82 184,682,124,10 191,441,057,29 2,945,402,166,89 144,960,723,30 176,884,785,24 160,620,955,38 172,325,376,63 163,351,516,61 163,045,105,49 175,437,275,25 167,724,450,05 162,417,339,63 186,581,292,77 169,513,673,47 161,628,441,89
PLATEAU TOTAL	10 11 12 13 14 15 16 17 1 2 3 3 4 5 6 6 7 7 8 9 9 10 11 12 13	LANGTANG NORTH LANGTANG SOUTH MANGU MIKANG PANKSHIN QUAN-PAN RIYOM SHENDAM WASE AHOADA AHOADA WEST AKUKUTORU ANDONI ASARITORU BONNY DEGEMA ELEME EMOHUA ELEME EMOHUA ETCHE GONAKA IKWERRE KHANA	111,959,079.30 106,209,412,17 146,742,077,46 98,794,446,35 131,892,497,59 131,701,737,42 104,080,757,67 132,617,789,21 140,906,991,39 2,104,651,808,59 93,753,392,90 117,137,583,31 107,908,284,72 115,189,931,88 106,925,075,19 106,907,208,19 115,862,951,08 112,249,282,81 107,066,365,28 125,552,545,29 111,817,133,41 107,018,588,87 127,049,666,29		4,444,07128 4,215,845,66 5,824,737,54 3,921,518,15 5,235,302,62 5,227,730,64 4,131,351,46 5,264,092,13 5,593,121,32 83,541,439,57 3,721,420,04 4,649,625,32 4,283,280,21 4,572,315,81 4,244,252,98 4,243,543,77 4,559,030,44 4,455,590,53 4,249,861,31 4,983,643,88 4,438,456,92 4,247,964,88 5,043,072,67	5.191,329,12 4.924,728.01 6.804,150.45 4.580,910.18 6.115,603.73 6.106,758.55 4.826.026.36 6.149,234.12 6.533,588.63 97,588,693.00 4.347,166.14 5,431,446.48 5,003,501.49 5,341,137,59 4.957,911.94 4.957,083.48 5,372,344.21 5,204,785.30 4.964,463.29 5,821,632.23 5,184,747,36 4.962,247,99 5,891,050.88	4.791,818.04 4.545,733.86 6.280,520.87 4.228,375.34 5.644,962.90 5.636,798.42 4.454,628.02 5.676,005.19 6.030,780.78 90078,523.03 4.012,619.63 5.013,456,60 4.618,445.14 4.930,097.65 4.576,364.04 4.575,599.33 4.958,902,69 4.804,238,67 4.582,411.21 5.373,614.67 4.582,742.79 4.580,366,40 5.437,691.04	2,600,185,42 2,466,652,70 3,408,000,61 2,294,444,37 3,063,127,63 3,058,697,33 2,417,215,92 3,079,972,11 3,272,484,08 48,879,331,46 2,177,368,79 2,720,453,21 2,506,108,04 2,675,220,12 2,483,273,56 2,482,858,61 2,690,850,60 2,606,925,23 2,486,554,94 2,915,885,87 2,556,888,81 2,485,445,36 2,950,655,65	27,834,024,31 25,764,281,39 37,133,822,24 25,228,190,37 30,910,61055 31,226,695,70 27,286,360,38 31,895,031,34 29,104,091,09 520,662,371,24 36,948,755,80 41,932,220,33 36,301,335,78 39,616,673,59 40,164,638,90 39,878,812,09 41,953,196,23 38,403,627,51 39,067,683,59 41,933,966,32 40,690,724,18 38,333,828,39 44,632,084,18	156,820,507,47 148,126,653,79 206,193,310,17 139,047,884,76 182,862,105,02 182,958,418,05 147,196,339,82 184,682,124,10 191,441,057,29 2,945,402,166,89 144,960,723,30 176,884,785,24 160,620,955,38 172,325,376,63 163,351,516,61 163,045,105,49 175,437,275,25 167,724,450,05 162,417,339,63 186,581,292,77 169,513,673,47 161,628,441,89 191,004,220,71
PLATEAU TOTAL	10 11 12 13 14 15 16 17 1 2 3 3 4 5 6 6 7 7 8 9 9 10 11 12 13 14 12 13 14 15	LANGTANG NORTH LANGTANG SOUTH MANGU MIKANG PANKSHIN QUAN-PAN RIYOM SHENDAM WASE AHOADA WASE AHOADA AHOADA WEST AKUKUTORU ANDONI ASARITORU BONNY DEGEMA ELEME EMOHUA ELEME EMOHUA ETCHE GONAKA IKWERRE KHANA OBIO/AKPOR OBUA/ODUAL	111,959,079.30 106,209,412,17 146,742,077,46 98,794,446,35 131,892,497,59 131,701,737,42 104,080,757,67 132,617,789,21 140,906,991,39 2,104,651,808,59 93,753,392,90 117,137,583,31 107,908,284,72 115,189,931,88 106,925,075,19 106,907,208,19 115,862,951,08 112,249,282,81 107,066,365,28 125,552,545,29 111,817,133,41 107,018,588,87 127,049,666,29 155,586,095,91 125,611,389,44		4,444,07128 4,215,845,66 5,824,737,54 3,921,518,15 5,235,302,62 5,227,730,64 4,131,351,46 5,569,3121,32 83,541,439,57 3,721,420,04 4,649,625,32 4,283,280,21 4,572,315,81 4,244,252,98 4,243,543,77 4,559,030,44 4,455,590,53 4,249,861,31 4,983,646,38 4,438,436,92 4,247,964,88 5,043,072,67 6,175,789,45 4,985,982,13	5,191,329,12 4,924,728,01 6,804,150,45 4,580,910,18 6,115,603,73 6,106,758,55 4,826,026,36 6,149,234,12 6,533,588,63 97,588,693,00 4,347,166,14 5,431,446,48 5,003,501,49 5,341,137,59 4,957,911,94 4,957,083,48 5,372,344,21 5,204,785,30 4,964,463,29 5,821,632,23 5,184,747,36 4,962,247,99 5,891,050,88 7,214,230,73 5,824,360,73	4.791,818.04 4.545,733.86 6.280,520.87 4.228,375.34 5.644,962.90 5.636,798.42 4.454,628.02 5.676,005.19 6.030,780,78 90,078,523,03 4.012,619.63 4.012,619.63 4.012,619.63 4.576,364.04 4.575,599,33 4.958,902,69 4.804,238,67 4.582,411.21 5.373,6146,7 4.582,742,79 4.580,366,40 5.437,691.04 6.659,042,44 5.376,513.20	2,600,185,42 2,466,652,70 3,408,000,61 2,294,444,37 3,063,127,63 3,058,697,33 2,417,215,92 3,079,972,11 3,272,484,08 48,879,331,46 2,177,368,79 2,270,453,21 2,506,108,04 2,675,220,12 2,483,273,56 2,482,858,61 2,690,850,60 2,666,925,23 2,486,554,94 2,915,885,87 2,596,888,81 2,495,445,36 2,950,655,65 3,613,397,87 2,917,252,50	27,834,024,31 25,764,281,39 37,133,822,24 25,228,190,37 30,910,61055 31,226,695,70 27,286,360,38 31,895,031,34 29,104,091,09 520,662,371,24 36,948,755,80 41,932,220,33 36,301,335,78 39,616,673,59 40,164,638,90 39,878,812,09 41,953,196,23 38,403,627,51 39,067,683,59 41,933,966,32 40,690,724,18 38,333,828,39 44,632,084,18 54,913,410,68 43,955,249,67	156,820,507,47 148,126,653,79 206,193,310,17 139,047,884,76 182,862,105,02 182,958,418,05 147,196,339,82 184,682,124,10 191,441,057,29 2,945,402,166,89 144,960,723,30 176,884,785,24 160,620,955,38 172,325,376,63 163,351,516,61 163,045,105,49 175,437,275,25 167,724,450,05 162,417,339,63 186,581,292,77 169,513,673,47 161,628,441,89 191,004,220,71 234,161,967,06 188,670,367,87
PLATEAU TOTAL	10 11 12 13 14 15 16 17 2 3 3 4 5 5 6 6 7 7 8 9 9 10 11 12 13 14 15 15 16	LANGTANG NORTH LANGTANG SOUTH MANGU MIKANG PANKSHIN QUAN-PAN RIYOM SHENDAM WASE AHOADA WASE AHOADA WASE AHOADA WASE AHOADA WASE AHOADA WASE AHOADA WASE AHOADA WASE AHOADA WASE AHOADA WASE AHOADA MICA AHOADA WASE AHOADA AHOADA WASE AHOADA AHOADA MICA AHOADA MICA AHOADA MICA AHOADA A	111,959,079.30 106,209,41217 146,742,077.46 98,794,446.35 131,892,497.59 131,701,737.42 104,080,757.67 132,617,789,21 140,906,991.39 2,104,651,808.59 93,753,392.90 117,137,583,31 107,908,284,72 115,189,931.88 106,925,075,19 106,907,208,19 115,862,951.08 112,249,282,81 107,046,365,28 125,552,545,29 111,817,133,41 107,018,588,87 127,049,666,29 155,586,095,91 125,611,389,44 126,752,905,81		4,444,07128 4,215,845,66 5,824,737,54 3,921,518,15 5,235,302,62 5,227,730,64 4,131,351,46 5,569,312,132 83,541,43957 3,721,420,04 4,649,625,32 4,283,280,21 4,257,2315,81 4,244,252,98 4,243,543,77 4,559,030,44 4,455,590,53 4,249,861,31 4,983,646,38 4,438,436,92 4,247,964,88 5,043,072,67 6,175,789,45 4,985,982,13 5,031,293,15	5,191,329,12 4,924,728,01 6,804,15045 4,580,910,18 6,115,003,73 6,106,758,55 4,826,026,36 6,149,234,12 6,533,588,63 97,588,693,00 4,347,166,14 5,431,446,48 5,003,501,49 5,341,437,166,14 5,341,446,48 5,003,501,49 5,341,437,59 4,957,911,94 4,957,083,48 5,372,344,21 5,204,785,30 4,964,463,29 5,821,632,23 5,184,747,36 4,962,247,99 5,891,050,88 7,214,230,73 5,824,360,73 5,827,290,66	4.791,818.04 4.545,733.86 6.280,520.87 4.228,375.34 5.644,962.90 5.636,798.42 4.454,628.02 5.676,005.19 6.030,780,78 90,078,523,03 4.012,619.63 5.013,456,60 4.618,445.14 4.930,097,65 4.576,364,04 4.575,599,33 4.958,902,69 4.804,238,67 4.582,411,21 5.373,614,67 4.587,742,79 4.580,366,40 5.437,691,04 6.659,042,44 5.376,133,20 5.424,989,78	2,600,185,42 2,466,652,70 3,408,000,61 2,294,444,37 3,063,127,63 3,058,697,33 2,417,215,92 3,079,972,11 3,272,484,08 48,879,331,46 2,177,368,79 2,270,453,21 2,506,108,04 2,675,220,12 2,483,273,56 2,482,858,61 2,690,850,60 2,666,925,23 2,486,554,94 2,915,885,87 2,596,888,81 2,485,445,36 2,950,655,65 3,613,397,87 2,917,252,50 2,943,763,56	27,834,024,31 25,764,281,39 37,133,822,24 25,228,190,37 30,910,610,55 31,226,695,70 27,286,360,38 31,895,031,34 29,104,091,09 520,662,371,24 36,948,755,80 41,932,220,33 36,301,335,78 39,616,673,59 40,164,638,90 39,878,812,09 41,953,196,23 38,403,627,51 39,067,683,59 41,933,968,32 40,690,724,18 38,333,828,39 44,632,084,18 54,913,410,68 43,955,249,67 44,016,851,32	156,820,507,47 148,126,653,79 206,193,310,17 139,047,884,76 182,862,105,02 182,958,418,05 147,196,339,82 184,682,124,10 191,441,057,29 2,945,402,166,89 144,960,723,30 176,884,785,24 160,620,955,38 172,325,376,63 163,351,516,61 163,045,105,49 175,437,275,25 167,724,450,05 162,417,339,63 186,581,292,77 169,513,673,47 161,628,441,89 191,004,220,71 234,161,967,06 188,670,367,87
PLATEAU TOTAL	10 11 12 13 14 15 16 17 1 2 3 3 4 5 6 6 7 7 8 9 9 10 11 12 13 14 12 13 14 15	LANGTANG NORTH LANGTANG SOUTH MANGU MIKANG PANKSHIN QUAN-PAN RIYOM SHENDAM WASE AHOADA WASE AHOADA AHOADA WEST AKUKUTORU ANDONI ASARITORU BONNY DEGEMA ELEME EMOHUA ELEME EMOHUA ETCHE GONAKA IKWERRE KHANA OBIO/AKPOR OBUA/ODUAL	111,959,079.30 106,209,412,17 146,742,077,46 98,794,446,35 131,892,497,59 131,701,737,42 104,080,757,67 132,617,789,21 140,906,991,39 2,104,651,808,59 93,753,392,90 117,137,583,31 107,908,284,72 115,189,931,88 106,925,075,19 106,907,208,19 115,862,951,08 112,249,282,81 107,066,365,28 125,552,545,29 111,817,133,41 107,018,588,87 127,049,666,29 155,586,095,91 125,611,389,44		4,444,07128 4,215,845,66 5,824,737,54 3,921,518,15 5,235,302,62 5,227,730,64 4,131,351,46 5,569,3121,32 83,541,439,57 3,721,420,04 4,649,625,32 4,283,280,21 4,572,315,81 4,244,252,98 4,243,543,77 4,559,030,44 4,455,590,53 4,249,861,31 4,983,646,38 4,438,436,92 4,247,964,88 5,043,072,67 6,175,789,45 4,985,982,13	5,191,329,12 4,924,728,01 6,804,150,45 4,580,910,18 6,115,603,73 6,106,758,55 4,826,026,36 6,149,234,12 6,533,588,63 97,588,693,00 4,347,166,14 5,431,446,48 5,003,501,49 5,341,137,59 4,957,911,94 4,957,083,48 5,372,344,21 5,204,785,30 4,964,463,29 5,821,632,23 5,184,747,36 4,962,247,99 5,891,050,88 7,214,230,73 5,824,360,73	4.791,818.04 4.545,733.86 6.280,520.87 4.228,375.34 5.644,962.90 5.636,798.42 4.454,628.02 5.676,005.19 6.030,780,78 90,078,523,03 4.012,619.63 4.012,619.63 4.012,619.63 4.576,364.04 4.575,599,33 4.958,902,69 4.804,238,67 4.582,411.21 5.373,6146,7 4.582,742,79 4.580,366,40 5.437,691.04 6.659,042,44 5.376,513.20	2,600,185,42 2,466,652,70 3,408,000,61 2,294,444,37 3,063,127,63 3,058,697,33 2,417,215,92 3,079,972,11 3,272,484,08 48,879,331,46 2,177,368,79 2,270,453,21 2,506,108,04 2,675,220,12 2,483,273,56 2,482,858,61 2,690,850,60 2,666,925,23 2,486,554,94 2,915,885,87 2,596,888,81 2,495,445,36 2,950,655,65 3,613,397,87 2,917,252,50	27,834,024,31 25,764,281,39 37,133,822,24 25,228,190,37 30,910,61055 31,226,695,70 27,286,360,38 31,895,031,34 29,104,091,09 520,662,371,24 36,948,755,80 41,932,220,33 36,301,335,78 39,616,673,59 40,164,638,90 39,878,812,09 41,953,196,23 38,403,627,51 39,067,683,59 41,933,966,32 40,690,724,18 38,333,828,39 44,632,084,18 54,913,410,68 43,955,249,67	156,820,507,47 148,126,653,79 206,193,310,17 139,047,884,76 182,862,105,02 182,958,418,05 147,196,339,82 184,682,124,10 191,441,057,29 2,945,402,166,89 144,960,723,30 176,884,785,24 160,620,955,38 172,325,376,63 163,351,516,61 163,045,105,49 175,437,275,25 167,724,450,05 162,417,339,63 186,581,292,77 169,513,673,47 161,628,441,89 191,004,220,71 234,161,967,06 188,670,367,87
PLATEAU TOTAL	10 11 12 13 14 15 16 17 2 3 3 4 5 5 6 6 7 7 8 9 9 10 11 12 13 14 15 15 16	LANGTANG NORTH LANGTANG SOUTH MANGU MIKANG PANKSHIN QUAN-PAN RIYOM SHENDAM WASE AHOADA WASE AHOADA WASE AHOADA WASE AHOADA WASE AHOADA WASE AHOADA WASE AHOADA WASE AHOADA WASE AHOADA WASE AHOADA MICA AHOADA WASE AHOADA AHOADA WASE AHOADA AHOADA MICA AHOADA MICA AHOADA MICA AHOADA A	111,959,079.30 106,209,41217 146,742,077.46 98,794,446.35 131,892,497.59 131,701,737.42 104,080,757.67 132,617,789,21 140,906,991.39 2,104,651,808.59 93,753,392.90 117,137,583,31 107,908,284,72 115,189,931.88 106,925,075,19 106,907,208,19 115,862,951.08 112,249,282,81 107,046,365,28 125,552,545,29 111,817,133,41 107,018,588,87 127,049,666,29 155,586,095,91 125,611,389,44 126,752,905,81		4,444,07128 4,215,845,66 5,824,737,54 3,921,518,15 5,235,302,62 5,227,730,64 4,131,351,46 5,569,312,132 83,541,43957 3,721,420,04 4,649,625,32 4,283,280,21 4,257,2315,81 4,244,252,98 4,243,543,77 4,559,030,44 4,455,590,53 4,249,861,31 4,983,646,38 4,438,436,92 4,247,964,88 5,043,072,67 6,175,789,45 4,985,982,13 5,031,293,15	5,191,329,12 4,924,728,01 6,804,15045 4,580,910,18 6,115,003,73 6,106,758,55 4,826,026,36 6,149,234,12 6,533,588,63 97,588,693,00 4,347,166,14 5,431,446,48 5,003,501,49 5,341,437,166,14 5,341,446,48 5,003,501,49 5,341,437,59 4,957,911,94 4,957,083,48 5,372,344,21 5,204,785,30 4,964,463,29 5,821,632,23 5,184,747,36 4,962,247,99 5,891,050,88 7,214,230,73 5,824,360,73 5,827,290,66	4.791,818.04 4.545,733.86 6.280,520.87 4.228,375.34 5.644,962.90 5.636,798.42 4.454,628.02 5.676,005.19 6.030,780,78 90,078,523,03 4.012,619.63 5.013,456,60 4.618,445.14 4.930,097,65 4.576,364,04 4.575,599,33 4.958,902,69 4.804,238,67 4.582,411,21 5.373,614,67 4.587,742,79 4.580,366,40 5.437,691,04 6.659,042,44 5.376,133,20 5.424,989,78	2,600,185,42 2,466,652,70 3,408,000,61 2,294,444,37 3,063,127,63 3,058,697,33 2,417,215,92 3,079,972,11 3,272,484,08 48,879,331,46 2,177,368,79 2,270,453,21 2,506,108,04 2,675,220,12 2,483,273,56 2,482,858,61 2,690,850,60 2,666,925,23 2,486,554,94 2,915,885,87 2,596,888,81 2,485,445,36 2,950,655,65 3,613,397,87 2,917,252,50 2,943,763,56	27,834,024,31 25,764,281,39 37,133,822,24 25,228,190,37 30,910,610,55 31,226,695,70 27,286,360,38 31,895,031,34 29,104,091,09 520,662,371,24 36,948,755,80 41,932,220,33 36,301,335,78 39,616,673,59 40,164,638,90 39,878,812,09 41,953,196,23 38,403,627,51 39,067,683,59 41,933,968,32 40,690,724,18 38,333,828,39 44,632,084,18 54,913,410,68 43,955,249,67 44,016,851,32	156,820,507,47 148,126,653,79 206,193,310,17 139,047,884,76 182,862,105,02 182,958,418,05 147,196,339,82 184,682,124,10 191,441,057,29 2,945,402,166,89 144,960,723,30 176,884,785,24 160,620,955,38 172,325,376,63 163,351,516,61 163,045,105,49 175,437,275,25 167,724,450,05 162,417,339,63 186,581,292,77 169,513,673,47 161,628,441,89 191,004,220,71 234,161,967,06 188,670,367,87
PLATEAU TOTAL	10 11 12 13 13 14 15 16 17 2 3 3 4 5 6 7 8 9 10 11 12 13 14 15 16 17 12 13 14 15 16 17 12 13 14 15 16 17 17 18 19 19 19 10 10 10 10 10 10 10 10 10 10	LANGTANG NORTH LANGTANG SOUTH MANGU MIKANG PANKSHIN QUAN-PAN RIYOM SHENDAM WASE AHOADA WASE AHOADA AHOADA WEST AKUKUTORU ANDONI ASARITORU BONNY DEGEMA ELEME EMOHUA EELEME EMOHUA ETCHE GONAKA RITCHE GONAKA OBIO/AKPOR OBUA/ODUAL OGBUA/GDBLO OGU/BOLO	111.959,079.30 106,209,412.17 146,742,077.46 98,794,446.35 131,892,497.59 131,701,737.42 104,080,757.67 132,617,789,21 140,906,991.39 2,104,651,808.59 93,753,392.90 117,137,583,31 107,908,284,72 115,189,931.88 106,925,075,19 106,907,208,19 115,862,951.08 112,249,282,81 107,046,365,28 125,552,545,29 111,817,133,41 107,018,588,87 127,049,666,29 155,586,095,91 125,611,389,44 126,752,905,81 87,084,908,06 107,158,351,35		4,444,07128 4,215,845,66 5,824,737,54 3,921,518,15 5,235,302,62 5,227,730,64 4,131,351,46 5,264,092,13 5,593,121,32 83,541,43957 3,721,420,04 4,649,625,32 4,283,280,21 4,253,283 4,242,52,98 4,243,543,77 4,559,030,44 4,455,590,53 4,242,861,31 4,498,646,38 4,438,46,92 4,247,964,88 5,043,072,67 6,175,789,45 4,985,982,13 5,031,293,15 3,456,723,13 4,255,512,58	5.191.329.12 5.191.329.12 4.924.728.01 6.804.15045 4.580.910.18 6.115,003.73 6.106.758.55 4.826.026.36 6.149.234.12 6.533.588.63 97.588,693.00 4.347,166.14 5.431.446.48 5.003.501.49 5.341.437.59 4.957,911.94 4.957,083.48 5.372,344.21 5.204,785.30 4.964.463.29 5.821,632.23 5.184.747.36 4.962.247.99 5.891.050.88 7.214.230.73 5.824.360.73 5.824.360.73 5.877,290.66 4.037,961.21 4.968,728.51	4.791,818.04 4.545,733.86 6.280,520.87 4.228,375.34 5.644,962.90 5.636,798.42 4.454,628.02 5.676,005.19 6.030,780,78 90,078,522,03 4.012,619.63 5.013,456,60 4.618,445.14 4.930,097,65 4.576,364,00 4.575,599,33 4.958,902,69 4.804,238,67 4.582,411,21 5.373,614,67 4.587,42,79 4.580,366,40 5.437,691,04 6.659,042,44 5.376,133,20 5.424,989,78 3.727,210,30 4.586,348,19	2,600,185,42 2,466,652,70 3,408,000,61 2,294,443,37 3,063,127,63 3,058,697,33 2,417,215,92 3,079,972,11 3,272,484,08 48,879,331,46 2,177,368,79 2,270,453,21 2,506,108,04 2,675,220,12 2,483,273,56 2,482,858,61 2,690,850,60 2,666,925,23 2,486,554,94 2,915,885,87 2,596,888,81 2,485,445,36 2,2950,655,65 3,613,397,87 2,917,252,50 2,943,763,56 2,022,497,06 2,488,691,27	27,834,024,31 25,764,281,39 37,133,822,24 25,228,190,37 30,910,610,55 31,226,695,70 27,286,360,38 31,895,031,34 29,104,091,09 520,662,371,24 36,948,755,80 41,932,220,33 36,301,335,78 39,616,673,59 40,104,638,70 39,878,812,09 41,953,196,23 38,403,627,51 39,067,683,59 41,933,968,32 40,690,724,18 38,333,828,39 44,632,084,18 54,913,410,68 43,955,249,67 44,016,851,32 31,399,544,66 40,280,729,67	156,820,507,47 148,126,653,79 206,193,310,17 139,047,884,76 182,862,105,02 182,958,418,05 147,196,339,82 184,682,124,10 191,441,057,29 2,945,402,166,89 144,960,723,30 176,884,785,24 160,620,955,38 172,325,376,63 163,351,516,61 163,045,105,49 175,437,275,25 167,724,450,05 162,417,339,63 186,581,292,77 169,513,673,47 161,628,441,89 191,004,220,71 234,161,967,06 188,670,367,87 190,047,094,27
PLATEAU TOTAL	10 11 12 13 13 14 15 16 17 2 3 3 4 5 5 6 6 7 7 8 9 9 10 11 12 13 14 15 16 17 11 12 13 14 11 15 16 16 17 17 10 10 10 10 10 10 10 10 10 10 10 10 10	LANGTANG NORTH LANGTANG SOUTH MANGU MIKANG PANKSHIN QUAN-PAN RIYOM SHENDAM WASE AHOADA WASE AHOADA WEST AKUKUTORU AHOADA WEST AKUKUTORU ANDONI ASARITORU BONNY DEGEMA ELEME EMOHUA EELEME EMOHUA ETCHE GONAKA RETCHE GONAKA OBIO/AKPOR OBUA/ODUAL OGBU/BOLO OGU/BOLO OGU/BOLO	111.959,079.30 106,209,41217 146,742,077.46 98,794,446.35 131,892,497.59 131,701,737.42 140,080,757.67 132,617,789,21 140,906,991.39 2,104,651,808,59 93,753,392.90 117,137,583,31 107,908,284,72 115,189,931.88 106,925,075,19 106,907,208,19 115,862,951.08 112,249,282,81 107,066,365,28 125,552,545,29 111,817,133,41 107,018,588,87 127,049,666,29 155,586,095,91 125,611,389,44 126,752,905,81 87,084,908,06 107,158,351,35 84,933,559,01		4,444,07128 4,215,845,66 5,824,737,54 3,921,518,15 5,235,302,62 5,227,730,64 4,131,351,46 5,264,092,13 5,593,121,32 83,541,43957 3,721,420,04 4,649,625,32 4,283,280,21 4,252,315,81 4,244,252,98 4,243,543,77 4,559,030,44 4,455,590,53 4,242,861,31 4,498,646,38 4,438,46,92 4,247,964,88 5,043,072,67 6,175,789,45 4,985,982,13 5,031,293,15 3,456,723,13	5,191,329,12 4,924,728,01 6,804,15045 4,580,910,18 6,115,003,73 6,106,758,55 4,826,026,36 6,149,234,12 6,533,588,63 97,588,693,00 4,347,166,14 5,431,446,48 5,003,501,49 5,341,437,166,14 5,341,446,48 5,003,501,49 5,341,437,59 4,957,911,94 4,957,083,48 5,372,344,21 5,204,785,30 4,964,463,29 5,821,632,23 5,184,747,36 4,962,247,99 5,891,050,88 7,214,230,73 5,824,360,73 5,877,290,66 4,037,961,21	4.791,818.04 4.545,733.86 6.280,520.87 4.228,375.34 5.644,962.90 5.636,798.42 4.454,628.02 5.676,005.19 6.030,780,78 90,078,523,03 4.012,619.63 5.013,456,60 4.618,445.14 4.930,097,65 4.4576,364,04 4.575,599,33 4.958,902,69 4.804,238,67 4.582,411,21 5.373,614,67 4.587,742,79 4.580,366,40 5.437,691,04 6.659,042,44 5.376,133,20 5.424,989,78 3.727,210,30	2,600,185,42 2,466,652,70 3,408,000,61 2,294,444,37 3,063,127,63 3,058,697,33 2,417,215,92 3,079,972,11 3,272,484,08 48,879,331,46 2,177,368,79 2,270,453,21 2,506,108,04 2,675,220,12 2,483,273,56 2,482,858,61 2,690,850,60 2,666,925,23 2,486,554,94 2,915,885,87 2,596,888,81 2,485,445,36 2,950,655,65 3,613,397,87 2,917,252,50 2,943,763,56 2,022,497,06	27,834,024,31 25,764,281,39 37,133,822,24 25,228,190,37 30,910,610,55 31,226,695,70 27,286,360,38 31,895,031,34 29,104,091,09 520,662,371,24 36,948,755,80 41,932,220,33 36,301,335,78 39,616,673,59 40,164,638,90 39,878,812,09 41,953,196,23 38,403,627,51 39,067,683,59 41,933,968,32 40,690,724,18 38,333,828,39 44,632,084,18 54,913,410,68 43,955,249,67 44,016,851,32 31,399,544,66	156,820,507,47 148,126,653,79 206,193,310,17 139,047,88,76 182,862,105,02 182,958,418,05 147,196,339,82 184,682,124,10 191,441,057,29 2,945,402,166,89 144,960,723,30 176,884,785,24 160,620,955,38 172,325,376,63 163,351,516,61 163,045,105,49 175,437,275,25 167,724,450,05 162,417,339,63 186,581,292,77 169,513,673,47 161,628,44189 191,004,220,71 234,161,927,06 188,670,367,87 190,004,209,427 131,728,844,41
PLATEAU TOTAL	10 11 12 13 13 14 15 16 17 2 3 3 4 5 6 7 8 9 10 11 12 13 14 15 16 17 12 13 14 15 16 17 12 13 14 15 16 17 17 18 19 19 19 10 10 10 10 10 10 10 10 10 10	LANGTANG NORTH LANGTANG SOUTH MANGU MIKANG PANKSHIN QUAN-PAN RIYOM SHENDAM WASE AHOADA WASE AHOADA AHOADA WEST AKUKUTORU ANDONI ASARITORU BONNY DEGEMA ELEME EMOHUA EELEME EMOHUA ETCHE GONAKA RITCHE GONAKA OBIO/AKPOR OBUA/ODUAL OGBUA/GDBLO OGU/BOLO	111.959,079.30 106,209,412.17 146,742,077.46 98,794,446.35 131,892,497.59 131,701,737.42 104,080,757.67 132,617,789,21 140,906,991.39 2,104,651,808.59 93,753,392.90 117,137,583,31 107,908,284,72 115,189,931.88 106,925,075,19 106,907,208,19 115,862,951.08 112,249,282,81 107,046,365,28 125,552,545,29 111,817,133,41 107,018,588,87 127,049,666,29 155,586,095,91 125,611,389,44 126,752,905,81 87,084,908,06 107,158,351,35		4,444,07128 4,215,845,66 5,824,737,54 3,921,518,15 5,235,302,62 5,227,730,64 4,131,351,46 5,264,092,13 5,593,121,32 83,541,43957 3,721,420,04 4,649,625,32 4,283,280,21 4,253,283 4,242,52,98 4,243,543,77 4,559,030,44 4,455,590,53 4,242,861,31 4,498,646,38 4,438,46,92 4,247,964,88 5,043,072,67 6,175,789,45 4,985,982,13 5,031,293,15 3,456,723,13 4,255,512,58	5.191.329.12 5.191.329.12 4.924.728.01 6.804.15045 4.580.910.18 6.115,003.73 6.106.758.55 4.826.026.36 6.149.234.12 6.533.588.63 97.588,693.00 4.347,166.14 5.431.446.48 5.003.501.49 5.341.437.59 4.957,911.94 4.957,083.48 5.372,344.21 5.204,785.30 4.964.463.29 5.821,632.23 5.184.747.36 4.962.247.99 5.891.050.88 7.214.230.73 5.824.360.73 5.824.360.73 5.877,290.66 4.037,961.21 4.968,728.51	4.791,818.04 4.545,733.86 6.280,520.87 4.228,375.34 5.644,962.90 5.636,798.42 4.454,628.02 5.676,005.19 6.030,780,78 90,078,522,03 4.012,619.63 5.013,456,60 4.618,445.14 4.930,097,65 4.576,364,04 4.575,599,33 4.958,902,69 4.804,238,67 4.582,411,21 5.373,614,67 4.587,42,79 4.580,366,40 5.437,691,04 6.659,042,44 5.376,133,20 5.424,989,78 3.727,210,30 4.586,348,19	2,600,185,42 2,466,652,70 3,408,000,61 2,294,443,37 3,063,127,63 3,058,697,33 2,417,215,92 3,079,972,11 3,272,484,08 48,879,331,46 2,177,368,79 2,270,453,21 2,506,108,04 2,675,220,12 2,483,273,56 2,482,858,61 2,690,850,60 2,666,925,23 2,486,554,94 2,915,885,87 2,596,888,81 2,485,445,36 2,2950,655,65 3,613,397,87 2,917,252,50 2,943,763,56 2,022,497,06 2,488,691,27	27,834,024,31 25,764,281,39 37,133,822,24 25,228,190,37 30,910,610,55 31,226,695,70 27,286,360,38 31,895,031,34 29,104,091,09 520,662,371,24 36,948,755,80 41,932,220,33 36,301,335,78 39,616,673,59 40,104,638,70 39,878,812,09 41,953,196,23 38,403,627,51 39,067,683,59 41,933,968,32 40,690,724,18 38,333,828,39 44,632,084,18 54,913,410,68 43,955,249,67 44,016,851,32 31,399,544,66 40,280,729,67	156,820,507,47 148,126,653,79 206,193,310,17 139,047,884,76 182,862,105,02 182,958,418,05 147,196,339,82 184,682,124,10 191,441,057,29 2,945,402,166,89 144,960,723,30 176,884,785,24 160,620,955,38 172,325,376,63 163,351,516,61 163,045,105,49 175,437,275,25 167,724,450,05 162,417,339,63 186,581,292,77 169,513,673,47 161,628,441,89 191,004,220,71 234,161,967,06 188,670,367,87 190,047,094,27
PLATEAU TOTAL	10 11 12 13 13 14 15 16 17 2 3 3 4 5 6 7 8 9 10 11 12 13 14 15 16 17 12 13 14 15 16 17 15 16 17 18 19 19 19 10 10 10 10 10 10 10 10 10 10	LANGTANG NORTH LANGTANG SOUTH MANGU MIKANG PANKSHIN QUAN-PAN RIYOM SHENDAM WASE AHOADA WASE AHOADA WEST AKUKUTORU AHOADA WEST AKUKUTORU ANDONI ASARITORU BONNY DEGEMA ELEME EMOHUA EELEME EMOHUA ETCHE GONAKA RETCHE GONAKA OBIO/AKPOR OBUA/ODUAL OGBU/BOLO OGU/BOLO OGU/BOLO	111.959,079.30 106,209,41217 146,742,077.46 98,794,446.35 131,892,497.59 131,701,737.42 140,080,757.67 132,617,789,21 140,906,991.39 2,104,651,808,59 93,753,392.90 117,137,583,31 107,908,284,72 115,189,931.88 106,925,075,19 106,907,208,19 115,862,951.08 112,249,282,81 107,066,365,28 125,552,545,29 111,817,133,41 107,018,588,87 127,049,666,29 155,586,095,91 125,611,389,44 126,752,905,81 87,084,908,06 107,158,351,35 84,933,559,01		4,444,07128 4,215,845,66 5,824,737,54 3,921,518,15 5,235,302,62 5,227,730,64 4,131,351,46 5,264,092,13 5,593,121,32 83,541,43957 3,721,420,04 4,4649,625,32 4,283,280,21 4,252,312,81 4,244,252,98 4,243,543,77 4,559,030,44 4,455,590,53 4,249,861,31 4,498,646,38 4,438,46,92 4,247,964,88 5,043,072,67 6,175,789,45 4,795,982,13 5,031,293,15 3,456,723,13 4,255,512,58 3,371,328,10	5.191.329.12 5.191.329.12 4.924.728.01 6.804.15045 4.580.910.18 6.115,003.73 6.106.758.55 4.826.026.36 6.149.234.12 6.533.588.63 97.588,693.00 4.347,166.14 5.431.446.48 5.003.501.49 5.341.437.59 4.957,911.94 4.957,083.48 5.372,344.21 5.204,785.30 4.964.463.29 5.821.632.23 5.184.747.36 4.962.247.99 5.891.050.88 7.214.230.73 5.824.360.73 5.827.290.66 4.037,961.21 4.968,728.51 3.938.207.25	4.791,818.04 4.545,733.86 6.280,520.87 4.228,375.34 5.644,962.90 5.636,798.42 4.454,628.02 5.676,005.19 6.030,780,78 90,078,522,03 4.012,619.63 5.013,456,60 4.618,445.14 4.930,097,65 4.576,364,00 4.575,599,33 4.958,902,69 4.804,238,67 4.582,411,21 5.373,614,67 4.587,42,79 4.580,366,40 5.437,691,04 6.659,042,44 5.376,133,20 5.424,989,78 3.727,210,30 4.586,348,19 3.635,133,15	2,460,185,42 2,466,652,70 3,408,000,61 2,294,443,37 3,063,127,63 3,058,697,33 2,417,215,92 3,079,972,11 3,272,484,08 48,879,331,46 2,177,368,79 2,270,453,21 2,506,108,04 2,675,220,12 2,483,273,56 2,482,858,61 2,690,850,60 2,666,925,23 2,486,554,94 2,915,885,87 2,596,888,81 2,485,445,36 2,2950,655,65 3,613,397,87 2,917,252,50 2,943,763,56 2,022,497,06 2,488,691,27 1,972,533,21	27,834,024,31 25,764,281,39 37,133,822,24 25,228,190,37 30,910,610,55 31,226,695,70 27,286,360,38 31,895,031,34 29,104,091,09 520,662,371,24 36,948,755,80 41,932,220,33 36,301,335,78 39,616,673,59 40,104,638,90 39,878,812,09 41,953,196,23 38,403,627,51 39,067,683,59 41,933,968,32 40,690,724,18 38,333,828,39 44,632,084,18 54,913,410,68 43,955,249,67 44,016,851,32 31,399,544,66 40,280,729,67	156,820,507,47 148,126,653,79 206,193,310,17 139,047,884,76 182,862,105,02 182,958,418,05 147,196,339,82 184,682,124,10 191,441,057,29 2,945,402,166,89 144,960,723,30 176,884,785,24 160,620,955,38 172,325,376,63 163,351,516,61 163,045,105,49 175,437,275,25 167,724,450,05 162,417,339,63 186,581,292,77 169,513,673,47 161,628,441,89 191,004,220,71 234,161,967,06 188,670,367,87 190,047,094,27 131,728,844,41 163,736,361,56 130,798,363,14
PLATEAU TOTAL	10 11 12 13 14 15 16 17 2 3 3 4 5 6 7 8 9 10 7 8 9 10 11 12 13 14 15 16 17 17 18 19 20 21 19 20 21 19 20 21 19 20 20 21 20 20 20 20 20 20 20 20 20 20	LANGTANG NORTH LANGTANG SOUTH MANGU MIKANG PANKSHIN QUAN-PAN RIYOM SHENDAM WASE AHOADA WEST AHOADA WEST AHOADA WEST AKUKUTORU ANDONI ASARITORU BONNY DEGEMA ELEME EMOHUA ELEME EMOHUA ETCHE GONAKA RIKWERRE KHANA OBIO/AKPOR OBUA/ODUAL OGBA/EGBEMA/NDONI OGU/BOLO OKRIKA OMUMMA OPOBO/NKORO OYIGBO	111,959,079,30 106,209,412,17 146,742,077,46 98,794,446,35 131,892,497,59 131,701,737,42 140,000,757,67 132,617,789,21 140,906,991,39 2,104,651,808,59 93,753,392,90 117,137,583,31 107,908,284,72 115,189,931,88 106,925,075,19 106,907,208,19 115,862,951,08 112,249,282,81 107,066,365,28 125,552,545,29 111,817,133,41 107,018,588,87 127,049,666,29 155,586,095,91 125,611,389,44 126,752,905,81 87,084,908,06 107,188,351,35 84,933,559,01 94,885,021,32		4,444,07128 4,215,845,66 5,824,737,54 3,921,518,15 5,235,302,62 5,227,730,64 4,131,351,46 5,593,121,32 83,541,43957 3,721,420,04 4,649,625,32 4,283,280,21 4,252,312 4,252,312 4,252,98 4,244,55,90,53 4,244,252,98 4,244,55,90,53 4,242,861,31 4,455,590,53 4,242,861,31 4,438,364,53 4,438,364,52 4,438,364,52 3,455,723,13 3,456,723,13 4,255,512,58 3,371,328,10 3,364,662,24 3,766,338,57	5.191.329.12 5.191.329.12 4.924.728.01 6.804.15045 4.580.910.18 6.115,003.73 6.106.758.55 4.826.026.36 6.149.234.12 6.533.588.63 97.588,693.00 4.347,166.14 5.431.446.48 5.003,501.49 5.341.137.59 4.957,911.94 4.957,083.48 5.372,344.21 5.204,785.30 4.964.463.29 5.821.632.23 5.824.360.73 5.824.360.73 5.824.360.73 5.827,290.66 4.037,961.21 4.968,728.51 3.938,207.25 4.259,838.27 4.399,637.59	4.791.818.04 4.545,733.86 6.280.520.87 4.228.375.34 5.644,962.90 5.635,798.42 4.454,628.02 5.676,005.19 6.030,780.78 90,078,523.03 4.012,619.63 5.013,456,60 4.618,445.14 4.930,097,65 4.576,364,04 4.575,599,33 4.958,902,69 4.804,238,67 4.582,411.21 5.373,814,67 4.582,411.21 5.373,814,67 4.582,411.21 5.373,814,67 4.582,441,279 4.580,366,40 5.437,691,04 6.659,042,44 5.376,133,20 5.424,989,78 3.727,210,30 4.586,348,19 3.3635,133,15 3.392,012,29 4.061,053,02	2,460,185,42 2,466,652,70 3,408,000,61 2,294,444,37 3,063,127,63 3,058,697,33 2,417,215,92 3,079,972,11 3,272,484,08 48,879,331,46 2,177,368,79 2,270,453,21 2,506,108,04 2,675,220,12 2,483,273,56 2,482,858,61 2,690,850,60 2,666,925,23 2,486,554,94 2,295,858,87 2,596,888,81 2,2950,655,65 3,613,397,87 2,917,255,20 2,943,763,56 2,022,497,06 2,488,691,27 1,972,533,21 2,133,628,81 2,213,628,81 2,2	27,834,024,31 25,764,281,39 37,133,822,24 25,228,190,37 39,910,610,55 31,226,695,70 27,286,360,38 31,895,031,34 29,104,09109 520,662,371,24 36,948,755,80 41,932,220,33 36,301,335,78 39,616,673,59 40,164,638,70 39,878,81209 41,953,196,23 38,403,627,51 39,067,683,59 41,933,968,32 40,690,724,18 38,333,828,39 44,632,084,18 54,913,410,68 43,355,249,67 44,016,851,32 31,399,544,66 40,280,729,47 32,947,602,42 36,000,397,04 34,293,013,68	156,820,507,47 148,126,653,79 206,193,310,17 139,047,884,76 182,862,105,02 182,958,418,05 147,196,339,82 184,682,124,10 191,441,057,29 2,945,402,166,89 144,960,723,30 176,884,785,24 160,620,955,38 172,325,376,63 163,351,516,61 163,045,105,49 175,437,275,25 167,724,450,05 162,417,339,63 186,581,292,77 169,513,673,47 161,628,441,89 191,004,220,71 234,161,967,06 188,670,367,87 190,047,094,27 131,728,844,41 163,736,361,56 130,798,363,14 141,872,570,56 143,608,714,38
PLATEAU TOTAL	10 11 12 13 13 14 15 16 17 2 3 3 4 5 6 7 8 9 10 11 12 13 14 15 16 17 1 1 1 1 1 1 1 1 1 1 1 1 1	LANGTANG NORTH LANGTANG SOUTH MANGU MIKANG PANKSHIN QUAN-PAN RIYOM SHENDAM WASE AHOADA WASE AHOADA AHOADA WEST AKUKUTORU AHOADA WEST AKUKUTORU BONNY DEGEMA ELEME EMOHUA ELEME EMOHUA EELEME EMOHUA BONNY DEGEMA GONAKA CELEME EMOHUA OBIO/AKPOR OBUA/ODUAL OGBUA/ODUAL OGBUA/ODUAL OGBUA/ODUAL OGBUA/ODUAL	111.959,079.30 106,209,41217 146,742,077.46 98,794,446.35 131,892,497.59 131,701,737.42 140,000,757,67 132,617,789,21 140,906,991.39 2,104,651,808.59 93,753,392.90 117,137,583.31 107,908,284.72 115,189,931.88 106,925,075,19 106,907,208,19 115,862,951.08 112,249,282.81 107,066,365,28 125,552,545,29 111,817,133,41 107,018,588,87 127,049,666,29 155,586,095,91 125,511,389,44 126,752,905,81 87,084,908,06 107,158,351,35 84,933,559,01 91,870,031,71 94,885,021,32 176,213,804,57		4,444,07128 4,215,845,66 5,824,737,54 3,921,518,15 5,235,302,62 5,227,730,64 4,131,35,146 5,264,092,13 5,593,121,32 83,541,439,57 3,721,420,04 4,649,625,32 4,263,280,21 4,263,280,21 4,263,280,21 4,263,280,21 4,242,52,98 4,244,55,590,53 4,244,255,590,53 4,249,861,31 4,438,464,38 4,438,436,92 4,247,964,88 5,043,072,67 6,175,789,45 3,456,723,13 4,255,591,58 3,371,328,10 3,364,662,24 3,766,338,57 6,994,579,74	5.191.329.12 4.924,728.01 6.804,15045 4.580,910.18 6.115,00373 6.106,758.55 4.826,026.36 6.149,234.12 6.533,588,63 97,588,693,00 4.347,166.14 5,431,446,48 5,003,501,49 5,341,137,59 4.957,911,94 4.957,083,48 5,372,344,21 5,204,785,30 4.964,463,22 5,821,632,23 5,821,632,23 5,821,632,23 5,821,632,23 5,821,632,23 5,821,632,23 5,821,632,23 5,821,632,23 5,821,632,23 5,827,290,66 4.037,961,21 4.968,728,51 3,938,207,25 4.259,838,27 4.399,637,59 8,170,698,26	4.791.818.04 4.545,733.86 6.280.520.87 4.228.375.34 5.644,962.90 5.635,798.42 4.454,628.02 5.676,005.19 6.030,780.78 90,078,523.03 4.012,619.63 5.013,456,60 4.618,445.14 4.930,097,65 4.576,364,00 4.575,599,33 4.958,902,69 4.804,238,67 4.582,411.21 5.373,614,67 4.587,42,79 4.580,366,40 5.437,691,04 6.659,042,44 5.376,133,20 5.424,989,78 3.727,210,30 4.586,348,19 3.635,133,15 3.932,012,29	2,460,185,42 2,466,652,70 3,408,000,61 2,294,444,37 3,063,127,63 3,058,697,33 2,417,215,92 3,079,972,11 3,272,484,08 48,879,331,46 2,177,368,79 2,270,453,21 2,506,108,04 2,675,220,12 2,483,273,56 2,482,858,61 2,690,850,60 2,666,925,23 2,486,554,94 2,915,885,87 2,596,888,81 2,296,888,81 2,485,445,36 2,290,655,65 3,613,397,87 2,917,252,50 2,943,763,56 2,022,497,06 2,488,691,27 1,972,533,21 2,133,628,81	27,834,024,31 25,764,281,39 37,133,822,24 25,228,190,37 39,910,4055 31,226,695,70 27,286,360,38 31,895,031,34 29,104,091,09 520,662,371,24 36,948,755,80 41,932,220,33 36,301,335,78 39,616,673,59 40,104,638,70 39,878,81209 41,953,196,23 38,403,627,51 39,067,683,59 41,933,968,32 40,690,724,18 38,333,828,39 44,632,084,18 54,913,410,68 43,955,249,67 44,016,851,32 31,399,544,66 40,280,729,67 32,947,602,42 36,003,97,04	156,820,507,47 148,126,653,79 206,193,310,17 139,047,884,76 182,862,105,02 182,958,418,05 147,196,339,82 184,682,124,10 191,441,057,29 2,945,402,166,89 144,960,723,30 176,884,785,24 160,620,955,38 172,325,376,63 163,351,516,61 163,045,105,49 175,437,275,25 167,724,450,05 162,417,339,63 186,581,292,77 166,513,673,47 161,628,441,89 191,004,220,71 234,161,967,06 188,670,367,87 190,047,094,27 131,728,844,41 163,736,361,56 130,798,363,14 141,872,570,56
PLATEAU TOTAL	10 11 12 13 14 15 16 17 2 3 3 4 5 6 7 8 9 10 7 8 9 10 11 12 13 14 15 16 17 17 18 19 20 21 19 20 21 19 20 21 19 20 20 21 20 20 20 20 20 20 20 20 20 20	LANGTANG NORTH LANGTANG SOUTH MANGU MIKANG PANKSHIN QUAN-PAN RIYOM SHENDAM WASE AHOADA WEST AHOADA WEST AHOADA WEST AKUKUTORU ANDONI ASARITORU BONNY DEGEMA ELEME EMOHUA ELEME EMOHUA ETCHE GONAKA RIKWERRE KHANA OBIO/AKPOR OBUA/ODUAL OGBA/EGBEMA/NDONI OGU/BOLO OKRIKA OMUMMA OPOBO/NKORO OYIGBO	111,959,079,30 106,209,412,17 146,742,077,46 98,794,446,35 131,892,497,59 131,701,737,42 140,000,757,67 132,617,789,21 140,906,991,39 2,104,651,808,59 93,753,392,90 117,137,583,31 107,908,284,72 115,189,931,88 106,925,075,19 106,907,208,19 115,862,951,08 112,249,282,81 107,066,365,28 125,552,545,29 111,817,133,41 107,018,588,87 127,049,666,29 155,586,095,91 125,611,389,44 126,752,905,81 87,084,908,06 107,188,351,35 84,933,559,01 94,885,021,32		4,444,07128 4,215,845,66 5,824,737,54 3,921,518,15 5,235,302,62 5,227,730,64 4,131,351,46 5,593,121,32 83,541,43957 3,721,420,04 4,649,625,32 4,283,280,21 4,252,312 4,252,312 4,252,98 4,244,55,90,53 4,244,252,98 4,244,55,90,53 4,242,861,31 4,455,590,53 4,242,861,31 4,438,364,53 4,438,364,52 4,438,364,52 3,455,723,13 3,456,723,13 4,255,512,58 3,371,328,10 3,364,662,24 3,766,338,57	5.191.329.12 5.191.329.12 4.924.728.01 6.804.15045 4.580.910.18 6.115,003.73 6.106.758.55 4.826.026.36 6.149.234.12 6.533.588.63 97.588,693.00 4.347,166.14 5.431.446.48 5.003,501.49 5.341.137.59 4.957,911.94 4.957,083.48 5.372,344.21 5.204,785.30 4.964.463.29 5.821.632.23 5.824.360.73 5.824.360.73 5.824.360.73 5.827,290.66 4.037,961.21 4.968,728.51 3.938,207.25 4.259,838.27 4.399,637.59	4.791.818.04 4.545,733.86 6.280.520.87 4.228.375.34 5.644,962.90 5.635,798.42 4.454,628.02 5.676,005.19 6.030,780.78 90,078,523.03 4.012,619.63 5.013,456,60 4.618,445.14 4.930,097,65 4.4576,364,04 4.575,599,33 4.958,902,69 4.804,238,67 4.582,411.21 5.373,814,67 4.582,411.21 5.373,814,67 4.587,42,79 4.580,366,40 5.437,691,04 6.659,042,44 5.376,133,20 5.424,989,78 3.727,210,30 4.586,348,19 3.635,133,15 3.392,012,29 4.061,053,02	2,460,185,42 2,466,652,70 3,408,000,61 2,294,444,37 3,063,127,63 3,058,697,33 2,417,215,92 3,079,972,11 3,272,484,08 48,879,331,46 2,177,368,79 2,270,453,21 2,506,108,04 2,675,220,12 2,483,273,56 2,482,858,61 2,690,850,60 2,666,925,23 2,486,554,94 2,295,858,87 2,596,888,81 2,2950,655,65 3,613,397,87 2,917,255,20 2,943,763,56 2,022,497,06 2,488,691,27 1,972,533,21 2,133,628,81 2,213,628,81 2,2	27,834,024,31 25,764,281,39 37,133,822,24 25,228,190,37 39,910,610,55 31,226,695,70 27,286,360,38 31,895,031,34 29,104,09109 520,662,371,24 36,948,755,80 41,932,220,33 36,301,335,78 39,616,673,59 40,164,638,70 39,878,81209 41,953,196,23 38,403,627,51 39,067,683,59 41,933,968,32 40,690,724,18 38,333,828,39 44,632,084,18 54,913,410,68 43,355,249,67 44,016,851,32 31,399,544,66 40,280,729,47 32,947,602,42 36,000,397,04 34,293,013,68	156,820,507,47 148,126,653,79 206,193,310,17 139,047,884,76 182,862,105,02 182,958,418,05 147,196,339,82 144,682,124,10 191,441,057,29 2,945,402,166,89 144,960,723,30 176,884,785,24 160,620,955,38 172,325,376,63 163,045,105,49 175,437,275,25 167,724,450,05 162,417,339,63 166,581,292,77 169,513,673,47 161,628,441,89 191,004,220,71 234,161,967,06 188,670,367,87 190,047,094,27 131,728,844,41 163,736,361,56 130,798,363,14 141,872,570,56 143,608,714,38

									1	1	
		1	BINJI	97,718,638.78	(1,564,740.79)	3,878,815.36	4,531,027.03	4,182,331.07	2,269,459.35	24,568,176.42	135,583,707.22
		2	BODINGA	111,236,554.19	(1,564,740.79)	4,415,391.58	5,157,827.01	4,760,894.16	2,583,405.19	28,810,311.57	155,399,642.90
		3	DANGE-SHUNI	119,875,877.94	(1,564,740.79)	4,758,318.39	5,558,415.98	5,130,654.86	2,784,048.53	29,963,986.20	166,506,561.11
		4	GADA	130,156,710.70	(1,564,740.79)	5,166,402.79	6,035,118.60	5,570,671.70	3,022,814.98	33,202,050.72	181,589,028.70
		5	GORONYO	122,439,057.51	(1,564,740.79)	4,860,060.50	5,677,265.73	5,240,358.25	2,843,576.91	29,225,610.33	168,721,188.44
		6	GUDU	110,943,645.08	(1,564,740.79)	4,403,764.93	5,144,245.37	4,748,357.73	2,576,602.54	23,996,583.08	150,248,457.94
		7	GWADABAWA	126,713,473.61	(1,564,740.79)	5,029,727.94	5,875,462.26	5,423,302.09	2,942,847.77	32,182,850.91	176,602,923.78
		8	ILLELA	108,125,965.56	(1,564,740.79)	4,291,920.77	5,013,594.94	4,627,761.82	2,511,163.55	27,308,424.90	150,314,090.76
		9	ISA	122,390,539.23	(1,564,740.79)	4,858,134.63	5,675,016.03	5,238,281.68	2,842,450.10	27,044,056.20	166,483,737.09
		10	KEBBE	110,501,617.56	(1,564,740.79)	4,386,219.22	5.123.749.40	4,729,439.07	2.566.336.71	25,751,446.36	151,494,067.52
		11	KWARE	102,468,936.51	(1,564,740.79)	4,067,372.30	4.751.289.29	4,385,642.52	2,379,782.30	26,308,453.01	142,796,735.12
33	зокото										
55	301010	12	RABAH	122,001,736.23	(1,564,740.79)	4,842,701.60	5,656,987.98	5,221,641.02	2,833,420.37	27,228,620.03	166,220,366.44
		13	SABON BIRNI	128,004,440.47	(1,564,740.79)	5,080,971.20	5,935,321.93	5,478,555.12	2,972,829.73	30,750,763.37	176,658,141.03
		14	SHAGARI	115,338,782.11	(1,564,740.79)	4,578,224.23	5,348,039.50	4,936,468.40	2,678,677.08	27,665,497.45	158,980,947.97
		15	SILAME	103,278,813.79	(1,564,740.79)	4,099,519.33	4,788,841.75	4,420,305.04	2,398,591.23	24,529,057.56	141,950,387.93
		16	SOKOTO NORTH	114,767,331.44	(1,564,740.79)	4,555,541.23	5,321,542.42	4,912,010.46	2,665,405.47	32,272,540.97	162,929,631.21
		17	SOKOTO SOUTH	113,840,183.73	(1,564,740.79)	4,518,739.30	5,278,552.35	4,872,328.80	2,643,872.99	29,986,167.62	159,575,103.99
		18	TAMBUWAL	127,468,733.42	(1,564,740.79)	5,059,707.00	5,910,482.22	5,455,627.00	2,960,388.24	31,795,459.75	177,085,656.85
		19	TANGAZA	117,521,035.21	(1,564,740.79)	4,664,845.95	5,449,226.41	5,029,868.23	2,729,358.66	25,100,168.70	158,929,762.37
		20	TURETA	106,945,856.78	(1,564,740.79)	4,245,077.88	4,958,875.55	4,577,253.48	2,483,756.20	22,358,654.42	144,004,733.52
		21	WAMAKKO	110,244,723.72	(1,564,740.79)	4,376,022.15	5,111,837.72	4,718,444.09	2,560,370.49	29,064,252.60	154,510,909.97
		22	WURNO	106,072,554.59	(1,564,740.79)	4,210,413.27	4,918,382.19	4,539,876.39	2,463,474.26	28,020,761.73	148,660,721.63
		23	YABO	99,442,996.58	(1,564,740.79)	3,947,261.52	4,610,982.22	4,256,133.11	2,309,506.58	25,169,967.82	138,172,107.04
	SOKOTO ΤΟΤΑ		<u> </u>	2,627,498,204.76	(35,989,038.17)	104,295,153.05	121,832,083.87	112,456,206.09	61,022,139.22	642,303,861.71	3,633,418,610.53
		1	ARDO KOLA	98,704,382.05	-	3,917,943.17	4,576,734.07	4,224,520.61	2,292,352.68	24,822,199.79	138,538,132.36
		2	BALI	168,905,928.17		6,704,503.01	7,831,845.96	7,229,127.63	3,922,743.33	32,176,664.60	226,770,812.71
		3	DONGA	116,007,303.02	-	4,604,760.30	5,379,037.54	4,965,080.91	2,694,203.09	27,666,604.48	161,316,989.35
		4	GASHAKA	138,513,413.57	-	5,498,111.34	6,422,602.99	5,928,336.30	3,216,894.61	24,874,036.79	184,453,395.59
		5	GASSOL	149,642,338.45		5,939,859.66	6,938,630.02	6,404,651.25	3,475,357.51	34,335,374.28	206,736,211.16
		6	IBI	103,664,800.46	-	4,114,840.58	4,806,739.22	4,436,825.17	2,407,555.55	24,649,389.70	144,080,150.67
		7	JALINGO	99,707,718.58		3,957,769.32	4,623,256.87	4,267,463.14	2,315,654.59	28,012,224.67	142,884,087.17
34	TARABA	8	KARIM LAMIDU	154,760,015.16	-	6,142,999.24	7,175,926.94	6,623,686.41	3,594,212.61	31,387,596.96	209,684,437.32
		9	KURMI	110,164,257.02	-	4,372,828.12	5,108,106.63	4,715,000.14	2,558,501.70	25,100,070.22	152,018,763.84
		10	LAU	101,714,406.81	-	4,037,422.22	4,716,303.18	4,353,348.85	2,362,258.78	25,405,004.39	142,588,744.23
		11	SARDAUNA	151,790,242.58	-	6,025,117.94	7,038,224.24	6,496,580.96	3,525,241.35	33,111,056.66	207,986,463.74
		12	TAKUM	120,146,884.34	-	4,769,075.64	5,570,982.03	5,142,253.86	2,790,342.50	27,741,225.65	166,160,764.03
		13	USSA	103,264,644.15	-	4,098,956.89	4,788,184.73	4,419,698.59	2,398,262.15	26,350,125.51	145,319,872.01
		14	WUKARI	147,911,936.82		5,871,173.60	6,858,394.60	6,330,590.53	3,435,169.92	34,142,311.59	204,549,577.06
		15	YORRO	98,052,789.38		3,892,079.03	4,546,520.96	4,196,632.63	2,277,219.81	24,972,225.71	137,937,467.52
		16	ZING	106,367,634.36	-	4,222,126.08	4,932,064.47	4,552,505.72	2,470,327.32	27,259,864.86	149,804,522.82
	TARABA TOTA		ļ	1,969,318,694.92	-	78,169,566.14	91,313,554.46	84,286,302.70	45,736,297.50	452,005,975.85	2,720,830,391.57
		1	BADE	109,924,624.86		4,363,316.23	5,096,995.34	4,704,743.94	2,552,936.38	27,664,641.94	154,307,258.70
		2	BURSARI	121,642,480.31		4,828,441.40	5,640,329.97	5,206,264.96	2,825,076.86	25,816,713.16	165,959,306.65
		3	DAMATURU	101,850,020.56		4,042,805.23	4,722,591.33	4,359,153.08	2,365,408.33	24,544,295.64	141,884,274.17
		4	FIKA	114,034,890.39	-	4,526,467.93	5,287,580.52	4,880,662.19	2,648,394.94	27,490,626.34	158,868,622.31
		5	FUNE	159,942,657.50	-	6,348,717.54	7,416,236.19	6,845,502.09	3,714,576.51	37,367,684.51	221,635,374.33
		6	GEIDAM	132,551,153.45	-	5,261,447.11	6,146,144.35	5,673,153.19	3,078,424.54	28,720,248.20	181,430,570.84
		7	GUJBA	122,035,893.96	-	4,844,057.44	5,658,571.81	5,223,102.96	2,834,213.66	27,080,330.45	167,676,170.29
		8	GULAMI	106,024,160.65	-	4,208,492.34	4,916,138.25	4,537,805.14	2,462,350.34	25,478,326.05	147,627,272.77
35	YOBE	9	JAKUSKO	139,828,903.11	-	5,550,328.00	6,483,599.73	5,984,638.89	3,247,446.10	33,047,311.65	194,142,227.48
		10	KARASUWA	98,614,975.92	-	3,914,394.30	4,572,588.48	4,220,694.06	2,290,276.27	25,688,205.62	139,301,134.65
		11	MACHINA	94,457,467.83	-	3,749,367.38	4,379,812.75	4,042,753.84	2,193,720.53	22,952,538.08	131,775,660.41
		12	NANGERE	101,272,850.57		4,019,895.21	4,695,829.06	4,334,450.37	2,352,003.89	24,532,783.00	141,207,812.09
		13	NGURU	110,146,202.86	-	4,372,111.49	5,107,269.49	4,714,227.42	2,558,082.40	28,318,632.00	155,216,525.66
		14	POTISKUM	121,203,366.16		4,811,011.33	5,619,969.08	5,187,470.99	2,814,878.68	31,648,496.23	171,285,192.47
		15	TARMUA	112,414,909.89		4,462,164.89	5,212,465.11	4,811,327.46	2,610,771.82	23,892,716.60	153,404,355.78
		16	YUNUSARI	117,155,603.25	-	4,650,340.60	5,432,282.03	5,014,227.85	2,720,871.71	26,823,134.55	161,796,459.98
		17	YUSUFARI	116,877,200.55		4,639,289.76	5,419,373.03	5,002,312.29	2,714,405.97	25,934,973.85	160,587,555.45
-	YOBE TOTAL	I		1,979,977,361.81	-	78,592,648.18	91,807,776.53	84,742,490.73	45,983,838.92	467,001,657.88	2,748,105,774.05
	I OBE I UTAL			1,7/7,7//,301.81	-	/8,572,648.18	91,80/,//6.53	84,742,490.73	45,983,838.92	407,001,057.88	2,748,105,774.05

		1	ANKA	110,013,051.90	-	4,366,826.23	5,101,095.54	4,708,528.60	2,554,990.05	27,103,822.28	153,848,314.60
		2	BAKURA	106,520,130.19	-	4,228,179.21	4,939,135.41	4,559,032.50	2,473,868.95	29,793,620.11	152,513,966.37
		3	BUKKUYUM	125,711,201.35	-	4,989,944.03	5,828,988.81	5,380,405.11	2,919,570.57	31,284,114.69	176,114,224.56
		4	BUNGUDU	138,748,491.94	-	5,507,442.47	6,433,503.12	5,938,397.59	3,222,354.17	34,073,909.71	193,924,098.99
		5	GUMMI	120,765,775.56	-	4,793,641.73	5,599,678.84	5,168,742.24	2,804,715.89	30,856,519.71	169,989,073.97
		6	GUSAU	167,690,237.56	-	6,656,247.74	7,775,476.71	7,177,096.40	3,894,509.61	41,623,124.92	234,816,692.94
36	ZAMFARA	7	KAURA NAMODA	127,353,460.33	-	5,055,131.38	5,905,137.23	5,450,693.35	2,957,711.09	35,487,372.09	182,209,505.47
50	ZAMITAKA	8	KIYAWA	115,544,264.34	-	4,586,380.58	5,357,567.32	4,945,262.98	2,683,449.29	29,294,176.64	162,411,101.14
		9	MARADUN	124,906,617.22	-	4,958,007.10	5,791,681.77	5,345,969.13	2,900,884.56	31,237,039.46	175,140,199.26
		10	MARU	164,866,548.20	-	6,544,165.03	7,644,547.61	7,056,243.27	3,828,931.05	36,122,254.79	226,062,689.96
		11	SHINKAFI	102,939,369.95	-	4,086,045.55	4,773,102.39	4,405,776.94	2,390,707.84	26,704,134.90	145,299,137.58
		12	TALATA MAFARA	118,896,673.74	-	4,719,450.15	5,513,012.15	5,088,745.19	2,761,307.07	31,497,791.63	168,476,979.93
		13	TSAFE	125,967,117.21	-	5,000,102.28	5,840,855.14	5,391,358.24	2,925,514.07	34,561,599.44	179,686,546.38
		14	ZURMI	139,118,964.69	-	5,522,147.91	6,450,681.24	5,954,253.72	3,230,958.19	36,239,008.60	196,516,014.34
	ZAMFARA TOT	A TOTAL		1,789,041,904.19	-	71,013,711.40	82,954,463.27	76,570,505.25	41,549,472.40	455,878,488.97	2,517,008,545.48
		1	ABAJI	91,897,920.48	-	3,647,769.45	4,261,131.42	3,933,205.92	2,134,276.51	215,482,256.49	321,356,560.26
		2	ABUJA MUNICIPAL	234,593,639.51	-	9,311,892.01	10,877,659.94	10,040,543.75	5,448,302.76	258,888,089.10	529,160,127.07
37	FCT-ABUJA	3	BWARI	132,140,181.83	-	5,245,134.12	6,127,088.38	5,655,563.72	3,068,879.95	225,655,086.94	377,891,934.94
3/	FCT-ABUJA	4	GWAGWALADA	113,245,887.69	-	4,495,149.48	5,250,995.97	4,846,893.09	2,630,070.81	221,469,188.90	351,938,185.93
		5	KUJE	107,602,849.35	-	4,271,156.35	4,989,339.04	4,605,372.59	2,499,014.48	217,828,362.95	341,796,094.75
		6	KWALI	110,684,374.52	-	4,393,473.52	5,132,223.49	4,737,261.02	2,570,581.13	217,133,385.49	344,651,299.17
				790,164,853.38	-	31,364,574.93	36,638,438.24	33,818,840.08	18,351,125.64	1,356,456,369.86	2,266,794,202.13
				86,964,118,939.80	(771,346,350.53)	3,451,928,560.26	4,032,360,445.82	3,722,040,557.22	2,019,691,797.77	28,123,288,820.14	127,542,082,770.47

Office of the Accountant-General of the Federation

Federal Ministry of Finance, Abuja.

Summary of Distribution of Revenue Allocation to Local Government Councils by Federation Account Allocation Committee for the month of March, 2018 Shared in April, 2018

	1 2 3		4	5	6	7	8	9	10(3+4+5+6+7+8+9)		
S/n	Beneficiaries	No. of LGCs	Gross Statutory Allocation	Deduction	Distribution of ₩19.260Billion from FOREX Equalization	Distribution of ₩22.499Billion from FOREX Equalization	Distribution of ₩20.768Billion from FOREX Equalization	Additional Distribution of ¥11.269Billion from NNPC	Value Added Tax	Total Net Amount	S/n
			*	*	*	*	Ħ	Ħ	Ħ	×	
1	ABIA	17	1,805,041,960.21	-	71,648,812.99	83,696,355.37	77,255,303.28	41,921,064.53	494,637,796.61	2,574,201,292.99	1
2	ADAMAWA	21	2,276,801,367.07	-	90,374,694.31	105,570,939.92	97,446,477.15	52,877,406.25	581,763,911.58	3,204,834,796.28	2
3	AKWA IBOM	31	3,032,565,629.82	-	120,373,782.15	140,614,288.33	129,792,981.34	70,429,597.90	828,820,307.90	4,322,596,587.44	
4	ANAMBRA	21	2,289,105,443.04	-	90,863,088.74	106,141,456.47	97,973,088.24	53,163,161.36	664,449,285.11	3,301,695,522.96	
5	BAUCHI	20	2,598,587,663.28	-	103,147,586.39	120,491,557.16	111,218,842.81	60,350,708.47	647,675,727.58	3,641,472,085.68	5
6	BAYELSA	8	1,057,720,295.92	-	41,984,843.21	49,044,474.16	45,270,140.00	24,564,947.38	267,567,340.52	1,486,152,041.19	6
7	BENUE	23	2,827,665,557.77	(139,538,498.52)	112,240,538.01	131,113,462.52	121,023,314.17	65,670,911.22	674,228,237.61	3,792,403,522.79	7
8	BORNO	27	3,069,997,411.95	-	121,859,588.48	142,349,928.73	131,395,051.40	71,298,929.58	742,672,608.21	4,279,573,518.34	8
9	CROSS RIVER	18	1,979,130,639.14	(38,551,266.10)	78,559,038.61	91,768,515.61	84,706,251.23	45,964,174.27	520,335,171.49	2,761,912,524.25	9
10	DELTA	25	2,535,972,063.24	-	100,662,140.89	117,588,191.13	108,538,912.21	58,896,497.06	775,927,510.18	3,697,585,314.73	
11	EBONYI	13	1,464,033,297.08	(45,401,963.48)	58,112,913.84	67,884,433.61	62,660,225.57	34,001,333.86	393,998,875.40	2,035,289,115.87	11
12	EDO	18	1,940,361,874.23	-	77,020,162.48	89,970,881.87	83,046,958.67	45,063,791.94	594,190,403.87	2,829,654,073.07	12
13	EKITI	16	1,540,717,694.10	-	61,156,802.10	71,440,142.94	65,942,296.83	35,782,285.01	442,411,456.71	2,217,450,677.68	
14	ENUGU	17	1,971,436,511.58	-	78,253,630.14	91,411,753.58	84,376,944.67	45,785,482.57	527,350,431.19	2,798,614,753.73	
15	GOMBE	11	1,350,829,674.64	(53,983,557.43)	53,619,442.03	62,635,397.40	57,815,141.42	31,372,244.64	343,575,250.14	1,845,863,592.83	15
16	IMO	27	2,642,163,467.91	-	104,877,271.76	122,512,084.17	113,083,875.35	61,362,731.54	742,776,304.80	3,786,775,735.54	
17	JIGAWA	27	2,775,841,491.14	-	110,183,448.52	128,710,479.32	118,805,258.27	64,467,326.98	780,316,987.78	3,978,324,992.01	17
18	KADUNA	23	3,121,696,601.32	-	123,911,721.13	144,747,121.60	133,607,762.59	72,499,613.61	860,516,087.19	4,456,978,907.45	18
19	KANO	44	4,970,008,536.59	-	197,278,079.99	230,449,823.25	212,715,009.00	115,425,598.49	1,450,722,882.22	7,176,599,929.53	
20	KATSINA	34	3,783,752,095.57	-	150,191,160.25	175,445,373.02	161,943,557.07	87,875,472.84	989,806,277.58	5,349,013,936.32	
21	KEBBI	21	2,387,953,716.98	-	94,786,743.51	110,724,862.53	102,203,767.39	55,458,855.84	596,215,984.01	3,347,343,930.26	
22	KOGI	21	2,468,125,080.57	(89,972,595.51)	97,969,042.40	114,442,255.86	105,635,079.87	57,320,789.79	583,061,379.96	3,336,581,032.93	
23	KWARA	16	1,746,457,018.06	-	69,323,359.26	80,979,883.26	74,747,883.75	40,560,462.84	450,296,350.94	2,462,364,958.11	23
24	LAGOS	20	2,975,082,872.98	-	118,092,078.25	137,948,922.46	127,332,735.03	69,094,593.83	4,248,311,414.89	7,675,862,617.44	
25	NASSARAWA	13	1,558,140,669.62	(39,238,127.24)	61,848,384.64	72,248,013.11	66,687,995.43	36,186,923.63	361,863,918.11	2,117,737,777.29	
26	NIGER	25	2,883,998,188.96	-	114,476,589.17	133,725,499.26	123,434,335.41	66,979,204.27	702,295,896.54	4,024,909,713.61	26
27	OGUN	20	2,057,433,880.52	(115,776,950.40)	81,667,184.81	95,399,287.67	88,057,608.59	47,782,722.16	633,433,561.70	2,887,997,295.04	27
28	ONDO	18	1,964,979,497.72	(47,177,126.82)	77,997,327.30	91,112,354.15	84,100,586.24	45,635,522.13	543,443,549.67	2,760,091,710.39	
29	OSUN	30	2,661,614,410.66	(82,028,645.40)	105,649,351.85	123,413,987.31	113,916,370.39	61,814,468.54	766,089,549.94	3,750,469,493.31	29
30	OYO	33	3,357,418,908.36	(83,688,581.46)	133,268,414.14	155,677,115.70	143,696,613.00	77,974,129.03	1,089,019,016.38	4,873,365,615.16	30
31	PLATEAU	17	2,104,651,808.59	-	83,541,439.57	97,588,693.00	90,078,523.03	48,879,331.46	520,662,371.24	2,945,402,166.88	
32	RIVERS	23	2,608,832,592.11	-	103,554,245.63	120,966,594.99	111,657,322.97	60,588,641.07	931,206,618.81	3,936,806,015.57	32
33	SOKOTO	23	2,627,498,204.76	(35,989,038.17)	104,295,153.05	121,832,083.87	112,456,206.09	61,022,139.22	642,303,861.71	3,633,418,610.54	
34	TARABA	16	1,969,318,694.92	-	78,169,566.14	91,313,554.46	84,286,302.70	45,736,297.50	452,005,975.85	2,720,830,391.57	34
35	YOBE	17	1,979,977,361.81	-	78,592,648.18	91,807,776.53	84,742,490.73	45,983,838.92	467,001,657.88	2,748,105,774.04	
36	ZAMFARA	14	1,789,041,904.19	-	71,013,711.40	82,954,463.27	76,570,505.25	41,549,472.40	455,878,488.97	2,517,008,545.48	36
37	FCT, ABUJA	6	790,164,853.38	-	31,364,574.93	36,638,438.24	33,818,840.08	18,351,125.64	1,356,456,369.86	2,266,794,202.13	37
	Total LGCs		86,964,118,939.80	(771,346,350.53)	3,451,928,560.26	4,032,360,445.82	3,722,040,557.22	2,019,691,797.77	28,123,288,820.14	127,542,082,770.47	

Methodology

The Nigerian government financial system operates a structure where funds flow to the three systems of government from what is termed the FEDERATION ACCOUNT. The Federation Account serves as the central pocket through which our Governments – Federal, State, and Local Government – fund developmental projects as well as maintain their respective workforce.

The Flow of Revenue into the Federation Account included oil revenues and related taxes, revenues generated from the Nigerian Customs Service trade facilitation activities, company income tax(CIT), any sale of national assets, surplus and dividends from State Owned Enterprises(SOE)

Fundamentally, there are two components of the revenue allocation formula used for the disbursement of the Federation Account to the three tiers of government.

These are

- 1. Vertical Allocation Formula (VAF)
- 2. Horizontal Allocation Formula (HAF)

The Vertical Allocation Formula: This formula shows the percentage allocated to the three tiers of government i.e. federal, states and local governments. This formula is applied vertically to the total volume of disbursable revenue in the Federation Account at a particular point in time. The VAF allows every tier of government to know what is due to it; the Federal Government on one hand and the 36 States and the FCT and 774 Local Governments on the other.

The Horizontal Allocation Formula: The formula is applicable to States and Local Governments only. It provides the basis for sharing of the volume of revenue already allocated to the and 36 States and 774 Local Governments. Through the application of the principles of horizontal allocation formula, the allocation due to each State or Local Government is determined.

Thus, it can conveniently be concluded that the vertical allocation formula is for inter-tier sharing between the three tiers of government while the horizontal allocation formula is for intra tier sharing amongst the 36 States and the 774 Local Governments in Nigeria

The current vertical allocation formula on the net federation account revenue distributable (i.e. after statutory deductions such as 13% derivation and other charges and costs and excluding VAT) is as follows:

Federal Government – 52.68% (This id further divided into general ecological problems (1%), Federal Capital Territory (1%), Development of natural resources (1.68%), statutory stabilization (0.5%) and the balance of 48.5% for the Federal Government). State Government – 26.72%

Local Government - 20.60%

In addition to the federation account distributable revenue above, there is also a separate sharing ratio for Value Added Tax in which Federal gets 15%, States share 50% and Local Governments share the balance of 35%.

On the other hand, the horizontal allocation formula which is more for the States and Local governments and accordingly which captures factors/principles and percentage is as follows:

Equality - 40%. Here 40% of disbursable revenue from the share of the States 26.72% from the Federation account is is divided equally across all 36 States. The remaining 60% of the 26.72% of the State's share of the Federation account is disbursed as follows:

Population - 30%. Here 30% of State's share of 26.72% is shared dependent on each States share of total population as determined by the National Population Commission.

Landmass/Terrain - 10%. Land mass of a State or local government shall be the proportional areal size (PAS) of the State or the local government to the total areal size of Nigeria, and shall be obtained as follows-

The allocation due to terrain is made on the basis of the proportional areal size of the three identified major terrain types present in the State or Local Government area respectively, which are-(i) wetlands/waterbodies;

(ii) plains; and

(iii) highlands;

Internally Generated Revenue (IGR) - 10%. Each State is mandated to contributor 10% of its IGR into a joint State and Local Government account to be shared equally

Social Development Factor - 10%. This comprises of Education (4%), Health (3.0%) and Water (3.0%).

Education as a parameter for allocation to Social Development Factor (SDF) relates to primary school enrolment which attracts 60 per cent of the allocation to education while the remaining 40 per cent is made using secondary school enrolment. Allocation on the basis of primary school enrolment is made solely on direct proportion to school enrolment. So per cent of the allocation on the basis of secondary school enrolment is made in direct proportion to school enrolment while the remaining 50 per cent is made in inverse proportion to school enrolment. School enrolment refers to public funded schools only.

Health as a parameter for allocation to social development factor relates to the number of State/Local Government hospital beds there are and 50 per cent of the allocation to health is made in direct proportion to the number of the State hospital beds, while the remaining 50 per cent is made in inverse proportion to the number of State hospital beds.

Water as a parameter for allocation to social development factor shall be represented by mean annual rainfall in the State headquarters and territorial spread of State: 50 per cent of the allocation to water shall be made in direct proportion to the State's territorial spread, while the remaining 50 per cent shall be made in inverse proportion to the mean annual rainfall in each State headquarters, using the most current live year figures, the same year for all the States.

Acknowledgements/Contacts

Acknowledgements

We acknowledge the contributions of our strategic partner, The Office of The Accountant General of The Federation and our technical partners, Proshare in the design, concept and production of this publication.





