



Report Date: July 2019

Data Source: National Bureau of Statistics (NBS)

Contents

Executive Summary · · · · · · · · · · · · · · · · · · ·	1
Immigration Statistics 2018	
ABIA ····	2
ADAMAWA · · · · · · · · · · · · · · · · · ·	4
AKWA IBOM	6
ANAMBRA	8
BAUCHI	10
BAYELSA	12
BENUE · · · · · · · · · · · · · · · · · · ·	14
BORNO · · · · · · · · · · · · · · · · · · ·	16
CROSS RIVER · · · · · · · · · · · · · · · · · · ·	18
DELTA	20
EBONYI·····	23
EDO · · · · · · · · · · · · · · · · · · ·	25
EKITI · · · · · · · · · · · · · · · · · ·	27
ENUGU · · · · · · · · · · · · · · · · · ·	29
GOMBE · · · · · · · · · · · · · · · · · · ·	31
IMO · · · · · · · · · · · · · · · · · · ·	33
JIGAWA · · · · · · · · · · · · · · · · · ·	35
KADUNA · · · · · · · · · · · · · · · · · · ·	37
KANO····	39
KATSINA	42
KEBBI · · · · · · · · · · · · · · · · · ·	44
KOGI · · · · · · · · · · · · · · · · · · ·	46
KWARA · · · · · · · · · · · · · · · · · ·	48
LAGOS	50
NASARAWA	54
NIGER · · · · · · · · · · · · · · · · · · ·	56
OGUN · · · · · · · · · · · · · · · · · · ·	58
	60 62
OSUN · · · · · · · · · · · · · · · · · · ·	64
PLATEAU · · · · · · · · · · · · · · · · · · ·	66
RIVERS	68
SOKOTO · · · · · · · · · · · · · · · · · ·	70
TARABA	72
	74
ZAMFARA · · · · · · · · · · · · · · · · · ·	76
FCT · · · · · · · · · · · · · · · · · · ·	78
	81
Seme · · · · · · · · · · · · · · · · · ·	82
	83
Visa Issuance at the Foreign Missions	85
Passport Issuance at the Foreign Missions · · · · · · · · · · · · · · · · · · ·	87
Visa on Arrival Issued and Temporary Work Permit Issued · · · · · · · · · · · · · · · · · · ·	89
Number of International Travellers Movement across all Nigeria Borders	90
Local Revenue Generated · · · · · · · · · · · · · · · · · · ·	91
Methodology	92
Appendix ····	93
Acknowledgment and Contact	102

Executive Summary

The Immigration Statistics for 2018 reflected that a total of 1,011,158 passport applications were received in 2018 as against 720,958 received in 2017. This represents about 40.25% positive growth. 173,461 of the 2018 figure are minor, 779,905 are adults and the remaining 57,792 are senior citizen.

A total of 185,657 passports were issued at the foreign missions in 2018 as against 152,163 issued in 2017 while the number of visa issuance at the foreign missions was put at 120,697. This represents 4.82% positive growth. A total of 4,529,153 international travellers movement was recorded across all Nigeria borders in 2018 as against 3,715,268 in 2017. This represents a 21.91% positive growth.

The NIS generated N39,061,098,079.50 in 2018 as against N35,724,482,338.96 local revenue generated in 2017. This represents a positive growth of 9.34%.

Abia State





Passport Applications (Standard Passport) Year 2017-2018

	2017		2018
*** ***	Minor (0-17)	2,277	Minor (0-17) 2,265
****	Adult (18-59)	13,519	Adult (18-59) 17,304
		<u> </u>	
	Senior Citizen (60 & above)	1,136	Senior Citizen (60 & above) 1,213
âi tr i	Total	16,932	Total 20,782



Passport Issued in Nigeria

YoY Change



22.74

ECOWAS Travel Certificate Issued

2017	21,057
2018	21,710
YoY Change	3.10



YoY Change

Abia State





ECOWAS Residence Cards Produced



CERPAC Issued

CAT	ION

UMUAHIA

UMUAHIA



2017

53



2018

0

2018

CERPAC Centre

2017

60



YoY Change

Ě

YoY Change

Human Trafficking & Child

Labour Victims Reffered

to NAPTIP

Human Trafficking and

Child Labour Trafficker

Referred to NAPTIP

Victims of Trafficking

in Person & Smuggling of

Migrants Re-united

13.21



Summary of Migration cases

Irregular Migrants
Intercepted

Suspected Smugglers of Migrants Arrested

Human Trafficking & Child Labour Victims Rescued

Human Traffickers Arrested

Adamawa State





Passport Applications (Standard Passport) Year 2017-2018

	2017		2018
* i*i*i*	Minor (0-17)	234	Minor (0-17) 330
****	Adult (18-59)	4,033	Adult (18-59) 4,338
	Senior Citizen (60 & above)	558	Senior Citizen (60 & above)
Pritti	Total	4,825	75,146 Total
		YoY Chang	



Passport Issued in Nigeria



	2017	5,499	
:::	2018	5,260	
:::	YoY Change	(4.35)	



YoY Change	11.50

Adamawa State





ECOWAS Residence Cards Produced

CERPAC Issued

LOCATION

YOLA

YOLA

2017

126

2018

90

2018

CERPAC Centre

2017

90

YoY Change

Ě

YoY Change

(28.57)



Summary of Migration cases

Irregular Migrants
Intercepted

37

Human Trafficking & Child Labour Victims Reffered to NAPTIP

Human Trafficking and

Child Labour Trafficker

Referred to NAPTIP

0

0

Suspected Smugglers of Migrants Arrested

0

Human Trafficking & Child Labour Victims Rescued

0

Victims of Trafficking in Person & Smuggling of Migrants Re-united

0

Human Traffickers Arrested

Akwa-ibom State





Passport Applications (Standard Passport) Year 2017-2018

	2017			2018	
ATRIPIT	Minor (0-17)	1,048	PIPIPI	Minor (0-17)	1,368
****	Adult (18-59)	5,810	****	Adult (18-59)	8,403
	Senior Citizen (60 & above)	368		Senior Citizen (60 & above)	542
###	Total	7,226	â î Î Î Î Î	Total	10,313
		YoY Change	42.72		



Passport Issued in Nigeria



	2017	7,997
	2018	10,586
••	YoY Change	32.37



:::	YoY Change	(84.35	5)

Akwa-ibom State





ECOWAS Residence Cards Produced



CERPAC Issued

LOCATION

UYO

UYO

2017

34

2017

CERPAC Centre

259

2018

33

2018

124

YoY Change

(2.94)

Ě

YoY Change

(52.12)



Summary of Migration cases

Irregular Migrants
Intercepted

0

Human Trafficking & Child Labour Victims Reffered to NAPTIP

11

Suspected Smugglers of Migrants Arrested

0

Human Trafficking and Child Labour Trafficker Referred to NAPTIP

2

Human Trafficking & Child Labour Victims Rescued

11

Victims of Trafficking in Person & Smuggling of Migrants Re-united

11

Human Traffickers Arrested

Anambra State





Passport Applications (Standard Passport) Year 2017-2018

	2017			2018	
*****	Minor (0-17)	1,687	# i # i # i	Minor (0-17)	1,854
****	Adult (18-59)	13,948	****	Adult (18-59)	17,729
	Senior Citizen (60 & above)	793		Senior Citizen (60 & above)	1,072
â i i i i i i	Total	16,428	âi i i î î î î	Total	20,655
		YoY Change			



Passport Issued in Nigeria



ECOWAS Travel Certificate Issued

2017	

19,774

YoY Change

2018

5.49



2017

225

2018 861

YoY Change

282.67

Anambra State





ECOWAS Residence Cards Produced



CERPAC Issued

LOCAT	ONL
LOCAT	UN

AWKA

AWKA



2017

138



2018

52

49

2018

2017

CERPAC Centre

165



YoY Change

6.12

Ě

YoY Change

Human Trafficking & Child

Labour Victims Reffered

to NAPTIP

Human Trafficking and

Child Labour Trafficker

Referred to NAPTIP

19.57



Summary of Migration cases

Irregular Migrants
Intercepted

Suspected Smugglers of Migrants Arrested

Human Trafficking & Child Labour Victims Rescued

Victims of Trafficking in Person & Smuggling of Migrants Re-united

Human Traffickers Arrested

Bauchi State





Passport Applications (Standard Passport) Year 2017-2018

	2017		2018
*	Minor (0-17)	456	Minor (0-17) 369
*****	Adult (18-59)	3,043	Adult (18-59) 3,062
	Senior Citizen (60 & above)	911	Senior Citizen (60 & above)
TH	Total	4,410	7.75 Total 4,275
		YoY Change	e (3.06)



Passport Issued in Nigeria



	2017		5,013
	2018		4,398
		•	
	YoY Change		(12.27)



Bauchi State





ECOWAS Residence Cards Produced



CERPAC Centre

2017

CERPAC Issued

10	CA	TIC	M
LU	CA		

BAUCHI

BAUCHI



2017

10

588

2018

0

2018

359



YoY Change

(100.00)



Ě

YoY Change

(38.95)



Summary of Migration cases

Irregular Migrants
Intercepted

Suspected Smugglers of Migrants Arrested

Human Trafficking and
Child Labour Trafficker
Referred to NAPTIP

Human Trafficking & Child Labour Victims Rescued

Victims of Trafficking in Person & Smuggling of Migrants Re-united

Human Trafficking & Child

Labour Victims Reffered

to NAPTIP

Human Traffickers Arrested

Bayelsa State





Passport Applications (Standard Passport) Year 2017-2018

	2017			2018	
ATATAT	Minor (0-17)	1,107	PHRIPH	Minor (0-17)	1,761
*****	Adult (18-59)	7,229	*****	Adult (18-59)	10,694
	Senior Citizen (60 & above)	243		Senior Citizen (60 & above)	343
i i i i i i i i i i i i i i i i i i i	Total	8,579	i i i i i i i i i i i i i i i i i i i	Total	12,798
#	13.44			.500	,,,,,



Passport Issued in Nigeria

YoY Change



2017

49.18

ECOWAS Travel Certificate Issued

127

	2017		10,357
	2018		13,405
		'	
	VoV Change		29.43

<u></u>	2018	
	YoY Change	1

Bayelsa State





ECOWAS Residence Cards Produced



CERPAC Issued

LOCATION

YENOGOA

YENOGOA

2017

2017

CERPAC Centre

15

2018

1

2018

5

YoY Change

• • • • •

Ě

YoY Change

Human Trafficking & Child

Labour Victims Reffered

to NAPTIP

Human Trafficking and

Child Labour Trafficker

Referred to NAPTIP

(66.67)



Summary of Migration cases

Irregular Migrants
Intercepted

Suspected Smugglers of Migrants Arrested

Human Trafficking & Child Labour Victims Rescued

Victims of Trafficking in Person & Smuggling of Migrants Re-united

Human Traffickers Arrested

Benue State





Passport Applications (Standard Passport) Year 2017-2018

	2017		2018
PIPIPI	Minor (0-17)	375	Minor (0-17) 476
*****	Adult (18-59)	2,754	Adult (18-59) 3,271
	Senior Citizen (60 & above)	161	Senior Citizen (60 & above)
*† *† **	Total	3,290	7 7 7 7 Total 3,995
		YoY Change	



Passport Issued in Nigeria



ECOWAS Travel Certificate Issued

	2017	3,773	
:::	2018	4,093	
	YoY Change	8.48	



: 2	2018	145

YoY Change	(3.33)

Benue State





ECOWAS Residence Cards Produced



CERPAC Issued

LOCATI	ON
LOCAII	

MARKURDI

MAKURDI



2017

39

1,882



2018

87

2018

CERPAC Centre

2017

1,146



YoY Change

123.08



Ě

YoY Change

Human Trafficking & Child

Labour Victims Reffered

to NAPTIP

Human Trafficking and

Child Labour Trafficker

Referred to NAPTIP

(39.11)



Summary of Migration cases

Irregular Migrants
Intercepted

Suspected Smugglers of Migrants Arrested

Human Trafficking & Child Labour Victims Rescued

Victims of Trafficking in Person & Smuggling of Migrants Re-united

Human Traffickers Arrested

Borno State





Passport Applications (Standard Passport) Year 2017-2018

	2017			2018	
	Minor (0-17)	337	PHPHP	Minor (0-17)	440
*****	Adult (18-59)	5,254	****	Adult (18-59)	6,572
	Senior Citizen (60 & above)	622		Senior Citizen (60 & above)	769
	(oo a above)			(OO & above)	
ATT TH	Total	6,213	THE TENT	Total	7,781



Passport Issued in Nigeria

YoY Change



ECOWAS Travel Certificate Issued

421

	2017	6,772
:::	2018	7,724



14.06



25.24



YoY Change	(15.44)
 101 Change	(13.44)

YoY Change

Borno State





ECOWAS Residence Cards Produced



CERPAC Issued

LOCATION

MAIDUGURI

MAIDUGURI

2017

2018

141

2018

CERPAC Centre

2017

YoY Change

Ě

YoY Change



Summary of Migration cases

Irregular Migrants
Intercepted

Suspected Smugglers of Migrants Arrested

Human Trafficking & Child Labour Victims Rescued

Victims of Trafficking in Person & Smuggling of Migrants Re-united

Human Trafficking & Child

Labour Victims Reffered

to NAPTIP

Human Trafficking and

Child Labour Trafficker

Referred to NAPTIP

Human Traffickers Arrested

Cross River State





Passport Applications (Standard Passport) Year 2017-2018

	2017		2018
	Minor (0-17)	724	Minor (0-17) 934
****	Adult (18-59)	4,300	Adult (18-59) 5,400
	Senior Citizen (60 & above)	226	Senior Citizen (60 & above)
	Total	5,250	7 7 7 7 7 7 7 7 7 7 7 7 7 7 7 7 7 7 7
		VoV Change	26.70



Passport Issued in Nigeria



2017	6,140	
2018	6,829	
YoY Change	11.22	



:::	YoY Change	2,516.67

Cross River State





ECOWAS Residence Cards Produced



CERPAC Issued

LOCATION

CALABAR

CALABAR

118

2017

35

2018

38

2018

CERPAC Centre

2017

91

YoY Change

8.57

Ě

YoY Change

(22.88)



Summary of Migration cases

Irregular Migrants
Intercepted

0

4

Suspected Smugglers of Migrants Arrested

0

2

Human Trafficking & Child Labour Victims Rescued

7

Victims of Trafficking in Person & Smuggling of Migrants Re-united

Human Trafficking & Child

Labour Victims Reffered

to NAPTIP

Human Trafficking and

Child Labour Trafficker

Referred to NAPTIP

2

Human Traffickers Arrested

Delta State (ASABA)





Passport Applications (Standard Passport) Year 2017-2018

	2017		\neg		2018	
	Minor (0-17)	2,298		Print	Minor (0-17)	3,336
*****	Adult (18-59)	15,579		****	Adult (18-59)	22,673
	Senior Citizen (60 & above)	748			Senior Citizen (60 & above)	1,035
âi T T nh	Total	18,625		^	Total	27,044
				11 N. A. M. 11 111.		



Passport Issued in Nigeria

YoY Change



45.20

2017	20,231
2018	27,386
YoY Change	35.37



***	YoY Change	(5	.34)

Delta State (WARRI)





Passport Applications (Standard Passport) Year 2017-2018

	2017			2018	
	Minor (0-17)	3,018	#####	Minor (0-17)	3,599
****	Adult (18-59)	14,276	****	Adult (18-59)	16,020
	Senior Citizen (60 & above)	717		Senior Citizen (60 & above)	981
Pri PP M	Total	18,011	PiŤŤŤ	Total	20,600
		YoY Change	14.37		



Passport Issued in Nigeria



ECOWAS Travel Certificate Issued

693

656

2017	20,268
2018	21,087
YoY Change	4.04



:::	YoY Change	(5.34)

Delta State





ECOWAS Residence Cards Produced



CERPAC Centre

2017

2018

CERPAC Issued

10	CAT	ION
	CAI	ION

ASABA

18

8

ASABA



2017

159



2018

142



YoY Change

(55.56)



YoY Change

Human Trafficking & Child

Labour Victims Reffered

to NAPTIP

Human Trafficking and

Child Labour Trafficker

Referred to NAPTIP

Victims of Trafficking

in Person & Smuggling of

Migrants Re-united

(10.69)



Summary of Migration cases

Irregular Migrants
Intercepted

0

0

Suspected Smugglers of Migrants Arrested

0

0

1

Human Trafficking & Child Labour Victims Rescued

0

Human Traffickers Arrested

Ebonyi State





Passport Applications (Standard Passport) Year 2017-2018

	2017			2018	
	Minor (0-17)	560	P i P i P i	Minor (0-17)	573
****	Adult (18-59)	5,474	****	Adult (18-59)	6,179
	Senior Citizen (60 & above)	151		Senior Citizen (60 & above)	182
	Total	6,185	Pri PP II	Total	6,934
		YoY Change	12.11		



Passport Issued in Nigeria



	2017	7,360	
:::	2018	6,950	
	YoY Change	(5.57)	



:::	YoY Change	29.31

Ebonyi State





ECOWAS Residence Cards Produced



CERPAC Issued

LOCATION

ABAKALIKI

ABAKALIKI

2017

2017

30

2018

0

2018

CERPAC Centre

YoY Change

• • • • •

YoY Change

(100.00)



Summary of Migration cases

Irregular Migrants
Intercepted

0

Human Trafficking & Child Labour Victims Reffered to NAPTIP

Human Trafficking and

Child Labour Trafficker

Referred to NAPTIP

0

0

Suspected Smugglers of Migrants Arrested

0

Human Trafficking & Child Labour Victims Rescued

1

Victims of Trafficking in Person & Smuggling of Migrants Re-united

1

Human Traffickers Arrested

Edo State





Passport Applications (Standard Passport) Year 2017-2018

	2017		2018
PIPIPI	Minor (0-17)	4,793	Minor (0-17) 6,838
*****	Adult (18-59)	14,524	Adult (18-59) 27,849
	Senior Citizen		
	(60 & above)	1,608	Senior Citizen (60 & above) 2,427
Prittin	Total	20,925	77 7 7 Total 37,114

YoY Change



Passport Issued in Nigeria



77.37

	2017		25,145
<u>:::</u>	2018		38,612
		ı	
	YoY Change		53.56



Edo State





ECOWAS Residence Cards Produced



CERPAC Issued

LOCATION

BENIN

BENIN

2017

245

2018

31

2018

CERPAC Centre

2017

175

YoY Change

Ě

YoY Change

(28.57)



Summary of Migration cases

Irregular Migrants
Intercepted

18

Human Trafficking & Child Labour Victims Reffered to NAPTIP

Human Trafficking and

Child Labour Trafficker

Referred to NAPTIP

2

Suspected Smugglers of Migrants Arrested

4

Human Trafficking & Child Labour Victims Rescued

11

Victims of Trafficking in Person & Smuggling of Migrants Re-united

11

0

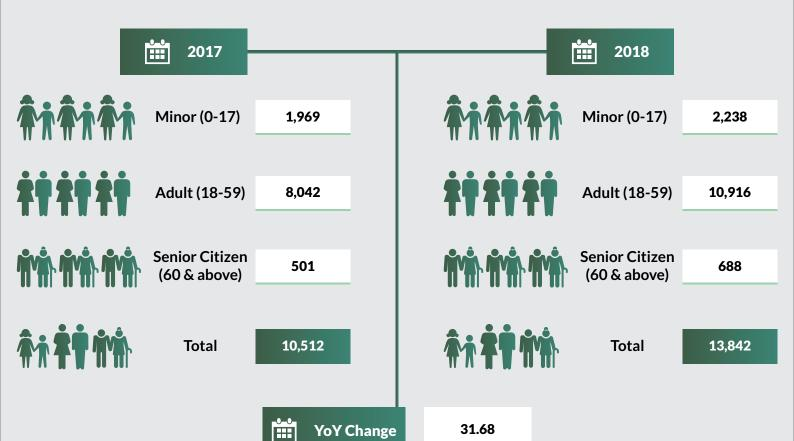
Human Traffickers Arrested

Ekiti State





Passport Applications (Standard Passport) Year 2017-2018





Passport Issued in Nigeria



	2017		13,299
•••	2018		14,614
		'	
	YoY Change		9.89

2017	236
2018	1394
YoY Change	490.68

Ekiti State





ECOWAS Residence Cards Produced



CERPAC Centre

2017

CERPAC Issued

LOCATION

ADO EKITI

ADO EKITI

2017

98

2018

2018

Ě

14

YoY Change

4

YoY Change

Human Trafficking & Child

Labour Victims Reffered

to NAPTIP

Human Trafficking and

Child Labour Trafficker

Referred to NAPTIP

(85.71)



Summary of Migration cases

Irregular Migrants
Intercepted

0

5

3

Suspected Smugglers of Migrants Arrested

0

Human Trafficking & Child Labour Victims Rescued

20

Victims of Trafficking in Person & Smuggling of Migrants Re-united

15

Human Traffickers Arrested

Enugu State





Passport Applications (Standard Passport) Year 2017-2018

	2017			2018	
ATATAT	Minor (0-17)	2,168	PHRIP	Minor (0-17)	3,029
****	Adult (18-59)	13,616	****	Adult (18-59)	20,222
	Senior Citizen (60 & above)	1,038		Senior Citizen (60 & above)	1,346
Pritti	Total	16,822	Pri PP III	Total	24,597



Passport Issued in Nigeria

32.08

YoY Change




22.74

ECOWAS Travel Certificate Issued

:	2017	19,014
· · · · · · · · · · · · · · · · · · ·	2018	25,113



2017



351

YoY Change

Enugu State





ECOWAS Residence Cards Produced



CERPAC Issued

LOCAT	ONL
LOCAT	UN

ENUGU

ENUGU



29

2017

CERPAC Centre

201



2018

35

2018

Ě

197



YoY Change

20.69



YoY Change

(1.99)



Summary of Migration cases

Irregular Migrants
Intercepted

Suspected Smugglers of Migrants Arrested

Human Trafficking & Child Labour Victims Rescued

Victims of Trafficking in Person & Smuggling of Migrants Re-united

Human Trafficking & Child

Labour Victims Reffered

to NAPTIP

Human Trafficking and

Child Labour Trafficker

Referred to NAPTIP

Human Traffickers Arrested

Gombe State





Passport Applications (Standard Passport) Year 2017-2018

	2017		2018
	Minor (0-17)	223	Minor (0-17) 343
*****	Adult (18-59)	3,908	Adult (18-59) 4,420
	Senior Citizen (60 & above)	497	Senior Citizen (60 & above)
	Total	4,628	7 7 7 7 7 7 7 7 7 7 7 7 7 7 7 7 7 7 7
		YoY Change	14.80



Passport Issued in Nigeria



2017


YoY Change

ECOWAS Travel Certificate Issued

110

213.64

	2017	4,830
:	2018	5,203
	YoY Change	7.72



Gombe State





ECOWAS Residence Cards Produced



CERPAC Issued

LOCATION

GOMBE

GOMBE

2017

2017

CERPAC Centre

3

2018

2018

22

YoY Change

Ě

YoY Change

633.33



Summary of Migration cases

Irregular Migrants
Intercepted

Suspected Smugglers of Migrants Arrested

Human Trafficking & Child Labour Victims Rescued

Victims of Trafficking in Person & Smuggling of Migrants Re-united

Human Trafficking & Child

Labour Victims Reffered

to NAPTIP

Human Trafficking and

Child Labour Trafficker

Referred to NAPTIP

Human Traffickers Arrested

Imo State





Passport Applications (Standard Passport) Year 2017-2018

	2017		2018
PIPIPI	Minor (0-17)	2,204	Minor (0-17) 3,146
****	Adult (18-59)	16,512	Adult (18-59) 22,904
	Senior Citizen		
	(60 & above)	1,226	Senior Citizen (60 & above)
Prittin	Total	19,942	77,758 Total 27,758



Passport Issued in Nigeria

17.41

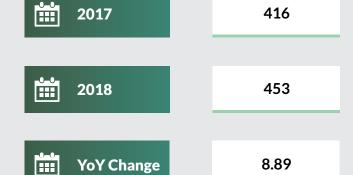
YoY Change



39.19

ECOWAS Travel Certificate Issued

2017	23,789
2018	27,930



YoY Change

Imo State





ECOWAS Residence Cards Produced



CERPAC Issued

LOCATION

OWERRI

OWERRI

2017

19

2,170

2018

52

2018

2017

CERPAC Centre

1,146

YoY Change

173.68

Ě

YoY Change

Human Trafficking & Child

Labour Victims Reffered

to NAPTIP

Human Trafficking and

Child Labour Trafficker

Referred to NAPTIP

(47.19)



Summary of Migration cases

Irregular Migrants
Intercepted

Suspected Smugglers of Migrants Arrested

Human Trafficking & Child Labour Victims Rescued

Victims of Trafficking in Person & Smuggling of Migrants Re-united

Human Traffickers Arrested

Jigawa State





Passport Applications (Standard Passport) Year 2017-2018

	2017		2018
	Minor (0-17)	545	Minor (0-17) 591
****	Adult (18-59)	7,588	Adult (18-59) 8,450
	Senior Citizen (60 & above)	835	Senior Citizen (60 & above) 731
*††† *	Total	8,968	7,772 Total 9,772
		VoV Change	8.97



Passport Issued in Nigeria



ECOWAS Travel Certificate Issued

33.04

	2017	9,673
:::	2018	9,732
:::	YoY Change	0.61

2017	914
2018	1216

YoY Change

Jigawa State





ECOWAS Residence Cards Produced



CERPAC Issued

LOCATION

DUTSE

DUTSE

Ě

2017

22

2

2018

9

2018

CERPAC Centre

2017

6

ı

YoY Change

(59.09)

Ĭ

Ě

YoY Change

Human Trafficking & Child

Labour Victims Reffered

to NAPTIP

Human Trafficking and

Child Labour Trafficker

Referred to NAPTIP

Victims of Trafficking

in Person & Smuggling of

Migrants Re-united

200.00



Summary of Migration cases

Irregular Migrants Intercepted

0

5

0

0

Suspected Smugglers of Migrants Arrested

0

Human Trafficking & Child Labour Victims Rescued

5

Human Traffickers Arrested

Kaduna State





Passport Applications (Standard Passport) Year 2017-2018

	2017		2018	
PIPIPI	Minor (0-17)	2,137	Minor (0-17)	3,155
202020	Adult (18-59)	14,338	Adult (18-59	9) 19,613
	Senior Citizen	1,152	Senior Citize	7 40-7
	(60 & above)	, ,		,
	Total	17,627	Total	24,460



Passport Issued in Nigeria

YoY Change



38.76

ECOWAS Travel Certificate Issued

	2017	23,124	
	2018	25,285	
	VoV Change	9 35	



Kaduna State





ECOWAS Residence Cards Produced



CERPAC Issued

LOC	· / T	
LU	-/A\	

KADUNA

KADUNA



2017

685

513

2018

400

2018

CERPAC Centre

2017

521



YoY Change

(41.61)



Ě

YoY Change

Human Trafficking & Child

Labour Victims Reffered

to NAPTIP

Human Trafficking and

Child Labour Trafficker

Referred to NAPTIP

Migrants Re-united

1.56



Summary of Migration cases

Irregular Migrants Intercepted

16

Suspected Smugglers of Migrants Arrested

0

Human Trafficking & Child Labour Victims Rescued

13

Victims of Trafficking in Person & Smuggling of

29

0

0

Human Traffickers Arrested

Kano State (DAWAKIN-KUDU)





Passport Applications (Standard Passport) Year 2017-2018

	2017			2018	
	Minor (0-17)	399	PIPIPI	Minor (0-17)	1,028
*****	Adult (18-59)	2,682	****	Adult (18-59)	8,091
	Senior Citizen	263		Senior Citizen	654
	(60 & above)			(60 & above)	
	Total	3,344	THE THE	Total	9,773



Passport Issued in Nigeria



2017

2018

ECOWAS Travel Certificate Issued

2017		
2018		1

YoY Change	

3,284

YoY Change

10,404

216.81

YoY Change

192.25

1585

1,525

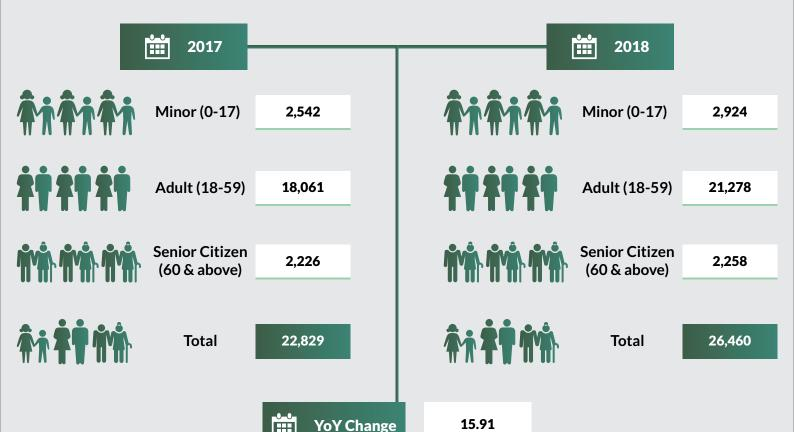
3.93

Kano State (KANO)





Passport Applications (Standard Passport) Year 2017-2018





Ĭ

Passport Issued in Nigeria

10.72



ECOWAS Travel Certificate Issued

2017	26,669
2018	29,527



YoY Change

Kano State





ECOWAS Residence Cards Produced



CERPAC Issued

\Box	\boldsymbol{c} $\boldsymbol{\lambda}$ $\boldsymbol{\tau}$	ION
	CAI	

KANO

KANO



152

2017

CERPAC Centre

1,465



2018

618

Ě

2018

1,645



YoY Change

306.58



YoY Change

12.29



Summary of Migration cases

Irregular Migrants
Intercepted

34

7

Suspected Smugglers of Migrants Arrested

4

Human Trafficking & Child Labour Victims Rescued

58

Victims of Trafficking in Person & Smuggling of Migrants Re-united

Human Trafficking & Child

Labour Victims Reffered

to NAPTIP

Human Trafficking and

Child Labour Trafficker

Referred to NAPTIP

52

0

Human Traffickers Arrested

Katsina State





Passport Applications (Standard Passport) Year 2017-2018

	2017		2018
THATAT	Minor (0-17)	820	Minor (0-17) 804
****	Adult (18-59)	9,567	Adult (18-59) 9,382
	Senior Citizen (60 & above)	965	Senior Citizen (60 & above)
Prittin	Total	11,352	Total 11,172
		YoY Change	(1.59)



Passport Issued in Nigeria



ECOWAS Travel Certificate Issued

	2017	11,943
	2018	11,097
	YoY Change	(7.08)



Katsina State





ECOWAS Residence Cards Produced



CERPAC Issued

LOCATION

KASTINA

KASTINA

2017

21

59

2018

40

2018

2017

CERPAC Centre

40

YoY Change

90.48

Ě

YoY Change

(32.20)



Summary of Migration cases

Irregular Migrants
Intercepted

0

Human Trafficking & Child Labour Victims Reffered to NAPTIP

Human Trafficking and

Child Labour Trafficker

Referred to NAPTIP

45

2

Suspected Smugglers of Migrants Arrested

1

Human Trafficking & Child Labour Victims Rescued

94

Victims of Trafficking in Person & Smuggling of Migrants Re-united

4

Human Traffickers Arrested

Kebbi State





Passport Applications (Standard Passport) Year 2017-2018

	2017		2018
	Minor (0-17)	151	Minor (0-17) 206
****	Adult (18-59)	5,765	Adult (18-59) 3,748
	Senior Citizen (60 & above)	498	Senior Citizen (60 & above)
*† *† **	Total	6,414	7 2 7 7 7 7 7 7 7 7 7 7 7 7 7 7 7 7 7 7
		YoY Change	



Passport Issued in Nigeria



ECOWAS Travel Certificate Issued

449

2017	6,372
2018	4,431
YoY Change	(30.46)





Kebbi State





ECOWAS Residence Cards Produced



CERPAC Issued

LOCATION

BIRNIN KEBBI

KEBBI

2017

2017

CERPAC Centre

14

2018

3

2018

YoY Change

Ě

YoY Change

(100.00)



Summary of Migration cases

Irregular Migrants
Intercepted

Suspected Smugglers of Migrants Arrested

Human Trafficking & Child Labour Victims Rescued

Victims of Trafficking in Person & Smuggling of Migrants Re-united

Human Trafficking & Child

Labour Victims Reffered

to NAPTIP

Human Trafficking and

Child Labour Trafficker

Referred to NAPTIP

Human Traffickers Arrested

Kogi State





Passport Applications (Standard Passport) Year 2017-2018

	2017		2018
	Minor (0-17)	1,309	Minor (0-17) 1,104
****	Adult (18-59)	8,108	Adult (18-59) 6,142
	Senior Citizen (60 & above)	497	Senior Citizen (60 & above)
TH	Total	9,914	7,598
		YoY Change	(23.36)

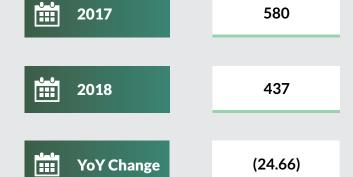


Passport Issued in Nigeria



ECOWAS Travel Certificate Issued

••• •••	2017		10,356
		l	
	2018		7,883
		'	
0.0	VoV Change		(23.88)



Kogi State





ECOWAS Residence Cards Produced



CERPAC Issued

LOCATION

LOKOJA

LOKOJA

2017

2017

CERPAC Centre

45

2018

5

2018

76

YoY Change

• • ###

Ě

YoY Change

68.89



Summary of Migration cases

Irregular Migrants
Intercepted

Suspected Smugglers of Migrants Arrested

Human Trafficking & Child Labour Victims Rescued

Victims of Trafficking in Person & Smuggling of Migrants Re-united

Human Trafficking & Child

Labour Victims Reffered

to NAPTIP

Human Trafficking and

Child Labour Trafficker

Referred to NAPTIP

Human Traffickers Arrested

Kwara State





Passport Applications (Standard Passport) Year 2017-2018

	2017		2018	
	Minor (0-17)	1,703	Minor (0-17	7) 2,721
****	Adult (18-59)	9,887	Adult (18-5	9) 16,061
	Senior Citizen (60 & above)	1,498	Senior Citiz (60 & abov	
Prittin	Total	13,088	Total	20,748
11 /1 W W 00 001				



Passport Issued in Nigeria

40.85

YoY Change




ECOWAS Travel Certificate Issued

267

309

·••	2017	14,910)
•••	2018	21,001	L



2017

58.53



YoY Change

Kwara State





ECOWAS Residence Cards Produced



CERPAC Issued

LOCATION

ILORIN

ILORIN

2017

41

89

2018

46

2018

CERPAC Centre

2017

146

YoY Change

12.20

Ě

YoY Change

64.04



Summary of Migration cases

Irregular Migrants
Intercepted

0

0

Suspected Smugglers of Migrants Arrested

0

0

Human Trafficking & Child Labour Victims Rescued

11

Victims of Trafficking in Person & Smuggling of Migrants Re-united

Human Trafficking & Child

Labour Victims Reffered

to NAPTIP

Human Trafficking and

Child Labour Trafficker

Referred to NAPTIP

6

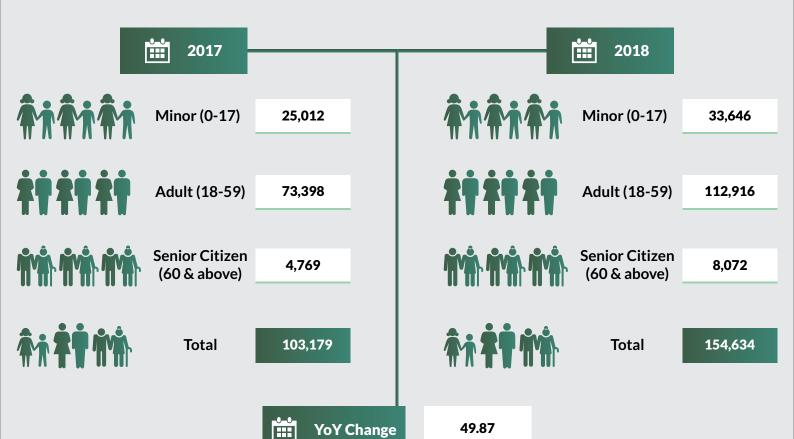
Human Traffickers Arrested

Lagos State (IKOYI)





Passport Applications (Standard Passport) Year 2017-2018



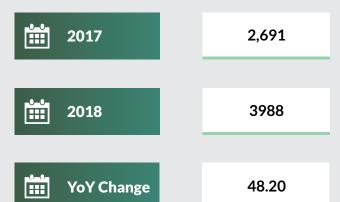


Passport Issued in Nigeria



ECOWAS Travel Certificate Issued

	2017	132,940
	2018	153,565
	VoV Change	15 51



Lagos State (ALAUSA)





Passport Applications (Standard Passport) Year 2017-2018

	2017			2018	
	Minor (0-17)	15,738	Pr Pr	Minor (0-17)	19,253
****	Adult (18-59)	38,771	****	Adult (18-59)	53,186
	Senior Citizen (60 & above)	2,866		Senior Citizen (60 & above)	4,421
Pritti	Total	57,375	* † † † †	Total	76,860
		YoY Change	33.96		



Passport Issued in Nigeria



ECOWAS Travel Certificate Issued

2017	66,084
2018	76,602
YoY Change	15.92



Lagos State (FESTAC)





Passport Applications (Standard Passport) Year 2017-2018

	2017		2018	
	Minor (0-17)	9,889	Minor (0-17) 12,036	5
****	Adult (18-59)	36,081	Adult (18-59) 48,587	7
	Senior Citizen (60 & above)	2,026	Senior Citizen (60 & above)	;
PiŤŤŤ	Total	47,996	77 77 77 Total 63,40:	1
		YoY Change	a 32.10	




Passport Issued in Nigeria



ECOWAS Travel Certificate Issued

	2017	55,873
	2018	62,681
	YoY Change	12.18



2,691 2017

3988 2018

48.20 **YoY Change**

Lagos State (FESTAC)





ECOWAS Residence Cards Produced



CERPAC Issued

LOCATION

LAGOS

LAGOS

2017

944

22,228

2018

1301

2018

2017

CERPAC Centre

19,347

YoY Change

37.82

Ě

YoY Change

(12.96)



Summary of Migration cases

Irregular Migrants
Intercepted

Suspected Smugglers of Migrants Arrested

Human Trafficking & Child Labour Victims Rescued

Victims of Trafficking in Person & Smuggling of Migrants Re-united

Human Trafficking & Child

Labour Victims Reffered

to NAPTIP

Human Trafficking and

Child Labour Trafficker

Referred to NAPTIP

Human Traffickers Arrested

Nasarawa State





Passport Applications (Standard Passport) Year 2017-2018

	2017			2018	
	Minor (0-17)	158	PiPiPi	Minor (0-17)	222
****	Adult (18-59)	2,502	****	Adult (18-59)	2,799
	Senior Citizen (60 & above)	169		Senior Citizen (60 & above)	150
Priti	Total	2,829	* †††	Total	3,171
		YoY Change	12.09		




Passport Issued in Nigeria



2017

ECOWAS Travel Certificate Issued

2017	2,828
2018	3,181
YoY Change	12.48



Nasarawa State





ECOWAS Residence Cards Produced

CERPAC Issued

LOCATION

LAFIA

LAFIA

2017

4

9

2018

61

2018

CERPAC Centre

2017

220

YoY Change

1.425.00

Ě

YoY Change

2.344.44



Summary of Migration cases

Irregular Migrants
Intercepted

Suspected Smugglers of Migrants Arrested

Human Trafficking & Child Labour Victims Rescued

Victims of Trafficking in Person & Smuggling of Migrants Re-united

Human Trafficking & Child

Labour Victims Reffered

to NAPTIP

Human Trafficking and

Child Labour Trafficker

Referred to NAPTIP

Human Traffickers Arrested

Niger State





Passport Applications (Standard Passport) Year 2017-2018

	2017			2018	
*	Minor (0-17)	369	# i # i#	Minor (0-17)	644
*****	Adult (18-59)	6,414	****	Adult (18-59)	6,687
	Senior Citizen (60 & above)	962		Senior Citizen (60 & above)	621
âi ti m	Total	7,745	*† †† †	Total	7,952
		YoY Change		•••	



Passport Issued in Nigeria



ECOWAS Travel Certificate Issued

544

452

	2017	9,633
•••	2018	8,168
	YoY Change	(15.21)



2017



Niger State





ECOWAS Residence Cards Produced



CERPAC Issued

10	$\sim \Lambda T$	ION
LU	CAI	

MINNA

MINNA

35



2017

6

2018

7

2018

CERPAC Centre

2017

21

YoY Change

16.67

Ě

YoY Change

Human Trafficking & Child

Labour Victims Reffered

to NAPTIP

Human Trafficking and

Child Labour Trafficker

Referred to NAPTIP

Victims of Trafficking

Migrants Re-united

(40.00)



Summary of Migration cases

Irregular Migrants
Intercepted

76

0

Suspected Smugglers of Migrants Arrested

12

0

77

Human Trafficking & Child Labour Victims Rescued

0

in Person & Smuggling of

Human Traffickers Arrested

0

Ogun State





Passport Applications (Standard Passport) Year 2017-2018

	2017			2018	
	Minor (0-17)	5,924	PiPiPi	Minor (0-17)	9,945
*****	Adult (18-59)	18,147	****	Adult (18-59)	37,307
	Senior Citizen (60 & above)	1,363		Senior Citizen (60 & above)	2,510
âi tr iâ	Total	25,434	â ti nh	Total	49,762
T N W W W W					



Passport Issued in Nigeria



ECOWAS Travel Certificate Issued

1,162

	2017	30,321
:::	2018	48,892

61.2	25

YoY Change



95.65



 YoY Change	(33.65)	

YoY Change

Ogun State





ECOWAS Residence Cards Produced



CERPAC Issued

LOCATION

ABEOKUTA

ABEOKUTA

2017 ---

iiii

2017

CERPAC Centre

1,677

2018

54

2018

203

YoY Change

YoY Change

(87.90)



Summary of Migration cases

Irregular Migrants
Intercepted

10

Human Trafficking & Child Labour Victims Reffered to NAPTIP

Human Trafficking and

Child Labour Trafficker

Referred to NAPTIP

0

Suspected Smugglers of Migrants Arrested

0

Human Trafficking & Child Labour Victims Rescued

4

Victims of Trafficking in Person & Smuggling of Migrants Re-united

0

0

Human Traffickers Arrested

Ondo State





Passport Applications (Standard Passport) Year 2017-2018

	2017		_	2018
PiPiPi	Minor (0-17)	2,837		Minor (0-17) 3,344
	Adult (18-59)	12,676		Adult (18-59) 18,490
		12,070		TITITI
	Senior Citizen (60 & above)	867		Senior Citizen (60 & above)
Pri PP III	Total	16,380		7 7 7 7 Total 23,067

YoY Change



Passport Issued in Nigeria




40.82

ECOWAS Travel Certificate Issued

	2017	21,640
	2018	23,258
	YoY Change	7.48

iii	2018
	YoY Chang

2017



Ondo State





ECOWAS Residence Cards Produced



CERPAC Issued

LOCATION

AKURE

AKURE

2017

19

2018

13

2018

CERPAC Centre

2017

72

YoY Change

(31.58)

• • • • •

Ě

YoY Change

Human Trafficking & Child

Labour Victims Reffered

to NAPTIP

Human Trafficking and

Child Labour Trafficker

Referred to NAPTIP

Migrants Re-united

(100.00)



Summary of Migration cases

Irregular Migrants
Intercepted

0

0

Suspected Smugglers of Migrants Arrested

0

0

1

Human Trafficking & Child Labour Victims Rescued

0

Victims of Trafficking in Person & Smuggling of

Human Traffickers Arrested

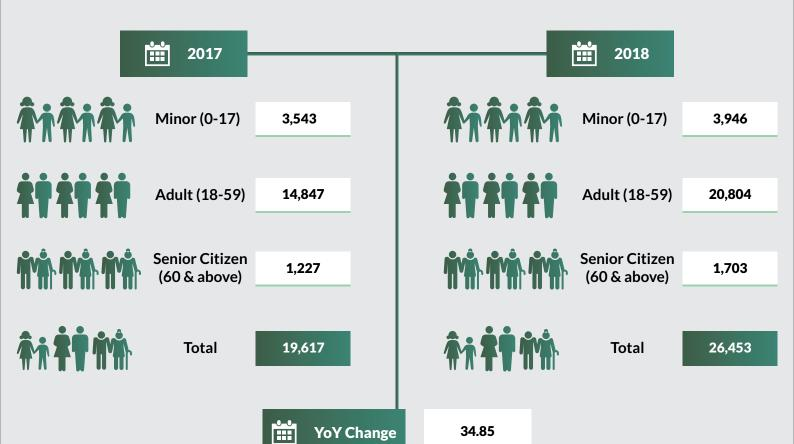
0

Osun State





Passport Applications (Standard Passport) Year 2017-2018





Passport Issued in Nigeria




ECOWAS Travel Certificate Issued

···	2017	25,958
:::	2018	26,642
	YoY Change	2.64



2017



(85.02)

Osun State





ECOWAS Residence Cards Produced



CERPAC Issued

LOCATION

OSOGBO

OSOGBO

2017

2017

CERPAC Centre

117

2018

47

2018

47

YoY Change

• • • • •

Ě

YoY Change

Human Trafficking & Child

Labour Victims Reffered

to NAPTIP

Human Trafficking and

Child Labour Trafficker

Referred to NAPTIP

Victims of Trafficking

in Person & Smuggling of

Migrants Re-united

(59.83)



Summary of Migration cases

Irregular Migrants
Intercepted

0

0

Suspected Smugglers of Migrants Arrested

0

Human Trafficking & Child Labour Victims Rescued

0

1

0

Human Traffickers Arrested

Oyo State





Passport Applications (Standard Passport) Year 2017-2018

	2017			2018	
	Minor (0-17)	8,726	####	Minor (0-17)	12,595
*****	Adult (18-59)	27,974	****	Adult (18-59)	49,630
	Senior Citizen (60 & above)	2,492		Senior Citizen (60 & above)	4,236
âi ti nh	Total	39,192	â tin	Total	66,461
T /			T /		



Passport Issued in Nigeria

YoY Change



2017

69.58

ECOWAS Travel Certificate Issued

••• •••	2017	49,453
···	2018	68,011
 	YoY Change	37.53



Oyo State





ECOWAS Residence Cards Produced



CERPAC Issued

LOCATION

IBADAN

IBADAN

2017

197

2017

CERPAC Centre

1,000

2018

478

2018

394

YoY Change

142.64

Ě

YoY Change

(60.60)



Summary of Migration cases

Irregular Migrants
Intercepted

0

Suspected Smugglers of Migrants Arrested

0

1

1

Human Trafficking & Child Labour Victims Rescued

163

Victims of Trafficking in Person & Smuggling of Migrants Re-united

Human Trafficking & Child

Labour Victims Reffered

to NAPTIP

Human Trafficking and

Child Labour Trafficker

Referred to NAPTIP

148

Human Traffickers Arrested

Plateau State





Passport Applications (Standard Passport) Year 2017-2018

	2017		2018
*****	Minor (0-17)	897	Minor (0-17) 1,175
****	Adult (18-59)	5,668	Adult (18-59) 7,821
	Senior Citizen (60 & above)	451	Senior Citizen (60 & above)
* i ††† *	Total	7,016	7,692 Total 9,692
		YoY Change	38.14



Passport Issued in Nigeria



2017

ECOWAS Travel Certificate Issued

	2017	7,972
•••	2018	9,862
	YoY Change	23.71

2018	254

Plateau State





ECOWAS Residence Cards Produced



CERPAC Issued

LOCATION

JOS

JOS

2

2017 ---

CERPAC Centre

2017

293

2018

156

2018

261

YoY Change

YoY Change

(10.92)



Summary of Migration cases

Irregular Migrants
Intercepted

Suspected Smugglers of Migrants Arrested

Human Trafficking & Child Labour Victims Rescued

Victims of Trafficking in Person & Smuggling of Migrants Re-united

Human Trafficking & Child

Labour Victims Reffered

to NAPTIP

Human Trafficking and

Child Labour Trafficker

Referred to NAPTIP

Human Traffickers Arrested

Rivers State





Passport Applications (Standard Passport) Year 2017-2018

	2017		2018
	Minor (0-17)	5,515	Minor (0-17) 8,304
****	Adult (18-59)	16,974	Adult (18-59) 25,958
	Senior Citizen (60 & above)	919	Senior Citizen (60 & above)
	Total	23,408	77 7 7 7 Total 35,846



Passport Issued in Nigeria

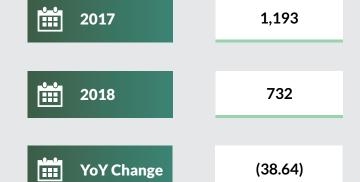
YoY Change



53.14

ECOWAS Travel Certificate Issued

2017	27,998
2018	36,247
YoY Change	29.46



Rivers State





ECOWAS Residence Cards Produced



CERPAC Issued

LOCATION

PORT HARCOURT

PORT HARCOURT

2017

18

881

2018

0

2018

2017

CERPAC Centre

771

YoY Change

Ě

YoY Change

(12.49)



Summary of Migration cases

Irregular Migrants
Intercepted

0

0

Suspected Smugglers of Migrants Arrested

0

Human Trafficking & Child Labour Victims Rescued

2

Victims of Trafficking in Person & Smuggling of Migrants Re-united

Human Trafficking & Child

Labour Victims Reffered

to NAPTIP

Human Trafficking and

Child Labour Trafficker

Referred to NAPTIP

2

0

Human Traffickers Arrested

Sokoto State





Passport Applications (Standard Passport) Year 2017-2018

	2017		2018	
	Minor (0-17)	458	Minor (0-17)	471
****	Adult (18-59)	6,229	Adult (18-59)	4,837
	Senior Citizen (60 & above)	968	Senior Citizen (60 & above)	759
Pri PP M	Total	7,655	Total	6,067
		YoY Chang	(20.74)	



Passport Issued in Nigeria

(14.08)



ECOWAS Travel Certificate Issued

2017	7,700
2018	6,616



2017

1,250

YoY Change

Sokoto State





ECOWAS Residence Cards Produced



CERPAC Issued

10	CA	TIC	M
LU	CA		

SOKOTO

SOKOTO



2017

54

2017

CERPAC Centre

75

2018

52

2018

12

YoY Change

(3.70)



Ě

YoY Change

(84.00)



Summary of Migration cases

Irregular Migrants
Intercepted

Suspected Smugglers of Migrants Arrested

Human Trafficking & Child Labour Victims Rescued

Victims of Trafficking in Person & Smuggling of Migrants Re-united

Human Trafficking & Child

Labour Victims Reffered

to NAPTIP

Human Trafficking and

Child Labour Trafficker

Referred to NAPTIP

Human Traffickers Arrested

Taraba State





Passport Applications (Standard Passport) Year 2017-2018

	2017		2018
	Minor (0-17)	89	Minor (0-17) 102
****	Adult (18-59)	3,046	Adult (18-59) 2,051
	Senior Citizen (60 & above)	202	Senior Citizen (60 & above)
TH	Total	3,337	7 2 1 1 2,337 Total 2,337
11 /1 00 001		YoY Change	



Passport Issued in Nigeria



ECOWAS Travel Certificate Issued

••• •••	2017	3,369
••• •••	2018	2,464
	YoY Change	(26.86)



Taraba State





ECOWAS Residence Cards Produced



CERPAC Issued

LOCATION

JALINGO

JALINGO

2017

14

8

2018

14

2018

2017

CERPAC Centre

YoY Change

Ě

YoY Change

Human Trafficking & Child

Labour Victims Reffered

to NAPTIP

Human Trafficking and

Child Labour Trafficker

Referred to NAPTIP

(100.00)



Summary of Migration cases

Irregular Migrants
Intercepted

Suspected Smugglers of Migrants Arrested

Human Trafficking & Child Labour Victims Rescued

Victims of Trafficking in Person & Smuggling of Migrants Re-united

Human Traffickers Arrested

Yobe State





Passport Applications (Standard Passport) Year 2017-2018

	2017		2018
	Minor (0-17)	74	Minor (0-17) 340
****	Adult (18-59)	1,999	Adult (18-59) 1,767
	Senior Citizen (60 & above)	381	Senior Citizen (60 & above) 518
*††† **	Total	2,454	7.625 Total 2,625
		YoY Chang	



Passport Issued in Nigeria



ECOWAS Travel Certificate Issued

	2017	2,629
	2018	2,713
:::	YoY Change	3.20





:::	YoY Change	71.55

Yobe State





ECOWAS Residence Cards Produced



CERPAC Issued

LOCATION

DAMATURU

DAMATURU

2017

17

2018

16

2018

CERPAC Centre

2017

YoY Change

(5.88)

Ě

YoY Change



Summary of Migration cases

Irregular Migrants
Intercepted

0

9

Suspected Smugglers of Migrants Arrested

0

Human Trafficking & Child Labour Victims Rescued

9

Victims of Trafficking in Person & Smuggling of Migrants Re-united

Human Trafficking & Child

Labour Victims Reffered

to NAPTIP

Human Trafficking and

Child Labour Trafficker

Referred to NAPTIP

9

1

Human Traffickers Arrested

Zamfara State





Passport Applications (Standard Passport) Year 2017-2018

	2017		2018
	Minor (0-17)	294	Minor (0-17) 266
****	Adult (18-59)	5,765	Adult (18-59) 4,369
	Senior Citizen (60 & above)	831	Senior Citizen (60 & above)
Pritti	Total	6,890	7 7 7 7 7 7 7 7 7 7 7 7 7 7 7 7 7 7 7
		YoY Change	(24.01)

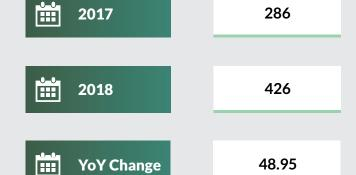


Passport Issued in Nigeria



ECOWAS Travel Certificate Issued

	2017	7,249
	2018	5,262
	YoY Change	(27.41)



Zamfara State





ECOWAS Residence Cards Produced



CERPAC Issued

LOCATION

GUSAU

GUSAU

2017

• •

2018

5

2018

CERPAC Centre

2017

3

YoY Change

Ě

YoY Change

(100.00)



Summary of Migration cases

Irregular Migrants
Intercepted

Suspected Smugglers of Migrants Arrested

Human Trafficking & Child Labour Victims Rescued

Victims of Trafficking in Person & Smuggling of Migrants Re-united

Human Trafficking & Child

Labour Victims Reffered

to NAPTIP

Human Trafficking and

Child Labour Trafficker

Referred to NAPTIP

Human Traffickers Arrested

FCT (GWAGWALADA)





Passport Applications (Standard Passport) Year 2017-2018

	2017			2018	
	Minor (0-17)	4,777	PiPiPi	Minor (0-17)	6,007
πππππ			πνπνπν	• •	ŕ
****	Adult (18-59)	18,700	****	Adult (18-59)	24,825
	Senior Citizen (60 & above)	772		Senior Citizen (60 & above)	1,092
	(55 5: 22 27 27			(33333000)	
ATTT	Total	24,249	â î î î î î î î î î î î	Total	31,924

YoY Change



Passport Issued in Nigeria



31.65

ECOWAS Travel Certificate Issued

2017	27,078
2018	32,557
VoV Change	20.23

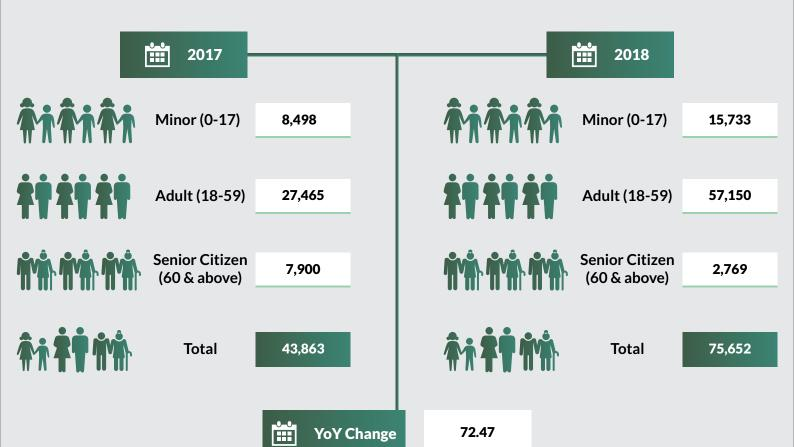


FCT (NIS SHQ)





Passport Applications (Standard Passport) Year 2017-2018





Passport Issued in Nigeria




ECOWAS Travel Certificate Issued

	2017	67,490
•••	2018	88,841
	YoY Change	31.64



2017



275

YoY Change

FCT (NIS SHQ)





ECOWAS Residence Cards Produced



CERPAC Issued

LOCATION

FCT

FCT

2017

91

2018

127

2018

2017

CERPAC Centre

1,044

YoY Change

39.56

• • • • •

Ě

YoY Change



Summary of Migration cases

Irregular Migrants
Intercepted

0

Human Trafficking & Child Labour Victims Reffered to NAPTIP

0

Suspected Smugglers of Migrants Arrested

0

Human Trafficking & Child Labour Victims Rescued

2

Victims of Trafficking in Person & Smuggling of Migrants Re-united

Human Trafficking and

Child Labour Trafficker

Referred to NAPTIP

6

0

Human Traffickers Arrested





Summary of Migration cases



Irregular Migrants Intercepted

9



Suspected Smugglers of Migrants Arrested

0



Human Trafficking & Child Labour Victims Rescued

26



Human Traffickers Arrested

17



Human Trafficking & Child Labour Victims Reffered to NAPTIP

20



Human Trafficking and Child Labour Trafficker Referred to NAPTIP

17



Victims of
Trafficking in
Person &
Smuggling of
Migrants Re-united





Summary of Migration cases



Irregular Migrants Intercepted

9



Suspected Smugglers of Migrants Arrested

13



Human Trafficking & Child Labour Victims Rescued

16



Human Traffickers Arrested

1



Human Trafficking & Child Labour Victims Reffered to NAPTIP

18



Human Trafficking and Child Labour Trafficker Referred to NAPTIP

0



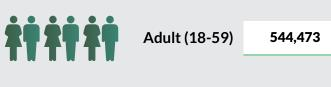
Victims of
Trafficking in
Person &
Smuggling of
Migrants Re-united





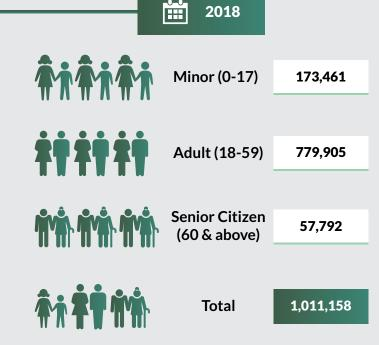
Passport Applications (Standard Passport) Year 2017-2018

2017		
Minor (0-17)	127,882	











YoY Change

40.25

Total





ECOWAS Residence Cards Produced



CERPAC Issued

LOCAT	IANI
	$\mathbf{I}(\mathbf{O})\mathbf{N}$

TOTAL

TOTAL



2017

3,564

56,531

2018

4,476

2018

CERPAC Centre

2017

47,503



YoY Change

25.59

Ě

YoY Change

Human Trafficking & Child

Labour Victims Reffered

to NAPTIP

Human Trafficking and

Child Labour Trafficker

Referred to NAPTIP

(15.97)



Summary of Migration cases

Irregular Migrants
Intercepted

209

127

Suspected Smugglers of Migrants Arrested

34

28

Human Trafficking & Child Labour Victims Rescued

453

Victims of Trafficking in Person & Smuggling of Migrants Re-united

423

Human Traffickers Arrested

Visa Issuance at the Foreign Missions





Visa Issuance at the Foreign Missions

	: 2017	≝ 2018	YonY Change %		≝ 2017	: 2018	YonY Change %
* Canberra	651	918	41.01	Addis Ababa	1,009	845	(16.25)
Abidjan	331	338	2.11	Paris	5,383	5,771	7.21
★ Accra	1,034	121	(88.30)	Berlin	5,454	4,502	(17.46)
Vienna	2,036	1,875	(7.91)	Frankfurt		1,181	
Cotonou	340	327	(3.82)	Athens	920	859	(6.63)
Brasilia	354		(100.00)	Hong Kong	335	77	(77.01)
Sao Paulo				● New Delhi		16,309	
Brussels	1,584	1,753	10.67	Dublin	192	974	407.29
*	201	195	(2.99)	*		570	
Douala *:	14,314	7,518	(47.48)	Tel-aviv	495	1,046	111.31
Beijing *	2,589	1,977	(23.64)	Rome	140	145	3.57
Guangzhou	1,761	1,531	(13.06)	Kingston	2,586	2,563	(0.89)
Cairo				Nairobi			

Visa Issuance at the Foreign Missions





Visa Issuance at the Foreign Missions

	≝ 2017	∷ 2018	YonY Change %		ᢚ 2017	∷ 2018	YonY Change %
	2017	2018			2017	2016	
* Monrovia	61	48	(21.31)	Dar Es Salam	1,816	1,895	4.35
(* 		570			542	685	26.38
Kuala Lumpur		370		Bangkok	342	003	20.00
Ottawa	2,325	2,945	26.67	The Hague	4,984	5,252	5.38
Moscow	767	814	6.13	C* Ankra		1,907	
想認 Jeddah		482		Abu Dhabi	1,562	937	(40.01)
* ★				, to bliable			
Dakar	357	87	(75.63)	Dubai	759	3,593	373.39
Johannesburg	5,346	1,933	(63.84)	Kiev	1,049	1,199	14.30
	10,047	10,563	5.14		15,304	19,196	25.43
Pretoria				London			
Madrid		1,854		Atlanta	4,190	3,290	(21.48)
Khartoum	854	1,249	46.25	New York	2,806	4,124	46.97
Kilartoulli				New York			
Stockholm	3,711	2,841	(23.44)	Washington DC	15,120	1,955	(87.07)
Berne	1,841	1,883	2.28	TOTAL	115,150	120,697	4.82
							0.7

Passport Issuance at the Foreign Missions





Passport Issuance at the Foreign Missions

	≝ 2017	≝ 2018	YonY Change %		≝ 2017
* Canberra	1,214	1,921	58.24	Addis Ababa	
Abidjan	753	1,102	46.35	Paris	2,266
★ Accra	938	1,736	85.07	Berlin	6,513
Vienna	1,701	2,191	28.81	Frankfurt	
Cotonou	327	606	85.32	Athens	544
Brasilia	750	628	(16.27)	Hong Kong	149
Sao Paulo				New Delhi	1,134
Brussels	1,004	1,395	38.94	Dublin	3,129
★ Douala	594	756	27.27	Tel Aviv	
*: Beijing	683	976	42.90	Rome	10,982
*: Guangzhou				Kingston	467
Cairo	977	1,509	54.45	Nairobi	674

	2017	2018	Change %
**			
Addis Ababa		2	
	2,266	3,286	45.01
Paris			
	6,513	7,815	19.99
Berlin			
Frankfurt			
85=			
Athens	544	568	4.41
*	149	186	24.83
Hong Kong	147	100	24.03
•	1,134	1,421	25.31
New Delhi			
Dublin	3,129	3,730	19.21
Tel Aviv		212	
	10.002	12 000	47.24
Rome	10,982	12,889	17.36
	467	504	7.92
Kingston			
Nairobi	674	895	32.79
Nairobi			

Passport Issuance at the Foreign Missions





Passport Issuance at the Foreign Missions

	2017	ᢚ 2018	YonY Change %	ı	≝ 2017	ᢚ 2018	YonY Change %
★ Monrovia	327	458	40.06	Dar Es Salam		70	
Kuala Lumpur	2,893	2,379	(17.77)	Bangkok	403	822	103.97
Ottawa	7,196	9,783	35.95	Netherlands	1,191	1,964	64.90
Moscow	714	834	16.81	C* Ankra	208	1,680	707.69
多級別 —— Jeddah	9,084	7,816	(13.96)	Abu Dhabi	2,748	5,761	109.64
★ Dakar	657	952	44.90	Kiev	581	699	20.31
Johannesburg	8,829	12,639	43.15	London	42,795	45,389	6.06
Pretoria				Atlanta	10,321	14,517	40.65
Madrid	4,266	5,312	24.52	New York	10,298	14,011	36.06
Khartoum	305	528	73.11	Washington DC	12,032	11,718	(2.61)
Stockholm	1,610	2,095	30.12	TOTAL	152,163	185,657	22.01

906

1,902

109.93

Visa on Arrival Issued





Visa on Arrival Issued

•••	2017		2018	YonY Cha	inge %
JAN	608	JAN	3129	JAN	414.64
FEB	896	FEB	2318	FEB	158.71
MAR	730	MAR	3438	MAR	370.96
APR	968	APR	3252	APR	235.95
MAY	848	MAY	3081	MAY	263.33
JUN	794	JUN	2120	JUN	167.00
JUL	1,604	JUL	1556	JUL	(2.99)
AUG	3,732	AUG	1670	AUG	(55.25)
SEP	1,897	SEP	1396	SEP	(26.41)
ОСТ	3,841	ост	2880	ост	(25.02)
NOV	2,594	NOV	4789	NOV	84.62
DEC	4,108	DEC	1037	DEC	(74.76)
TOTAL	22,620	TOTAL	30,666	TOTAL	35.57

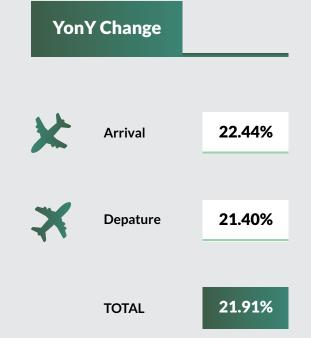
Number of International Travellers Movement across all Nigeria Borders





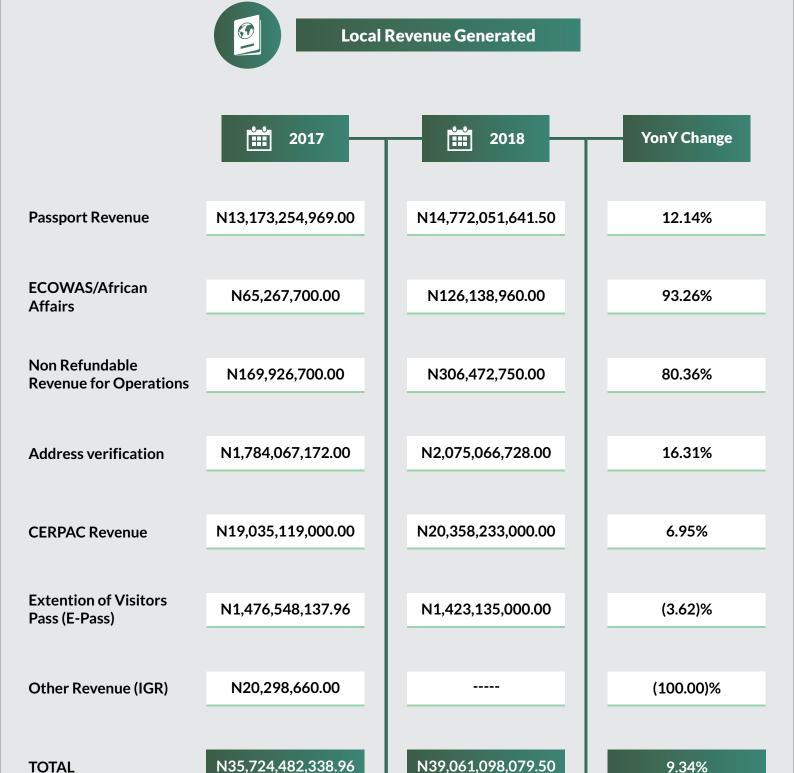
Number of International Travellers Movement across all Nigeria Borders

:::	2017			:::	2018	
汝	Arrival	1,802,095	>	¢	Arrival	2,206,568
×	Depature	1,913,173	7	×	Depature	2,322,585
	TOTAL	3,715,268			TOTAL	4,529,153



Local Revenue Generated





CERPAC - Combined Expatriate Residence Permit and Aliens Card

ECOWAS - Economic Community of West African States

9.34%

TOTAL

Methodology

Data is provided by the Nigeria Immigration Service (NIS) and verified and validated by the National Bureau of Statistics (NBS)

Number o	Number of International Travellers Movement across all Nigeria Borders							
Year	Arrival	Departure	Total					
2017	1,802,095	1,913,173	3,715,268					
2018	2,206,568	2,322,585	4,529,153					
YoY	22.44	21.40	21.91					

			Sum	mary of Mi	gration cases		
State	Irregular Migrants Intercepte d	Suspected Smugglers of Migrants Arrested	Human Trafficking & Child Labour Victims Rescued	Human Trafficke rs Arrested	Human Trafficking & Child Labour Victims Reffered to NAPTIP	Human Trafficking and Child Labour Trafficker Referred to NAPTIP	Victims of Trafficking in Person & Smuggling of Migrants Re-united
Adamawa	37	0	0	0	0	0	0
Akwa Ibom	0	0	11	2	11	2	11
Crossriver	0	0	7	3	4	2	2
Delta	0	0	0	0	0	0	1
Ebonyi	0	0	1	0	0	0	1
Edo	18	4	11	0	2	0	11
Ekiti	0	0	20	3	5	3	15
Jigawa	0	0	5	0	5	0	0
Kaduna	16	0	13	0	0	0	29
Kano	34	4	58	5	7	0	52
Katsina	0	1	94	13	45	2	4
Kwara	0	0	11	0	0	0	6
Niger	76	12	0	0	0	0	77
Ogun	10	0	4	6	0	0	0
Osun	0	0	0	0	0	0	1
Oyo	0	0	163	27	1	1	148
Rivers	0	0	2	0	0	0	2
Yobe	0	0	9	1	9	1	9
FCT	0	0	2	0	0	0	6
LBPC	9	0	26	17	20	17	8
Seme	9	13	16	1	18	0	40
Total	209	34	453	78	127	28	423

Passp	ort Issued in Ni	geria	Passport Issued in Nigeria							
PPT Issuing Centre	2017	2018	YoY							
ABIA	21,057	21,710	3.10							
ADAMAWA	5,499	5,260	(4.35)							
AKWA-IBOM	7,997	10,586	32.37							
ANAMBRA	19,774	20,860	5.49							
BAUCHI	5,013	4,398	(12.27)							
BAYELSA	10,357	13,405	29.43							
BENUE	3,773	4,093	8.48							
BORNO	6,772	7,724	14.06							
CROSS RIVER	6,140	6,829	11.22							
DELTA (ASABA)	20,231	27,386	35.37							
DELTA (WARRI)	20,268	21,087	4.04							
EBONYI	7,360	6,950	(5.57)							
EDO	25,145	38,612	53.56							
EKITI	13,299	14,614	9.89							
ENUGU	19,014	25,113	32.08							
GOMBE	4,830	5,203	7.72							
IMO	23,789	27,930	17.41							
JIGAWA	9,673	9,732	0.61							
KADUNA	23,124	25,285	9.35							
KANO (DAWAKIN-KUDU)	3,284	10,404	216.81							
KANO (KANO)	26,669	29,527	10.72							
KATSINA	11,943	11,097	(7.08)							
KEBBI	6,372	4,431	(30.46)							
KOGI	10,356	7,883	(23.88)							
KWARA	14,910	21,001	40.85							
LAGOS (IKOYI)	132,940	153,565	15.51							
LAGOS (ALAUSA)	66,084	76,602	15.92							
LAGOS (FESTAC)	55,873	62,681	12.18							
NASARAWA	2,828	3,181	12.48							
NIGER	9,633	8,168	(15.21)							
OGUN	30,321	48,892	61.25							
ONDO	21,640	23,258	7.48							
OSUN	25,958	26,642	2.64							
OYO	49,453	68,011	37.53							
PLATEAU	7,972	9,862	23.71							
RIVERS	27,998	36,247	29.46							
SOKOTO	7,700	6,616	(14.08)							
TARABA	3,369	2,464	(26.86)							
YOBE	2,629	2,713	3.20							
ZAMFARA	7,249	5,262	(27.41)							
FCT (GWAGWALADA)	27,078	32,557	20.23							
FCT (NIS SHQ)	67,490	88,841	31.64							
TOTAL	872,864	1,036,682	18.77							

	assorts (Standard) Issue			
Country	Location	2017	2018	YoY
Australia	Canberra	1,214	1,921	58.2
Cote D'ivoire	Abidjan	753	1,102	46.3
Ghana	Accra	938	1,736	85.0
Austria	Vienna	1,701	2,191	28.8
Benin Republic	Cotonou	327	606	85.3
Brazil	Brasilia	750	628	(16.2
Brazil	Sao Paulo	-	-	
Belgium	Brussels	1,004	1,395	38.9
Cameroun	Douala	594	756	27.2
China	Beijing	683	976	42.9
China	Guangzhou	-	-	
Egypt	Cairo	977	1,509	54.4
Ethiopia	Addis Ababa	-	2	
France	Paris	2,266	3,286	45.0
Germany	Berlin	6,513	7,815	19.9
Germany	Frankfurt	-	-	
Greece	Athens	544	568	4.4
Hong Kong	Hong Kong	149	186	24.8
India	New Delhi	1,134	1,421	25.3
Ireland	Dublin	3,129	3,730	19.2
Israel	Tel Aviv	-	212	
Italy	Rome	10,982	12,889	17.3
Jamaica	Kingston	467	504	7.9
Kenya	Nairobi	674	895	32.7
Liberia	Monrovia	327	458	40.0
Malaysia	Kuala Lumpur	2,893	2,379	(17.7
Canada	Ottawa	7,196	9,783	35.9
Russia	Moscow	714	834	16.8
Saudi Arabia	Jeddah	9,084	7,816	(13.9
Senegal	Dakar	657	952	44.9
South Africa	Johannesburg	8,829	12,639	43.1
South Africa	Pretoria		-	
Spain	Madrid	4,266	5,312	24.5
Sudan	Khartoum	305	528	73.1
Sweeden	Stockholm	1,610	2,095	30.1
Switzerland	Berne	906	1,902	109.9
Tanzania	Dar Es Salam	-	70	
Thailand	Bangkok	403	822	103.9
The Hague	Netherlands	1,191	1,964	64.9
Turkey	Ankra	208	1,680	707.6
UAE	Abu Dhabi	2,748	5,761	109.6
Ukraine	Kiev	581	699	20.3
United Kingdom	London	42,795	45,389	6.0
USA	Atlanta	10,321	14,517	40.6
USA	New York	10,298	14,011	36.0
USA	Washington DC	12,032	11,718	(2.6
тот	AL	152,163	185,657	22.0

Passport Applications (Standard passport)									
	2017		2018						
Passport	Minor	Adult	Senior Citizen		Minor (0-	Adult	Senior Citizen		
Office	(0-17)	(18-59)	(60 & above)	Total	17)	(18-59)	(60 & above)	Total	YoY
ABIA	2,277	13,519	1,136	16,932	2,265	17,304	1,213	20,782	22.74
ADAMAWA	234	4,033	558	4,825	330	4,338	478	5,146	6.65
AKWA-IBOM	1,048	5,810	368	7,226	1,368	8,403	542	10,313	42.72
ANAMBRA	1,687	13,948	793	16,428	1,854	17,729	1,072	20,655	25.73
BAUCHI	456	3,043	911	4,410	369	3,062	844	4,275	(3.06)
BAYELSA	1,107	7,229	243	8,579	1,761	10,694	343	12,798	49.18
BENUE	375	2,754	161	3,290	476	3,271	248	3,995	21.43
BORNO	337	5,254	622	6,213	440	6,572	769	7,781	25.24
CROSS RIVER	724	4,300	226	5,250	934	5,400	318	6,652	26.70
DELTA (ASABA)	2,298	15,579	748	18,625	3,336	22,673	1,035	27,044	45.20
DELTA (WARRI)	3,018	14,276	717	18,011	3,599	16,020	981	20,600	14.37
EBONYI	560	5,474	151	6,185	573	6,179	182	6,934	12.11
EDO	4,793	14,524	1,608	20,925	6,838	27,849	2,427	37,114	77.37
EKITI	1,969	8,042	501	10,512	2,238	10,916	688	13,842	31.68
ENUGU	2,168	13,616	1,038	16,822	3,029	20,222	1,346	24,597	46.22
FCT (GWAGWALADA)	4,777	18,700	772	24,249	6,007	24,825	1,092	31,924	31.65
FCT (NIS SHQ)	8,498	27,465	7,900	43,863	15,733	57,150	2,769	75,652	72.47
GOMBE	223	3,908	497	4,628	343	4,420	550	5,313	14.80
IMO	2,204	16,512	1,226	19,942	3,146	22,904	1,708	27,758	39.19
JIGAWA	545	7,588	835	8,968	591	8,450	731	9,772	8.97
KADUNA	2,137	14,338	1,152	17,627	3,155	19,613	1,692	24,460	38.76
KANO (DAWAKIN-KUDU)	399	2,682	263	3,344	1,028	8,091	654	9,773	#####
KANO (KANO)	2,542	18,061	2,226	22,829	2,924	21,278	2,258	26,460	15.91
KATSINA	820	9,567	965	11,352	804	9,382	986	11,172	(1.59)
KEBBI	151	5,765	498	6,414	206	3,748	482	4,436	(30.84)
KOGI	1,309	8,108	497	9,914	1,104	6,142	352	7,598	(23.36)
KWARA	1,703	9,887	1,498	13,088	2,721	16,061	1,966	20,748	58.53
LAGOS (IKOYI)	25,012	73,398	4,769	103,179	33,646	112,916	8,072	154,634	49.87
LAGOS (ALAUSA)	15,738	38,771	2,866	57,375	19,253	53,186	4,421	76,860	33.96
LAGOS (FESTAC)	9,889	36,081	2,026	47,996	12,036	48,587	2,778	63,401	32.10
NASARAWA	158	2,502	169	2,829	222	2,799	150	3,171	12.09
NIGER	369	6,414	962	7,745	644	6,687	621	7,952	2.67
OGUN	5,924	18,147	1,363	25,434	9,945	37,307	2,510	49,762	95.65
ONDO	2,837	12,676	867	16,380	3,344	18,490	1,233	23,067	40.82
OSUN	3,543	14,847	1,227	19,617	3,946	20,804	1,703	26,453	34.85
OYO	8,726	27,974	2,492	39,192	12,595	49,630	4,236	66,461	69.58
PLATEAU	897	5,668	451	7,016	1,175	7,821	696	9,692	38.14
RIVERS	5,515	16,974	919	23,408	8,304	25,958	1,584	35,846	53.14
SOKOTO	458	6,229	968	7,655	471	4,837	759	6,067	(20.74)
TARABA	89	3,046	202	3,337	102	2,051	184	2,337	(29.97)
YOBE	74	1,999	381	2,454	340	1,767	518	2,625	6.97
ZAMFARA	294	5,765	831	6,890	266	4,369	601	5,236	(24.01)
TOTAL	127,882	544,473	48,603	720,958	173,461	779,905	57,792	1,011,158	40.25

Visa on Arrival Issued				
Month	2017	2018	YoY	
JAN	608	3129	414.64	
FEB	896	2318	158.71	
MAR	730	3438	370.96	
APR	968	3252	235.95	
MAY	848	3081	263.33	
JUN	794	2120	167.00	
JUL	1,604	1556	(2.99)	
AUG	3,732	1670	(55.25)	
SEP	1,897	1396	(26.41)	
OCT	3,841	2880	(25.02)	
NOV	2,594	4789	84.62	
DEC	4,108	1037	(74.76)	
TOTAL	22,620	30,666	35.57	

	Visa Issuance at t	he Foreign Miss	ions	
Country	Location	2017	2018	YoY
Australia	Canberra	651	918	41.01
Cote D'ivoire	Abidjan	331	338	2.11
Ghana	Accra	1,034	121	(88.30)
Austria	Vienna	2,036	1,875	(7.91)
Benin Republic	Cotonou	340	327	(3.82)
Brazil	Brasilia	354	-	(100.00)
Brazil	Sao Paulo	-	-	
Belgium	Brussels	1,584	1,753	10.67
Cameroun	Douala	201	195	(2.99)
China	Beijing	14,314	7,518	(47.48)
China	Guangzhou	2,589	1,977	(23.64)
Egypt	Cairo	1,761	1,531	(13.06)
Ethiopia	Addis Ababa	1,009	845	(16.25)
France	Paris	5,383	5,771	7.21
Germany	Berlin	5,454	4,502	(17.46)
Germany	Frankfurt	-	1,181	, ,
Greece	Athens	920	859	(6.63)
Hong Kong	Hong Kong	335	77	(77.01)
India	New Delhi	-	16,309	, , , ,
Ireland	Dublin	192	974	407.29
Israel	Tel-aviv		570	
Italy	Rome	495	1,046	111.31
Jamaica	Kingston	140	145	3.57
Kenya	Nairobi	2,586	2,563	(0.89)
Liberia	Monrovia	61	48	(21.31)
Malaysia	Kuala Lumpur	-	570	, ,
Canada	Ottawa	2,325	2,945	26.67
Russia	Moscow	767	814	6.13
Saudi Arabia	Jeddah	-	482	
Senegal	Dakar	357	87	(75.63)
South Africa	Johannesburg	5,346	1,933	(63.84)
South Africa	Pretoria	10,047	10,563	5.14
Spain	Madrid	-	1,854	
Sudan	Khartoum	854	1,249	46.25
Sweeden	Stockholm	3,711	2,841	(23.44)
Switzerland	Berne	1,841	1,883	2.28
Tanzania	Dar Es Salam	1,816	1,895	4.35
Thailand	Bangkok	542	685	26.38
The Hague	Netherlands	4,984	5,252	5.38
Turkey	Ankra	-	1,907	
UAE	Abu Dhabi	1,562	937	(40.01)
U.A.E	Dubai	759	3,593	373.39
Ukraine	Kiev	1,049	1,199	14.30
United Kingdom	London	15,304	19,196	25.43
USA	Atlanta	4,190	3,290	(21.48)
USA	New York	2,806	4,124	46.97
USA	Washington DC	15,120	1,955	(87.07)
TOTAL		115,150	120,697	4.82

CERPAC Issued					
CERPAC Centre	2017	2018	YoY		
ABUJA	21,861	19,013	(13.03)		
LAGOS	22,228	19,347	(12.96)		
BAUCHI	588	359	(38.95)		
OWERRI	2,170	1,146	(47.19)		
MAKURDI	1,882	1,146	(39.11)		
IBADAN	1,000	394	(60.60)		
KADUNA	513	521	1.56		
PORT HARCOURT	881	771	(12.49)		
ABEOKUTA	1,677	203	(87.90)		
KANO	1,465	1,645	12.29		
JOS	293	261	(10.92)		
OSOGBO	117	47	(59.83)		
AWKA	138	165	19.57		
UYO	259	124	(52.12)		
UMUAHIA	53	60	13.21		
ENUGU	201	197	(1.99)		
ILORIN	89	146	64.04		
KASTINA	59	40	(32.20)		
CALABAR	118	91	(22.88)		
YENOGOA	15	5	(66.67)		
BENIN	245	175	(28.57)		
ASABA	159	142	(10.69)		
LOKOJA	45	76	68.89		
ABAKALIKI	30	-	(100.00)		
ADO EKITI	98	14	(85.71)		
LAFIA	9	220	2,344.44		
GUSAU	3	-	(100.00)		
GOMBE	3	22	633.33		
JALINGO	8	-	(100.00)		
SOKOTO	75	12	(84.00)		
DUTSE	2	6	200.00		
KEBBI	14		(100.00)		
YOLA	126	90	(28.57)		
AKURE	72	-	(100.00)		
MINNA	35	21	(40.00)		
FCT	-	1,044			
TOTAL	56,531	47,503	(15.97)		

Note:

CERPAC - Combined Expatriate Residence Permit and Aliens Card

ECOWAS Residence Cards Produced					
Location	2017	2018	YoY		
ABUJA, SHQ	1,046	332	(68.26)		
FCT	91	127	39.56		
KANO	152	618	306.58		
OWERRI	19	52	173.68		
LAFIA	4	61	1,425.00		
AWKA	49	52	6.12		
UYO	34	33	(2.94)		
DUTSE	22	9	(59.09)		
KADUNA	685	400	(41.61)		
ENUGU	29	35	20.69		
ILORIN	41	46	12.20		
AKURE	19	13	(31.58)		
CALABAR	35	38	8.57		
MINNA	6	7	16.67		
SOKOTO	54	52	(3.70)		
BAUCHI	10	0	(100.00)		
MARKURDI	39	87	123.08		
LAGOS	944	1301	37.82		
JALINGO	14	14	-		
PORT HARCOURT	18	120	566.67		
KASTINA	21	40	90.48		
DAMATURU	17	16	(5.88)		
IBADAN	197	478	142.64		
ASABA	18	8	(55.56)		
BIRNIN KEBBI	-	3			
MAIDUGURI	-	141			
YOLA	-	90			
GUSAU	-	5			
YENOGOA	-	1			
BENIN	-	31			
JOS	-	156			
ABAKALIKI	-	0			
LOKOJA	-	5			
ABEOKUTA	-	54			
UMUAHIA	-	0			
ADO EKITI	-	4			
OSOGBO	-	47			
TOTAL	3,564	4,476	25.59		

ECOWAS Travel Certificate Issued				
State	Number of ETC			
State	2017	2018	YoY	
ABIA	545	425	(22.02)	
ADAMAWA	226	252	11.50	
AKWA-IBOM	920	144	(84.35)	
ANAMBRA	225	861	282.67	
BAUCHI	10	2022	20,120	
BAYELSA	127	339	166.93	
BENUE	150	145	(3.33)	
BORNO	421	356	(15.44)	
CROSS RIVER	6	157	2,516.67	
DELTA	693	656	(5.34)	
EBONYI	58	75	29.31	
EDO	1,154	370	(67.94)	
EKITI	236	1394	490.68	
ENUGU	351	214	(39.03)	
GOMBE	110	345	213.64	
IMO	416	453	8.89	
JIGAWA	914	1216	33.04	
KADUNA	525	591	12.57	
KANO	1,525	1585	3.93	
KATSINA	849	1104	30.04	
KEBBI	449	687	53.01	
KOGI	580	437	(24.66)	
KWARA	267	309	15.73	
LAGOS	2,691	3988	48.20	
NASARAWA	120	235	95.83	
NIGER	544	452	(16.91)	
OGUN	1,162	771	(33.65)	
ONDO	348	156	(55.17)	
OSUN	327	49	(85.02)	
OYO	194	226	16.49	
PLATEAU	241	254	5.39	
RIVERS	1,193	732	(38.64)	
SOKOTO	1,250	1606	28.48	
TARABA	150	52	(65.33)	
YOBE	341	585	71.55	
ZAMFARA	286	426	48.95	
FCT	275	406	47.64	
SHQ	2,896	2900	0.14	
TOTAL	22,775	26,975	18.44	

Local Revenue Generated					
ACTIVITIES	2017	2018	YoY		
Passport Revenue	13,173,254,969.00	14,772,051,641.50	12.14		
ECOWAS/African Affairs	65,267,700.00	126,138,960.00	93.26		
Non Refundable Revenue for Operations	169,926,700.00	306,472,750.00	80.36		
Address verification	1,784,067,172.00	2,075,066,728.00	16.31		
CERPAC Revenue	19,035,119,000.00	20,358,233,000.00	6.95		
Extention of Visitors Pass (E-Pass)	1,476,548,137.96	1,423,135,000.00	(3.62)		
Other Revenue (IGR)	20,298,660.00		(100.00)		
TOTAL	35,724,482,338.96	39,061,098,079.50	9.34		

CERPAC - Combined Expatriate Residence Permit and Aliens Card ECOWAS - Economic Community of West African States

Acknowledgements/Contacts

Acknowledgements

We acknowledge the contributions of our strategic partner the Nigeria Immigration Service (NIS) and our technical partner, Proshare in the design, concept and production of this publication.





Contact Us

🏏 @nigerianstat

f NBSNigeria

www.nigerianstat.gov.ng

Head Office Address

Plot 762,IndependenceAvenue,Central Business District,FCT, Abuja Nigeria.

- +234 803 386 5388
- feedback@nigerianstat.gov.ng