Immigration Statistics

(2013-2016)

Report Date: August 2017



Contents

Executive Summary	1
Immigration Statistic 2013 -2016	
Number of Persons Arriving Nigeria Processed by Immigration	2
Number of Persons Departing Nigeria Processed by Immigration	3
Movement Through the 114 Recognised Land Border Control Posts – 2016	4
Movement Through Airport Control Posts - 2016	
Migration Control – 2016	6
Nigerians Refused Entry Abroad	7
Number of Arrests Made for Various Immigration Offences During Screening by Nationality - 2016	<u>8</u>
Number of Foreigner Deported	9
Number of Foreigners Repatriated	10
Number of Nigerians Deported/Repatriated From Abroad	
Passport Issuance	12
Passport Issuing Offices (Total Booklets Issued)	
Passports Issues at Foreign Missions	14

Number Of Visa Applications At Nigeria Missions -2016

Africa	15
Oceanic	16
Asia	17
America ·····	18
Europe	19

Number of Issued on Arrival -2016 20
Summary of Temporary Work Permit Cables Issued in 2016 21
Analysis of Local Revenue Generated - 2016 22
Analysis of Offshore Revenue - 2016 23
Methodology
Appendix 25
Acknowledgements/Contacts

Executive Summary

The Immigration Statistics from 2013 to 2016 reflected that a total of 1,822,501 persons arriving Nigeria were processed by the Immigration in 2016 as against 3,275,929 persons processed in 2015. 1,209,897 of the person were Nigerian nationals while the remaining 612,604 were Non-Nigerian.

Similarly, a total of 1,659,624 persons departing Nigeria were processed by the Immigration in 2016 as against 3,600,934 persons processed in 2015. 1,181,211 of the person were Nigerian nationals while the remaining 478,413 were Non-Nigerian.

A total of 449,818 persons moved through the 114 recognised land border control posts in 2016 while 3,031,862 moved through the airport control posts in 2016 as well.

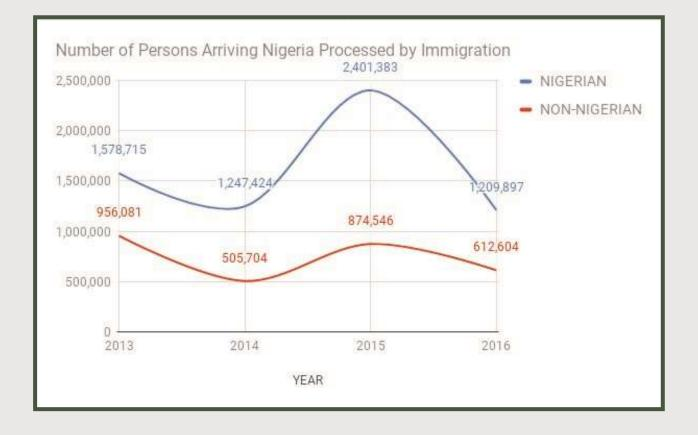
197 arrests were made for various immigration offences during screening by nationality in 2016 . 15 and 3,065 foreigners were deported and repatriated in 2016 respectively while 3,457 Nigerians were deported/repatriated from abroad in 2016.

The NIS generated N36, 175, 778, 205.77 revenue locally and \$53, 785, 348.16 as offshore revenue in 2016.

Number of Persons Arriving Nigeria Processed by Immigration



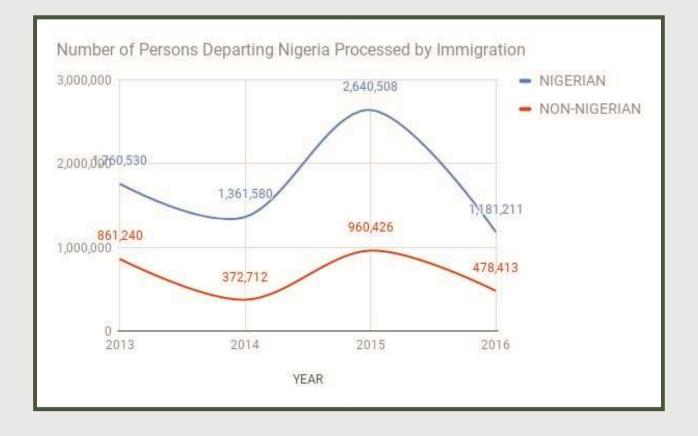
YEAR	NATIONALITY		TOTAL
	NIGERIAN	AN NON-NIGERIAN	TOTAL
2013	1,578,715	956,081	2,534,796
2014	1,247,424	505,704	1,753,128
2015	2,401,383	874,546	3,275,929
2016	1,209,897	612,604	1,822,501
TOTAL	6,437,419	2,948,935	9,386,354



Number of Persons Departing Nigeria Processed by Immigration



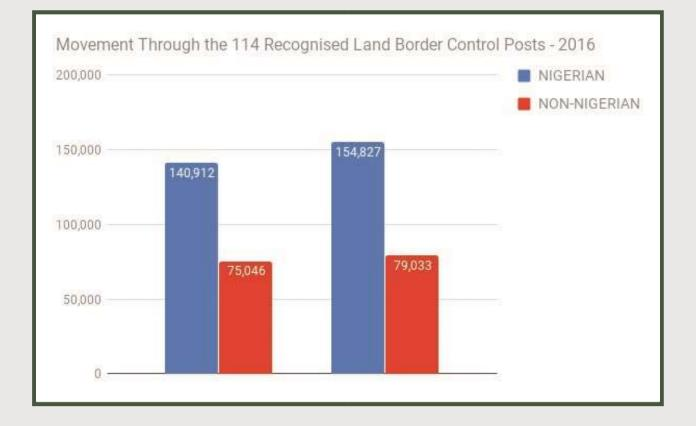
YEAR	NATIONALITY		TOTAL
	NIGERIAN	NON-NIGERIAN	TOTAL
2013	1,760,530	861,240	2,621,770
2014	1,361,580	372,712	1,734,292
2015	2,640,508	960,426	3,600,934
2016	1,181,211	478,413	1,659,624
TOTAL	6,943,829	2,672,791	9,616,620



Movement Through the 114 Recognised Land Border Control Posts - 2016



	NATIONALITY		TOTAL
	NIGERIAN	NON-NIGERIAN	TOTAL
ARIRIVAL	140,912	75,046	215,958
DEPARTURE	154,827	79,033	233,860
Total	295,739	154,079	449,818



Movement Through Airport Control Posts - 2016



Movement Through Airport Control Posts - 2016 (Lagos, Abuja, Kano, Port-Harcourt and Enugu)

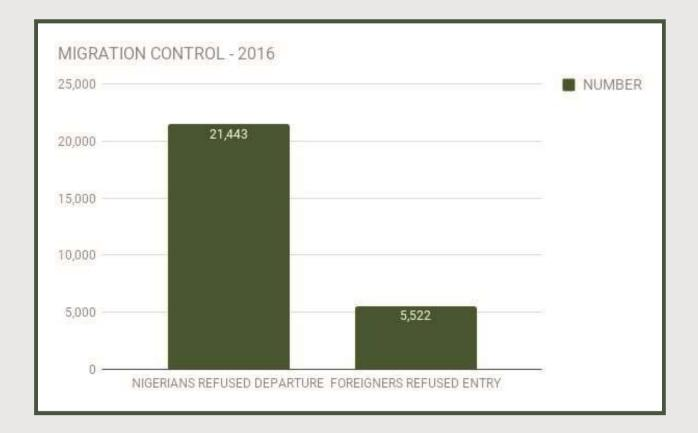
	NATIONALITY		
	NIGERIAN	NON-NIGERIA	TOTAL
ARRIVAL	1,068,540	537,558	1,606,098
DEPARTURE	1,026,383	399,381	1,425,764
Total	2,094,923	936,939	3,031,862



Migration Control - 2016



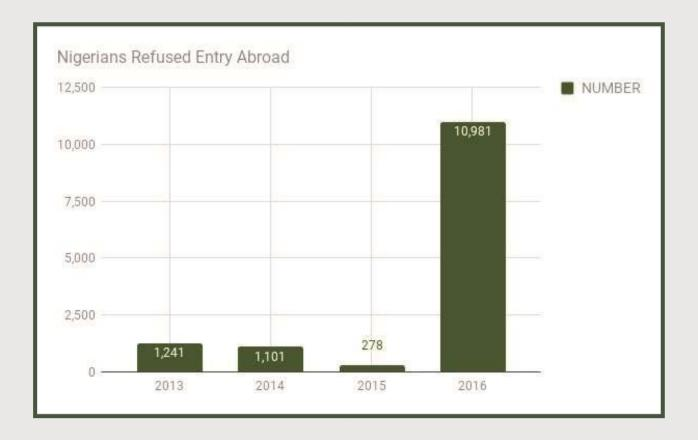
MIGRATION CONTROL (2016)		
NIGERIANS REFUSED DEPARTURE	21,443	
FOREIGNERS REFUSED ENTRY	5,522	
TOTAL	26,965	



Nigerians Refused Entry Abroad



NIGERIANS REFUSED ENTRY ABROAD (2013-2016)		
YEAR	NUMBER	
2013	1,241	
2014	1,101	
2015	278	
2016	10,981	

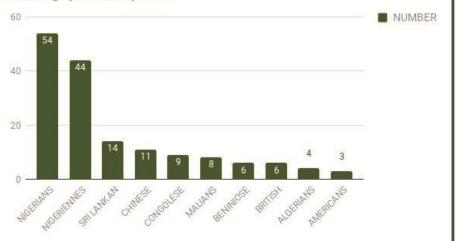


Number of Arrests Made for Various Immigration Offences During Screening by Nationality - 2016



S/N	NATIONALITIES	NUMBER
1	ALGERIANS	4
2	AMERICANS	3
3	BANGLADESH	1
4	BENINIOSE	6
5	BRITISH	6
6	BURKINABABES	2
7	CAMEROONIANS	3
8	CANADIAN	1
9	CHINESE	11
10	CHILIAN	1
11	CONGOLESE	9
12	COTE D'VOIRE	1
13	DOMINICAN REP.	1
14	EGYPTIAN	1
15	ERITEAN	1
16	ETHIOPIAN	2
17	FRENCH	1
18	GERMAN	1
19	GHANANIAN	3
20	GUINEAN	2
21	HONDURAS	1
22	INDIAN	1
23	ITALIAN	2
24	MALIANS	8
25	MEXICAN	1
26	NIGERIENNES	44
27	NIGERIANS	54
28	PAKISTAN	1
29	SENEGALESE	1
30	SIERRA LEONE	1
31	SUDANESE	1
32	SOUTH KOREAN	1
33	SOUTH SUDANESE	2
34	SRI LANKAN	14
35	SYRIAN	1
36	TANZANIAN	1
37	TCHADIAN	2
38	TOGOLESE	1
	TOTAL	197

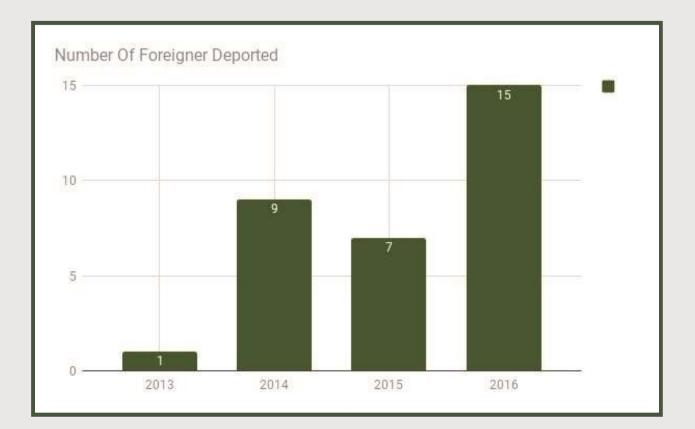
Top Ten - Number of Arrests Made for Various Immigration Offences During Screening by Nationality - 2016



Number Of Foreigner Deported



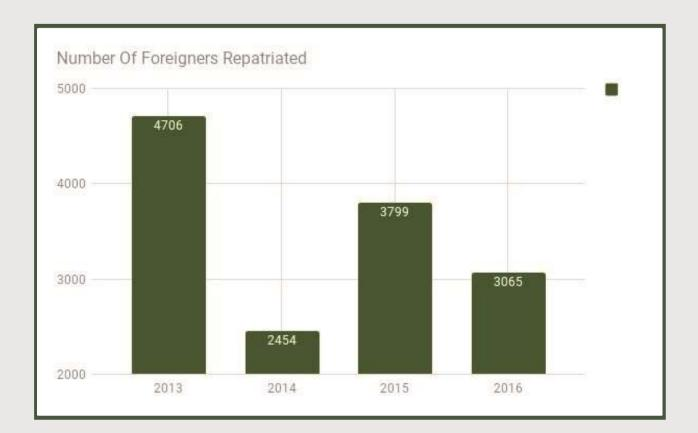
NUMBER OF FOREIGNER DEPORTED 2013 - 2016			
2013	2014	2015	2016
1	9	7	15



Number Of Foreigners Repatriated



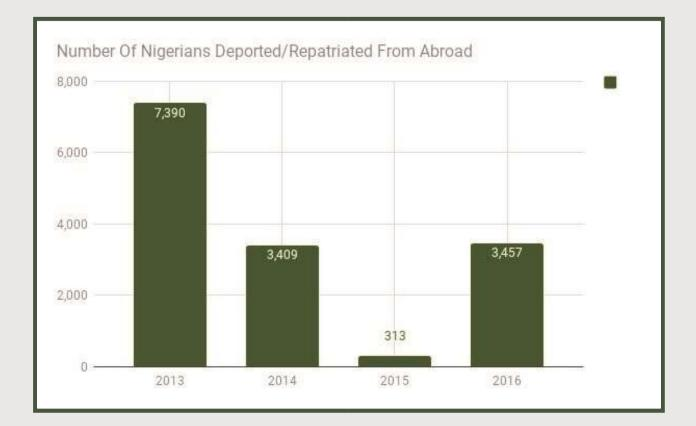
NUMBER OF FOREIGNERS REPATRIATED 2013 - 2016			
2013	2014	2015	2016
4706	2454	3799	3065



Number Of Nigerians Deported /Repatriated From Abroad



NUMBER OF NIGERIANS DEPORTED/REPATRIATED FROM ABROAD				
2013	2014	2015	2016	
7,390	3,409	313	3,457	



Passport Issuance

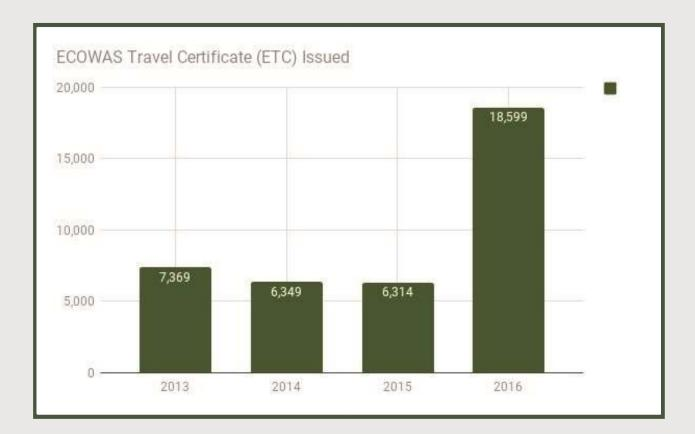


Number of Passport Booklets Supplied

S/No	TRAVEL DOCUMENTS	No of Pages	2011	2012	2013	2014	2015	2016
1	1 e-passport booklets (STD)	32	934,500	810,000	900,000	903,000	740,000	696,100
		64	u su ju		8	101,000	60,000	79,100
2	2 e-passport booklets 2 (Official)	32	4,480	3,000	5,000		10,000	1,000
		64	-	*	-	500	10,000	
3	e-passport booklets 3 (Diplomatic)	32	2,000	2,000		2,000	12,000	500
		64	-	-	-	500	5,000	

Number of Passport Booklets Supplied

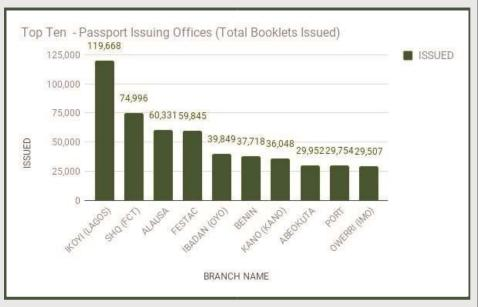
Number	Number ECOWAS TRAVEL CERTIFICATE (ETC) Issued					
2013	2014	2015	2016			
7,369	6,349	6,314	18,599			



Passport Issuing Offices (Total Booklets Issued)

		IAN-2016 TO 31-DEC-2016		
TYPE	5/N	BRANCH NAME	ISSUED	TOTAL
DIPLOMATIC	- 11	SHQ (FCT)	619	619
OFFICIAL	1	SHQ (FCT)	2,589	
STANDARD	1	ABAKALIKI (EBONYI)	2,788	
	3	ABEOKUTA (OGUN)	29,952	
	3	SHQ (FCT)	74,996	
	4	YOLA (ADAMAWA)	5,467	
	5	ADO-EKITI (EKITI)	8,534	
	6	AKURE (ONDO)	16,775	
	7	ALAUSA (LAGOS)	60,331	
	8	ASABA (DELTA)	23,640	
	ğ	AWKA (ANAMBRA)	20,261	
	10	BAUCHI	5/333	
	11	BENIN	37,718	
	13	BIRNIN KEBBI	7,124	
	13	CALABAR (CROSS RIVER)	4,650	
	14	DAMATURU (YOBE)	2,757	
	15	DUTSE (JIGAWA)	8,081	
	16	ENUGU (ENUGU)	19,322	
	17	GWAGWALADA (FCT)	22,168	
	18	FESTAC (LAGOS)	THE OWNER WATER OF TAXABLE PARTY.	
	10	GOMBE (GOMBE)	\$9,845	
	20	GUSAU (ZAMFARA)	6,265	
	COLUMN TWO IS NOT	IBADAN (OYO)	5,723	
	21	IKOYI (LAGOS)	39,849	
	22		119,668	
	23	ILORIN (KWARA)	17,827	
	24	JALINGO (TARABA)	3,778	
	25	JOS (PLATEAU)	6,685	
	26	KADUNA (KADUNA)	21,034	
	27	KANO (KANO)	36,048	
	28	KATSINA (KATSINA)	16,520	
	29	LAFIA (NASARAWA)	3,459	
	30	LOKOJA (KOGI)	3,487	
	32	MAIDUGURI (BORNO)	5,272	
	34	MAKURDI (BENUE)	3,290	
	33	MINNA (NIGER)	7,060	
	34	OSOGBO (OSUN)	21,034	
	-35	OWERRI (IMO)	29,507	
	36	PORT HARCOURT (RIVERS)	29,754	
	37	SOKOTO (SOKOTO)	7,428	
	-38	UMUAHIA (ABIA)	18,789	
	- 39	UYO (AKWA IBOM)	7,272	
	-40	WARRI (DELTA)	13,468	
	43	YENEGOA (BAYELSA)	5,333	
	1	otal (Standard Passports)	838,298	838,298
		OVERALL TOTAL	and the second	841,506

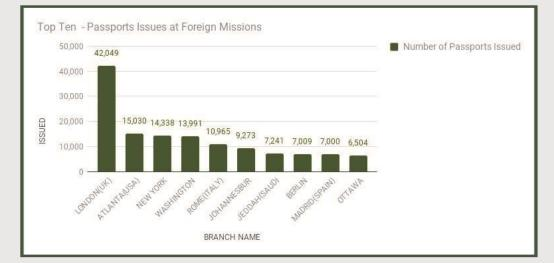




Passports Issues at Foreign Missions



Passports Issues at Foreign Missions (JAN-NOV, 2016)						
TYPE	S/N	BRANCH NAME	Number of Passports Issued			
STANDARD	1	ABIDJAN(COTED D' IVOIRE)	750			
	2	ABU DHABI(UEA)	2,483			
Į	3	ACCRA(GHANA)	1,025			
	4	ATHENS(GREECE)	525			
	5	ATLANTA(USA)	15,030			
	6	BANGKOK(THAILAND)	291			
Į.	7	BERLIN(GERMANY)	7,009			
	8	BERNE(SWITZERLAND)	947			
	9	BRASILIA(BRAZIL)	768			
	10	BRUSSELS(BELGIUM)	1,117			
Į.	11	BEIJING(CHINA)	622			
	12	CAIRO(EGYPT)	1,338			
	13	CANBERRA(AUSTRALIA)	1,232			
	14	COTONOU(BENIN)	332			
ļļ.	15	DAKAR(SENEGEL)	800			
	16	DBLIN(IRELAND)	3,628			
	17	DOUALA(CAMEROON)	634			
	18	HONG KONG(CHINA)	758			
Į.	19	JEDDAH(SAUDI ARABIA)	7,241			
	20	JOHANNESBURG(SOUTH AFRICA)	9i273			
	21	KHARTOUM(SUDAN)	206			
	22	KIEV(UKRAINE)	1,224			
ļ.	23	KINGSTON(JAMAICA)	3,271			
	24	KUALA LAMPUR(MALAYSIA)	3,675			
	25	LONDON(UK)	42,049			
	26	MADRID(SPAIN)	7,000			
Į.	27	MONROVIA(LIBERIA)	335			
	28	MOSCOW(RUSSIA)	787			
	29	NAIROBI(KENYA)	1,988			
	30	NEW DELHI(INDIA)	1,438			
Į.	31	NEW YORK(USA)	14,338			
	32	OTTAWA(CANADA)	6,504			
	33	PARIS(FRANCE)	3,272			
	34	ROME(ITALY)	10,965			
	35	STOCKHOLM(SWEDEN)	1,857			
	36	THE HAGUE(NETHELANDS)	2,584			
	37	VIENNA(AUSTRIA)	1,537			
	38	WASHINGTON DC(USA)	13,991			
		Total	172,824			

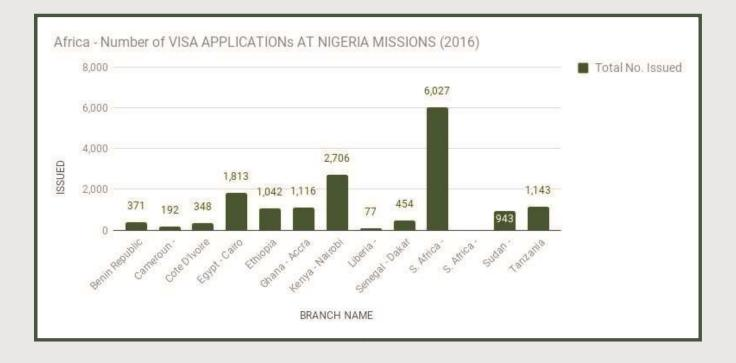


Number Of Visa Applications At Nigeria Missions -2016



Africa

E MI	NIS MI	SSIONS BY CONTINENT	1ST QTR	2ND QTR	3RD QTR	4TH QTR	TOTAL
S/N		COUNTRY	No. Issued	No. Issued	No. Issued	No. Issued	Total No. Issued
1		Benin Republic	96	109	77	89	371
2		Cameroun - Douala	66	26	55	45	192
3		Cote D'Ivoire	110	109	88	41	348
4		Egypt - Cairo	615	558	481	159	1,813
5		Ethiopia	239	228	257	318	1,042
6	AFRICA	Ghana - Accra	363	346	303	104	1,116
7	ļ ī	Kenya - Nairobi	922	786	998	N/a	2,706
8		Liberia - Monrovia	18	13	27	19	77
9		Senegal - Dakar	96	99	93	166	454
10		S. Africa - Pretoria	1,317	1,818	1,851	1,041	6,027
11		S. Africa - Johannesburg				(*)	
12		Sudan - Khartoum	319	268	261	95	943
13		Tanzania	479	617	47	*	1,143
		TOTAL	4,640	4,977	4,538	2,077	16,232

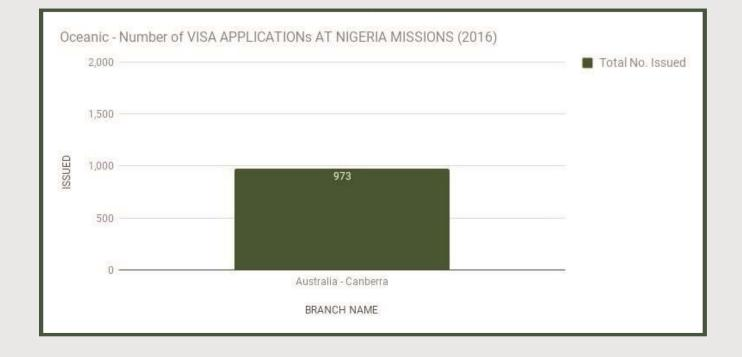


Number Of Visa Applications At Nigeria Missions -2016



Oceanic

	MISSIONS BY	1ST QTR	2ND QTR	3RD QTR	4TH QTR	TOTAL
	COUNTRY	No. Issued	No. Issued	No. Issued	No. Issued	Total No. Issued
OCEANIC	Australia - Canberra	215	175	201	382	973



Number Of Visa Applications At Nigeria Missions -2016



Asia

NIS M	ISSIONS BY CONTINENT	1ST QTR	2ND QTR	3RD QTR	4TH QTR	TOTAL
	COUNTRY	No. Issued	No. Issued	No. Issued	No. Issued	Total No. Issued
	China - Beijing	4,900	4,651	3,649	N/a	13,200
	China - Guangzhou	794	845	950	730	3,319
	Hong Kong	103	92	78	90	363
	India - New Delhi	5,085	5,471	4,711	2,670	17,937
ASIA	Malaysia	160	135	125	150	570
AI	Russia - Moscow	183	174	167	67	591
	Saudi Arabia - Jeddah	N/a	N/a	N/a	N/a	N/a
	Thailand - Bangkok	172	106	110	148	536
	U.A.E - Dubai	N/a	638	661	N/a	1,299
	U.A.E - Abu Dhabi	780	652	492	289	2,213
	TOTAL	12,177	12,764	10,943	4,144	40,028



Number Of Visa Applications At Nigeria Missions -2016



America

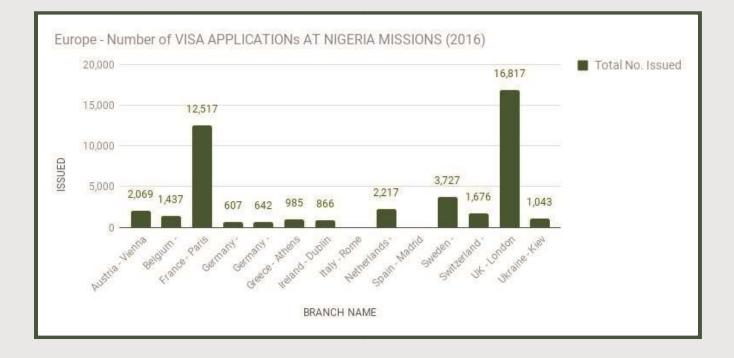
NIS MI	SSIONS BY CONTINENT	1ST QTR	2ND QTR	3RD QTR	4TH QTR	TOTAL
	COUNTRY	No. Issued	No. Issued	No. Issued	No. Issued	Total No. Issued
2 - X	Canada - Ottawa	N/a	N/a	N/a	N/a	N/a
	Jamaica - Kingston	22	31	30	15	98
AM	USA - Atlanta	1,672	1,647	915	N/a	4,234
AMERICA	USA - New York	N/a	N/a	N/a	N/a	N/a
G	USA - Washington	N/a	N/a	N/a	N/a	N/a
	Brazil - Brasilia	56	70	59	17	202
	Brazil - Sao-Paulo	N/a	N/a	N/a	N/a	N/a
	TOTAL	1,750	1,748	1,004	32	4,534



Number Of Visa Applications At Nigeria Missions -2016

Europe

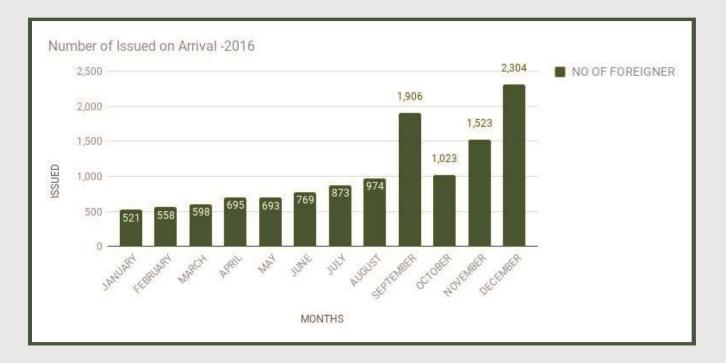
NIS MISSIONS BY CONTINENT		1ST QTR	2ND QTR	3RD QTR	4TH QTR	TOTAL
	Austria - Vienna	472	424	452	721	2,069
	Belgium - Brussels	517	504	416	N/a	1,437
	France - Paris	1,586	1,784	7,526	1,621	12,517
	Germany - Berlin	607	N/a	N/a	N/a	607
	Germany - Frankfurt	642	N/a	N/a	N/a	642
_	Greece - Athens	292	255	212	226	9 ⁸ 5
UR	Ireland - Dublin	267	248	258	93	866
EUROPE	Italy - Rome	N/a	N/a	N/a	N/a	N/a
	Netherlands - the Hague	993	1,224	N/a	N/a	2,217
	Spain - Madrid	N/a	N/a	N/a	N/a	N/a
	Sweden - Stockholm	1,117	987	852	771	3,727
	Switzerland - Berne	596	502	458	120	1,676
	UK - London	6,193	5,410	5,214	N/a	16,817
	Ukraine - Kiev	298	238	210	297	1,043
	TOTAL	13,580	11,576	15,598	3,849	44,603



Number of Issued on Arrival -2016



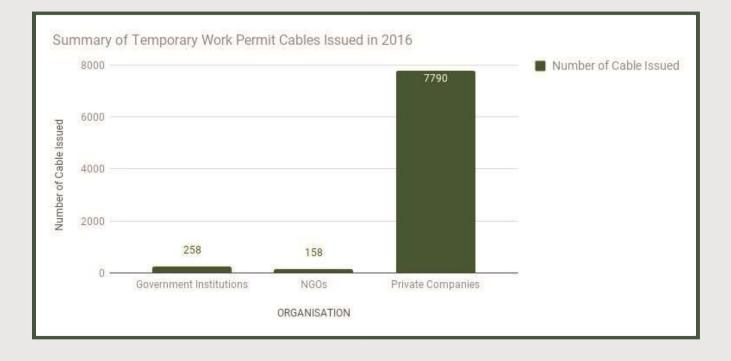
i	Number of Issued on Arrival - 2016					
S/N	MONTH	NO OF FOREIGNER				
1	JANUARY	521				
2	FEBRUARY	558				
3	MARCH	598				
4	APRIL	695				
5	MAY	693				
6	JUNE	769				
7	JULY	873				
8	AUGUST	974				
9	SEPTEMBER	1,906				
10	OCTOBER	1,023				
11	NOVEMBER	1,523				
12	DECEMBER	2,304				
	GRAND TOTAL	12,437				



Summary of Temporary Work Permit Cables Issued in 2016



SUMM/	SUMMARY OF TEMPORARY WORK PERMIT Cables ISSUED IN 2016					
S/N	ORGANISATION	Number of Cable Issued				
1	Government Institutions	258				
2	NGOs	158				
3	Private Companies	7,790				
	TOTAL	8,206				



Analysis of Local Revenue Generated - 2016



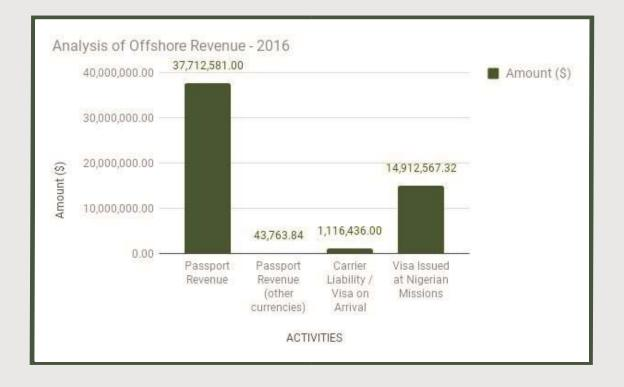
S/N	ACTIVITIES	Amount (Naira)
1	Passport Revenue	13,361,621,621.77
2	Non Refundable Revenue for Operations	169,501,900.00
3	Address Verification	1,397,080,250.00
4	Combined Expatriate Residence Permit and Aliens Card (CERPAC) Revenue	19,953,968,279.00
5	Revenue from Emergency Travel Certificate (ETC) and Ecowas Residence Card (ERC)	48,270,330.00
6	Extension of Visitors Pass (E-PASS)	1,245,335,825.00
	TOTAL	36,175,778,205.77



Analysis of Offshore Revenue - 2016



S/N	ACTIVITIES	Amount (\$)
1	Passport Revenue	\$37,712,581.00
2	Passport Revenue (other currencies)	\$43,763.84
3	Carrier Liability / Visa on Arrival	\$1,116,436.00
4	Visa Issued at Nigerian Missions	\$14,912,567.32
	TOTAL	\$53,785,348.16



Methodology

Data is provided by the Nigeria Immigration Service (NIS) and verified and validated by the National Bureau of Statistics (NBS)

	ersons Arriving Nigeria Proces NATIONAL		22	
YEAR	NIGERIAN	NON-NIGERIAN	TOTAL	
2013	500 ASSO 2800 - 200	DUM NAM SHOTH	2,534,796	
2014		505,704	1,753,128	
2015		874,546	3,275,929	
2016		612,604	1,822,501	
TOTAL	6,437,419	2,948,935	9,386,354	
Number of Pe	rsons Departing Nigeria Proce	essed by Immigration		
	NATIONAL	ITY		
YEAR	NIGERIAN	NON-NIGERIAN	TOTAL	
2013	1,760,530	861,240	2,621,770	
2014	1,361,580	372,712	1,734,292	
2015	2,640,508	960,426	3,600,934	
2016		478,413	1,659,624	
TOTAL	6,943,829	2,672,791	9,616,620	
	NATIONAL NIGERIAN	ITY NON-NIGERIAN	TOTAL	
ARIRIVAL	140,912	75,046	215,958	
DEPARTURE	154,827	79,033	233,860	
Total	295,739	154,079	449,818	
Movement Through Airport Co		- And	ourt and Enugu)	
	NATIONAL			
	NIGERIAN	NON-NIGERIA	TOTAL	
ARRIVAL	1,068,540	537,558	1,606,098	
DEPARTURE	1,026,383	399,381	1,425,764	
Total	2,094,923	936,939	3,031,862	
MIGRATION CON	FROL (2016)			
NIGERIANS REFUSED DEPARTURE	21,443			
FOREIGNERS REFUSED ENTRY	5,522			
TOTAL	26,965			
NIGERIANS REFUSED ENTR	Y ABROAD (2013-2016)			
NIGERIANS REFUSED ENTR	Y ABROAD (2013-2016) NUMBER			
Marana and Anna and A	NUMBER			
YEAR	NUMBER 1,241			
YEAR 2013	NUMBER 1,241 1,101			

S/N	NATIONALITIES	NUMBER
	ALGERIANS	4
2	AMERICANS	3
3	BANGLADESH	1
4	BENINIOSE	6
5	BRITISH	6
6	BURKINABABES	2
7	CAMEROONIANS	3
8	CANADIAN	1
9	CHINESE	11
10	CHILIAN	1
11	CONGOLESE	9
12	COTE D'VOIRE	1
13	DOMINICAN REP.	1
14	EGYPTIAN	1
15	ERITEAN	1
16	ETHIOPIAN	2
17	FRENCH	3
18	GERMAN	1
19	GHANANIAN	3
20	GUINEAN	2
21	HONDURAS	3
22	INDIAN	1
23	ITALIAN	2
24	MALIANS	8
25	MEXICAN	1
26	NIGERIENNES	44
27	NIGERIANS	54
28	PAKISTAN	1
29	SENEGALESE	1
30	SIERRA LEONE	3
31	SUDANESE	3
32	SOUTH KOREAN	1
33	SOUTH SUDANESE	2
34	SRI LANKAN	14
	SYRIAN	1
7 14150	TANZANIAN	2
5	TCHADIAN	2
110	TOGOLESE	1
2	TOTAL	197

(No:	TRAVEL DOCUMENTS	No of Pages	2011	assport Bookle	201	1 1 1 1 1 1 1 1 1 1 1 1 1 1 1 1 1 1 1	2015	2016	
140.	TRAVELOUCOMENTS		and the second se	1 Contraction					
	a parent hashing (CTD)	32 64	934,500	810,000	900,000	903,000	740,000 60,000	596,100	
	e-passport booklets (STD)	32	4,480	3,000	5,000	101,000	10,000	79,100	
	e-passport booklets (Official)	64	9,900	3,000.	3,000	500	10,000	1,000	
	e-pressport booklets (ormcall	32	2,000	1,000	1	2,000	12,000	500	
	e-passport booklets (Diplomatic)	64	2,000	2,000		500	5,000		
	te passpore provides (protos socie)					200	3,000		
PASSPORT	ISSUING OFFICES (TOTAL BOO	KLETS ISSUED) FROM 01-	IAN-2016 T	0 31-DEC-2016			Passpor	ts Issues at Foreign Missions (JAN-NO)V, 2016)
YPE	S/N		ISSUED	TOTAL		TYPE	S/N	BRANCH NAME	Number of Passports Issued
PLOMATIC	1	SHQ (FCT)	619	619	2	STANDARD	1	ABIDJAN(COTED D' IVOIRE)	75
FFICIAL	1	SHQ (FCT)				CTT A TEXA DE	-	ABU DHABI(UEA)	
		Contraction of the second s	2,589	2,589		-	2		2,48
TANDARD	1	ABAKALIKI (EBONYI)	2,788				3	ACCRA(GHANA)	1,02
	2	ABEOKUTA (OGUN)	29,952			12	4	ATHENS(GREECE)	52
	3	SHQ (FCT)	74,996		-	-	15	ATLANTA(USA)	15,03
	4	YOLA (ADAMAWA)	5,467		-	-	6	BANGKOK(THAILAND)	29
	5	ADO-EKITI (EKITI)	8,534		-		10	BERLIN(GERMANY) BERNE(SWITZERLAND)	7,00
	6	AKURE (ONDO)	16,775			-	8		94
	7	ALAUSA (LAGOS)	60,333			-	9	BRASILIA(BRAZIL)	761
	8	ASABA (DELTA) AWKA (ANAMBRA)	23,640		-		10	BRUSSELS(BELGIUM) BEIJING(CHINA)	1,11
	9	BAUCHI	20,261			-	11	CAIRO(EGYPT)	62
	10	BENIN	5.333 37,718		-		13	CANBERRA(AUSTRALIA)	
	12	BIRNIN KEBBI	7,124	-	0	-	14	COTONOU(BENIN)	1,23
		CALABAR (CROSS RIVER)	4,650		-	-	15	DAKAR(SENEGEL)	33 Boi
	13	DAMATURU (YOBE)	2,757	-			16	DBLIN(IRELAND)	3,62
	15	DUTSE (JIGAWA)	8,081				17	DOUALA(CAMEROON)	63
	15	ENUGU (ENUGU)	19,322		-		18	HONG KONG(CHINA)	75
	17	GWAGWALADA (FCT)	22,168			-	19	JEDDAH(SAUDI ARABIA)	7,24
	18	FESTAC (LAGOS)	59,845				20	JOHANNESBURG(SOUTH AFRICA)	9,27
	19	GOMBE (GOMBE)	6,265			-	21	KHARTOUM(SUDAN)	20
	20	GUSAU (ZAMFARA)	5,723				22	KIEV(UKRAINE)	1,22
	31	IBADAN (OYO)	39,849		-	-	23	KINGSTON(JAMAICA)	3,27
	22	IKOYI (LAGOS)	119,668			1	24	KUALA LAMPUR(MALAYSIA)	3,67
	23	ILORIN (KWARA)	17,827		-		25	LONDON(UK)	42,04
	24	JALINGO (TARABA)	3,778				26	MADRID(SPAIN)	7,00
	25	JOS (PLATEAU)	6,685			-	27	MONROVIA(LIBERIA)	33
	26	KADUNA (KADUNA)	21,034		2	6	28	MOSCOW(RUSSIA)	78
	27	KANO (KANO)	36,048				29	NAIROBI(KENYA)	1,98
	28	KATSINA (KATSINA)	16,520			1	30	NEW DELHI(INDIA)	1,43
	29	LAFIA (NASARAWA)	3,459				31	NEW YORK(USA)	14,33
	30	LOKOJA (KOGI)	3,487		-	2	32	OTTAWA(CANADA)	6,50
	31	MAIDUGURI (BORNO)	5,271				33	PARIS(FRANCE)	3,27
	32	MAKURDI (BENUE)	3,290			1	34	ROME(ITALY)	10,95
	33	MINNA (NIGER)	7,060				35	STOCKHOLM(SWEDEN)	1,85
	34	OSOGBO (OSUN)	21,034		3		36	THE HAGUE(NETHELANDS)	2,58
	35	OWERRI (IMO)	29,507				37	VIENNA(AUSTRIA)	1,53
	36	PORT HARCOURT (RIVER	29,754		ŝ	5	38	WASHINGTON DC(USA)	13,99
	37	SOKOTO (SOKOTO)	7,428					Total	172,82
	38	UMUAHIA (ABIA)	18,789			1			in the second
	39	UYO (AKWA IBOM)	7,279		-				
	40	WARRI (DELTA)	13,468						
	41	YENEGOA (BAYELSA)	5/333		-				
	Total (Standard P	Passports)	838,398	838,298					
	OVER	ALL TOTAL		841,506					
	Number ECOWAS TRAVEL CER	RTIFICATE (ETC) Issued							
2013	2014	2015	2016						

		Number of VISA APF	PLICATIONS A	T NIGERIA N	ISSIONS (2	016)		SUM	MARY OF TEMPORARY WOR 2016	K PERMIT Cables ISSU	JED IN
5/N	NIS N	ISSIONS BY CONTINENT	1ST QTR	2ND QTR	3RD QTR	4TH QTR	TOTAL	S/N	ORGANISATION	Number of Cable Is	ssued
		COUNTRY	No. Issued	No. Issued	No. Issued	No. Issued	Total No. Issued		1 Government Institutions		25
	1	Benin Republic	96	109	77	89	371	1	2 NGOs	3	15
6	1	Cameroun - Douala	66	26	55	45	192		3 Private Companies		7,79
	1	Cote D'Ivoire	110	109	88	41	348		TOTAL		8,20
	1	f.						-			-1
2		Egypt - Cairo	615	558	481	159	1,813				
8	>	Ethiopia	239	228	257	318	1,042				
ŝ.	R	Ghana - Accra	363	346	303	104	1,116				
-	AFRICA	Kenya - Nairobi	922	786	998	N/a	2,706				
2	(3)	Liberia - Monrovia	18	13	27	19	77				
)	1	Senegal - Dakar	96	99	93	166	454				
)	1	S. Africa - Pretoria	1,317	1,818	1,851	1,041	6,027				
i i	1	S. Africa - Johannesburg	-	-	-	-	-				
	1	Sudan - Khartoum	319	268	261	95	943				
3	1	Tanzania	479	617	47	-	1,143				
	<i>4</i> 12	TOTAL	4,640	4,977	4,538	2,077	16,232				
		IOIAL	4,040	41977	4,350	2,0//	10,252				
	OCEANIC	Australia - Canberra				-0-					
}	0	2	215	175	201	382	973				
2	10	China - Beijing	1.000	1.600	2610	N/a		1	Number of Issued on Arriv	1 2016	
5	-	China - Beijing	4,900	4,651	3,649	IN/a	13,200	-	Number of issued on Arm	NO OF	
		et	1538576		601260	0.57/83	100000	S/N	MONTH	FOREIGNER	
5		China - Guangzhou	794	845	950	730	3,319	-		and the second se	
		Hong Kong	103	92	78	90	363	1	JANUARY	521	
	Þ	India - New Delhi	5,085	5,471	4,711	2,670	17,937	2	FEBRUARY	558	
	ASIA	Malaysia	160	135	125	150	570	3	MARCH	598	
	86	Russia - Moscow	183	174	167	67	591	4	APRIL	695	
		Saudi Arabia - Jeddah	N/a	N/a	N/a	N/a	N/a	5	MAY	693	
2		Thailand - Bangkok	172	106	110	148	536	6	JUNE	769	
3	1	U.A.E - Dubai	N/a	638	661	N/a	1,299	7	JULY	873	
4	1	U.A.E - Abu Dhabi	780	652	492	289	2,213	8	AUGUST	974	
		TOTAL	12,177	12,764	10,943	4,144	40,028	9	SEPTEMBER	1,906	
								10	OCTOBER	1,023	
		Canada - Ottawa	N/a	N/a	N/a	N/a	N/a	11	NOVEMBER	1,523	
		Jamaica - Kingston	22	31	30	15	98	12	DECEMBER	2,304	
	2	USA - Atlanta	1,672	1,647		N/a	1	++	GRAND TOTAL	3	
	AMERICA	USA - New York			915 N/-		4/234		JIAND TOTAL	12,437	
3	RIC		N/a	N/a	N/a	N/a	N/a				
	×	USA - Washington	N/a	N/a	N/a	N/a	N/a				
	-	Brazil - Brasilia	56		59	17	202				
		Brazil - Sao-Paulo	N/a	N/a	N/a	N/a	N/a				
		TOTAL	1,750	1,748	1,004	32	4,534				
	(E)	The second second second second second second									
		Austria - Vienna	472	250544	452						
		Belgium - Brussels	517	504	416	N/a	1,437				
		Belgium - Brussels France - Paris	517 1,586	504 1,784	416 7,526	N/a 1,621	1,437 12,517				
		Belgium - Brussels France - Paris Germany - Berlin	517 1,586 607	504 1,784 N/a	416 7,526 N/a	N/a 1,621 N/a	1,437 12,517 607				
	-	Belgium - Brussels France - Paris	517 1,586 607	504 1,784	416 7,526	N/a 1,621 N/a N/a	1,437 12,517 607 642				
		Belgium - Brussels France - Paris Germany - Berlin Germany - Frankfurt Greece - Athens	517 1,586 607 642 292	504 1,784 N/a N/a 255	416 7,526 N/a	N/a 1,621 N/a	1,437 12,517 607 642 985				
	EUR	Belgium - Brussels France - Paris Germany - Berlin Germany - Frankfurt Greece - Athens Ireland - Dublin	517 1,586 607 642 292 267	504 1,784 N/a N/a 255 248	416 7,526 N/a N/a 212 258	N/a 1,621 N/a N/a	1,437 12,517 607 642				
	EUROP	Belgium - Brussels France - Paris Germany - Berlin Germany - Frankfurt Greece - Athens Ireland - Dublin Italy - Rome	517 1,586 607 642 292	504 1,784 N/a N/a 255	416 7,526 N/a N/a 212	N/a 1,621 N/a N/a 226	1,437 12,517 607 642 985				
	EUROPE	Belgium - Brussels France - Paris Germany - Berlin Germany - Frankfurt Greece - Athens Ireland - Dublin	517 1,586 607 642 292 267	504 1,784 N/a 255 248 N/a	416 7,526 N/a N/a 212 258	N/a 1,621 N/a N/a 226 93	1,437 12,517 607 642 985 866				
/a	EUROPE	Belgium - Brussels France - Paris Germany - Berlin Germany - Frankfurt Greece - Athens Ireland - Dublin Italy - Rome	517 1,586 607 642 292 267 N/a	504 1,784 N/a 255 248 N/a	416 7,526 N/a N/a 212 258 N/a	N/a 1,621 N/a 226 93 N/a	1,437 12,517 607 642 985 866 N/a				
l/a	EUROPE	Belgium - Brussels France - Paris Germany - Berlin Germany - Frankfurt Greece - Athens Ireland - Dublin Italy - Rome Netherlands - the Hague	517 1,586 607 642 292 267 N/a 993 N/a	504 1,784 N/a N/a 255 248 N/a 1,224 N/a	416 7,526 N/a 212 258 N/a N/a N/a N/a	N/a 1,621 N/a 226 93 N/a N/a N/a	1,437 12,517 607 642 985 866 N/a 2,217 N/a				
J/a	EUROPE	Belgium - Brussels France - Paris Germany - Berlin Germany - Frankfurt Greece - Athens Ireland - Dublin Italy - Rome Netherlands - the Hague Spain - Madrid Sweden - Stockholm	517 1,586 607 642 292 267 N/a 993 N/a 1,117	504 1,784 N/a 255 248 N/a 1,224 N/a 987	416 7,526 N/a 212 258 N/a N/a N/a N/a 852	N/a 1,621 N/a 226 93 N/a N/a N/a N/a 771	1,437 12,517 607 642 985 866 N/a 2,217 N/a 3,727				
J/a	EUROPE	Belgium - Brussels France - Paris Germany - Berlin Germany - Frankfurt Greece - Athens Ireland - Dublin Italy - Rome Netherlands - the Hague Spain - Madrid Sweden - Stockholm Switzerland - Berne	517 1,586 607 642 292 267 N/a 993 N/a 1,117 596	504 1,784 N/a 255 248 N/a 1,224 N/a 987 502	416 7,526 N/a N/a N/a N/a N/a N/a 852 458	N/a 1,621 N/a 226 93 N/a N/a N/a N/a 771 120	1,437 12,517 607 642 985 866 N/a 2,217 N/a 3,727 1,676				
s s s s s s s	EUROPE	Belgium - Brussels France - Paris Germany - Berlin Germany - Frankfurt Greece - Athens Ireland - Dublin Italy - Rome Netherlands - the Hague Spain - Madrid Sweden - Stockholm Switzerland - Berne UK - London	517 1,586 607 642 292 267 N/a 993 N/a 1,117 596 6,193	504 1,784 N/a 255 248 N/a 1,224 N/a 987 502 5,410	416 7,526 N/a N/a 212 258 N/a N/a N/a N/a 852 458 5,214	N/a 1,621 N/a 226 93 N/a N/a N/a N/a 771 120 N/a	1,437 12,517 607 642 985 866 N/a 2,217 N/a 3,727 1,676 16,817				
2 3 5 5 7 3 3 9 9 7 3 3 1 2 3 3 4 5	EUROPE	Belgium - Brussels France - Paris Germany - Berlin Germany - Frankfurt Greece - Athens Ireland - Dublin Italy - Rome Netherlands - the Hague Spain - Madrid Sweden - Stockholm Switzerland - Berne	517 1,586 607 642 292 267 N/a 993 N/a 1,117 596	504 1,784 N/a 255 248 N/a 1,224 N/a 987 502 5,410 238	416 7,526 N/a N/a N/a N/a N/a N/a 852 458	N/a 1,621 N/a 226 93 N/a N/a N/a 771 120 N/a 297	1,437 12,517 607 642 985 866 N/a 2,217 N/a 3,727 1,676				

5/N	ANALYSIS OF LOCAL REVENUE GENERATED - 2016	Amount (Naira)		
SIN				
2	1 Passport Revenue	13,361,621,621.77		
	2 Non Refundable Revenue for Operations	169,501,900.0		
ļ	3 Address Verification	1,397,080,250.00		
	4 Combined Expatriate Residence Permit and Aliens Card (CERPAC) Revenue	19,953,968,279.00		
ļ	5 Revenue from Emergency Travel Certificate (ETC) and Ecowas Residence Card (ERC)	48,270,330.00		
	6 Extension of Visitors Pass (E-PASS)	1,245,335,825.00		
<u>}</u>	TOTAL	36,175,778,205.77		
	ANALYSIS OF OFFSHORE REVENUE - 2016			
S/N	ACTIVITIES	Amount (\$)		
1	Passport Revenue	\$37,712,581.00		
2	Passport Revenue (other currencies)	\$43,763.84		
3	Carrier Liability / Visa on Arrival	\$1,116,436.00		
4	Visa Issued at Nigerian Missions	\$14,912,567.32		
	TOTAL	\$53,785,348.16		

Acknowledgements/Contacts

Acknowledgements

We acknowledge the contributions of our strategic partner the Nigeria Immigration Service (NIS) and our technical partner, Proshare in the design, concept and production of this publication.





