Internally Generated Revenue At State Level

(Q4 & FULL YEAR 2020)

Report Date: April 2021

Data Source: National Bureau of Statistics (NBS)

CONTENTS

	1
Executive Summary	 Т

Internally Generated Revenue At State Level - Q4 & Full Year 2020

Abia	2
Adamawa	3
Akwa Ibom	4
Anambra	5
Bauchi	6
Bayelsa	7
Benue	8
Borno	9
Cross River	10
Delta	11
Ebonyi	12
Edo	13
Ekiti	14
Enugu	15
Gombe	16
Imo	
Jigawa	17
Kaduna	18
Kano	19
Katsina	20
Kebbi	21
Kogi	22
	23
Kwara	24
Lagos	25
Nassarawa	26
Niger	27
Ogun	28
Ondo	29
Osun	30
Оуо	31
Plateau	32
Rivers	33
Sokoto	34
Taraba	35
Yobe	36
Zamfara	37
FCT	38
Total State	
	39
States Rank By IGR (Full Year IGR Share To Total)	40
Methodology	42
Appendix	43
Acknowledgements/Contacts	52

EXECUTIVE SUMMARY

The National Bureau of Statistics Published Internally Generated Revenue at State level for Fourth Quarter and Full Year 2020.


The 36 states and FCT IGR figure hits N1.31trn in 2020 compared to N1.33trn recorded in 2019. This indicates a negative growth of -1.93% year on year.

Similarly, the Q4 2020 states and FCT IGR figure hits N335.25bn compared to N338.57bn recorded in Q3 2020. This indicates a negative growth of -0.98% quarter on quarter.

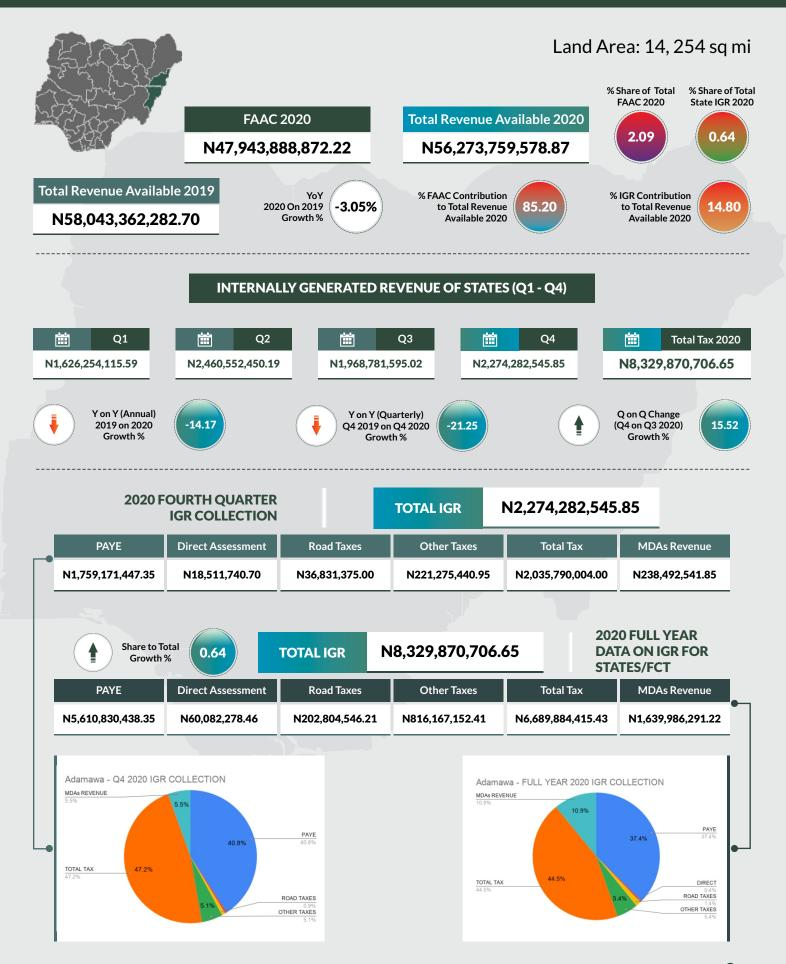
Lagos state has the highest Internally Generated Revenue with N418.99bn recorded, closely followed by Rivers with N117.19bn while Yobe State recorded the least Internally Generated revenue.

ABIA STATE



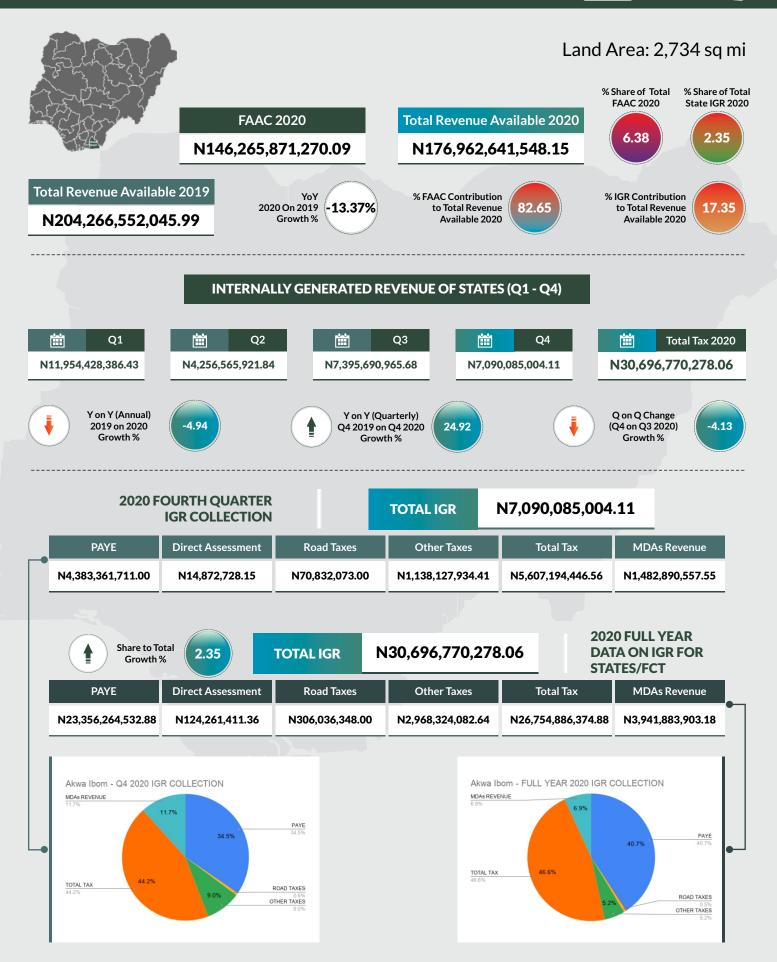


ADAMAWA STATE



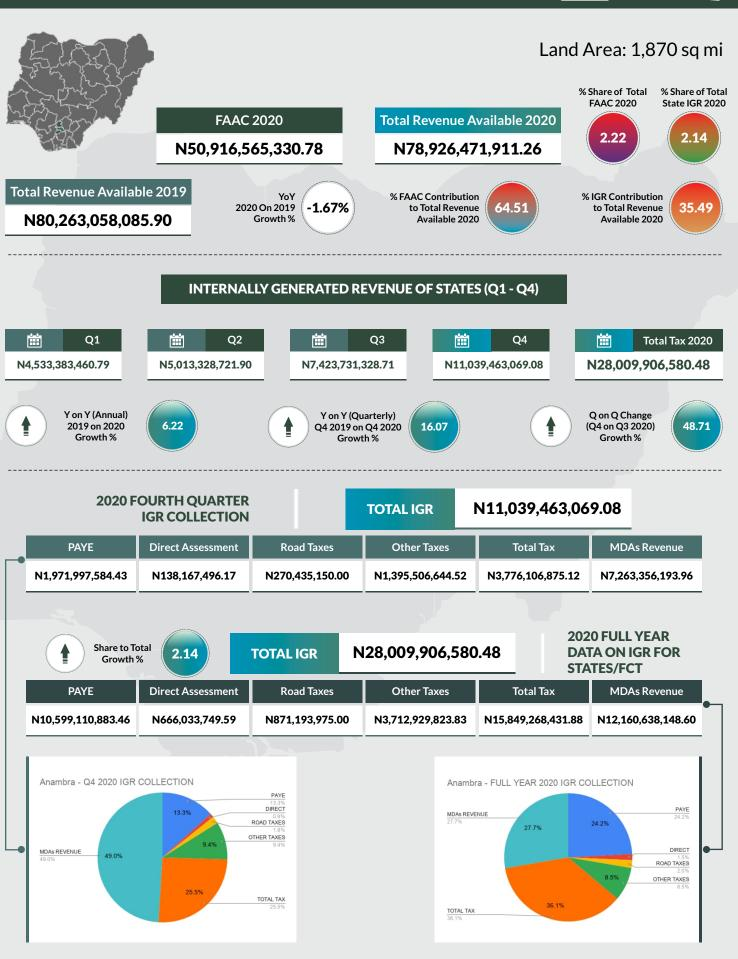
•\$•

AKWA IBOM STATE

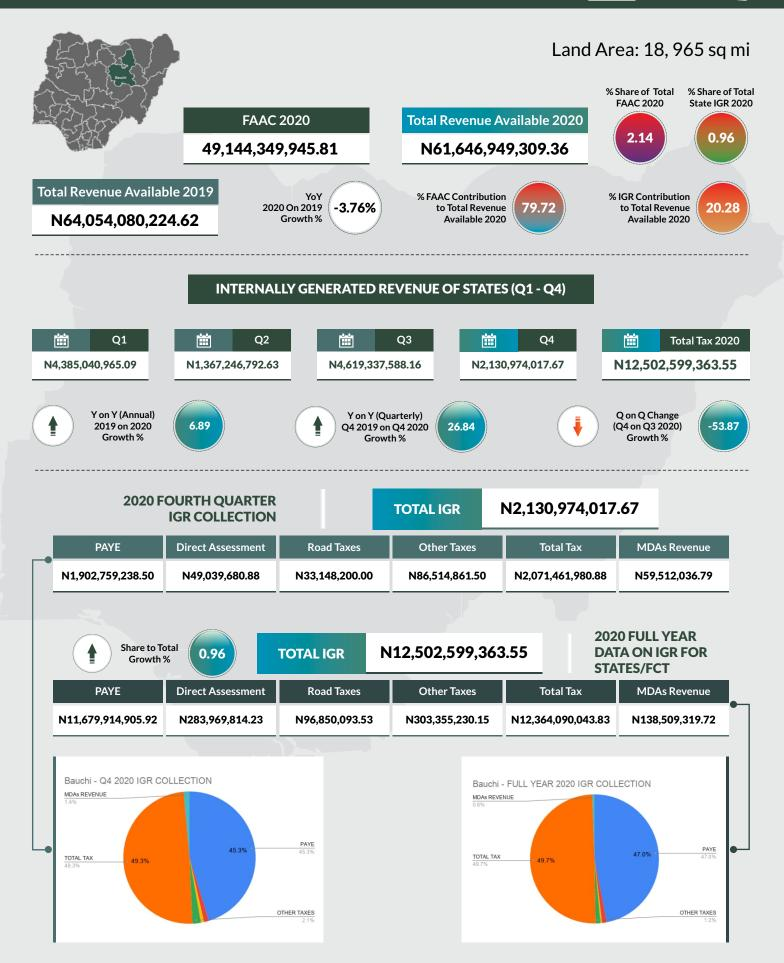


•\$•

ANAMBRA STATE

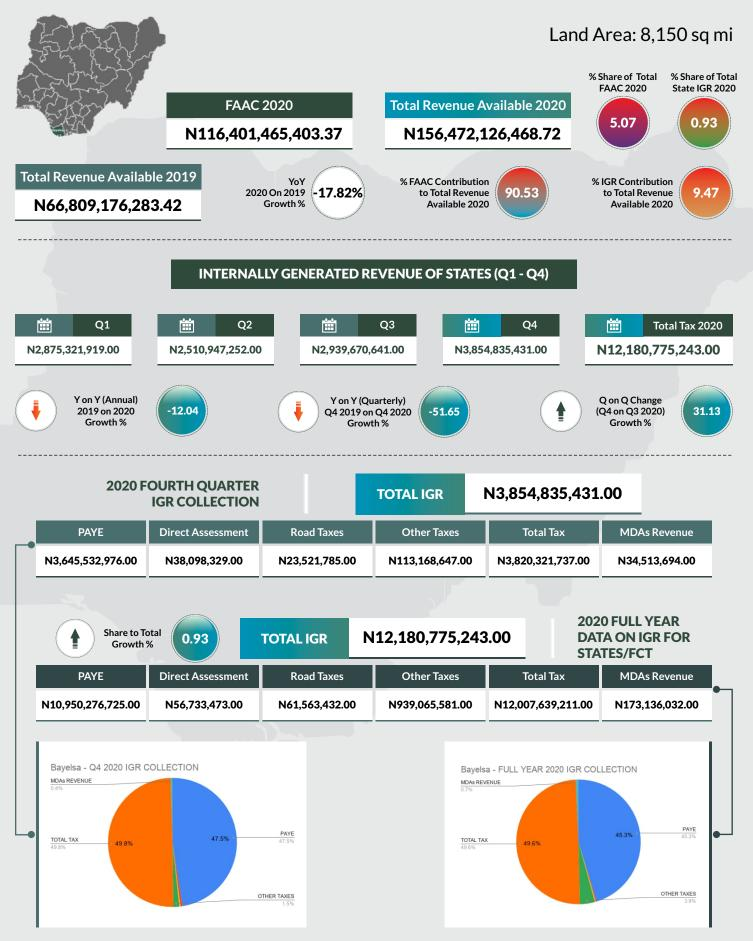


BAUCHI STATE



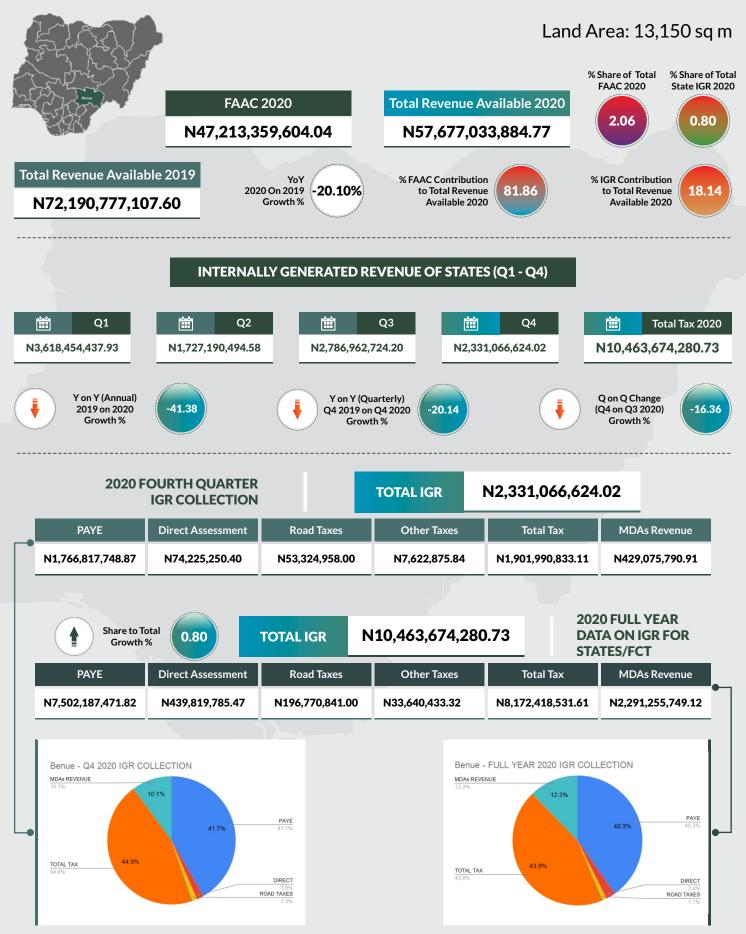
BAYELSA STATE





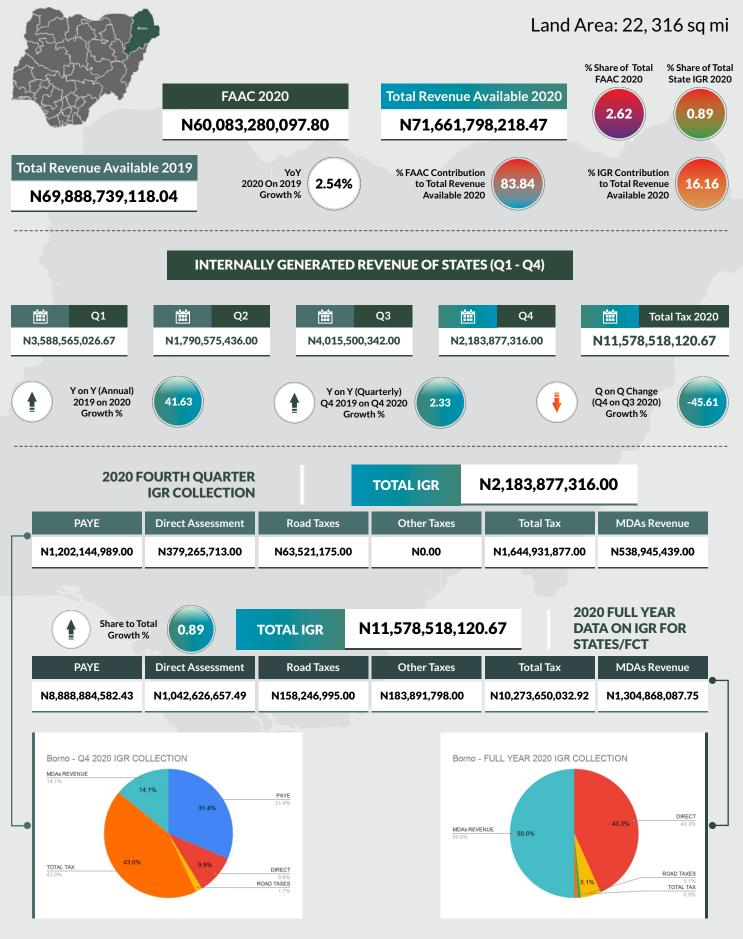
BENUE STATE






BORNO STATE

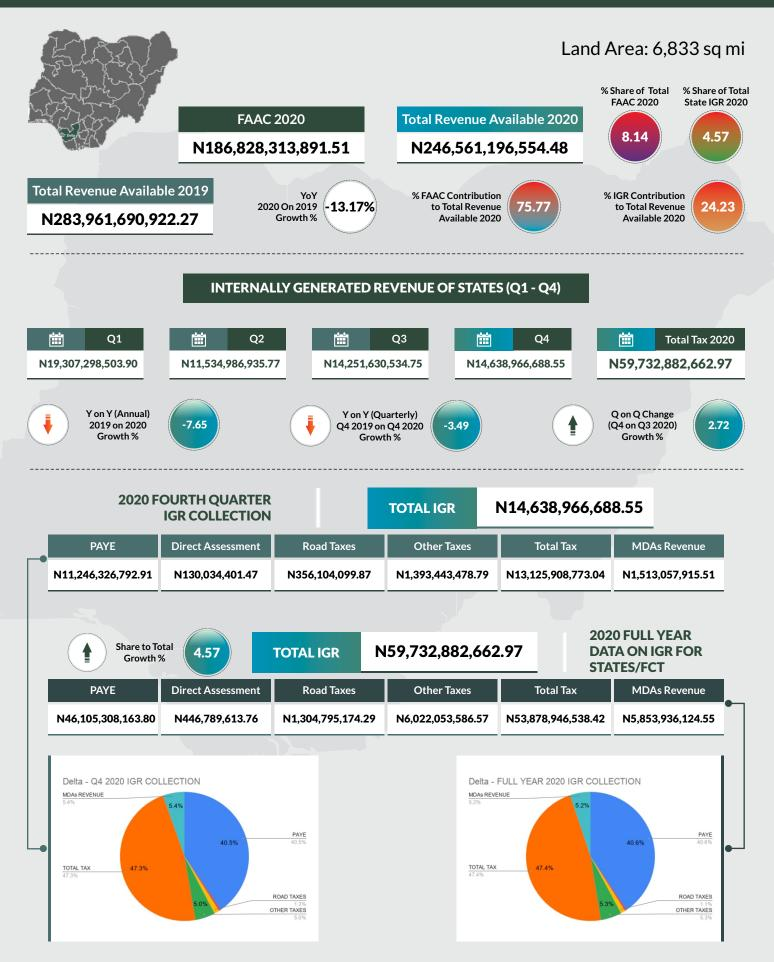




CROSS RIVER STATE




DELTA STATE




•\$

EBONYI STATE






EDO STATE





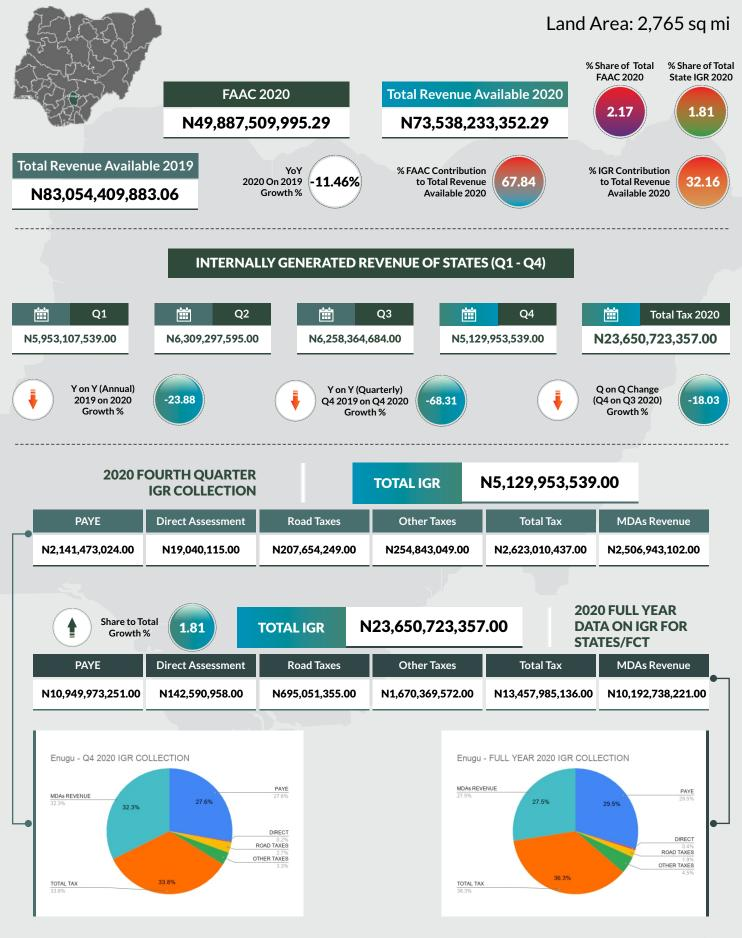
EKITI STATE






ENUGU STATE






GOMBE STATE





IMO STATE





FAAC 2020

N56,365,310,756.22

YoY 2020 On 2019

Growth %

-9.41%

JIGAWA STATE

Total Revenue Available 2019

N71,784,839,462.47





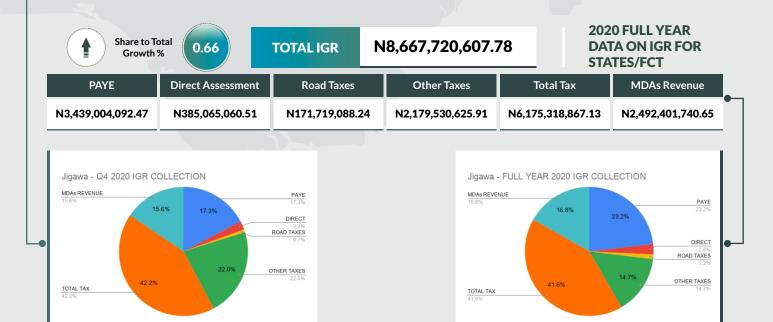




INTERNALLY GENERATED REVENUE OF STATES (Q1 - Q4)



2020 FOURTH QUARTER IGR COLLECTION				TOTAL IGR	N2,995,008,689.31	
	PAYE	Direct Assessment	Road Taxes	Other Taxes	Total Tax	MDAs Revenue
	N897,238,768.74	N112,948,664.38	N35,815,875.24	N1,142,503,705.91	N2,188,507,014.27	N806,501,675.04




FAAC 2020

KADUNA STATE







33.7%

TOTAL TAX

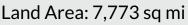
0.4% ROAD TAXES 0.7% OTHER TAXES

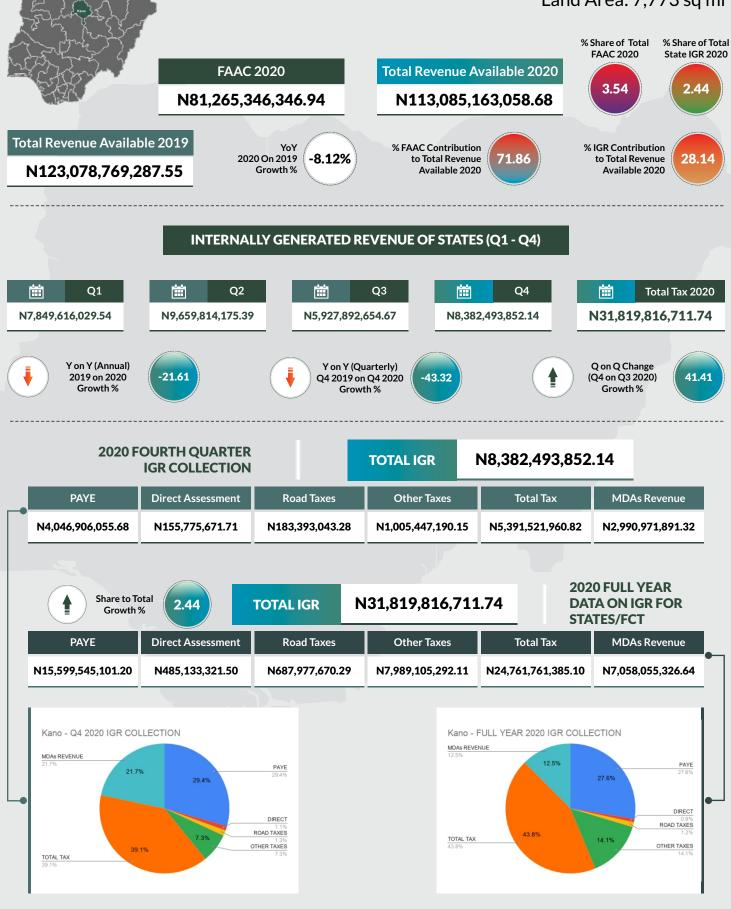
35.3%

TOTAL TAX

KANO STATE

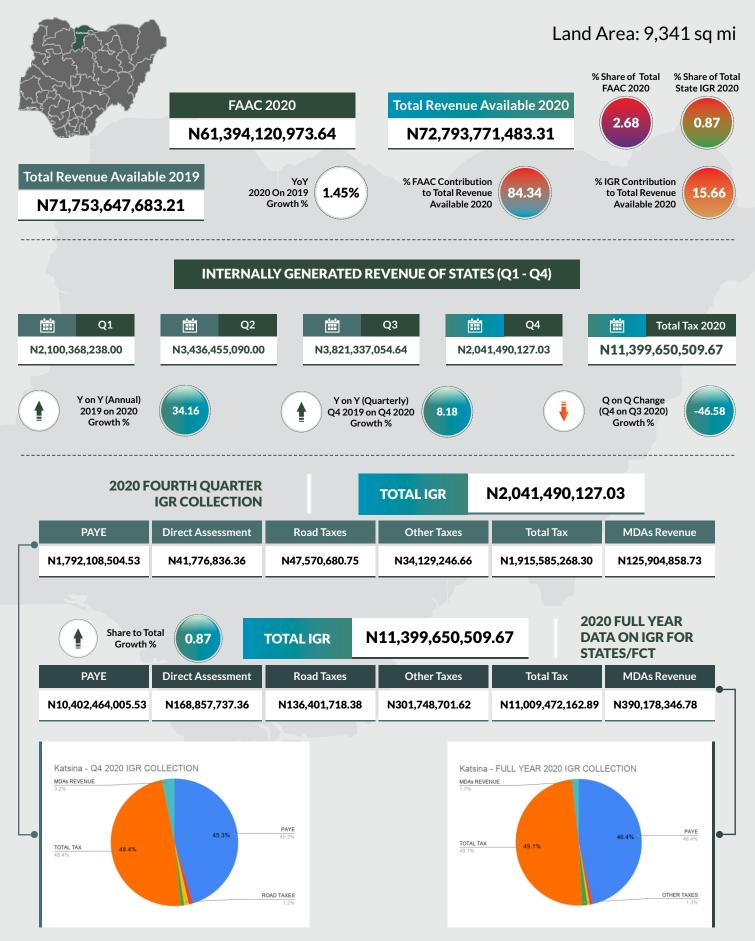







KATSINA STATE






KEBBI STATE



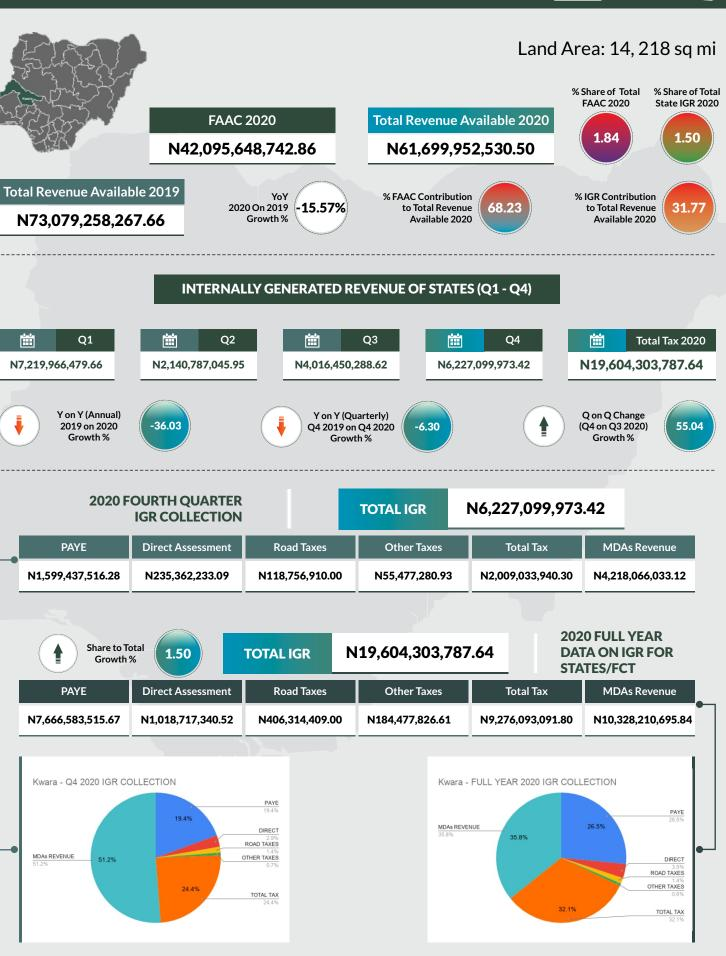


KOGI STATE



•\$•


KWARA STATE




•\$•

LAGOS STATE





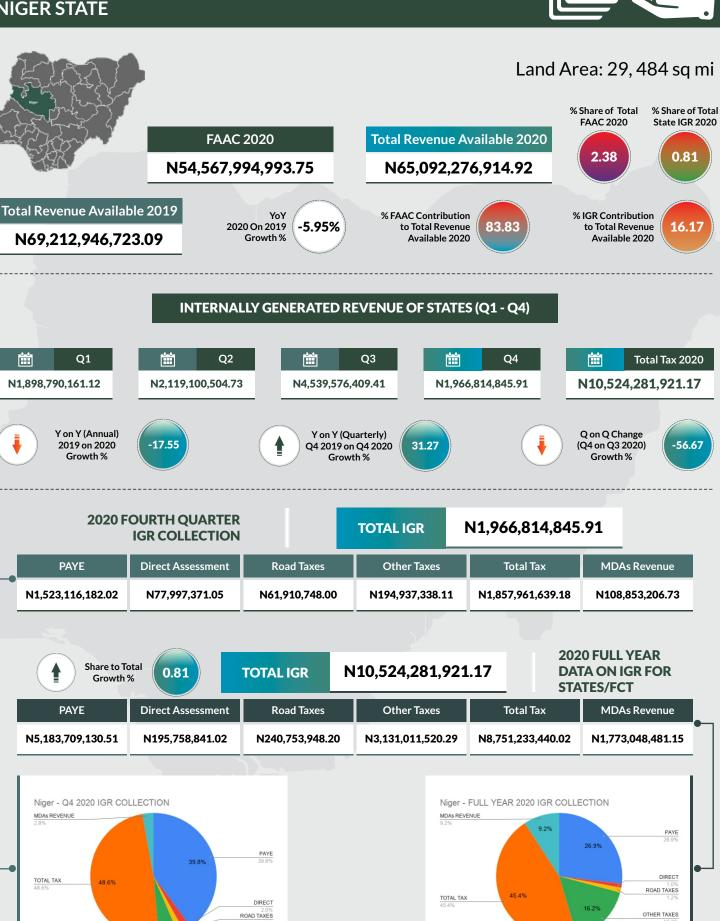
NASARAWA STATE





NIGER STATE

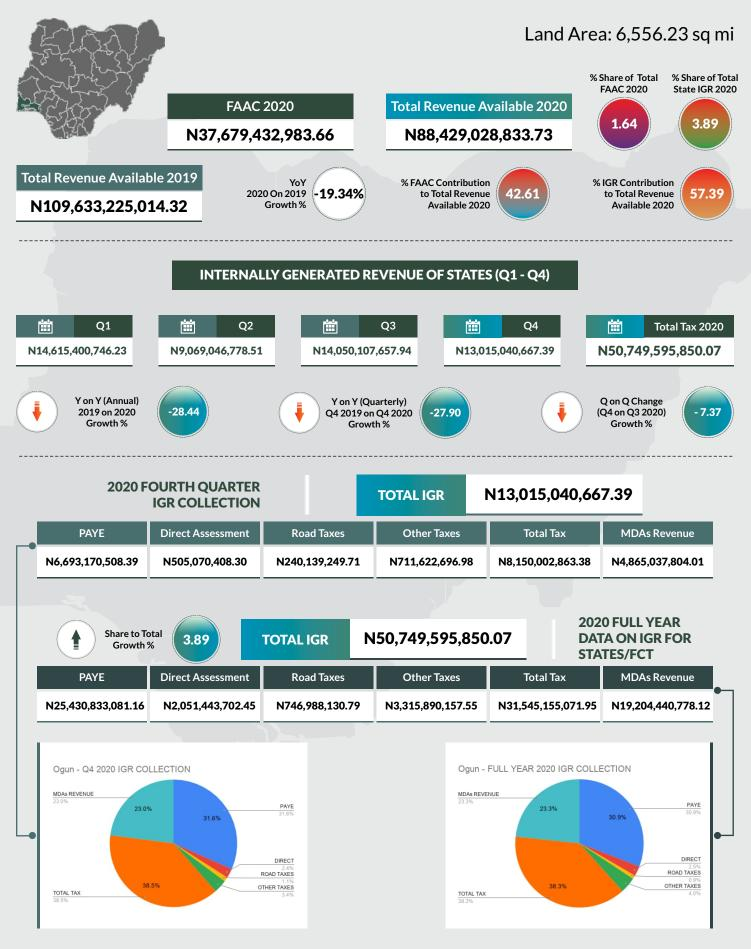
Ĕ



OTHER TAXES

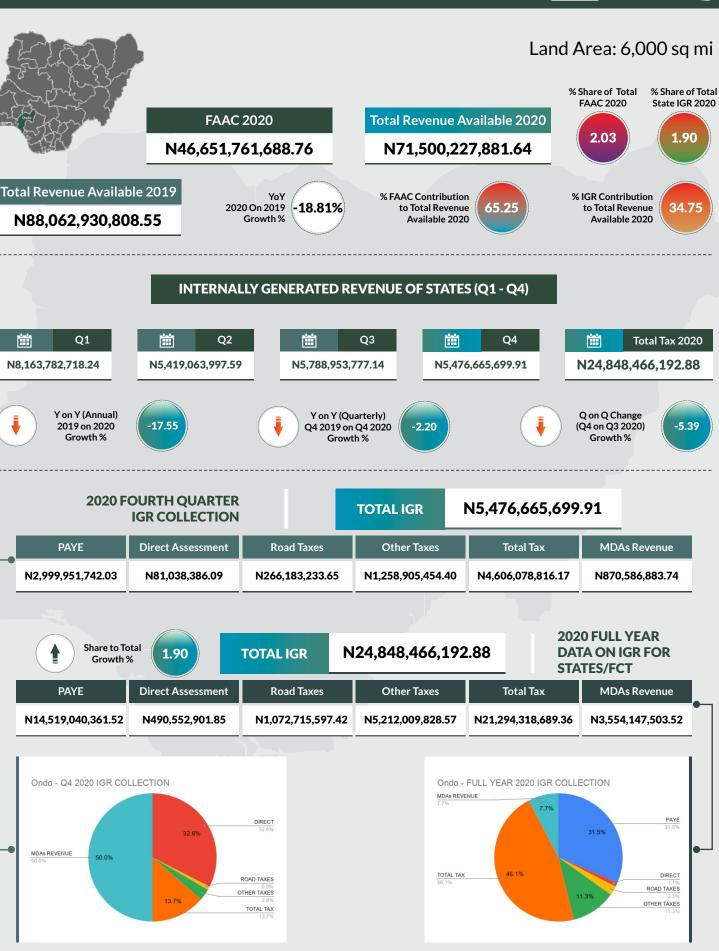
TOTAL TAX

OGUN STATE



•\$•

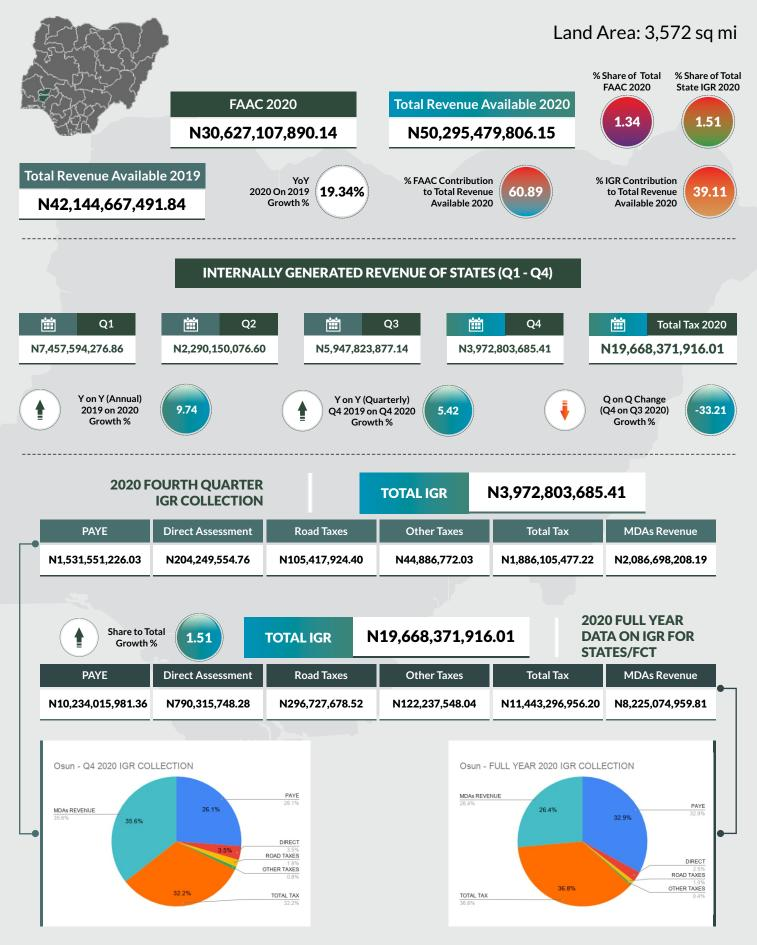
ONDO STATE



•\$•


OSUN STATE






OYO STATE





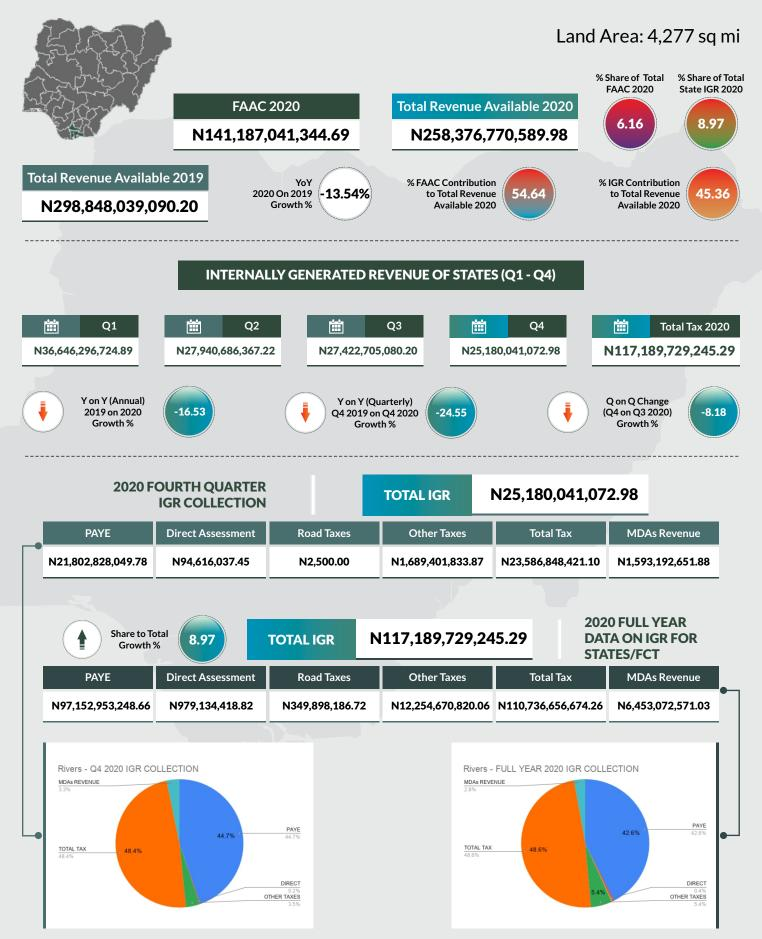
PLATEAU STATE






RIVERS STATE






SOKOTO STATE






TARABA STATE

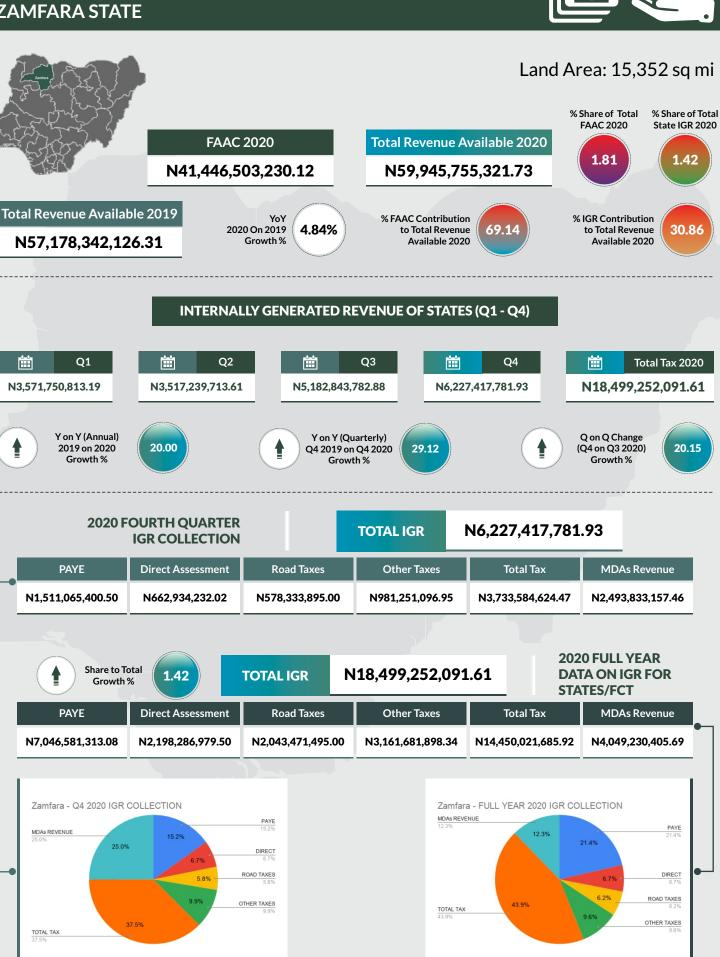


•\$•

YOBE STATE




ZAMFARA STATE



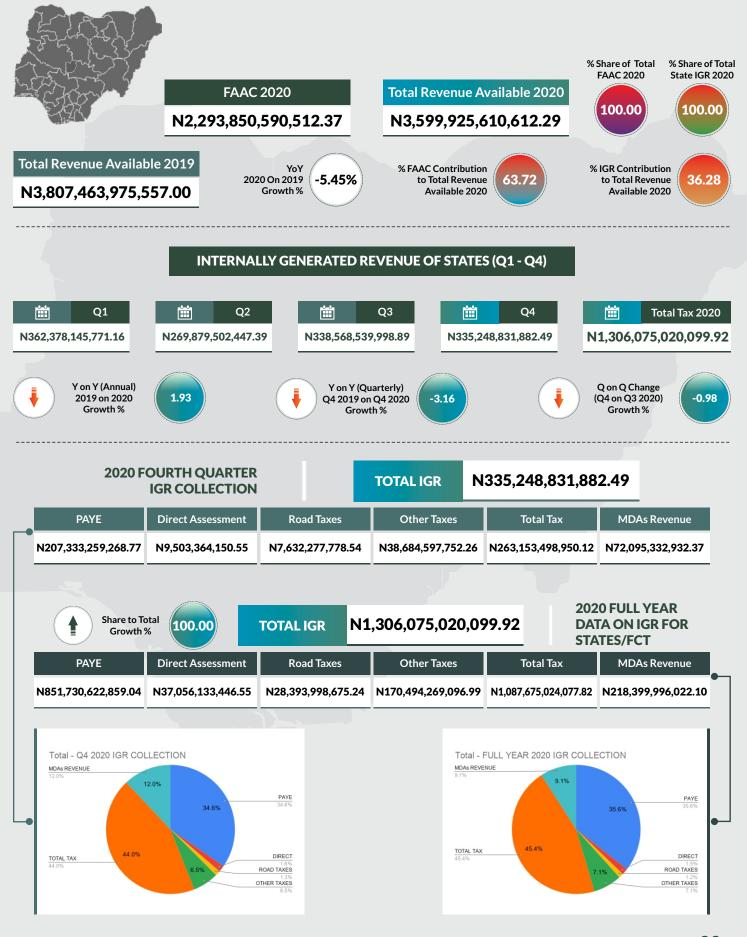
•\$•

FCT



TOTAL STATE





STATES RANK BY IGR (FULL YEAR IGR SHARE TO TOTAL)



STATE	TOTAL - IGR	% SHARE	STATE	TOTAL - IGR	% SHARE
LAGOS	N418,988,587,897.11	32.08	Cross River	N16,183,341,456.32	1.24
RIVERS	N117,189,729,245.29	8.97	Abia 🕨 🥻	N14,376,871,322.30	1.10
FCT 🕨 🥻	N92,059,700,897.42	7.05	Kebbi 🕨 🥻	N13,778,260,800.14	1.05
Delta	N59,732,882,662.97	4.57	Ebonyi 🕨 🥻	N13,591,038,584.15	1.04
Kaduna 🕨 🦉	N50,768,523,407.34	3.89	Bauchi 🕨 🥻	N12,502,599,363.55	0.96
Ogun 🕨 🦉	N50,749,595,850.07	3.89	Nasawara 🕨 🥻	N12,476,738,650.15	0.96
Оуо 🕨 🦉	N38,042,733,036.47	2.91	Bayelsa 🕨 🥻	N12,180,775,243.00	0.93
Kano 🕨 🦉	N31,819,816,711.74	2.44	Sokoto 🕨 🥻	N11,796,827,128.19	0.90
Akwa Ibom 🕨 🦉	N30,696,770,278.06	2.35	Borno 🕨 🥻	N11,578,518,120.67	0.89
Anambra	N28,009,906,580.48	2.14	Katsina 🕨 🥻	N11,399,650,509.67	0.87
Edo 🕨 🥻	N27,184,350,734.90	2.08	Niger 🕨 🥻	N10,524,281,921.17	0.81
Ondo	N24,848,466,192.88	1.90	Benue 🕨 🥻	N10,463,674,280.73	0.80
Enugu	N23,650,723,357.00	1.81	Ekiti 🕨 🥻	N8,716,460,193.84	0.67
Osun 🕨 🦉	N19,668,371,916.01	1.51	Jigawa 🕨 🥻	N8,667,720,607.78	0.66
Kwara 🕨 🦌	N19,604,303,787.64	1.50	Gombe	N8,537,983,927.43	0.65
Plateau 🕨 🥅	N19,122,375,801.59	1.46	Adamawa 🕨 🥻	N8,329,870,706.65	0.64
Zamfara	N18,499,252,091.61	1.42	Taraba 🕨 🥻	N8,114,973,143.14	0.62
Kogi 🕨 🥻	N17,357,833,531.99	1.33	Yobe	N7,779,631,175.54	0.60
Imo 🕨 🥻	N17,081,878,984.93	1.31	Total	N1,306,075,020,099.9	92 100.00

IGR RANKING BY 2020 FULL YEAR GROWTH RATE







METHODOLOGY

Methodology

States IGR data is computed by the National Bureau of Statistics and the Joint Tax Board from official records and submissions by the 36 State Boards of Internal Revenue. These submissions are then validated and authenticated by the Joint Tax Board which is chaired by the Federal Inland Revenue Service and has the National Bureau of Statistics and the 36 State Boards of Internal Revenue as members.

MDAs Revenues

These relate to revenues generated administratively by State MDAs during the course of providing various services to residents in the State

Direct Assessment

Direct Assessment may relate to a form of personal income tax used to assess tax for self employed individuals. With the self assessed tax, a new tax payer can assess him/herself, and pay the calculated amount. Direct assessment may also relate to those imposed on businesses especially (informal) by the state authorities based on the size of their activities.

Pay As You Earn (PAYE)

This is a form of personal income tax that refers to tax deducted directly from the wages and salaries of employees operating in the formal sector All employers in Nigeria are responsible for deducting Pay As You Earn (PAYE) taxes from their employees' earnings.

Road Taxes

Road taxes are daily levies paid by commercial transporters operating within the states

Other Taxes

These include various taxes Such as levies on market traders, land registration and other land related fees, development levies on individuals, pool betting/lottery/gaming fees, stamp duties on individuals etc.

Schedule To The Taxes And Levies

Approved List for Collection) (ACT AMENDMENT) ORDER, 2015.

1. Taxes Collected by the Federal Government

- Company income tax.
- Withholding tax on companies, residents of the Federal Capital Territory, Abuja and non-resident individuals.
- Petroleum profits tax.
- Education Tax.
- Value Added Tax.
- Capital gains tax on residents of the Federal Capital Territory, Abuja, corporate and non-resident individuals.
- National Information Technology Development Levy
- Stamp duties on bodies corporate and residents of the Federal Capital Territory, Abuja.
- Personal income tax in respect of
- a) Members of the armed forces.
- b) Members of the Nigeria Police Force.
- c) Residents of the Federal Capital Territory, Abuja; and
- d) Staff of the Ministry of Foreign Affairs and non-resident individuals

2. Taxes and levies collected by the State Government.

- Personal income tax in respect of:
- (a) Pay-As-You-Earn (PAYE);

(b) Direct taxation (Self-assessment)

- Withholding tax for Individuals
- Capital gains tax for individuals
- Stamp duties on instruments executed by individuals.
- Pools betting, lotteries, gaming and casino taxes.
- Road tax.
- Business premises registration
- Development levy for individuals
- Naming of street registration fees in State Capitals.
- Right of Occupancy fees on lands owned by the State Government.
- Market taxes and levies where State finance is involved.
- Hotel, Restaurant or Event Centre Consumption Tax, where applicable
- Entertainment Tax, where applicable
- Environmental(Ecological) Fee or Levy
- Mining, Milling and Quarry Fees, where applicable
- Animal Trade Tax, where applicable
- Produce Sales Tax, where applicable
- Slaughter or Abattoir Fees, where state finance is involved
- Infrastructure Maintenance Charge or Levy, where applicable
- Fire Service Charge
- Economic Development Levy, where applicable
- Social Services Contribution Levy, where applicable
- Signage and Mobile Advertisement, Jointly collected by States and Local Governments
- Property Tax
- Land use charge, where applicable.

3. Taxes and Levies to be collected by Local Government

- Shops and, kiosks rates
- Tenement rates
- On and off liquor license fees
- Slaughter slab fees.
- Marriage, birth and death registration fees.
- Naming of street registration fee, excluding any street in the State Capital
- Right of Occupancy fee on lands in rural areas, excluding those collectable by the Federal and State Governments.
- Market taxes and levies excluding any market where State Finance is involved.
- Motor Park levies.
- Domestic animal license fees.
- Bicycle, truck, canoe, wheelbarrow and cart fees, other than a mechanically propelled truck.
- Cattle tax payable by cattle farmers only.
- Merriment and road closure levy.
- Radio and television license fees (other than radio and television transmitter).
- Vehicle radio license fee (to be imposed by the local government of the State in which the car is registered.
- Wrong parking charges.
- Public convenience, sewage and refuse disposal fees.
- Customary burial ground permit fees.
- Religious places establishment permit fees.
- Signboard and advertisement permit fees
- Wharf Landing Charge, where applicable

INTERNALLY GENERATED REVENUE OF STATES (q1 - q4)

S/N	STATE	Q1	Q2	Q3	Q4	Total Tax	Yr on Yr Change (Annual)	Yr on Yr Change (Quarterly)	Quarter on Quarter Change
							2019 on 2020 Growth %	Q4 2019 on Q4 2020 Growth %	(Q4 on Q3 2020) Growth %
1	Abia	5,273,491,142.34	1,955,253,796.40	4,098,967,001.34	3,049,159,382.22	14,376,871,322.30	- 2.66	- 26.72	- 25.61
2	Adamawa	1,626,254,115.59	2,460,552,450.19	1,968,781,595.02	2,274,282,545.85	8,329,870,706.65	- 14.17	- 21.25	15.52
3	Akwa Ibom	11,954,428,386.43	4,256,565,921.84	7,395,690,965.68	7,090,085,004.11	30,696,770,278.06	- 4.94	24.92	- 4.13
4	Anambra	4,533,383,460.79	5,013,328,721.90	7,423,731,328.71	11,039,463,069.08	28,009,906,580.48	6.22	16.07	48.71
5	Bauchi	4,385,040,965.09	1,367,246,792.63	4,619,337,588.16	2,130,974,017.67	12,502,599,363.55	6.89	26.84	- 53.87
6	Bayelsa	2,875,321,919.00	2,510,947,252.00	2,939,670,641.00	3,854,835,431.00	12,180,775,243.00	- 12.04	- 51.65	31.13
7	Benue	3,618,454,437.93	1,727,190,494.58	2,786,962,724.20	2,331,066,624.02	10,463,674,280.73	- 41.38	- 20.14	- 16.36
8	Borno	3,588,565,026.67	1,790,575,436.00	4,015,500,342.00	2,183,877,316.00	11,578,518,120.67	41.63	2.33	- 45.61
9	Cross River	3,987,951,210.99	4,062,735,366.59	4,809,068,498.61	3,323,586,380.13	16,183,341,456.32	- 28.38	11.48	- 30.89
10	Delta	19,307,298,503.90	11,534,986,935.77	14,251,630,534.75	14,638,966,688.55	59,732,882,662.97	- 7.65	- 3.49	2.72
11	Ebonyi	4,645,362,671.76	1,685,846,166.12	2,706,197,064.03	4,553,632,682.24	13,591,038,584.15	82.30	150.90	68.27
12	Edo	9,511,470,251.85	4,502,506,895.21	7,877,056,623.17	5,293,316,964.67	27,184,350,734.90	- 7.78	- 26.62	- 32.80
13	Ekiti	1,653,929,226.80	1,551,323,574.46	2,111,292,839.20	3,399,914,553.38	8,716,460,193.84	1.98	73.17	61.03
14	Enugu	5,953,107,539.00	6,309,297,595.00	6,258,364,684.00	5,129,953,539.00	23,650,723,357.00	- 23.88	- 68.31	- 18.03
15	Gombe	1,105,552,555.89	2,682,397,875.93	3,133,165,015.42	1,616,868,480.19	8,537,983,927.43	25.50	- 36.91	- 48.40
16	Imo	3,084,856,226.95	4,647,332,503.50	5,101,239,021.11	4,248,451,233.37	17,081,878,984.93	6.13	42.17	- 16.72
17	Jigawa	1,908,483,249.11	1,097,145,177.64	2,667,083,491.72	2,995,008,689.31	8,667,720,607.78	- 32.95	- 22.57	12.30
18	Kaduna	14,436,450,428.71	9,789,823,293.73	9,882,035,966.72	16,660,213,718.18	50,768,523,407.34	12.93	24.54	68.59
19	Kano	7,849,616,029.54	9,659,814,175.39	5,927,892,654.67	8,382,493,852.14	31,819,816,711.74	- 21.61	- 43.32	41.41
20	Katsina	2,100,368,238.00	3,436,455,090.00	3,821,337,054.64	2,041,490,127.03	11,399,650,509.67	34.16	8.18	- 46.58
21	Kebbi	2,240,277,054.93	2,177,650,273.57	2,355,704,095.78	7,004,629,375.86	13,778,260,800.14	87.02	397.84	197.35
22	Kogi	5,422,559,275.37	2,012,402,383.85	4,684,806,300.96	5,238,065,571.81	17,357,833,531.99	5.91	37.62	11.81
23	Kwara	7,219,966,479.66	2,140,787,045.95	4,016,450,288.62	6,227,099,973.42	19,604,303,787.64	- 36.03	- 6.30	55.04
24	Lagos	114,001,937,792.76	90,512,191,148.02	107,844,777,074.91	106,629,681,881.42	418,988,587,897.11	5.08	4.91	- 1.13
25	Nasawara	3,034,354,502.96	2,866,124,878.68	3,968,043,007.31	2,608,216,261.20	12,476,738,650.15	14.90	- 13.34	- 34.27
26	Niger	1,898,790,161.12	2,119,100,504.73	4,539,576,409.41	1,966,814,845.91	10,524,281,921.17	- 17.55	31.27	- 56.67
27	Ogun	14,615,400,746.23	9,069,046,778.51	14,050,107,657.94	13,015,040,667.39	50,749,595,850.07	- 28.44	- 27.90	- 7.37
28	Ondo	8,163,782,718.24	5,419,063,997.59	5,788,953,777.14	5,476,665,699.91	24,848,466,192.88	- 17.55	- 2.20	- 5.39
29	Osun	7,457,594,276.86	2,290,150,076.60	5,947,823,877.14	3,972,803,685.41	19,668,371,916.01	9.74	5.42	- 33.21
30	Оуо	7,354,436,956.67	10,419,154,582.32	12,553,851,418.26	7,715,290,079.22	38,042,733,036.47	42.23	14.43	- 38.54
31	Plateau	7,203,329,641.61	2,196,735,606.11	7,046,895,357.27	2,675,415,196.60	19,122,375,801.59	16.03	- 27.61	- 62.03
32	Rivers	36,646,296,724.89	27,940,686,367.22	27,422,705,080.20	25,180,041,072.98	117,189,729,245.29	- 16.53	- 24.55	- 8.18
33	Sokoto	1,580,684,737.87	2,959,090,898.94	3,503,142,180.38	3,753,909,311.00	11,796,827,128.19	- 37.93	- 19.26	7.16
34	Taraba	2,349,489,843.31	1,711,490,436.66	2,378,226,651.24	1,675,766,211.93	8,114,973,143.14	24.21	- 7.46	- 29.54
35	Yobe	1,961,750,365.92	1,961,750,365.92	2,666,387,351.17	1,189,743,092.53	7,779,631,175.54	- 7.87	- 76.68	- 55.38
36	Zamfara	3,571,750,813.19	3,517,239,713.61	5,182,843,782.88	6,227,417,781.93	18,499,252,091.61	20.00	29.12	20.15
37	FCT	24,256,358,093.23	18,525,511,874.23	20,823,240,054.13	28,454,590,875.83	92,059,700,897.42	23.46	51.02	36.65
	Total	362,378,145,771.16	269,879,502,447.39	338,568,539,998.89	335,248,831,882.49	1,306,075,020,099.92	- 1.93	- 3.16	- 0.98

2020 FULL YEAR DATA ON INTERNALLY GENERATED REVENUE FOR STATES/FCT

S/N	STATE	PAYE	DIRECT ASSESSMENT	ROAD TAXES	OTHER TAXES	TOTAL TAX	MDAs REVENUE	GRAND TOTAL
1	Abia	8,000,051,099.02	232,449,684.41	298,789,357.82	2,675,912,625.60	11,207,202,766.85	3.169.668.555.45	14,376,871,322.30
2	Adamawa	5,610,830,438.35	60,082,278.46	202,804,546.21	816,167,152.41	6,689,884,415.43	1,639,986,291.22	8,329,870,706.65
3	Akwa Ibom	23,356,264,532.88	124,261,411.36	306,036,348.00	2,968,324,082.64	26,754,886,374.88	3,941,883,903.18	30,696,770,278.06
4	Anambra	10,599,110,883.46	666,033,749.59	871,193,975.00	3,712,929,823.83	15,849,268,431.88	12,160,638,148.60	28,009,906,580.48
5	Bauchi	11,679,914,905.92	283,969,814.23	96,850,093.53	303,355,230.15	12,364,090,043.83	138,509,319.72	12,502,599,363.55
6	Bayelsa	10,950,276,725.00	56,733,473.00	61,563,432.00	939,065,581.00	12,007,639,211.00	173,136,032.00	12,180,775,243.00
7	Benue	7,502,187,471.82	439,819,785.47	196,770,841.00	33,640,433.32	8,172,418,531.61	2,291,255,749.12	10,463,674,280.73
8	Borno	8,888,884,582.43	1,042,626,657.49	158,246,995.00	183,891,798.00	10,273,650,032.92	1,304,868,087.75	11,578,518,120.67
9	Cross River	7,168,933,062.60	137,933,364.78	790,796,961.77	4,662,999,689.81	12,760,663,078.96	3,422,678,377.36	16,183,341,456.32
10	Delta	46,105,308,163.80	446,789,613.76	1,304,795,174.29	6,022,053,586.57	53,878,946,538.42	5,853,936,124.55	59,732,882,662.97
11	Ebonyi	6,736,749,526.55	521,897,616.29	642,993,742.64	1,633,502,617.73	9,535,143,503.21	4,055,895,080.94	13,591,038,584.15
12	Edo	13,638,600,513.87	999,640,812.97	638,875,615.16	8,256,425,290.07	23,533,542,232.07	3,650,808,502.83	27,184,350,734.90
13	Ekiti	4,191,847,333.17	421,496,579.63	85,138,005.00	1,723,482,470.28	6,421,964,388.08	2,294,495,805.76	8,716,460,193.84
14	Enugu	10,949,973,251.00	142,590,958.00	695,051,355.00	1,670,369,572.00	13,457,985,136.00	10,192,738,221.00	23,650,723,357.00
15	Gombe	3,347,600,270.23	27,553,942.84	201,267,560.27	2,998,403,008.56	6,574,824,781.90	1,963,159,145.53	8,537,983,927.43
16	Imo	12,822,992,402.77	336,106,301.08	530,516,580.49	1,105,956,304.33	14,795,571,588.67	2,286,307,396.26	17,081,878,984.93
17	Jigawa	3,439,004,092.47	385,065,060.51	171,719,088.24	2,179,530,625.91	6,175,318,867.13	2,492,401,740.65	8,667,720,607.78
18	Kaduna	16,615,775,618.14	297,280,726.99	532,605,744.19	10,210,210,745.45	27,655,872,834.77	23,112,650,572.57	50,768,523,407.34
19	Kano	15,599,545,101.20	485,133,321.50	687,977,670.29	7,989,105,292.11	24,761,761,385.10	7,058,055,326.64	31,819,816,711.74
20	Katsina	10,402,464,005.53	168,857,737.36	136,401,718.38	301,748,701.62	11,009,472,162.89	390,178,346.78	11,399,650,509.67
21	Kebbi	4,437,749,914.08	613,700,309.69	42,635,545.00	6,973,610,113.56	12,067,695,882.33	1,710,564,917.81	13,778,260,800.14
22	Kogi	11,700,010,674.79	51,430,230.21	623,588,400.31	2,490,887,281.21	14,865,916,586.52	2,491,916,945.47	17,357,833,531.99
23	Kwara	7,666,583,515.67	1,018,717,340.52	406,314,409.00	184,477,826.61	9,276,093,091.80	10,328,210,695.84	19,604,303,787.64
24	Lagos	278,885,174,441.02	17,071,437,457.21	12,139,604,039.49	59,097,521,411.73	367,193,737,349.45	51,794,850,547.66	418,988,587,897.11
25	Nasawara	9,517,156,926.85	47,454,247.93	181,185,922.87	246,927,711.79	9,992,724,809.44	2,484,013,840.71	12,476,738,650.15
26	Niger	5,183,709,130.51	195,758,841.02	240,753,948.20	3,131,011,520.29	8,751,233,440.02	1,773,048,481.15	10,524,281,921.17
27	Ogun	25,430,833,081.16	2,051,443,702.45	746,988,130.79	3,315,890,157.55	31,545,155,071.95	19,204,440,778.12	50,749,595,850.07
28	Ondo	14,519,040,361.52	490,552,901.85	1,072,715,597.42	5,212,009,828.57	21,294,318,689.36	3,554,147,503.52	24,848,466,192.88
29	Osun	10,234,015,981.36	790,315,748.28	296,727,678.52	122,237,548.04	11,443,296,956.20	8,225,074,959.81	19,668,371,916.01
30	Оуо	26,358,958,190.86	781,415,172.65	903,374,880.49	3,246,525,879.87	31,290,274,123.87	6,752,458,912.60	38,042,733,036.47
31	Plateau	15,506,476,655.74	98,349,450.55	470,550,208.15	1,044,339,978.01	17,119,716,292.45	2,002,659,509.14	19,122,375,801.59
32	Rivers	97,152,953,248.66	979,134,418.82	349,898,186.72	12,254,670,820.06	110,736,656,674.26	6,453,072,571.03	117,189,729,245.29
33	Sokoto	6,301,323,488.77	12,716,109.82	61,777,365.00	4,180,765,673.47	10,556,582,637.06	1,240,244,491.13	11,796,827,128.19
34	Taraba	4,893,083,719.04	208,665,139.44	112,843,550.00	35,867,034.21	5,250,459,442.69	2,864,513,700.45	8,114,973,143.14
35	Yobe	5,598,821,964.32	4,019,542.00	91,174,514.00	207,318,121.16	5,901,334,141.48	1,878,297,034.06	7,779,631,175.54
36	Zamfara	7,046,581,313.08	2,198,286,979.50	2,043,471,495.00	3,161,681,898.34	14,450,021,685.92	4,049,230,405.69	18,499,252,091.61
37	FCT	83,691,836,271.40	3,166,412,964.89	0.00	5,201,451,661.13	92,059,700,897.42	0.00	92,059,700,897.42
	Total	851,730,622,859.04	37,056,133,446.55	28,393,998,675.24	170,494,269,096.99	1,087,675,024,077.82	218,399,996,022.10	1,306,075,020,099.92

2020 RANKING BY FULL YEAR IGR SHARE OF TOTAL

State	Total - IGR	Percentage Share (%)
Lagos	418,988,587,897.11	32.08
Rivers	117,189,729,245.29	8.97
FCT	92,059,700,897.42	7.05
Delta	59,732,882,662.97	4.57
Kaduna	50,768,523,407.34	3.89
Ogun	50,749,595,850.07	3.89
Оуо	38,042,733,036.47	2.91
Kano	31,819,816,711.74	2.44
Akwa Ibom	30,696,770,278.06	2.35
Anambra	28,009,906,580.48	2.14
Edo	27,184,350,734.90	2.08
Ondo	24,848,466,192.88	1.90
Enugu	23,650,723,357.00	1.81
Osun	19,668,371,916.01	1.51
Kwara	19,604,303,787.64	1.50
Plateau	19,122,375,801.59	1.46
Zamfara	18,499,252,091.61	1.42
Kogi	17,357,833,531.99	1.33
Imo	17,081,878,984.93	1.31
Cross River	16,183,341,456.32	1.24
Abia	14,376,871,322.30	1.10
Kebbi	13,778,260,800.14	1.05
Ebonyi	13,591,038,584.15	1.04
Bauchi	12,502,599,363.55	0.96
Nasawara	12,476,738,650.15	0.96
Bayelsa	12,180,775,243.00	0.93
Sokoto	11,796,827,128.19	0.90
Borno	11,578,518,120.67	0.89
Katsina	11,399,650,509.67	0.87
Niger	10,524,281,921.17	0.81
Benue	10,463,674,280.73	0.80
Ekiti	8,716,460,193.84	0.67
Jigawa	8,667,720,607.78	0.66
Gombe	8,537,983,927.43	0.65
Adamawa	8,329,870,706.65	0.64
Taraba	8,114,973,143.14	0.62
Yobe	7,779,631,175.54	0.60
Total	1,306,075,020,099.92	100.00

Percentage Share (%) State Kebbi 87.02 Ebonyi 82.30 42.23 Oyo Borno 41.63 34.16 Katsina 25.50 Gombe Taraba 24.21 FCT 23.46 Zamfara 20.00 Plateau 16.03 Nasawara 14.90 Kaduna 12.93 Osun 9.74 6.89 Bauchi Anambra 6.22 6.13 Imo Kogi 5.91 Lagos 5.08 Ekiti 1.98 -2.66 Abia Akwa Ibom -4.94 Delta -7.65 Edo -7.78 -7.87 Yobe Bayelsa -12.04 Adamawa -14.17 **Rivers** -16.53 Ondo -17.55 -17.55 Niger Kano -21.61 Enugu -23.88 **Cross River** -28.38 Ogun -28.44 Jigawa -32.95 -36.03 Kwara Sokoto -37.93 Benue -41.38

-1.93

Total

IGR RANKING BY 2020 FULL YEAR GROWTH RATE

Kebbi	87.02
Ebonyi	82.30
Оуо	42.23
Borno	41.63
Katsina	34.16
Gombe	25.50
Taraba	23.30
FCT	23.46
Zamfara	
	20.00
Plateau	16.03
Nasawara	14.90
Kaduna	12.93
Osun	9.74
Bauchi	6.89
Anambra	6.22
Imo	6.13
Kogi	5.91
Lagos	5.08
Ekiti	1.98
Total	- 1.93
Abia	- 2.66
Akwa Ibom	- 4.94
Delta	- 7.65
Edo	- 7.78
Yobe	- 7.87
Bayelsa	- 12.04
Adamawa	- 14.17
Rivers	- 16.53
Ondo	- 17.55
Niger	- 17.55
Kano	- 21.61
Enugu	- 23.88
Cross River	- 28.38
Ogun	- 28.44
Jigawa	- 32.95
Kwara	- 36.03
Sokoto	- 37.93
Benue	- 41.38
201100	11.00

INTERNALLY GENERATED REVENUE FOR STATES/FCT (JANUARY - MARCH, 2020)

S/N	STATE	PAYE	DIRECT ASSESSMENT	ROAD TAXES	OTHER TAXES	TOTAL TAX	MDAs REVENUE	GRAND TOTAL
1	Abia	2,240,315,057.37	85,519,703.27	96,089,570.00	1,014,578,796.89	3,436,503,127.53	1,836,988,014.81	5,273,491,142.34
2	Adamawa	1,019,327,831.49	16,968,320.47	111,856,997.21	143,923,541.06	1,292,076,690.23	334,177,425.36	1,626,254,115.59
3	Akwa Ibom	10,768,359,908.24	42,350,101.20	89,148,325.00	283,360,808.82	11,183,219,143.26	771,209,243.17	11,954,428,386.43
4	Anambra	1,505,286,766.23	169,023,826.08	210,941,300.00	644,202,415.99	2,529,454,308.30	2,003,929,152.49	4,533,383,460.79
5	Bauchi	4,230,618,187.42	7,061,460.49	19,573,044.53	89,440,739.16	4,346,693,431.60	38,347,533.49	4,385,040,965.09
6	Bayelsa	2,326,792,900.00	3,989,780.00	12,167,195.00	451,319,413.00	2,794,269,288.00	81,052,631.00	2,875,321,919.00
7	Benue	2,083,720,699.83	179,009,062.88	53,366,775.00	13,339,614.00	2,329,436,151.71	1,289,018,286.22	3,618,454,437.93
8	Borno	3,063,603,968.43	174,219,865.49	38,217,752.00	18,968,299.00	3,295,009,884.92	293,555,141.75	3,588,565,026.67
9	Cross River	2,178,893,726.77	69,127,255.67	212,641,935.23	544,567,951.46	3,005,230,869.13	982,720,341.86	3,987,951,210.99
10	Delta	14,926,892,785.48	160,303,301.03	286,880,800.00	1,448,765,502.84	16,822,842,389.35	2,484,456,114.55	19,307,298,503.90
11	Ebonyi	3,047,823,669.86	141,630,650.00	202,996,033.89	168,410,512.05	3,560,860,865.80	1,084,501,805.96	4,645,362,671.76
12	Edo	3,528,658,326.00	400,101,327.59	232,242,597.91	4,367,844,175.03	8,528,846,426.53	982,623,825.32	9,511,470,251.85
13	Ekiti	991,059,456.18	78,206,943.00	30,938,650.00	294,801,466.08	1,395,006,515.26	258,922,711.54	1,653,929,226.80
14	Enugu	2,432,369,009.00	39,700,544.00	143,021,069.00	381,229,655.00	2,996,320,277.00	2,956,787,262.00	5,953,107,539.00
15	Gombe	846,357,095.34	2,794,370.00	23,918,545.00	103,125,371.22	976,195,381.56	129,357,174.33	1,105,552,555.89
16	Imo	1,914,461,869.39	86,035,860.71	100,954,272.48	235,352,579.47	2,336,804,582.05	748,051,644.90	3,084,856,226.95
17	Jigawa	866,303,626.02	131,687,250.69	36,586,981.00	406,796,448.81	1,441,374,306.52	467,108,942.59	1,908,483,249.11
18	Kaduna	2,683,725,023.20	86,844,766.21	157,300,250.00	4,561,566,172.56	7,489,436,211.97	6,947,014,216.74	14,436,450,428.71
19	Kano	4,790,214,222.14	188,580,979.30	226,173,666.00	766,620,500.18	5,971,589,367.62	1,878,026,661.92	7,849,616,029.54
20	Katsina	1,753,820,668.00	61,624,587.00	45,962,496.00	136,036,675.00	1,997,444,426.00	102,923,812.00	2,100,368,238.00
21	Kebbi	979,646,380.26	172,141,295.99	5,650,925.00	970,413,978.31	2,127,852,579.56	112,424,475.37	2,240,277,054.93
22	Kogi	3,743,136,514.43	6,596,956.61	184,289,150.00	249,041,769.54	4,183,064,390.58	1,239,494,884.79	5,422,559,275.37
23	Kwara	2,355,387,829.95	270,377,137.57	107,519,590.00	57,350,962.19	2,790,635,519.71	4,429,330,959.95	7,219,966,479.66
24	Lagos	82,164,817,307.73	4,513,702,888.98	3,211,922,511.85	13,551,922,163.05	103,442,364,871.61	10,559,572,921.15	114,001,937,792.76
25	Nasawara	1,965,132,449.50	19,338,160.00	47,267,104.00	98,665,370.73	2,130,403,084.23	903,951,418.73	3,034,354,502.96
26	Niger	1,440,315,072.28	51,990,053.87	72,219,755.00	269,995,942.01	1,834,520,823.16	64,269,337.96	1,898,790,161.12
27	Ogun	7,058,894,348.22	761,941,016.36	193,780,890.22	914,171,425.41	8,928,787,680.21	5,686,613,066.02	14,615,400,746.23
28	Ondo	4,301,412,658.96	223,009,392.99	246,578,126.80	2,395,180,518.34	7,166,180,697.09	997,602,021.15	8,163,782,718.24
29	Osun	3,656,414,296.24	205,611,310.96	66,397,353.00	37,098,653.79	3,965,521,613.99	3,492,072,662.87	7,457,594,276.86
30	Оуо	4,654,151,597.01	260,809,373.04	207,170,852.23	865,724,985.54	5,987,856,807.82	1,366,580,148.85	7,354,436,956.67
31	Plateau	5,775,138,786.60	39,505,138.94	128,784,150.00	344,553,846.22	6,287,981,921.76	915,347,719.85	7,203,329,641.61
32	Rivers	31,323,914,550.75	475,969,458.87	165,977,636.72	3,043,757,059.78	35,009,618,706.12	1,636,678,018.77	36,646,296,724.89
33	Sokoto	1,287,297,389.06	4,052,500.00	24,345,715.00	95,115,297.26	1,410,810,901.32	169,873,836.55	1,580,684,737.87
34	Taraba	1,671,384,524.39	47,891,202.26	37,504,275.00	7,398,409.84	1,764,178,411.49	585,311,431.82	2,349,489,843.31
35	Yobe	1,524,189,467.94	1,148,712.00	22,544,410.00	69,201,277.85	1,617,083,867.79	344,666,498.13	1,961,750,365.92
36	Zamfara	1,897,134,156.41	339,529,755.18	480,820,600.00	445,071,458.00	3,162,555,969.59	409,194,843.60	3,571,750,813.19
37	FCT	22,324,455,433.81	842,474,563.79	0.00	1,089,428,095.63	24,256,358,093.23	0.00	24,256,358,093.23
	Total	245,321,427,559.93	10,360,868,872.49	7,533,751,300.07	40,578,341,851.11	303,794,389,583.60	58,583,756,187.56	362,378,145,771.16

INTERNALLY GENERATED REVENUE FOR STATES/FCT (APRIL - JUNE, 2020)

S/N	STATE	PAYE	DIRECT ASSESSMENT	ROAD TAXES	OTHER TAXES	TOTAL TAX	MDAs REVENUE	GRAND TOTAL
1	Abia	1,437,340,691.12	20,169,757.09	22,200,000.00	323,755,837.46	1,803,466,285.67	151,787,510.73	1,955,253,796.40
2	Adamawa	1,514,005,135.80	9,219,220.00	23,925,999.00	215,205,182.84	1,762,355,537.64	698,196,912.55	2,460,552,450.19
3	Akwa Ibom	2,966,824,783.58	13,205,513.05	47,877,625.00	944,148,973.19	3,972,056,894.82	284,509,027.02	4,256,565,921.84
4	Anambra	3,194,092,342.56	132,594,695.40	139,166,075.00	662,816,246.23	4,128,669,359.19	884,659,362.71	5,013,328,721.90
5	Bauchi	1,255,073,415.24	29,844,003.09	15,354,925.00	56,311,708.24	1,356,584,051.57	10,662,741.06	1,367,246,792.63
6	Bayelsa	2,256,872,458.00	12,952,918.00	10,558,760.00	213,591,383.00	2,493,975,519.00	16,971,733.00	2,510,947,252.00
7	Benue	1,286,587,610.50	103,217,117.26	35,962,515.00	5,250,972.48	1,431,018,215.24	296,172,279.34	1,727,190,494.58
8	Borno	1,157,142,361.00	200,604,272.00	16,598,075.00	118,968,299.00	1,493,313,007.00	297,262,429.00	1,790,575,436.00
9	Cross River	1,383,926,620.21	40,887,106.82	161,718,978.26	1,498,747,445.34	3,085,280,150.63	977,455,215.96	4,062,735,366.59
10	Delta	8,800,837,260.09	57,617,485.09	242,104,627.01	1,410,580,885.24	10,511,140,257.43	1,023,846,678.34	11,534,986,935.77
11	Ebonyi	755,287,760.09	3,963,660.00	23,237,140.00	188,339,029.65	970,827,589.74	715,018,576.38	1,685,846,166.12
12	Edo	2,838,106,651.18	122,065,819.57	88,338,471.64	831,413,625.30	3,879,924,567.69	622,582,327.52	4,502,506,895.21
13	Ekiti	865,132,330.93	80,075,514.62	2,833,900.00	505,843,613.52	1,453,885,359.07	97,438,215.39	1,551,323,574.46
14	Enugu	2,995,905,356.00	28,073,286.00	142,070,134.00	557,941,590.00	3,723,990,366.00	2,585,307,229.00	6,309,297,595.00
15	Gombe	665,465,736.57	208,072.00	27,158,794.00	1,424,978,429.23	2,117,811,031.80	564,586,844.13	2,682,397,875.93
16	Imo	3,759,526,441.04	47,967,612.04	70,224,663.25	235,393,246.43	4,113,111,962.76	534,220,540.74	4,647,332,503.50
17	Jigawa	610,682,986.10	1,832,974.41	11,392,000.00	39,745,518.85	663,653,479.36	433,491,698.28	1,097,145,177.64
18	Kaduna	3,276,790,573.20	52,490,652.71	32,101,853.70	360,320,836.70	3,721,703,916.31	6,068,119,377.42	9,789,823,293.73
19	Kano	2,651,188,407.69	43,520,025.92	97,500,620.91	5,720,710,710.39	8,512,919,764.91	1,146,894,410.48	9,659,814,175.39
20	Katsina	3,277,559,036.00	30,586,811.00	15,597,867.63	46,505,148.96	3,370,248,863.59	66,206,226.41	3,436,455,090.00
21	Kebbi	1,002,221,356.85	109,420,170.17	9,188,075.00	2,521,100.00	1,123,350,702.02	1,054,299,571.55	2,177,650,273.57
22	Kogi	1,481,956,704.13	2,978,883.05	96,483,750.00	195,855,974.66	1,777,275,311.84	235,127,072.01	2,012,402,383.85
23	Kwara	1,206,304,395.99	283,287,766.70	58,288,950.00	21,895,476.28	1,569,776,588.97	571,010,456.98	2,140,787,045.95
24	Lagos	62,763,412,810.48	2,781,339,235.35	1,973,307,348.00	15,062,744,663.84	82,580,804,057.67	7,931,387,090.35	90,512,191,148.02
25	Nasawara	2,671,640,368.85	2,918,800.00	21,394,436.00	48,498,539.47	2,744,452,144.32	121,672,734.36	2,866,124,878.68
26	Niger	1,053,293,524.73	28,140,998.09	41,325,913.20	959,286,988.25	2,082,047,424.27	37,053,080.46	2,119,100,504.73
27	Ogun	5,199,389,671.35	198,066,110.04	111,890,817.65	674,446,709.38	6,183,793,308.42	2,885,253,470.09	9,069,046,778.51
28	Ondo	3,558,054,061.99	91,565,301.33	265,441,736.97	754,079,789.45	4,669,140,889.74	749,923,107.85	5,419,063,997.59
29	Osun	971,640,423.39	163,445,399.94	32,761,040.00	16,235,601.51	1,184,082,464.84	1,106,067,611.76	2,290,150,076.60
30	Оуо	8,271,124,408.53	115,253,220.50	181,103,591.38	744,240,448.47	9,311,721,668.88	1,107,432,913.44	10,419,154,582.32
31	Plateau	1,695,300,132.06	20,739,627.09	54,263,758.15	207,101,422.67	1,977,404,939.97	219,330,666.14	2,196,735,606.11
32	Rivers	22,610,524,547.96	149,102,353.60	73,878,300.00	3,489,637,564.40	26,323,142,765.96	1,617,543,601.26	27,940,686,367.22
33	Sokoto	1,685,120,151.26	3,450,500.00	8,756,153.00	1,116,458,995.28	2,813,785,799.54	145,305,099.40	2,959,090,898.94
34	Taraba	608,736,933.30	21,571,099.99	15,952,600.00	9,799,259.15	656,059,892.44	1,055,430,544.22	1,711,490,436.66
35	Yobe	1,524,189,467.94	1,148,712.00	22,544,410.00	69,201,277.85	1,617,083,867.79	344,666,498.13	1,961,750,365.92
36	Zamfara	1,455,083,967.17	446,612,244.46	482,277,000.00	816,555,169.41	3,200,528,381.04	316,711,332.57	3,517,239,713.61
37	FCT	16,279,542,802.83	575,530,267.70	0.00	1,670,438,803.70	18,525,511,874.23	0.00	18,525,511,874.23
		180,985,883,685.71	6,025,667,206.08	4,674,780,903.75	41,219,566,465.82	232,905,898,261.36	36,973,604,186.03	269,879,502,447.39

INTERNALLY GENERATED REVENUE FOR STATES/FCT (JULY - SEPTEMBER, 2020)

S/N	STATE	PAYE	DIRECT ASSESSMENT	ROAD TAXES	OTHER TAXES	TOTAL TAX	MDAs REVENUE	GRAND TOTAL
1	Abia	2,654,324,499.52	68,815,476.76	51,400,000.00	807,476,609.15	3,582,016,585.43	516,950,415.91	4,098,967,001.34
2	Adamawa	1,318,326,023.71	15,382,997.29	30,190,175.00	235,762,987.56	1,599,662,183.56	369,119,411.46	1,968,781,595.02
3	Akwa Ibom	5,237,718,130.06	53,833,068.96	98,178,325.00	602,686,366.22	5,992,415,890.24	1,403,275,075.44	7,395,690,965.68
4	Anambra	3,927,734,190.24	226,247,731.94	250,651,450.00	1,010,404,517.09	5,415,037,889.27	2,008,693,439.44	7,423,731,328.71
5	Bauchi	4,291,464,064.76	198,024,669.77	28,773,924.00	71,087,921.25	4,589,350,579.78	29,987,008.38	4,619,337,588.16
6	Bayelsa	2,721,078,391.00	1,692,446.00	15,315,692.00	160,986,138.00	2,899,072,667.00	40,597,974.00	2,939,670,641.00
7	Benue	2,365,061,412.62	83,368,354.93	54,116,593.00	7,426,971.00	2,509,973,331.55	276,989,392.65	2,786,962,724.20
8	Borno	3,465,993,264.00	288,536,807.00	39,909,993.00	45,955,200.00	3,840,395,264.00	175,105,078.00	4,015,500,342.00
9	Cross River	2,124,474,666.30	15,265,098.53	205,093,699.88	2,068,034,906.53	4,412,868,371.24	396,200,127.37	4,809,068,498.61
10	Delta	11,131,251,325.32	98,834,426.17	419,705,647.41	1,769,263,719.70	13,419,055,118.60	832,575,416.15	14,251,630,534.75
11	Ebonyi	1,356,032,696.04	19,495,029.44	50,093,168.04	416,565,089.85	1,842,185,983.37	864,011,080.66	2,706,197,064.03
12	Edo	4,042,778,935.26	233,742,889.93	143,825,828.82	2,443,229,902.66	6,863,577,556.67	1,013,479,066.50	7,877,056,623.17
13	Ekiti	1,106,892,017.34	162,137,960.05	21,009,330.00	588,175,370.10	1,878,214,677.49	233,078,161.71	2,111,292,839.20
14	Enugu	3,380,225,862.00	55,777,013.00	202,305,903.00	476,355,278.00	4,114,664,056.00	2,143,700,628.00	6,258,364,684.00
15	Gombe	849,663,530.73	2,519,829.84	58,476,497.99	1,352,287,628.22	2,262,947,486.78	870,217,528.64	3,133,165,015.42
16	Imo	4,109,446,220.51	46,479,744.60	106,494,219.14	333,587,353.59	4,596,007,537.84	505,231,483.27	5,101,239,021.11
17	Jigawa	1,064,778,711.61	138,596,171.03	87,924,232.00	590,484,952.34	1,881,784,066.98	785,299,424.74	2,667,083,491.72
18	Kaduna	3,352,376,073.02	59,588,368.16	163,068,626.12	4,407,945,786.61	7,982,978,853.91	1,899,057,112.81	9,882,035,966.72
19	Kano	4,111,236,415.69	97,256,644.57	180,910,340.10	496,326,891.39	4,885,730,291.75	1,042,162,362.92	5,927,892,654.67
20	Katsina	3,578,975,797.00	34,869,503.00	27,270,674.00	85,077,631.00	3,726,193,605.00	95,143,449.64	3,821,337,054.64
21	Kebbi	1,067,207,652.55	153,250,680.12	14,572,413.00	1,010,081,882.22	2,245,112,627.89	110,591,467.89	2,355,704,095.78
22	Kogi	2,283,152,673.28	19,959,418.19	172,930,760.00	1,742,641,415.75	4,218,684,267.22	466,122,033.74	4,684,806,300.96
23	Kwara	2,505,453,773.45	229,690,203.16	121,748,959.00	49,754,107.22	2,906,647,042.83	1,109,803,245.79	4,016,450,288.62
24	Lagos	64,556,947,765.62	5,827,058,162.10	4,203,849,932.83	16,431,042,084.70	91,018,897,945.25	16,825,879,129.66	107,844,777,074.91
25	Nasawara	3,350,548,324.43	10,974,125.64	58,577,948.87	55,775,988.27	3,475,876,387.21	492,166,620.10	3,968,043,007.31
26	Niger	1,166,984,351.48	37,630,418.01	65,297,532.00	1,706,791,251.92	2,976,703,553.41	1,562,872,856.00	4,539,576,409.41
27	Ogun	6,479,378,553.20	586,366,167.75	201,177,173.21	1,015,649,325.78	8,282,571,219.94	5,767,536,438.00	14,050,107,657.94
28	Ondo	3,659,621,898.54	94,939,821.44	294,512,500.00	803,844,066.38	4,852,918,286.36	936,035,490.78	5,788,953,777.14
29	Osun	4,074,410,035.70	217,009,482.62	92,151,361.12	24,016,520.71	4,407,587,400.15	1,540,236,476.99	5,947,823,877.14
30	Оуо	8,892,088,598.95	262,009,713.05	287,395,454.35	872,086,807.80	10,313,580,574.15	2,240,270,844.11	12,553,851,418.26
31	Plateau	6,187,294,757.88	16,462,366.81	136,029,125.00	297,121,886.67	6,636,908,136.36	409,987,220.91	7,046,895,357.27
32	Rivers	21,415,686,100.17	259,446,568.90	110,039,750.00	4,031,874,362.01	25,817,046,781.08	1,605,658,299.12	27,422,705,080.20
33	Sokoto	1,469,727,057.80	1,956,230.50	15,436,815.00	1,806,780,489.02	3,293,900,592.32	209,241,588.06	3,503,142,180.38
34	Taraba	1,957,957,463.51	118,483,744.22	26,947,950.00	9,834,201.38	2,113,223,359.11	265,003,292.13	2,378,226,651.24
35	Yobe	1,733,401,402.52	620,168.00	15,766,700.00	41,066,077.54	1,790,854,348.06	875,533,003.11	2,666,387,351.17
36	Zamfara	2,183,297,789.00	749,210,747.84	502,040,000.00	918,804,173.98	4,353,352,710.82	829,491,072.06	5,182,843,782.88
37	FCT	18,917,061,919.82	680,700,968.11	-	1,225,477,166.20	20,823,240,054.13	-	20,823,240,054.13
		218,090,052,344.63	11,166,233,217.43	8,553,188,692.88	50,011,763,027.81	287,821,237,282.75	50,747,302,716.14	338,568,539,998.89

2020 FOURTH QUARTER IGR COLLECTION

S/N	STATE	PAYE	DIRECT ASSESSMENT	ROAD TAXES	OTHER TAXES	TOTAL TAX	MDAs REVENUE	GRAND TOTAL
1	Abia	1,668,070,851.01	57,944,747.29	129,099,787.82	530,101,382.10	2,385,216,768.22	663,942,614.00	3,049,159,382.22
2	Adamawa	1,759,171,447.35	18,511,740.70	36,831,375.00	221,275,440.95	2,035,790,004.00	238,492,541.85	2,274,282,545.85
3	Akwa Ibom	4,383,361,711.00	14,872,728.15	70,832,073.00	1,138,127,934.41	5,607,194,446.56	1,482,890,557.55	7,090,085,004.11
4	Anambra	1,971,997,584.43	138,167,496.17	270,435,150.00	1,395,506,644.52	3,776,106,875.12	7,263,356,193.96	11,039,463,069.08
5	Bauchi	1,902,759,238.50	49,039,680.88	33,148,200.00	86,514,861.50	2,071,461,980.88	59,512,036.79	2,130,974,017.67
6	Bayelsa	3,645,532,976.00	38,098,329.00	23,521,785.00	113,168,647.00	3,820,321,737.00	34,513,694.00	3,854,835,431.00
7	Benue	1,766,817,748.87	74,225,250.40	53,324,958.00	7,622,875.84	1,901,990,833.11	429,075,790.91	2,331,066,624.02
8	Borno	1,202,144,989.00	379,265,713.00	63,521,175.00	0.00	1,644,931,877.00	538,945,439.00	2,183,877,316.00
9	Cross River	1,481,638,049.32	12,653,903.76	211,342,348.40	551,649,386.48	2,257,283,687.96	1,066,302,692.17	3,323,586,380.13
10	Delta	11,246,326,792.91	130,034,401.47	356,104,099.87	1,393,443,478.79	13,125,908,773.04	1,513,057,915.51	14,638,966,688.55
11	Ebonyi	1,577,605,400.56	356,808,276.85	366,667,400.71	860,187,986.18	3,161,269,064.30	1,392,363,617.94	4,553,632,682.24
12	Edo	3,229,056,601.43	243,730,775.88	174,468,716.79	613,937,587.08	4,261,193,681.18	1,032,123,283.49	5,293,316,964.67
13	Ekiti	1,228,763,528.72	101,076,161.96	30,356,125.00	334,662,020.58	1,694,857,836.26	1,705,056,717.12	3,399,914,553.38
14	Enugu	2,141,473,024.00	19,040,115.00	207,654,249.00	254,843,049.00	2,623,010,437.00	2,506,943,102.00	5,129,953,539.00
15	Gombe	986,113,907.59	22,031,671.00	91,713,723.28	118,011,579.89	1,217,870,881.76	398,997,598.43	1,616,868,480.19
16	Imo	3,039,557,871.83	155,623,083.73	252,843,425.62	301,623,124.84	3,749,647,506.02	498,803,727.35	4,248,451,233.37
17	Jigawa	897,238,768.74	112,948,664.38	35,815,875.24	1,142,503,705.91	2,188,507,014.27	806,501,675.04	2,995,008,689.31
18	Kaduna	7,302,883,948.72	98,356,939.91	180,135,014.37	880,377,949.58	8,461,753,852.58	8,198,459,865.60	16,660,213,718.18
19	Kano	4,046,906,055.68	155,775,671.71	183,393,043.28	1,005,447,190.15	5,391,521,960.82	2,990,971,891.32	8,382,493,852.14
20	Katsina	1,792,108,504.53	41,776,836.36	47,570,680.75	34,129,246.66	1,915,585,268.30	125,904,858.73	2,041,490,127.03
21	Kebbi	1,388,674,524.42	178,888,163.41	13,224,132.00	4,990,593,153.03	6,571,379,972.86	433,249,403.00	7,004,629,375.86
22	Kogi	4,191,764,782.95	21,894,972.36	169,884,740.31	303,348,121.26	4,686,892,616.88	551,172,954.93	5,238,065,571.81
23	Kwara	1,599,437,516.28	235,362,233.09	118,756,910.00	55,477,280.93	2,009,033,940.30	4,218,066,033.12	6,227,099,973.42
24	Lagos	69,399,996,557.19	3,949,337,170.78	2,750,524,246.81	14,051,812,500.14	90,151,670,474.92	16,478,011,406.50	106,629,681,881.42
25	Nasawara	1,529,835,784.07	14,223,162.29	53,946,434.00	43,987,813.32	1,641,993,193.68	966,223,067.52	2,608,216,261.20
26	Niger	1,523,116,182.02	77,997,371.05	61,910,748.00	194,937,338.11	1,857,961,639.18	108,853,206.73	1,966,814,845.91
27	Ogun	6,693,170,508.39	505,070,408.30	240,139,249.71	711,622,696.98	8,150,002,863.38	4,865,037,804.01	13,015,040,667.39
28	Ondo	2,999,951,742.03	81,038,386.09	266,183,233.65	1,258,905,454.40	4,606,078,816.17	870,586,883.74	5,476,665,699.91
29	Osun	1,531,551,226.03	204,249,554.76	105,417,924.40	44,886,772.03	1,886,105,477.22	2,086,698,208.19	3,972,803,685.41
30	Оуо	4,541,593,586.37	143,342,866.06	227,704,982.53	764,473,638.06	5,677,115,073.02	2,038,175,006.20	7,715,290,079.22
31	Plateau	1,848,742,979.20	21,642,317.71	151,473,175.00	195,562,822.45	2,217,421,294.36	457,993,902.24	2,675,415,196.60
32	Rivers	21,802,828,049.78	94,616,037.45	2,500.00	1,689,401,833.87	23,586,848,421.10	1,593,192,651.88	25,180,041,072.98
33	Sokoto	1,859,178,890.65	3,256,879.32	13,238,682.00	1,162,410,891.91	3,038,085,343.88	715,823,967.12	3,753,909,311.00
34	Taraba	655,004,797.84	20,719,092.97	32,438,725.00	8,835,163.84	716,997,779.65	958,768,432.28	1,675,766,211.93
35	Yobe	817,041,625.92	1,101,950.00	30,318,994.00	27,849,487.92	876,312,057.84	313,431,034.69	1,189,743,092.53
36	Zamfara	1,511,065,400.50	662,934,232.02	578,333,895.00	981,251,096.95	3,733,584,624.47	2,493,833,157.46	6,227,417,781.93
37	FCT	26,170,776,114.94	1,067,707,165.29	0.00	1,216,107,595.60	28,454,590,875.83	0.00	28,454,590,875.83
	Total	207,333,259,268.77	9,503,364,150.55	7,632,277,778.54	38,684,597,752.26	263,153,498,950.12	72,095,332,932.37	335,248,831,882.49

INTERNALLY GENERATED REVENUE OF STATES (q1 - q4) 2019

State	Quarter 1	Quarter 2	Quarter 3	Quarter 4	Total Tax 2019
Abia	4,059,982,019.86	3,852,614,312.19	2,695,809,294.50	4,160,902,032.01	14,769,307,658.56
Adamawa	1,612,649,398.43	3,402,158,452.24	1,801,910,925.02	2,887,941,409.73	9,704,660,185.42
Akwa Ibom	6,574,351,082.08	13,890,256,151.33	6,150,553,510.00	5,675,854,028.11	32,291,014,771.52
Anambra	4,528,819,102.03	4,158,279,214.18	8,171,092,757.15	9.511.004.791.53	26.369.195.864.89
Bauchi	2,646,492,463.86	5,622,215,674.33	1,748,257,254.48	1,679,990,492.08	11,696,955,884.75
Bayelsa	2,998,592,900.29	2,876,925,918.38	S	7,972,359,709.92	13,847,878,528.59
Benue	2,827,145,731.90	9,304,626,234.34	2,799,585,180.17	2,919,123,243.16	17,850,480,389.57
Borno	1,901,227,718.09	2,016,620,356.48	2,123,242,839.00	2,134,157,412.85	8,175,248,326.42
Cross River	3,227,417,722.92	13,504,007,770.85	2,884,355,555.33	2,981,282,833.45	22,597,063,882.55
Delta	17,487,284,334.79	18,903,405,587.09	13,119,344,029.20	15,168,763,040.49	64,678,796,991.57
Ebonyi	1,634,095,811.46	2,281,715,517.33	1,724,540,388.72	1,814,942,959.08	7,455,294,676.59
Edo	7,231,168,738.92	8,210,580,135.58	6,823,190,688.52	7,213,466,461.29	29,478,406,024.31
Ekiti	1,602,486,579.41	1,730,141,204.15	3,250,913,566.97	1,963,334,297.71	8,546,875,648.24
Enugu	5,914,842,131.00	4,784,207,653.00	4,184,671,523.00	16,185,745,606.00	31,069,466,913.00
Gombe	1,047,489,602.33	1,039,941,528.09	2,152,817,576.04	2,562,816,107.64	6,803,064,814.10
Imo	3,363,389,990.73	7,186,998,160.57	2,556,557,822.38	2,988,353,646.91	16,095,299,620.59
Jigawa	3,050,962,933.41	2,318,790,162.42	3,688,887,463.32	3,868,017,587.14	12,926,658,146.29
Kaduna	8,363,902,329.17	16,930,950,458.29	6,284,148,242.41	13,377,575,553.51	44,956,576,583.38
Kano	7,465,493,878.69	11,099,052,225.67	7,240,785,320.08	14,788,369,908.04	40,593,701,332.48
Katsina	1,769,760,638.00	3,037,310,443.00	1,802,476,407.00	1,887,194,631.00	8,496,742,119.00
Kebbi	1,461,294,729.82	3,294,206,612.27	1,204,820,823.22	1,407,012,671.82	7,367,334,837.13
Kogi	3,176,106,520.69	3,507,701,544.01	5,899,029,785.47	3,806,188,538.69	16,389,026,388.86
Kwara	6,276,779,069.16	9,813,594,473.77	7,910,423,599.11	6,645,934,266.88	30,646,731,408.92
Lagos	97,475,046,701.01	107,688,340,066.04	91,933,017,729.18	101,635,841,997.15	398,732,246,493.38
Nasarawa	1,714,704,933.63	3,127,608,188.55	3,006,864,232.06	3,009,645,068.74	10,858,822,422.98
Niger	1,768,201,722.47	7,358,548,571.42	2,140,043,248.37	1,498,241,430.04	12,765,034,972.30
Ogun	14,296,414,373.45	15,287,065,065.39	23,286,494,298.58	18,052,616,758.47	70,922,590,495.89
Ondo	5,198,098,998.27	13,803,464,648.47	5,534,717,016.79	5,599,601,254.73	30,135,881,918.26
Osun	4,755,285,019.49	5,667,935,795.36	3,730,731,770.44	3,768,441,938.14	17,922,394,523.43
Оуо	6,623,203,309.61	7,437,482,668.54	5,943,668,543.02	6,742,105,714.76	26,746,460,235.93
Plateau	3,300,884,990.02	6,113,067,281.49	3,370,302,180.39	3,695,857,141.93	16,480,111,593.83
Rivers	39,261,075,833.45	36,713,460,862.54	31,051,532,678.27	33,372,674,928.44	140,398,744,302.70
Sokoto	1,721,848,237.57	10,355,177,509.11	2,278,854,786.80	4,649,213,007.63	19,005,093,541.11
Taraba	1,400,198,737.81	1,872,018,802.05	1,449,988,510.85	1,810,900,396.56	6,533,106,447.27
Yobe	1,220,712,367.51	985,594,923.76	1,136,975,201.59	5,101,351,606.23	8,444,634,099.09
Zamfara	2,366,586,564.59	4,843,475,689.64	3,382,897,683.87	4,823,083,461.66	15,416,043,399.76
FCT	21,273,457,743.02	17,297,437,207.25	17,151,971,893.88	18,841,313,991.16	74,564,180,835.31
Total	302,597,454,958.94	391,316,977,069.17	291,615,474,325.18	346,201,219,924.68	1,331,731,126,277.97

ACKNOWLEDGEMENTS/CONTACTS

Acknowledgements

We acknowledge the contributions of our strategic partners; The Joint Tax Board (JTB) and the States Boards of Internal Revenue; as well as our technical partners, Proshare in the design, concept and production of this publication.





State Boards of Internal Revenue



