

Liquefied Petroleum Gas (Cooking Gas) Price Watch

(JANUARY 2022)

Report Date: February 2022

Data Source: National Bureau of Statistics (NBS)

CONTENT

Executive Summary ————————————————————————————————————	-3
Average Cooking Gas Prices across States – 5KG Refilling ————————————————————————————————————	-4
Average Cooking Gas Prices across Zones – 5KG Refilling ————————————————————————————————————	-5
12 Month Average Prices – 5KG Refilling ————————————————————————————————————	-6
Average Cooking Gas Prices across States – 12.5KG Refilling ————————————————————————————————————	-7
Average Cooking Gas Prices across Zones – 12.5KG Refilling ————————————————————————————————————	8
12 Month Average Prices – 12.5KG Refilling ————————————————————————————————————	9
Methodology —————————————————————1	.0
Appendix —————————————————————1	.1
Contact1	12

EXECUTIVE SUMMARY

The average price for refilling a 5kg Cylinder of Liquefied Petroleum Gas (Cooking Gas) stood at ₩3657.57 in January 2022 showing an increase of 1.75percent on a month on month from ₩3594.81 recorded in December 2021. On a year on year, the average retail price of Cooking Gas increased by 87.66 percent from ₩1949.02 in January 2021.

The states with the highest average price for the refilling of 5kg Cylinder for Liquefied Petroleum Gas (Cooking Gas) were recorded in Niger with ₦4125.00, Benue with ₦4110.00 and Cross River with ₦3994.88, while the states with the lowest average price were recorded in Adamawa, Yobe and Bauchi with ₦2410.39, ₦2555.85 and ₦2599.37 respectively.

Prices analysis by zones shows that average retail price of Cooking Gas was highest in the South-East with ₩3896.03 followed by North-Central with ₩3856.87 and South-South with ₩3805.43, while the zone with the lowest average retail price was the North-East at ₩3166.33.


The average price for the refilling of 12.5kg Cylinder for Liquefied Petroleum Gas (Cooking Gas) increased to \pm 7413.25 in January 2022 from \pm 7332.04 in December 2021 by 1.11percent on a month on month. Similarly, on a year on year, the average retail price for refilling 12.5kg cooking gas increased by 77.45 percent from \pm 4177.55 in January 2021.

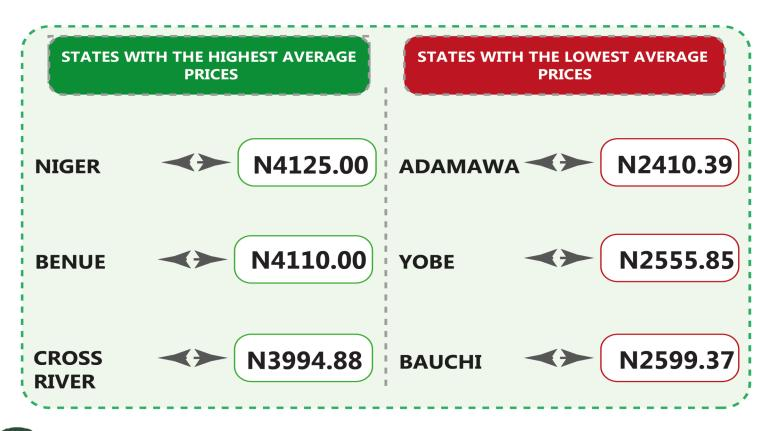
The states with the highest average price for the refilling of a 12.5kg Cylinder of Liquefied Petroleum Gas (Cooking Gas) were Osun with \\ 8525.00, Abuja with \\ 84400.00 and Oyo, \\ 8225.00. While the states with the lowest average price for the refilling of a 12.5kg Cylinder for Liquefied Petroleum Gas (Cooking Gas) were Borno, Yobe and Bayelsa with \\ 85881.39, \\ 6625.00 and \\ 6711.96 respectively.

The average retail price of a 12.5kg Cylinder of Liquefied Petroleum Gas (Cooking Gas) by zones shows that average retail price was highest in the South-West at ₩7835.07 followed by the North-Central and North-West with ₩7679.19 and ₩7463.94 respectively. The South-South Zone recorded the lowest price with ₩7017.54.



Average Cooking Gas Prices Across States – 5KG Refilling

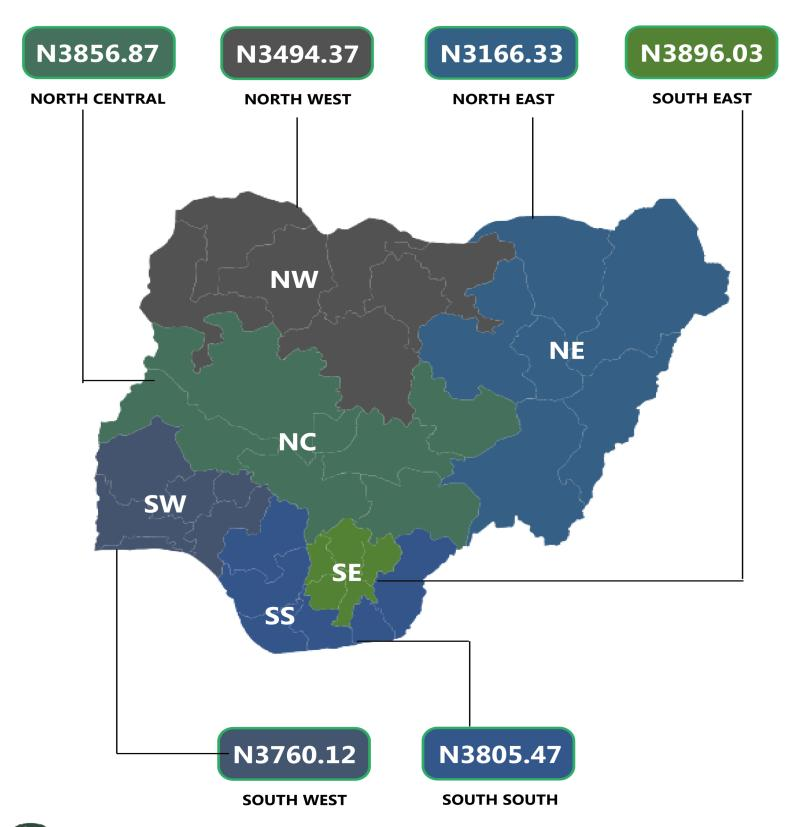






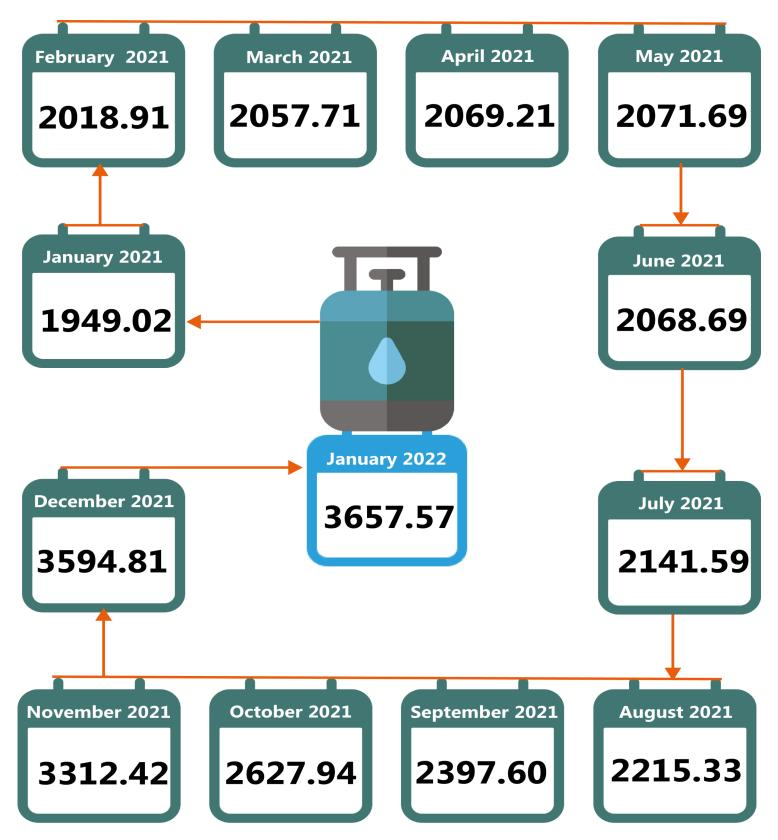






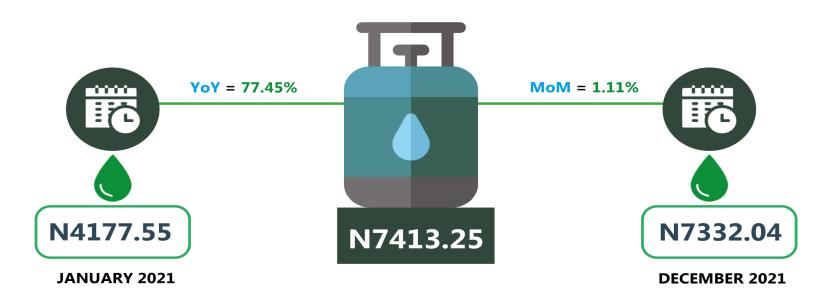
12 Month Average Prices – 5KG Refilling

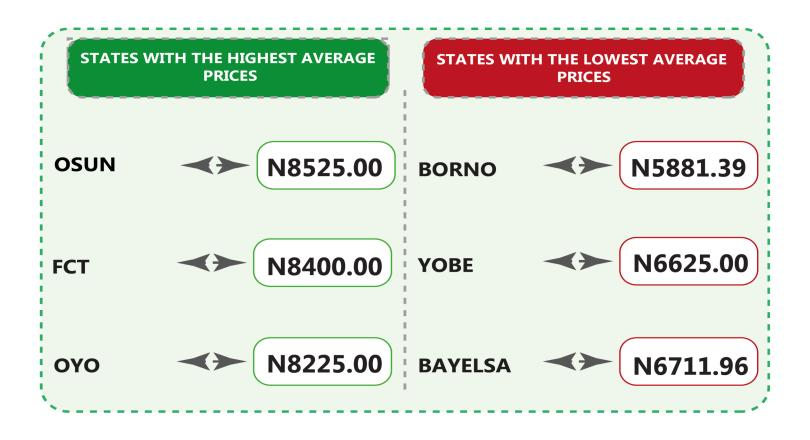






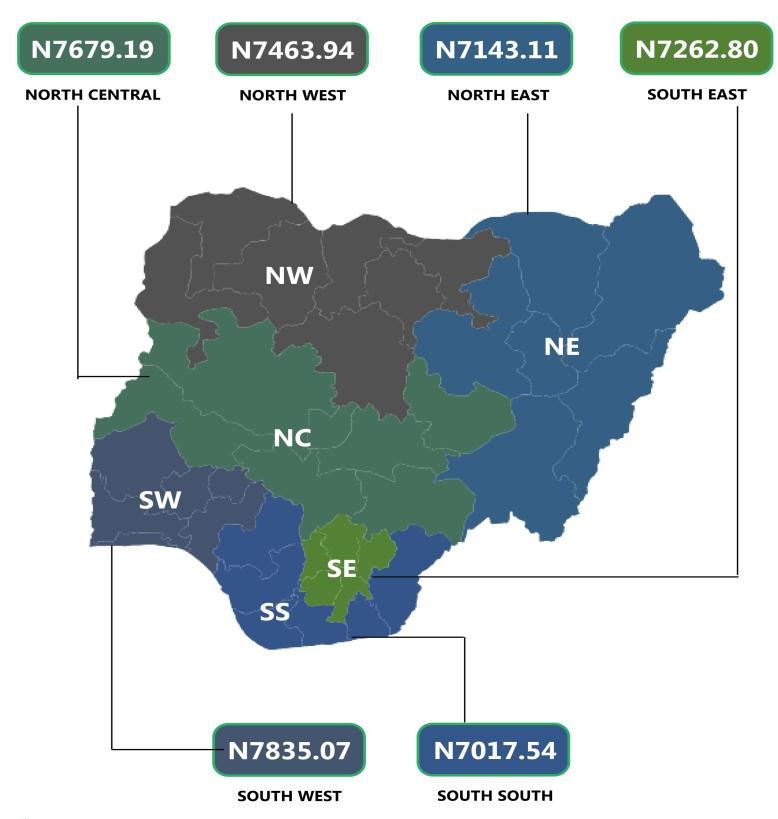
Average Cooking Gas Prices Across States - 12.5KG Refilling





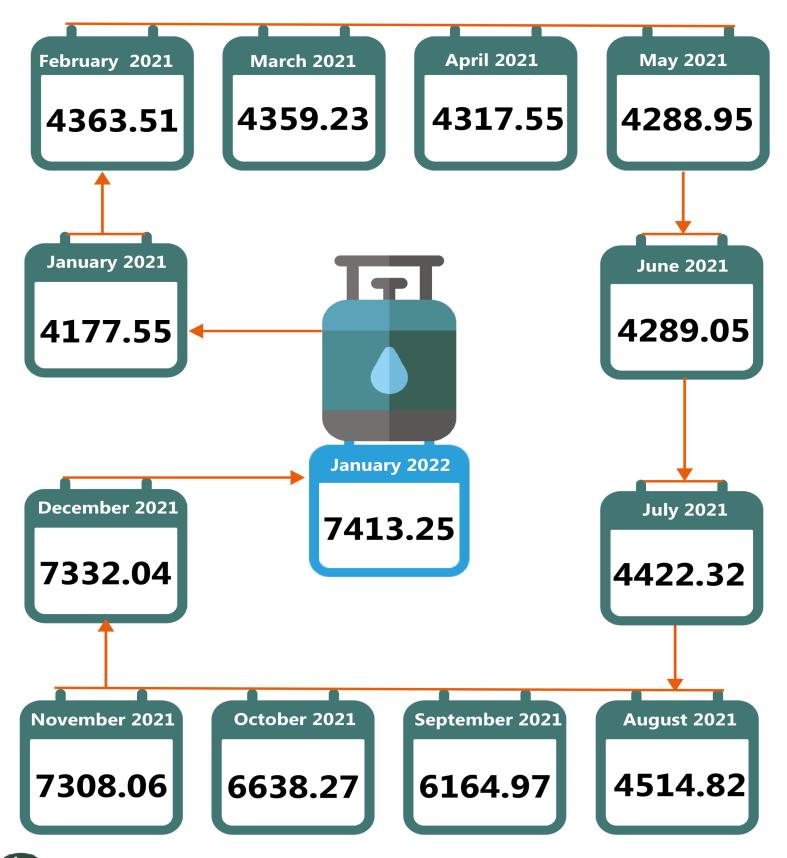












METHODOLOGY

Field work is done solely by over 700 NBS Staff in all States of the federation supported by supervisors who are monitored by internal and external observers.

Fuel Prices are collected across all the 774 local governments across all States and the FCT from over 10,000 respondents and locations and reflect actual prices households state they actually bought those fuels together with the prices reportedly sold by the fuel suppliers.

The average of all these prices is then reported for each state and the average for the country is the average for the state.

APPENDIX

GAS FILLING (GAS) PRICE WATCH(5KG) -

5KG AVERAGE PRICE OF GAS

	Average of Jan-21 A	verage of Dec-21 A	verage of Jan-22 Mo	oM Y	οΥ
NORTH CENTRAL	1,876.46	3,713.02	3,856.87	3.87	105.54
Abuja	1,780.00	3,650.00	3,768.75	3.25	111.73
Benue	1,995.00	4,083.33	4,110.00	0.65	106.02
Kogi	1,758.57	3,837.50	3,856.69	0.50	119.31
Kwara	1,786.67	3,620.00	3,638.10	0.50	103.63
Nasarawa	1,940.00	3,706.00	3,724.53	0.50	91.99
Niger	2,125.00	3,875.00	4,125.00	6.45	94.12
Plateau	1,750.00	3,219.29	3,775.00	17.26	115.71
NORTH EAST	2,316.85	3,160.77	3,166.33	0.18	36.67
Adamawa	2,450.00	2,398.40	2,410.39	0.50	-1.62
Bauchi	2,480.00	2,586.43	2,599.37	0.50	4.81
Borno	2,394.34	3,966.67	3,925.00	-1.05	63.93
Gombe	1,987.67	3,870.00	3,889.35	0.50	95.67
Taraba	2,254.11	3,600.00	3,618.00	0.50	60.51
Yobe	2,334.96	2,543.14	2,555.85	0.50	9.46
NORTH WEST	1,851.40	3,461.94	3,494.37	0.94	88.74
Jigawa	1,833.33	3,135.23	3,150.91	0.50	71.87
Kaduna	1,776.25	3,816.99	3,836.07	0.50	115.96
Kano	1,780.00	3,217.49	3,233.58	0.50	81.66
Katsina	1,793.75	3,430.00	3,553.00	3.59	98.08
Kebbi	1,893.33	3,213.26	3,229.32	0.50	70.56
Sokoto	1,840.00	3,610.59	3,628.65	0.50	97.21
Zamfara	2,043.13	3,810.00	3,829.05	0.50	87.41
SOUTH EAST	1,844.03	3,781.06	3,896.03	3.04	111.28
Abia	1,952.31	3,770.39	3,845.83	2.00	96.99
Anambra	2,190.00	3,754.55	3,961.11	5.50	80.87
Ebonyi	1,707.12	3,812.50	3,850.00	0.98	125.53
Enugu	1,620.00	3,792.86	3,885.71	2.45	139.86
Imo	1,750.73	3,775.00	3,937.50	4.30	124.91
SOUTH SOUTH	2,011.88	3,744.17	3,805.47	1.64	89.15
Akwa Ibom	2,050.71	3,919.44	3,684.55	-5.99	79.67
Bayelsa	1,896.00	3,214.29	3,804.17	18.35	100.64
Cross River	2,291.67	3,975.00	3,994.88	0.50	74.32
Delta	1,916.92	3,682.14	3,636.67	-1.24	89.71
Edo	1,829.29	3,738.46	3,757.15	0.50	105.39
Rivers	2,086.67	3,935.71	3,955.39	0.50	89.56
SOUTH WEST	1,804.35	3,741.41	3,760.12	0.50	108.39
Ekiti	1,953.85	3,909.38	3,928.92	0.50	101.09
Lagos	1,800.37	3,909.52	3,929.07	0.50	118.24
Ogun	1,790.00	3,550.00	3,567.75	0.50	99.32
Ondo	1,826.07	3,639.29	3,657.48	0.50	100.29
Osun	1,718.18	3,820.83	3,839.94	0.50	123.49
Оуо	1,737.65	3,619.44	3,637.54	0.50	109.34
NATIONAL	1,949.02	3,594.81	3,657.57	1.75	87.66

GAS FILLING (GAS) PRICE WATCH(12KG)

10 or 12.5KG AVERAGE PRICE OF GAS

	Average of Jan- Average of Dec- Average of Jan-								
	21 2	~	·	loM Y	οΥ				
NORTH CENTRAL		7,541.40	7,679.19	1.83	82.25				
Abuja	4,020.00	8,058.00	8,400.00	4.24	108.96				
Benue	4,382.50	7,175.00	, 7,178.59	0.05	63.80				
Kogi	4,392.86	7,750.00	7,788.75	0.50	77.30				
Kwara	4,200.00	7,850.00	8,075.00	2.87	92.26				
Nasarawa	4,325.00	6,679.57	6,958.33	4.17	60.89				
Niger	3,675.00	7,416.83	7,453.91	0.50	102.83				
Plateau	4,500.00	7,860.42	7,899.72	0.50	75.55				
NORTH EAST	4,229.11	7,054.36	7,143.11	1.26	68.90				
Adamawa	4,062.20	7,220.00	7,680.00	6.37	89.06				
Bauchi	4,500.00	6,939.47	6,974.17	0.50	54.98				
Borno	4,185.71	5,852.13	5,881.39	0.50	40.51				
Gombe	4,416.67	7,870.00	7,909.35	0.50	79.08				
Taraba	4,100.00	7,750.00	7,788.75	0.50	89.97				
Yobe	4,110.07	6,694.58	6,625.00	-1.04	61.19				
NORTH WEST	3,939.69	7,339.09	7,463.94	1.70	89.46				
Jigawa	4,073.97	7,000.00	7,500.00	7.14	84.10				
Kaduna	3,291.19	7,311.38	7,500.00	2.58	127.88				
Kano	4,015.63	6,900.00	6,934.50	0.50	72.69				
Katsina	3,877.78	7,800.00	7,839.00	0.50	102.15				
Kebbi	4,000.00	7,575.18	7,613.05	0.50	90.33				
Sokoto	4,753.42	7,094.15	7,129.62	0.50	49.99				
Zamfara	3,565.83	7,692.91	7,731.37	0.50	116.82				
SOUTH EAST	4,107.39	7,226.67	7,262.80	0.50	76.82				
Abia	4,146.15	7,296.67	7,333.15	0.50	76.87				
Anambra	4,124.91	7,188.46	7,224.40	0.50	75.14				
Ebonyi	4,008.98	6,800.00	6,834.00	0.50	70.47				
Enugu	4,280.00	7,785.71	7,824.64	0.50	82.82				
Imo	3,976.92	7,062.50	7,097.81	0.50	78.48				
SOUTH SOUTH	4,493.52	6,982.63	7,017.54	0.50	56.17				
Akwa Ibom	4,614.49	6,708.33	6,741.88	0.50	46.10				
Bayelsa	4,379.17	6,678.57	6,711.96	0.50	53.27				
Cross River	4,791.67	6,725.00	6,758.63	0.50	41.05				
Delta	4,490.38	7,464.29	7,501.61	0.50	67.06				
Edo	4,314.29	7,053.85	7,089.12	0.50	64.32				
Rivers	4,371.11	7,265.71	7,302.04	0.50	67.05				
SOUTH WEST	4,103.89	7,794.49	7,835.07	0.52	90.92				
Ekiti	4,371.67	6,746.88	6,780.61	0.50	55.10				
Lagos	4,130.95	7,695.24	7,872.37	2.30	90.57				
Ogun	4,332.50	7,737.50	7,776.19	0.50	79.48				
Ondo	3,824.95	7,792.31	7,831.27	0.50	104.74				
Osun	4,220.91	8,491.67	8,525.00	0.39	101.97				
Оуо	3,742.36	8,303.33	8,225.00	-0.94	119.78				
NATIONAL	4,177.55	7,332.04	7,413.25	1.11	77.45				

CONTACT



National Bureau of Statistics

Head Office

Plot 762 Independence Avenue, Central Business District, Garki Abuja.

Sunday J. Ichedi

Information Desk

Head, Communication & Public Relations Department (C&PRD) Phone: +2348037051701 sjichedi@nigerianstat.gov.ng

Moses Mathew

Statistical Information Officer

Phone: +2347069071157 matmoses@nigerianstat.gov.ng

Nuhu Joseph Waney II

Chief of Protocol

Phone: +2348037020063 jwnuhu@nigerianstat.gov.ng



@nigerianstat



NBSNigeria



Nbs_nigeria

