

# **Liquefied Petroleum Gas** (Cooking Gas) Price Watch

(JULY 2022)

**Report Date: August 2022** 

Data Source: National Bureau of Statistics (NBS)

## CONTENT

Executive Summary ————————————————————————————————————	-3
Average Cooking Gas Prices across States – 5KG Refilling ————————————————————————————————————	-4
Average Cooking Gas Prices across Zones – 5KG Refilling ————————————————————————————————————	-5
12 Month Average Prices – 5KG Refilling ————————————————————————————————————	-6
Average Cooking Gas Prices across States – 12.5KG Refilling ————————————————————————————————————	-7
Average Cooking Gas Prices across Zones – 12.5KG Refilling ————————————————————————————————————	8
12 Month Average Prices – 12.5KG Refilling ————————————————————————————————————	9
Methodology —————————————————————1	.0
Appendix —————————————————————1	.1
Contact1	12

### **EXECUTIVE SUMMARY**


The average retail price for refilling a 5kg Cylinder of Liquefied Petroleum Gas (Cooking Gas) increased by 4.25% on a month-on-month basis from N4,218.38 recorded in June 2022 to N4,397.68 in July 2022. On a year-on-year basis, this rose by 105.35% from N2,141.59 in July 2021. On state profile analysis, Adamawa recorded the highest average price for refilling a 5kg Cylinder of Liquefied Petroleum Gas (Cooking Gas) with N4,966.67, followed by Plateau with N4,650.00, followed by Kwara and Gombe with N4,625.00 each. On the other hand, Kano recorded the lowest price with N3,981.25, followed by Yobe and Bauchi with N4,000.00 and N4,071.03 respectively.

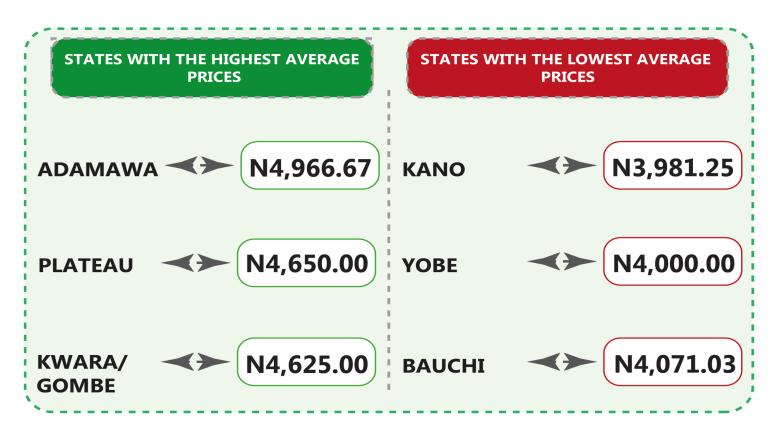
In addition, analysis by zone showed that the North-Central recorded the highest average retail price for refilling a 5kg Cylinder of Liquefied Petroleum Gas (Cooking Gas) with N4,552.62, followed by the North-East with N4,456.88, while the North-West recorded the lowest with N4,218.27.

Also, the average retail price for refilling a 12.5kg Cylinder of Liquefied Petroleum Gas (Cooking Gas) increased by 3.56% on a month-on-month basis from N9,485.91 in June 2022 to N9,824.07 in July 2022. On a year-on-year basis, this rose by 122.15% from N4,422.32 in July 2021. On state profile analysis, Ebonyi recorded the highest average retail price for the refilling of a 12.5kg Cylinder of Liquefied Petroleum Gas (Cooking Gas) with N11,212.50, followed by Delta with N10,926.92 and Ekiti with N10,883.67. Conversely, the lowest average price was recorded in Katsina with N8,355.71, followed by Yobe and Kano with N8,383.31 and N8,614.29 respectively. Analysis by zone showed that the South-West recorded the highest average retail price for refilling a 12.5kg Cylinder of Liquefied Petroleum Gas (Cooking Gas) with N10,334.83, followed by the South -South with N10,239.48, while the North-East recorded the lowest price with N9,139.00.



Average Cooking Gas Prices Across States – 5KG Refilling

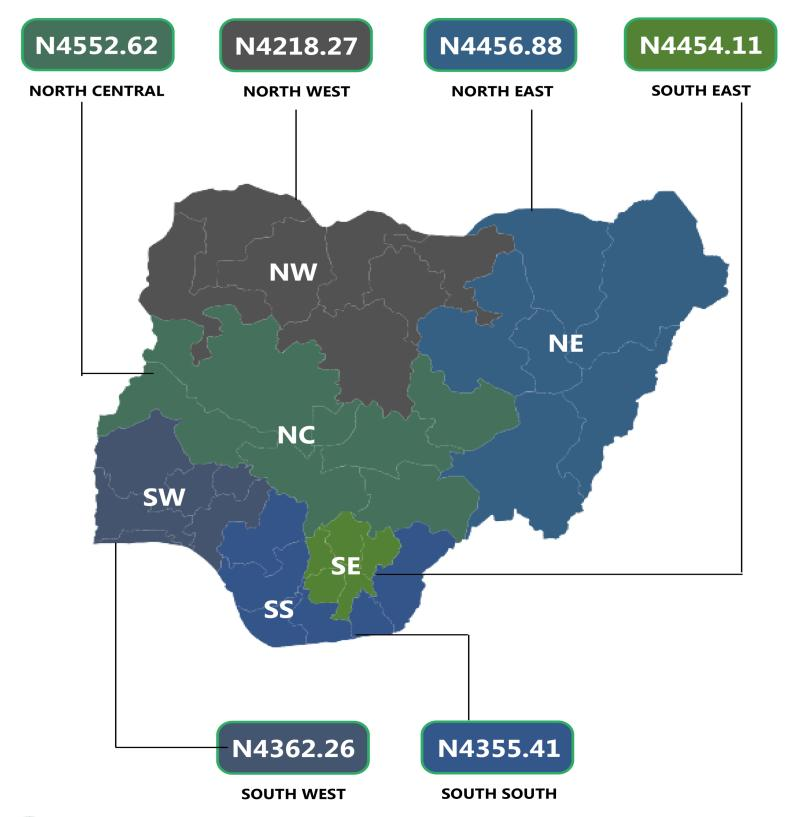




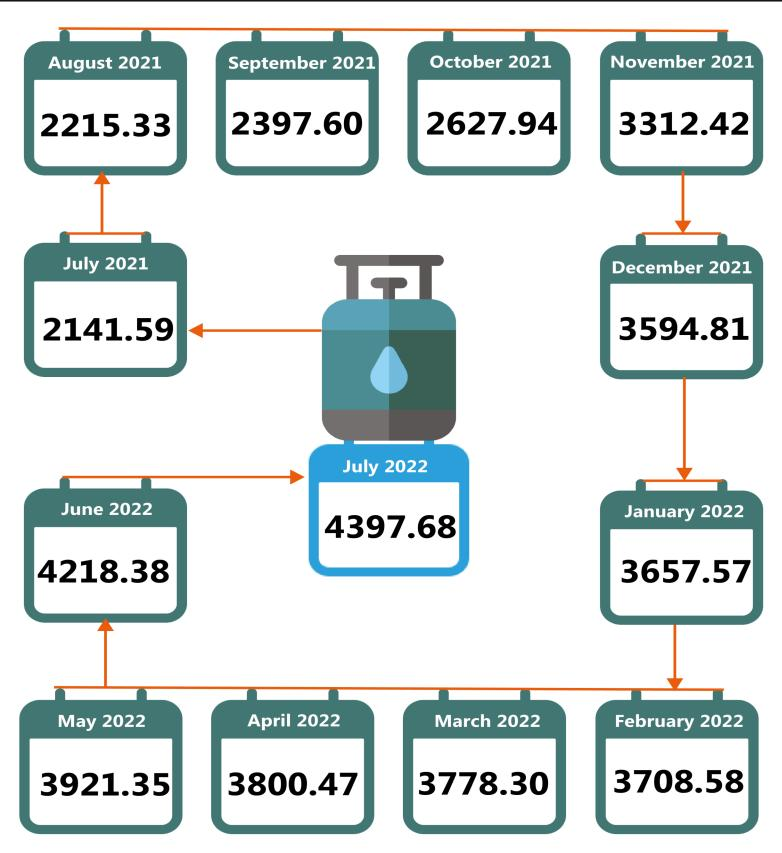









12 Month Average Prices – 5KG Refilling

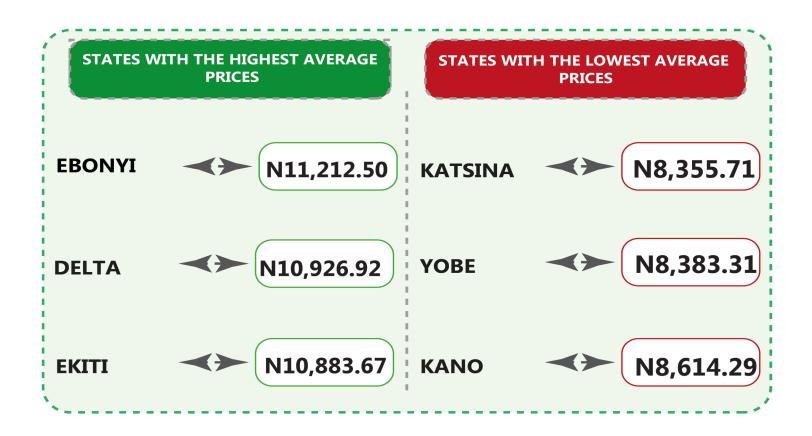






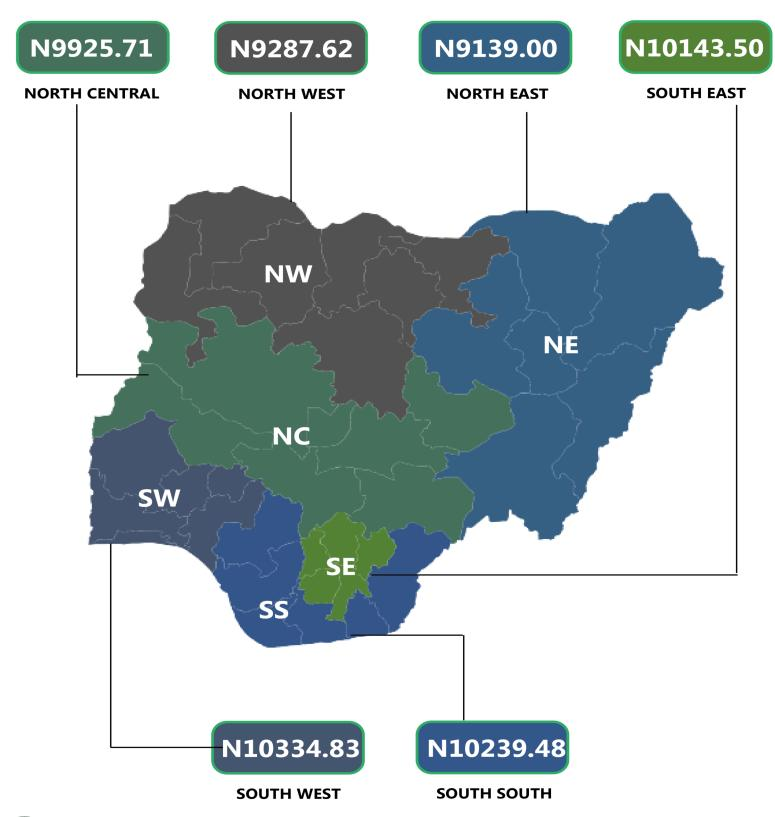
Average Cooking Gas Prices Across States - 12.5KG Refilling



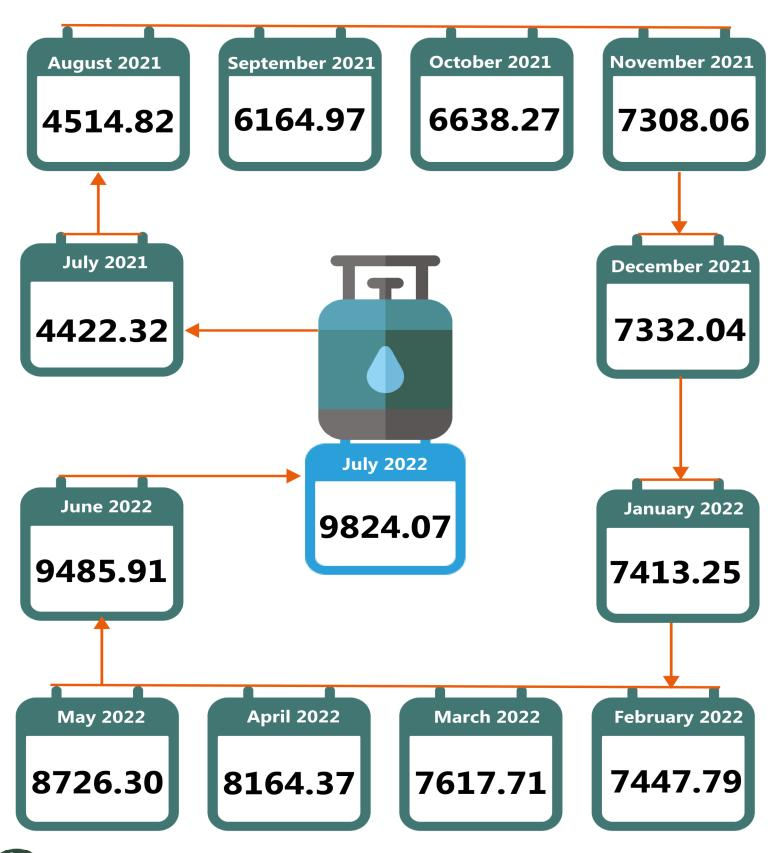








12 Month Average Prices – 12.5KG Refilling



### **METHODOLOGY**

Fieldwork is done solely by over 700 NBS Staff in all States of the federation supported by supervisors who are monitored by internal and external observers.

Fuel Prices are collected across all the 774 local governments across all States and the FCT from over 10,000 respondents and locations and reflect actual prices households state they actually bought those fuels together with the prices reportedly sold by the fuel suppliers.

The average of the prices is reported for each state and the country.

NBS audit team subsequently conducts randomly selected verification of prices recorded.

### **APPENDIX**

### GAS FILLING (GAS) PRICE WATCH(5KG) -

### **5KG AVERAGE PRICE OF GAS**

	Average of Jul-21	Average of Jun-22	Average of Jul-22	MoM YoY	
NORTH CENTRAL	2,168.50	4,378.95	4,552.62	3.97	109.9
Abuja	1,806.15	4,440.00	4,560.00	2.70	152.4
Benue	2,540.00	4,433.33	4,533.33	2.26	78.4
Kogi	2,025.00	4,414.29	4,560.00	3.30	125.1
Kwara	2,040.00	4,375.00	4,625.00	5.71	126.7
Nasarawa	2,300.00	4,100.00	4,320.00	5.37	87.8
Niger	2,308.33	4,540.00	4,620.00	1.76	100.1
Plateau	2,160.00	4,350.00	4,650.00	6.90	115.2
NORTH EAST	2,306.72	4,301.48	4,456.88	3.61	93.2
Adamawa	2,392.02	4,650.00	4,966.67	6.81	107.6
Bauchi	2,486.86		· ·		63.70
Borno	2,394.64	4,422.22	4,528.57	2.40	89.1
Gombe	1,985.39	4,566.67	·		132.9
Taraba	2,247.85	•	·	3.41	102.43
Yobe	2,333.57	•	,		71.43
NORTH WEST	2,167.13	3,994.57			94.6
Jigawa	2,175.00	•	,		95.40
Kaduna	2,400.00		·		89.58
Kano	2,350.00	3,875.00			69.4
Katsina	2,290.00				80.3
Kebbi	1,944.53		·		117.70
Sokoto	2,010.39				103.13
Zamfara	2,000.00			16.22	115.00
SOUTH EAST	2,196.72			4.12	102.7
Abia	2,150.00		*		111.8
Anambra	2,485.71				72.8
Ebonyi	2,141.67	,	·		110.1
Enugu	2,168.70				102.1
Imo	2,037.50				122.5
SOUTH SOUTH	2,128.35		•	3.66	104.6
Akwa Ibom	2,600.00		·	0.66	57.3
Bayelsa	1,997.95				127.4
Cross River	2,214.61				97.2
Delta	1,956.22				123.2
Edo	1,896.62				132.1
Rivers	2,104.72				107.0
SOUTH WEST	1,882.55				131.7
Ekiti	2,006.59		•		124.0
Lagos	1,840.80				149.9
Ogun	1,902.63				116.8
Ondo	1,842.94				125.8
Osun	1,852.66				127.5
Oyo	1,849.69				147.3
NATIONAL	2,141.59	4,218.38	4,397.68	4.25	105.3

## **GAS FILLING (GAS) PRICE WATCH(12KG)**

10 or 12.5KG AVERAGE PRICE OF GAS

	Average of Ivil 24	10 or 12.5KG AVER			
NODTH CENTRAL					οΥ
NORTH CENTRAL	4,775.51	9,368.51	9,925.71	5.95	107.85
Abuja	5,060.00		10,420.00	4.30	105.93
Benue	4,443.57		10,080.00		126.84
Kogi	4,985.00		9,725.00		95.09
Kwara	4,950.00	•	9,925.00	_	100.51
Nasarawa	4,279.97		9,725.00	8.06	127.22
Niger	4,760.00		9,780.00	8.67	105.46
Plateau	4,950.00	,	9,825.00	7.97	98.48
NORTH EAST	4,570.24		9,139.00	2.22	99.97
Adamawa	4,069.37		9,540.00		134.43
Bauchi	4,495.56	9,400.00	9,525.00	1.33	111.88
Borno	4,942.86	9,225.00	9,585.71	3.91	93.93
Gombe	5,000.00	8,899.00	9,000.00	1.13	80.00
Taraba	4,800.00	8,750.00	8,800.00	0.57	83.33
Yobe	4,113.64	8,050.00	8,383.31	4.14	103.79
NORTH WEST	4,083.70	9,083.41	9,287.62	2.25	127.43
Jigawa	4,083.55	10,250.00	9,900.00	-3.41	142.44
Kaduna	3,718.09	8,815.83	9,930.00	12.64	167.07
Kano	4,625.00	8,514.29	8,614.29	1.17	86.25
Katsina	3,872.08	8,303.75	8,355.71	0.63	115.79
Kebbi	4,039.55	9,150.00	9,430.00	3.06	133.44
Sokoto	4,522.27	8,800.00	8,933.33	1.52	97.54
Zamfara	3,725.38	9,750.00	9,850.00	1.03	164.40
SOUTH EAST	4,436.83	9,747.35	10,143.50	4.06	128.62
Abia	4,576.92	9,203.85	9,638.33	4.72	110.59
Anambra	4,385.57	10,060.00	10,125.00	0.65	130.87
Ebonyi	4,087.06	10,045.83	11,212.50	11.61	174.34
Enugu	4,367.12	10,031.25	10,100.00	0.69	131.27
lmo	4,767.50	9,395.83	9,641.67	2.62	102.24
SOUTH SOUTH	4,581.99	9,921.06	10,239.48	3.21	123.47
Akwa Ibom	4,601.20	9,992.86	10,030.00		117.99
Bayelsa	4,502.37	9,761.36	9,793.18	0.33	117.51
Cross River	4,655.18	10,059.00	10,681.82	6.19	129.46
Delta	4,494.84	9,778.85	10,926.92	11.74	143.10
Edo	4,284.38	10,056.54	10,100.77	0.44	135.76
Rivers	4,953.95	9,877.78	9,904.17	0.27	99.92
SOUTH WEST	4,085.65		10,334.83	3.50	152.95
Ekiti	4,181.57		10,883.67	3.64	160.28
Lagos	4,112.07		10,094.12	4.78	145.48
Ogun	4,290.23		10,369.44	6.58	141.70
Ondo	3,958.71	9,750.00	10,163.46		156.74
Osun	4,111.36		10,203.57	0.97	148.18
Oyo	3,859.97		10,294.72	1.01	166.70
NATIONAL	4,422.32		9,824.07	3.56	122.15

### **CONTACT**



#### **National Bureau of Statistics**

Head Office

Plot 762 Independence Avenue, Central Business District, Garki Abuja.

### Sunday J. Ichedi

Information Desk

Head, Communication & Public Relations Department (C&PRD) Phone: +2348037051701 sjichedi@nigerianstat.gov.ng

#### **Moses Mathew**

Statistical Information Officer

Phone: +2347069071157 matmoses@nigerianstat.gov.ng

### Nuhu Joseph Waney II

Chief of Protocol

Phone: +2348037020063 jwnuhu@nigerianstat.gov.ng



@nbs\_nigeria



NBSNigeria



Nbs\_nigeria

