

Liquefied Petroleum Gas (Cooking Gas) Price Watch

(MARCH 2023)

Report Date: April 2023

Data Source: National Bureau of Statistics (NBS)

CONTENT

Executive Summary	-—3
Average Cooking Gas Prices across States – 5KG Refilling ––––––––––––––––––––––––––––––––––––	-—4
Average Cooking Gas Prices across Zones – 5KG Refilling ––––––––––––––––––––––––––––––––––––	-—5
12 Month Average Prices – 5KG Refilling ––––––––––––––––––––––––––––––––––––	-—6
Average Cooking Gas Prices across States – 12.5KG Refilling ––––––––––––––––––––––––––––––––––––	-—7
Average Cooking Gas Prices across Zones – 12.5KG Refilling ––––––––––––––––––––––––––––––––––––	-—8
12 Month Average Prices – 12.5KG Refilling ––––––––––––––––––––––––––––––––––––	—9
Methodology ————————————————————————————————————	-10
Appendix	-11
Contact	-13

EXECUTIVE SUMMARY

The average retail price for refilling a 5kg Cylinder of Liquefied Petroleum Gas (Cooking Gas) increased by 0.22% on a month-on-month basis from N4,600.57 recorded in February 2023 to N4,610.48 in March 2023. On a year-on-year basis, this rose by 22.03% from N3,778.30 in March 2022.

On State profile analysis, Kwara recorded the highest average price for refilling a 5kg Cylinder of Liquefied Petroleum Gas (Cooking Gas) with N4,962.87, followed by Abuja with N4,940.00, and Adamawa with N4,915.00. On the other hand, Rivers recorded the lowest price with N4,204.45, followed by Abia and Anambra with N4,220.15 and N4,232.75 respectively.


In addition, analysis by zone showed that the North-Central recorded the highest average retail price for refilling a 5kg Cylinder of Liquefied Petroleum Gas (Cooking Gas) with N4,872.20, followed by the North-West with N4,651.93, while the South-East recorded the lowest with N4,441.55.

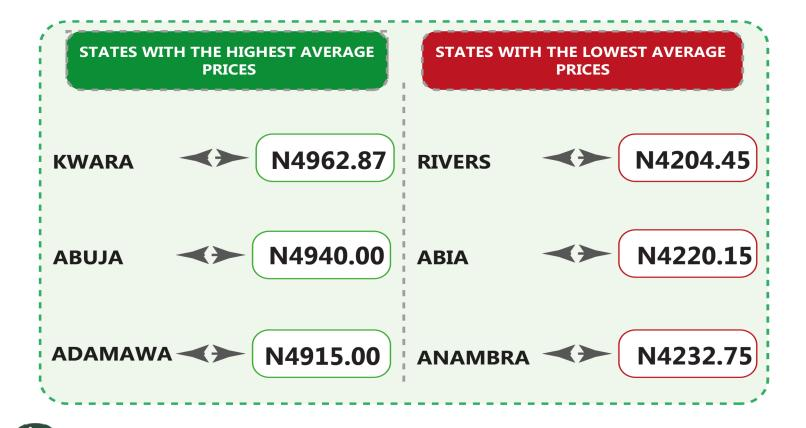
Also, the average retail price for refilling a 12.5kg Cylinder of Liquefied Petroleum Gas (Cooking Gas) increased by 0.09% on a month-on-month basis from N10,253.39 in February 2023 to N10,262.56 in March 2023. On a year-on-year basis, this rose by 34.72% from N7,617.71 in March 2022.

On State profile analysis, Jigawa recorded the highest average retail price for the refilling of a 12.5kg Cylinder of Liquefied Petroleum Gas (Cooking Gas) with N11,687.00, followed by Akwa Ibom with N10,880.20 and Cross River with N10,810.65. Conversely, the lowest average price was recorded in Ebonyi with N9,500.00, followed by Yobe and Gombe with N9,600.00 and N9,766.67 respectively.

Analysis by zone showed that the South-South recorded the highest average retail price for refilling a 12.5kg Cylinder of Liquefied Petroleum Gas (Cooking Gas) with N10,507.72, followed by the North-West with N10,435.35, while the North-East recorded the lowest price with N9,808.50.

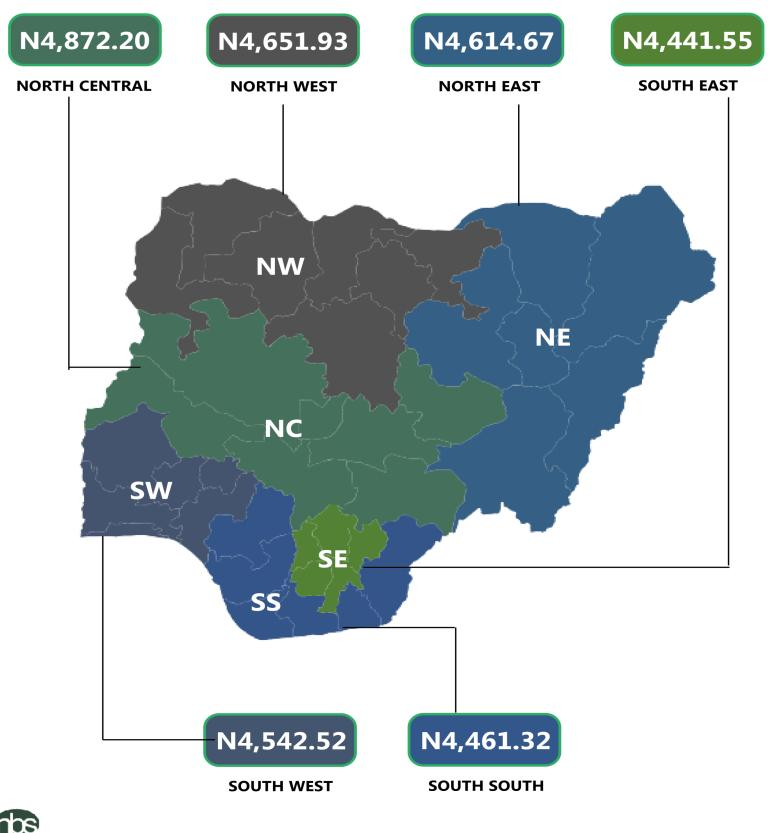
LIQUEFIED PETROLEUM GAS (COOKING GAS) PRICE WATCH - MARCH 2023 Average Cooking Gas Prices Across States – 5KG Refilling





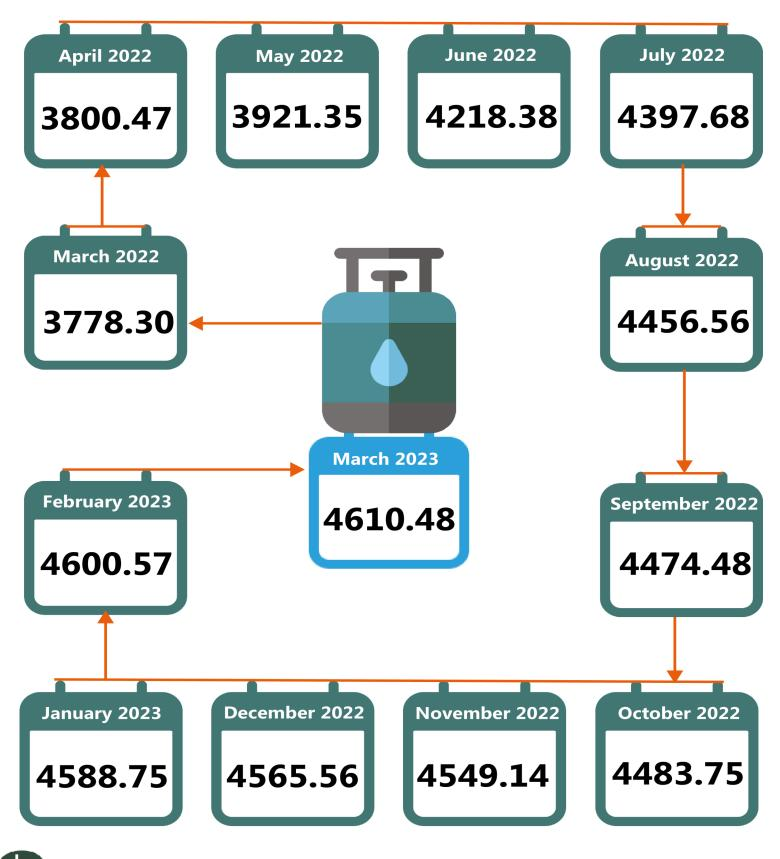
Average Cooking Gas Prices Across Zones – 5KG Refilling

()






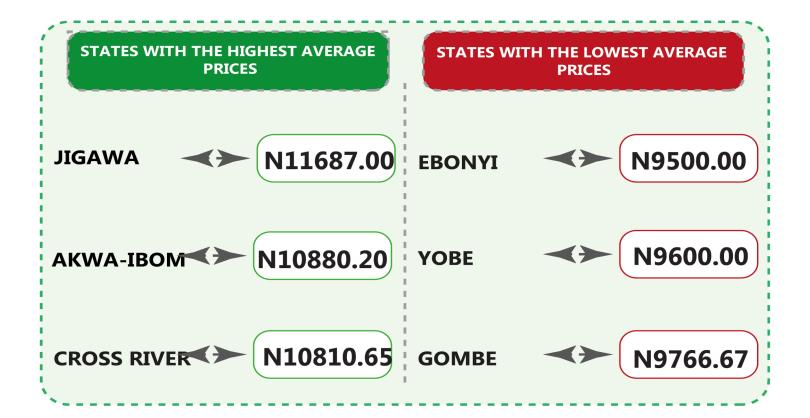
12 Month Average Prices– 5KG Refilling



Average Cooking Gas Prices Across States – 12.5KG Refilling

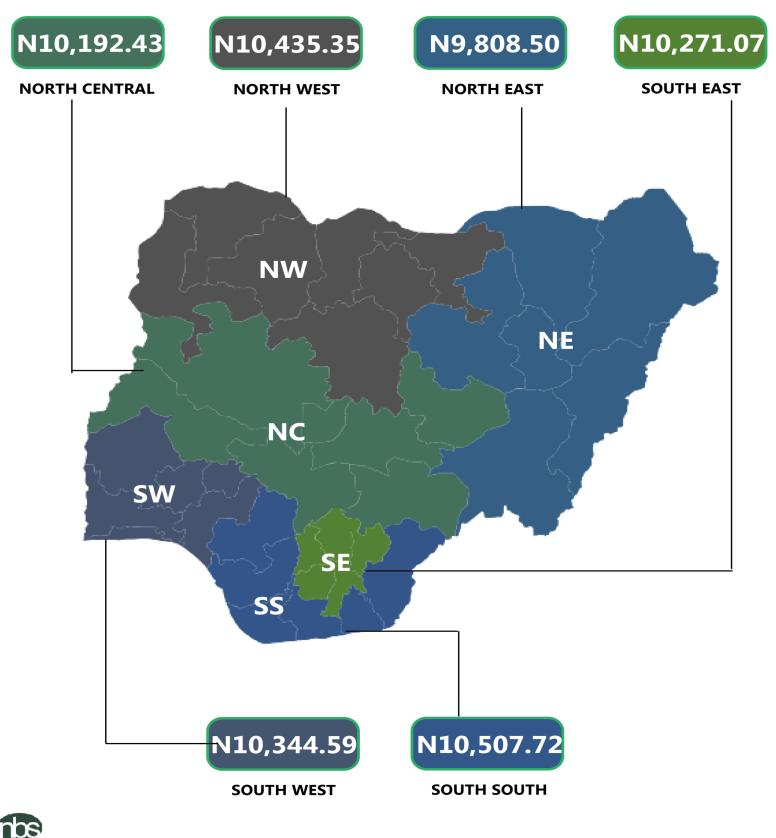






Average Cooking Gas Prices Across Zones – 12.5KG Refilling

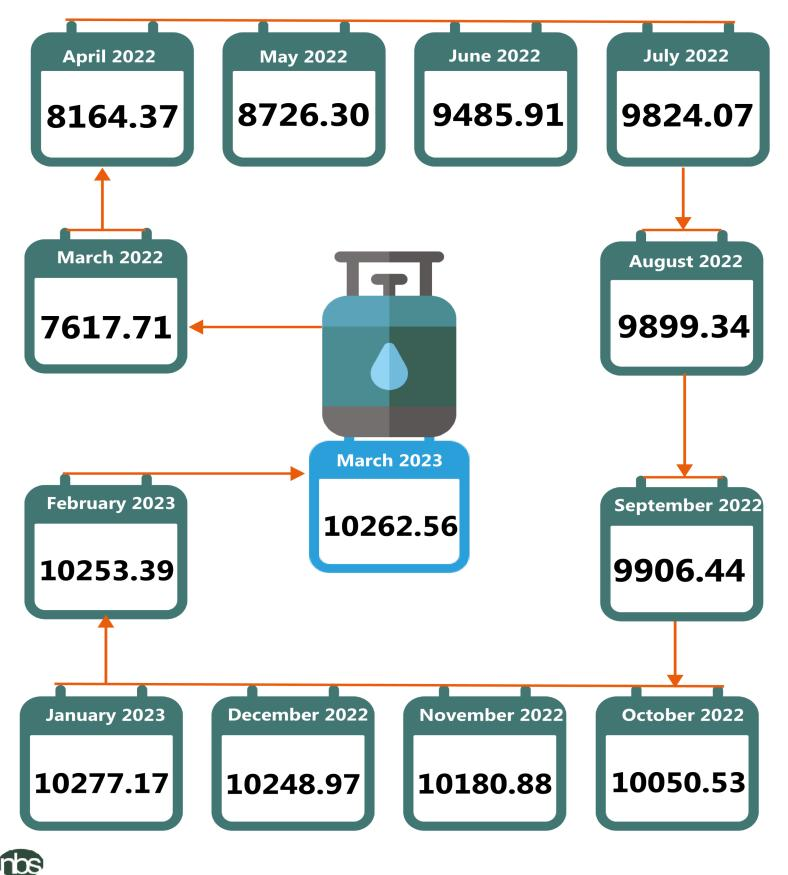
 (\wedge)



NATIONAL BUREAU OF STATISTICS

12 Month Average Prices – 12.5KG Refilling





METHODOLOGY

Fieldwork is done solely by over 700 NBS Staff in all the States of the federation, supported by supervisors whom internal and external observers monitor.

Gas Prices are collected across all the 774 local governments across all States and the FCT from over 10,000 respondents and outlets and the estimates reflect the weights derived from estimates of household expenditures on gas and the actual prices households bought different KG of gases.

The average prices are reported for each state and the country.

The NBS audit team subsequently conducts randomly selected verification of prices recorded.

APPENDIX

5KG								
	Average of Mar-22	Average of Feb-23	Average of Mar-23	MoM \	ſοY			
NORTH CENTRAL	3,874.94	4,845.44	4,872.20	0.55	25.74			
Abuja	3,850.61	4,850.00	4,940.00	1.86	28.29			
Benue	3,808.33	4,889.00	4,870.00	-0.39	27.88			
Kogi	3,805.56	4,740.00	4,862.50	2.58	27.77			
Kwara	3,721.75	4,962.86	4,962.87	0.00	33.35			
Nasarawa	3,800.00	4,681.25	4,675.00	-0.13	23.03			
Niger	4,163.33	4,907.50	4,907.51	0.00	17.87			
Plateau	3,975.00	4,887.50	4,887.52	0.00	22.96			
NORTH EAST	3,419.37	4,622.63	4,614.67	-0.17	34.96			
Adamawa	2,604.01	4,914.00	4,915.00	0.02	88.75			
Bauchi	3,400.00	4,511.59	4,511.60	0.00	32.69			
Borno	3,988.89	4,584.29	4,584.30	0.00	14.93			
Gombe	4,133.33	4,680.00	4,680.10	0.00	13.23			
Taraba	3,650.00	4,650.00	4,600.00	-1.08	26.03			
Yobe	2,740.00	4,395.93	4,397.00	0.02	60.47			
NORTH WEST	3,646.83	4,629.19	4,651.93		27.56			
Jigawa	3,450.00	4,741.67	4,741.65	0.00	37.44			
Kaduna	3,911.11	4,865.00	4,865.10		24.39			
Kano	3,300.00	4,675.00	4,675.10		41.67			
Katsina	3,800.00	4,454.29	4,454.30		17.22			
Kebbi	3,500.00	4,500.00	4,650.00		32.86			
Sokoto	3,700.00	4,282.67	4,291.67		15.99			
Zamfara	3,866.67	4,885.71	4,885.72		26.35			
SOUTH EAST	3,992.56	4,428.97	4,441.55		11.25			
Abia	3,950.00	4,220.00	4,220.15		6.84			
Anambra	4,046.15	4,232.73	4,232.75		4.61			
Ebonyi	3,900.00	4,690.00	4,690.00		20.26			
Enugu	3,916.67	4,179.41	4,242.11		8.31			
Imo	4,150.00	4,822.73	4,822.75		16.21			
SOUTH SOUTH	3,877.08	4,460.47	4,461.32		15.07			
Akwa Ibom	3,565.00	4,370.00	4,375.00		22.72			
Bayelsa	3,931.82	4,681.43	4,681.45		19.07			
Cross River	4,000.00	4,677.14	4,677.15		16.93			
Delta	3,718.75	4,331.25	4,331.30		16.47			
Edo	3,941.71	4,498.57	4,498.58		14.13			
Rivers	4,105.19	4,204.44	4,204.45		2.42			
SOUTH WEST	3,900.55	4,542.51	4,542.52		16.46			
Ekiti	4,200.00	4,423.57	4,423.60		5.32			
	•							
Lagos	4,041.18	4,884.12	4,884.13		20.86			
Ogun	3,655.00	4,380.77	4,380.78		19.86			
Ondo	3,732.14	4,399.63	4,399.65		17.89			
Osun	3,985.71	4,399.09	4,399.10		10.37			
Оуо	3,789.29	4,767.86	4,767.87		25.83			
Average	3,778.30	4,600.57	4,610.48	0.22	22.03			

		12.5KG			
	Average of Mar-22	Average of Feb-23	Average of Mar-23	MoM YoY	1
NORTH CENTRAL	7,771.16	10,191.57	10,192.43	0.01	31.16
Abuja	8,060.00	10,225.00	10,225.20	0.00	26.86
Benue	7,328.57	10,375.00	10,375.15	0.00	41.57
Коді	7,860.71	9,920.00	9,925.15	0.05	26.26
Kwara	8,041.67	10,434.38	10,434.72	0.00	29.76
Nasarawa	7,250.00	10,042.86	10,042.87	0.00	38.52
Niger	7,800.00	10,125.00	10,125.15	0.00	29.81
Plateau	8,057.14	10,218.75	10,218.76	0.00	26.83
NORTH EAST	7,334.71	9,801.46	9,808.50	0.07	33.73
Adamawa	7,888.89	9,866.67	9,880.75	0.14	25.25
Bauchi	7,500.00	9,880.27	9,885.32	0.05	31.80
Borno	6,100.00	9,857.14	9,860.15	0.03	61.64
Gombe	7,933.33	9,766.67	9,766.67	0.00	23.11
Taraba	7,700.00	9,858.00	9,858.10	0.00	28.03
Yobe	6,886.02	9,580.00	9,600.00	0.21	39.41
NORTH WEST	7,745.29	10,185.14	10,435.35	2.46	34.73
Jigawa	7,900.00	9,984.50	11,687.00	17.05	47.94
Kaduna	7,765.00	10,402.50	10,402.55	0.00	33.97
Kano	7,150.00	10,187.50	10,188.12	0.01	42.49
Katsina	8,300.00	10,219.09	10,219.10	0.00	23.12
Kebbi	7,850.00	10,200.00	10,210.00	0.10	30.06
Sokoto	7,350.00	10,385.71	10,390.00	0.04	41.36
Zamfara	7,902.03	9,916.67	9,950.70	0.34	25.93
SOUTH EAST	7,567.32	10,478.54	10,271.07	-1.98	35.73
Abia	7,651.00	10,587.50	10,590.55	0.03	38.42
Anambra	7,436.43	10,768.75	10,768.80	0.00	44.81
Ebonyi	7,150.00	10,540.63	9,500.00	-9.87	32.87
Enugu	8,252.27	10,270.83	10,270.85	0.00	24.46
Imo	7,346.88	10,225.00	10,225.15	0.00	39.18
SOUTH SOUTH	7,251.04	10,590.18	10,507.72	-0.78	44.91
Akwa Ibom	6,840.91	10,879.50	10,880.20	0.01	59.05
Bayelsa	7,252.27	10,528.57	10,692.86	1.56	47.44
Cross River	6,865.91	10,803.57	10,810.65	0.07	57.45
Delta	7,915.00	10,713.89	10,046.88	-6.23	26.93
Edo	7,332.14	10,260.00	10,260.15	0.00	39.93
Rivers	7,300.00	10,355.56	10,355.57	0.00	41.86
SOUTH WEST	7,981.51	10,332.65	10,344.59	0.12	29.61
Ekiti	6,991.07	10,521.07	10,521.12	0.00	50.49
Lagos	7,847.22	9,990.00		-0.39	26.80
Ogun	7,888.64	10,383.18	10,383.20	0.00	31.62
Ondo	7,980.00	10,369.64	10,369.64	0.00	29.95
Osun	8,782.14	10,115.91	10,226.92	1.10	16.45
Оуо	8,400.00	10,616.07		0.00	26.38
Average	7,617.71	10,253.39		0.09	34.72

CONTACT



National Bureau of Statistics Head Office

Plot 762 Independence Avenue, Central Business District, Garki Abuja. Mr. Wakili I.N.D. Information Desk

Head, Communication & Public Relations Department (C&PRD) Phone: +2348059170806 idwakili@nigerianstat.gov.ng Moses Mathew Statistical Information Officer

Phone: +2347069071157 matmoses@nigerianstat.gov.ng Nuhu Joseph Waney II Chief of Protocol

Phone: +2348037020063 jwnuhu@nigerianstat.gov.ng





NBSNigeria



Nbs_nigeria

