

National Household Kerosene Price Watch

(APRIL 2023)

Report Date: May 2023

Data Source: National Bureau of Statistics (NBS)

CONTENT

Executive Summary	3
Average Kerosene Prices per liter across States ————————————————————————————————————	-——4
Average Kerosene Prices per liter across Zones ————————————————————————————————————	———5
12 Months Average Prices per liter ————————————————————————————————————	———6
Average Kerosene Prices per gallon across States ————————————————————————————————————	———7
Average Kerosene Prices per gallon across Zones ————————————————————————————————————	———8
12 Months Average Prices per gallon ———————————————————————————————————	9
Methodology ————————————————————————————————————	-——10
Appendix	-——11
Contact	-——13

EXECUTIVE SUMMARY

The average retail price per litre of Household Kerosene (HHK) paid by consumers in April 2023 was N1,160.67, indicating an increase of 1.59% compared to N1,142.46 recorded in March 2023. On a year-on year basis, the average retail price per litre of the product rose by 96.79% from N589.82 in April 2022. On state profile analysis, the highest average price per litre in April 2023 was recorded in Adamawa with N1,600.00, followed by Abuja with N1,382.10 and Bauchi with N1,320.50. On the other hand, the lowest price was recorded in Jigawa with N925.25, followed by Kaduna with N950.50 and Edo with N965.85. In addition, analysis by zone showed that the North-East recorded the highest average retail price per litre of Household Kerosene with N1,273.53, followed by the South-East with N1,265.71 while North-West recorded the lowest with N1,014.19.

The average retail price per gallon of Household Kerosene paid by consumers in April 2023 was N4,166.94, showing an increase of 1.50% from N4,105.25 in March 2023. On a year-on-year basis, this increased by 95.03% from N2,136.52 in April 2022.


On state profile analysis, Lagos recorded the highest average retail price per gallon of Household Kerosene with N4,990.25, followed by Katsina with N4,925.00 and Zamfara with N4,883.20. On the other hand, Delta recorded the lowest price with N2,500.15, followed by Rivers and Bayelsa with N3,000.00 and N3,208.34 respectively.

Analysis by zone showed that the North West recorded the highest average retail price per gallon of Household Kerosene with N4,580.50 followed by the North East with N4534.61 while the South South recorded the lowest with N3,249.59.

3

Average Kerosene Prices per litre Across States

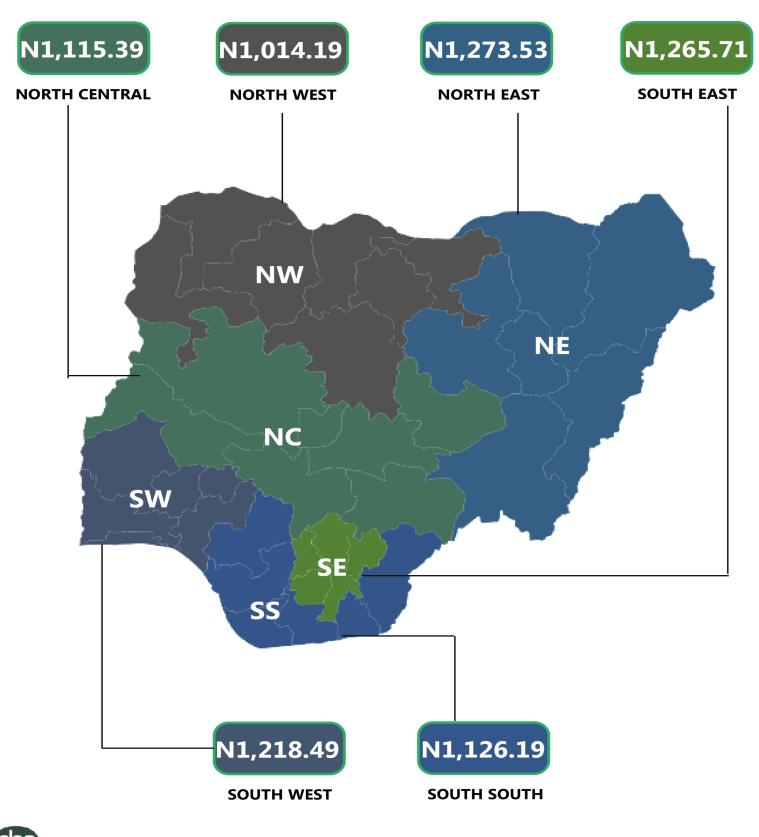




NATIONAL BUREAU OF STATISTICS



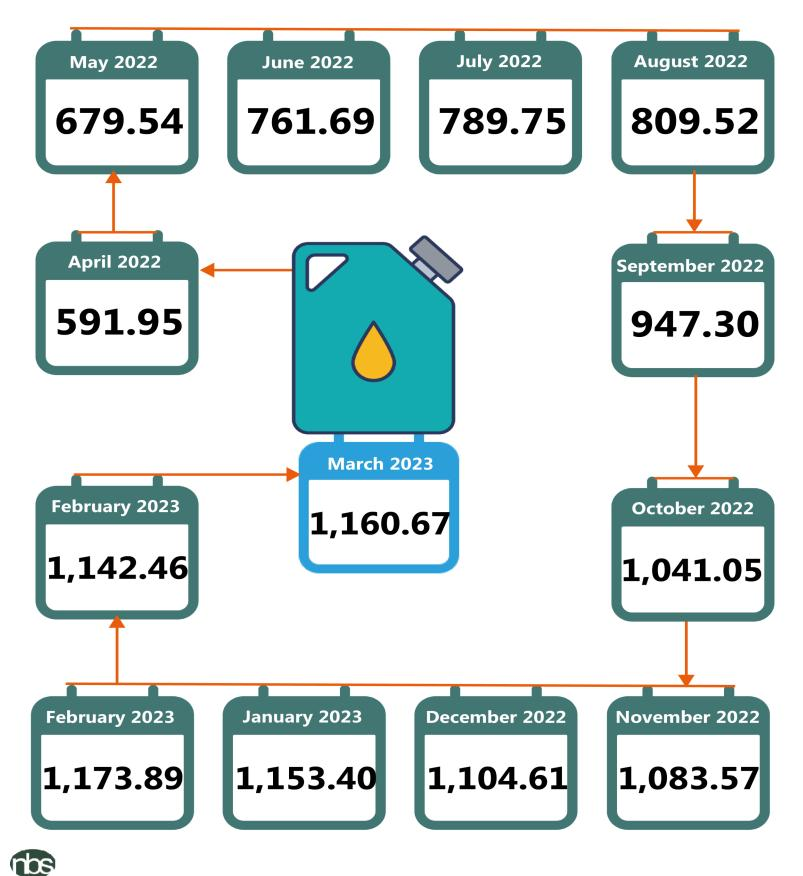
Average Kerosene Prices per litre Across Zones





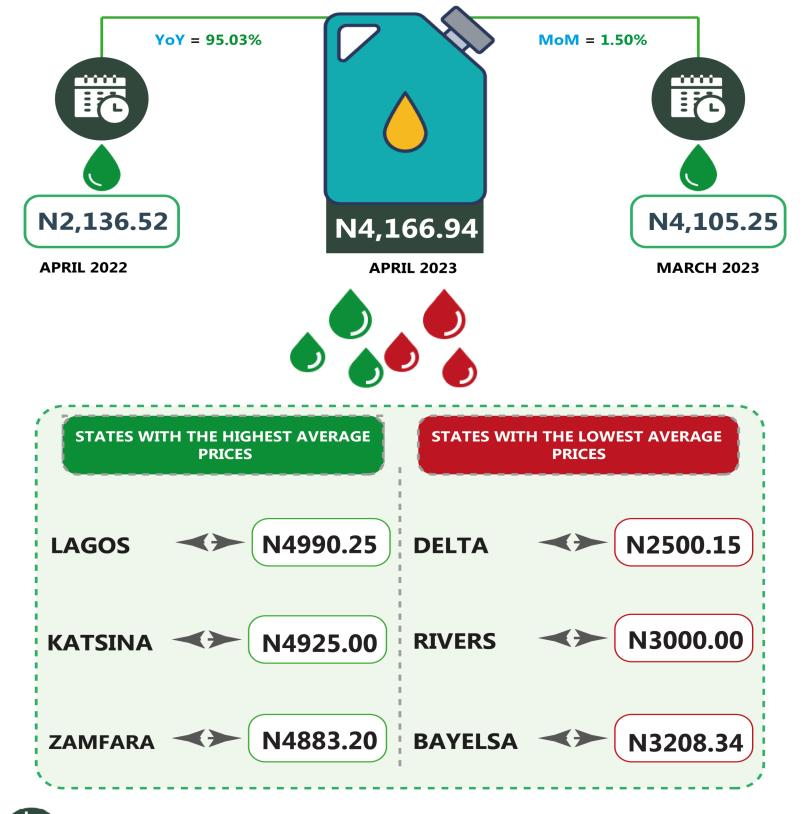
12 Month Average Prices per litre

NATIONAL BUREAU OF STATISTICS



Average Kerosene Prices per gallon Across States

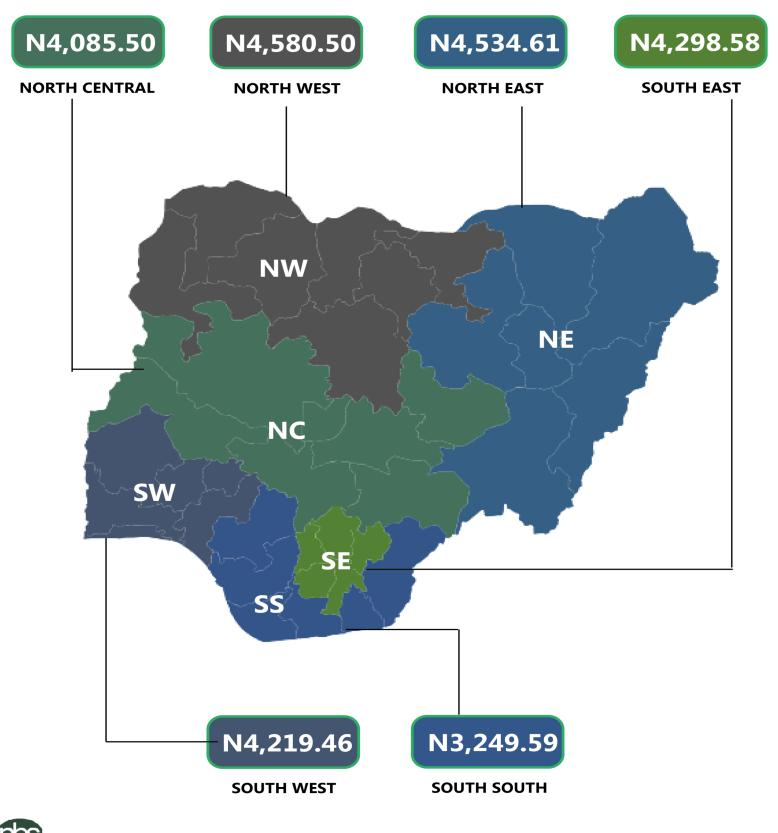






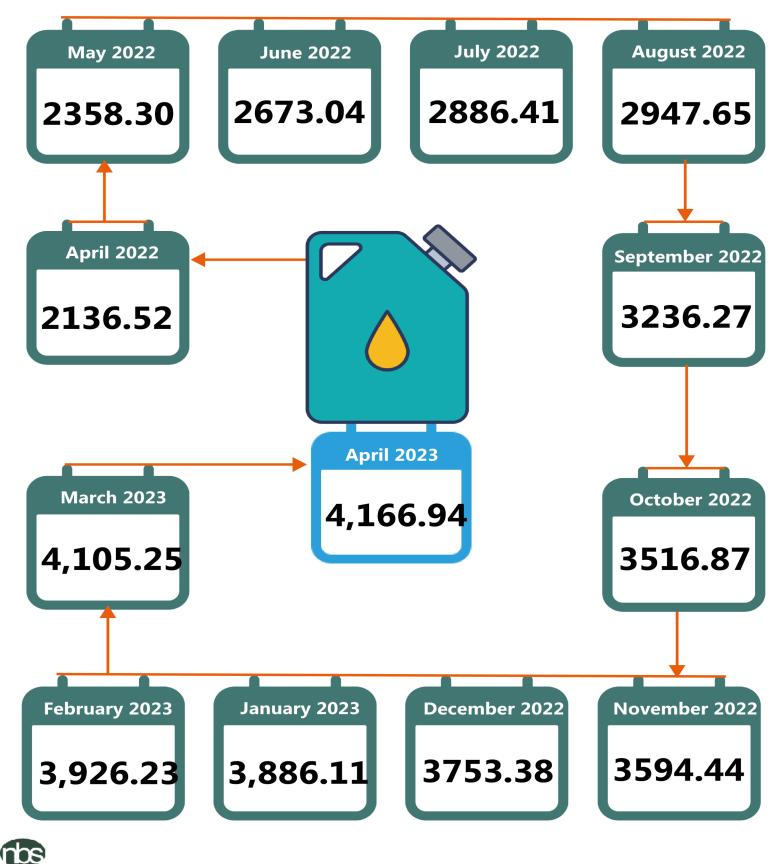
Average Kerosene Prices per gallon Across Zones







12 Month Average Prices per gallon



METHODOLOGY

Fieldwork is done solely by over 700 NBS Staff in all the States of the federation, supported by supervisors whom internal and external observers monitor.

Fuel Prices are collected across all the 774 local governments across all States and the FCT from over 10,000 respondents and outlets and the estimates reflect the weights derived from estimates of house-hold expenditures on fuel and the actual prices of liters or gallon bought by the households.

The average prices are reported for each state and the country. The NBS audit team subsequently conducts randomly selected verification of prices recorded.

APPENDIX

		LITR	E		
	Average of Apr-22 Average of Mar-23 Average of Apr-23 MoM			oM Yo	Y
NORTH CENTRAL	572.06	1,105.17	1,115.39	0.93	94.98
Abuja	563.43	1,368.52	1,382.10	0.99	145.30
Benue	543.55	1,179.17	1,190.20	0.94	118.97
Kogi	569.30	975.00	985.10	1.04	73.04
Kwara	606.34	980.17	990.10	1.01	63.29
Nasarawa	565.22	984.72	1,000.00	1.55	76.92
Niger	573.25	1,175.00	1,180.25	0.45	105.89
Plateau	583.33	1,073.61	1,080.00	0.60	85.14
NORTH EAST	577.62	1,256.59	1,273.53	1.35	120.48
Adamawa	550.00	1,595.24	1,600.00	0.30	190.91
Bauchi	583.33	1,314.58	1,320.50	0.45	126.37
Borno	555.56	1,227.78	1,230.00	0.18	121.40
Gombe	543.75	1,166.67	1,175.10	0.72	116.11
Taraba	636.67	1,135.29	1,140.55	0.46	79.14
Yobe	596.43	1,100.00	1,175.00	6.82	97.01
NORTH WEST	563.32	981.47	1,014.19	3.33	80.04
Jigawa	483.83	916.67	925.25	0.94	91.23
Kaduna	641.67	955.00	950.50	-0.47	48.13
Kano	606.41	958.33	1,043.33	8.87	72.05
Katsina	586.67	1,016.67	1,020.10	0.34	73.88
Kebbi	544.33	983.33	1,000.00	1.69	83.71
Sokoto	546.97	1,036.11	1,050.15	1.35	91.99
Zamfara	533.33	1,004.17	1,110.00	10.54	108.13
SOUTH EAST	616.41	1,248.68	1,265.71	1.36	105.34
Abia	521.47	1,286.11	1,297.98	0.92	148.91
Anambra	540.00	1,150.69	1,205.56	4.77	123.25
Ebonyi	704.44	1,290.00	1,285.00	-0.39	82.41
Enugu	657.78	1,256.25	1,275.00	1.49	93.83
Imo	658.33	1,260.35	1,265.00	0.37	92.15
SOUTH SOUTH	574.64	1,116.05	1,126.19	0.91	95.98
Akwa Ibom	562.12	1,290.33	1,295.35	0.39	130.44
Bayelsa	528.33	1,076.19	1,095.20	1.77	107.29
Cross River	639.58	1,275.00	1,280.50	0.43	100.21
Delta	575.00	1,080.95	1,090.00	0.84	89.57
Edo	552.08	957.14	965.85	0.91	74.95
Rivers	590.74	1,016.67	1,030.25	1.34	74.40
SOUTH WEST	646.66	1,197.56	1,218.49	1.75	88.43
Ekiti	695.56	1,220.51	1,250.00	2.42	79.71
Lagos	629.76	1,274.51	1,285.50	0.86	104.12
Ogun	627.78	1,265.15	1,280.00	1.17	103.89
Ondo	644.44	1,150.76	1,170.45	1.71	81.62
Osun	655.56	1,080.00	1,125.00	4.17	71.61
Оуо	626.85	1,194.44	1,200.00	0.47	91.43
Average	589.82	1,142.46	1,160.67	1.59	96.79

GALLON								
	• •	verage of Mar- Ave	• •					
	22 23		MoM	YoY				
NORTH CENTRAL	2,033.19	4,025.71	4,085.50	1.49	100.94			
Abuja	2,291.67	4,021.88	4,100.00	1.94	78.91			
Benue	2,100.00	4,150.00	4,190.00	0.96	99.52			
Kogi	1,710.42	3,991.67	4,112.50	3.03	140.44			
Kwara	2,260.00	3,875.00	4,166.67	7.53	84.37			
Nasarawa	2,078.40	4,191.00	3,929.17	-6.25	89.05			
Niger	1,911.82	4,052.50	4,100.15	1.18	114.46			
Plateau	1,880.00	3,897.92	4,000.00	2.62	112.77			
NORTH EAST	2,054.95	4,512.25	4,534.61	0.50	120.67			
Adamawa	2,111.11	4,500.00	4,520.15	0.45	114.11			
Bauchi	2,160.00	4,300.00	4,247.28	-1.23	96.63			
Borno	2,130.00	4,800.00	4,850.00	1.04	127.70			
Gombe	1,984.62	4,500.00	4,550.00	1.11	129.26			
Taraba	1,964.00	4,473.53	4,490.00	0.37	128.62			
Yobe	1,980.00	4,500.00	4,550.25	1.12	129.81			
NORTH WEST	2,138.39	4,490.78	4,580.50	2.00	114.20			
Jigawa	2,385.71	4,000.00	4,142.55	3.56	73.64			
Kaduna	2,422.22	4,355.56	4,375.52	0.46	80.64			
Kano	1,919.23	4,506.25	4,417.24	-1.98	130.16			
Katsina	2,150.00	4,548.64	4,925.00	8.27	129.07			
Kebbi	1,982.50	4,650.00	4,675.00	0.54	135.81			
Sokoto	1,909.09	4,625.00	4,645.00	0.43	143.31			
Zamfara	2,200.00	4,750.00	4,883.20	2.80	121.96			
SOUTH EAST Abia	2,258.03 2,134.62	4,256.77	4,298.58	0.98	90.37			
Anambra	•	4,377.78 4,221.67	4,390.15 4,382.75	0.28 3.82	105.66 79.25			
	2,445.00 2,398.75		•		79.23			
Ebonyi	2,398.75 2,175.00	4,091.67 4,303.85	4,100.00 4,320.00	0.20 0.38	98.62			
Enugu Imo	2,175.00	4,288.89	4,300.00	0.38	101.24			
SOUTH SOUTH	2,130.70 2,163.25	4,288.89 3,168.51	3,249.59	2.56	50.22			
Akwa Ibom	2,200.45	3,717.00	3,868.80	4.08	75.82			
Bayelsa	2,200.45	3,446.25	3,208.34	-6.90	49.92			
Cross River	2,414.29	3,268.57	3,500.00	7.08	44.97			
Delta	2,131.33	2,367.86	2,500.15	5.59	17.30			
Edo	2,191.35	3,400.00	3,420.25	0.60	56.16			
Rivers	1,903.13	2,811.36	3,000.00	6.71	57.64			
SOUTH WEST	2,208.44	4,151.74	4,219.46	1.63	91.06			
Ekiti	2,186.67	4,646.15	4,808.33	3.49	119.89			
Lagos	2,298.33	5,678.13	4,990.25	-12.11	117.12			
Ogun	2,282.73	3,803.89	4,000.00	5.16	75.23			
Ondo	2,366.25	3,916.36	4,118.18	5.15	74.04			
Osun	2,204.55	3,494.23	4,000.00	14.47	81.44			
Oyo	1,912.14	3,371.67	3,400.00	0.84	77.81			
Average	2,136.52	4,105.25	4,166.94	1.50	95.03			
, weinge	2,130.32	7,103.23	7,200.07	1.50	55.05			

CONTACT



National Bureau of Statistics Head Office

Plot 762 Independence Avenue, Central Business District, Garki Abuja. Mr. Wakili I.N.D. Information Desk

Head, Communication & Public Relations Department (C&PRD) Phone: +2348059170806 idwakili@nigerianstat.gov.ng Moses Mathew Statistical Information Officer

Phone: +2347069071157 matmoses@nigerianstat.gov.ng Nuhu Joseph Waney II Chief of Protocol

Phone: +2348037020063 jwnuhu@nigerianstat.gov.ng





NBSNigeria



Nbs_nigeria

