

National Household Kerosene Price Watch

(AUGUST 2022)

Report Date: September 2022

Data Source: National Bureau of Statistics (NBS)

CONTENT

Executive Summary ————————————————————————————————————	.————3
Average Kerosene Prices per liter across States ————————————————————————————————————	4
Average Kerosene Prices per liter across Zones ————————————————————————————————————	5
12 Months Average Prices per liter ————————————————————————————————————	6
Average Kerosene Prices per gallon across States ————————————	7
Average Kerosene Prices per gallon across Zones ————————————————————————————————————	8
12 Months Average Prices per gallon ———————————————————————————————————	9
Methodology ————————————————————————————————————	10
Appendix ————————————————————————————————————	11
Contact ———————————————————————————————————	13

EXECUTIVE SUMMARY

The average retail price per litre of Household Kerosene (HHK) paid by consumers in August 2022 was N809.52, indicating an increase of 2.50% compared to N789.75 recorded in July 2022. On a year-on-year basis, the average retail price per litre of the product rose by 102.38% from N400.01 in August 2021.


On state profile analysis, the highest average price per litre in August 2022 was recorded in Imo with N1,083.33, followed by Ekiti with N1,026.92 and Enugu with N1,017.74. On the other hand, the lowest price was recorded in Nasarawa with N625.00, followed by Rivers with N627.45 and Adamawa with N633.33. In addition, analysis by zone showed that the South-East recorded the highest average retail price per litre of Household Kerosene with N953.88, followed by the South-West with N910.85, while the South-South recorded the lowest with N749.51.

The average retail price per gallon of Household Kerosene paid by consumers in August 2022 was N2,947.65, showing an increase of 2.12% from N2,886.41 in July 2022. On a year-on-year basis, this increased by 122.40% from N1,325.39 in August 2021.

On state profile analysis, Abuja recorded the highest average retail price per gallon of Household Kerosene with N4,050.00, followed by Abia with N3,825.00 and Enugu with N3,574.52. On the other hand, Zamfara recorded the lowest price with N2,280.00, followed by Lagos and Benue with N2,526.32 and N2,566.67 respectively. Analysis by zone showed that the South-East recorded the highest average retail price per gallon of Household Kerosene with N3,276.78, followed by the South-West with N3,073.27, while the North-East recorded the lowest with N2,687.63.

Average Kerosene Prices per litre Across States





STATES WITH THE HIGHEST AVERAGE

STATES WITH THE LOWEST AVERAGE

IMO



NASARAWA N625.00

EKITI



N1026.92

RIVERS



N627.45

ENUGU



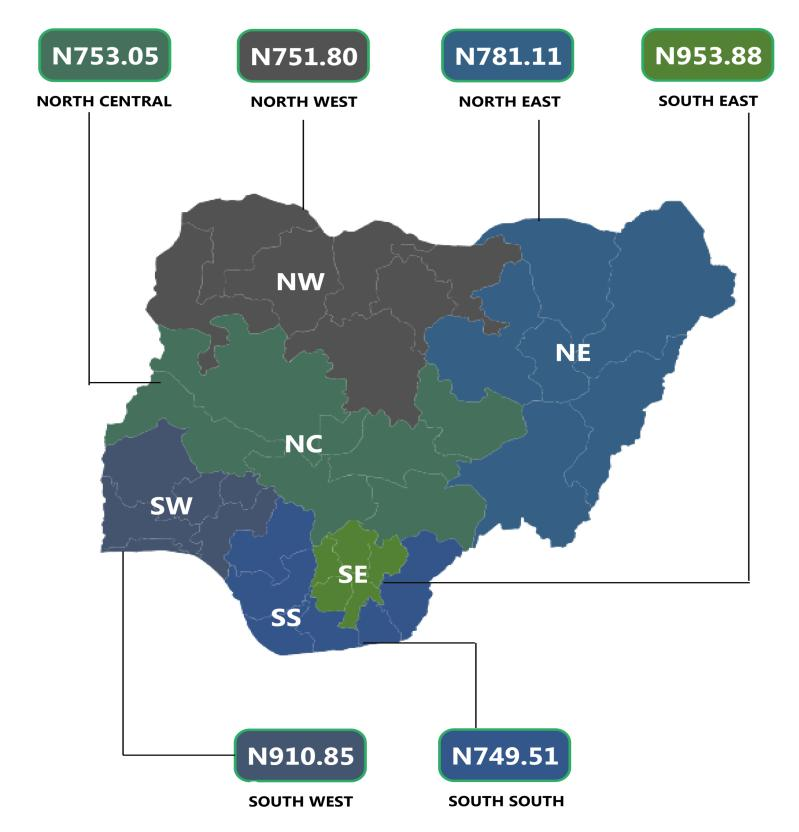
N1017.74 ADAMAWA →

N633.33




Average Kerosene Prices per litre Across Zones






12 Month Average Prices per litre





Average Kerosene Prices per gallon Across States





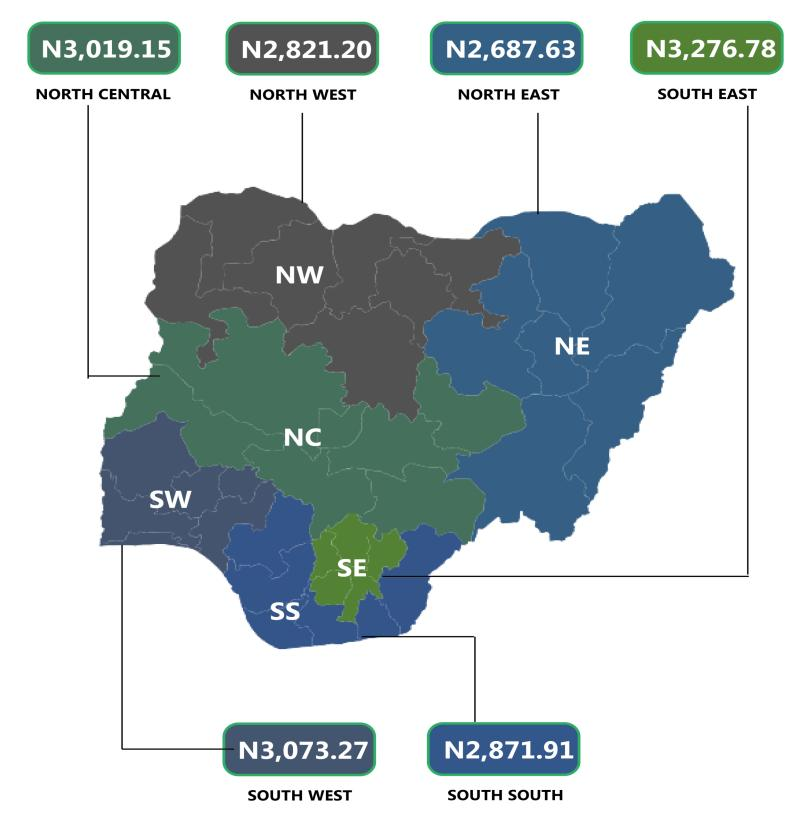
STATES WITH THE HIGHEST AVERAGE PRICES

STATES WITH THE LOWEST AVERAGE PRICES

ABUJA	✓ ► N4,050.00	ZAMFARA 🕕	N2,280.00
ABIA	✓➤ N3,825.00	LAGOS ≺➤	N2,526.32
ENUGU	≺≻ N3.574.52	BENUE <>	N2.566.67


Average Kerosene Prices per gallon Across Zones





12 Month Average Prices per gallon





METHODOLOGY

Fieldwork is done solely by over 700 NBS Staff in all States of the federation supported by supervisors who are monitored by internal and external observers.

Fuel Prices are collected across all the 774 local governments across all States and the FCT from over 10,000 respondents and locations and reflect actual prices households state they actually bought those fuels together with the prices reportedly sold by the fuel suppliers.

The average of all these prices is then reported for each state and the average for the country is the average for the state.

NBS audit team subsequently conducts randomly selected verification of prices recorded.

APPENDIX

HOUSEHOLD KEROSENE PRICE WATCH (PER LITRE)

		Li	tre		
	Average of Aug-21	Average of Jul-22	Average of Aug-22	МоМ У	/oY
NORTH CENTRAL	419.46	761.92	753.05	-1.16	79.53
Abuja	450.00	860.00	912.50	6.10	102.78
Benue	420.83				57.85
Kogi	406.54				72.59
Kwara	449.17				60.30
Nasarawa	407.14				53.51
Niger	380.30	873.61	908.33	3.97	138.84
Plateau	422.22	893.33	739.58	-17.21	75.16
NORTH EAST	412.25	757.14	781.11	3.17	89.48
Adamawa	416.67	695.83	633.33	-8.98	52.00
Bauchi	385.42	700.00	783.33	11.90	103.24
Borno	397.92				101.05
Gombe	447.92	742.86	810.00	9.04	80.84
Taraba	477.08	795.00	800.00	0.63	67.69
Yobe	348.48	833.33	860.00	3.20	146.78
NORTH WEST	354.41	730.67	751.80	2.89	112.13
Jigawa	366.67	690.24	725.76	5.15	97.93
Kaduna	350.00	704.36	715.00	1.51	104.29
Kano	340.63	746.43	748.72	0.31	119.81
Katsina	322.92	753.33	764.81	1.52	136.85
Kebbi	350.00	722.62	779.17	7.83	122.62
Sokoto	375.00	729.17	729.17	0.00	94.44
Zamfara	375.64	768.57	800.00	4.09	112.97
SOUTH EAST	439.58	892.40	953.88	6.89	117.00
Abia	419.44	905.82	966.67	6.72	130.46
Anambra	381.11	702.22	710.00	1.11	86.30
Ebonyi	489.17	946.94	991.67	4.72	102.73
Enugu	494.05	1,003.68	1,017.74	1.40	106.00
Imo	414.13	903.33	1,083.33	19.93	161.59
SOUTH SOUTH	386.92	727.07	749.51	3.09	93.71
Akwa Ibom	409.72	770.83	804.76	4.40	96.42
Bayelsa	255.56	643.06	643.33	0.04	151.74
Cross River	487.50	904.91	950.00	4.98	94.87
Delta	362.78	685.26	680.48	-0.70	87.57
Edo	420.24	703.10	791.03	12.51	88.23
Rivers	385.71	655.24	627.45	-4.24	62.67
SOUTH WEST	398.39	900.90	910.85	1.10	128.63
Ekiti	458.97	989.58	1,026.92	3.77	123.74
Lagos	444.05	860.00	900.00	4.65	102.68
Ogun	402.29	942.59	974.36	3.37	142.20
Ondo	375.64	861.11	839.29	-2.53	123.43
Osun	325.00	949.12	930.39	-1.97	186.27
Оуо	384.38	802.96	794.12	-1.10	106.60
Average	400.01	789.75	809.52	2.50	102.38

HOUSEHOLD KEROSENE PRICE WATCH (PER GALLON)

Gallon

Gallott						
	Average of Aug-21 Aver					
NORTH CENTRAL	1,377.64	2,924.73	3,019.15	3.23	119.15	
Abuja	1,400.00	3,600.00	4,050.00	12.50	189.29	
Benue	1,275.00	2,700.00	2,566.67	-4.94	101.31	
Kogi	1,310.71	2,903.70	3,185.00	9.69	143.00	
Kwara	1,316.00	3,080.00	2,985.00	-3.08	126.82	
Nasarawa	1,399.62	3,016.67	2,993.18	-0.78	113.86	
Niger	1,185.00	2,572.73	2,616.67	1.71	120.82	
Plateau	1,757.14	2,600.00	2,737.50	5.29	55.79	
NORTH EAST	1,293.73	2,597.04	2,687.63	3.49	107.74	
Adamawa	1,375.00	2,620.00	2,615.79	-0.16	90.24	
Bauchi	1,376.25	2,531.25	2,690.00	6.27	95.46	
Borno	1,262.50	2,500.00	2,600.00	4.00	105.94	
Gombe	1,322.50	2,530.00	2,570.00	1.58	94.33	
Taraba	1,365.00	2,676.00	2,750.00	2.77	101.47	
Yobe	1,061.11	2,725.00	2,900.00	6.42	173.30	
NORTH WEST	1,330.72	2,766.22	2,821.20	1.99	112.00	
Jigawa	1,435.71	3,016.67	3,190.91	5.78	122.25	
Kaduna	1,244.44	2,700.00	2,801.82	3.77	125.15	
Kano	1,290.63	2,936.67	3,092.31	5.30	139.60	
Katsina	1,214.29	2,995.00	3,033.33	1.28	149.80	
Kebbi	1,350.00	2,684.62	2,700.00	0.57	100.00	
Sokoto	1,580.00	2,600.00	2,650.00	1.92	67.72	
Zamfara	1,200.00	2,430.57	2,280.00	-6.19	90.00	
SOUTH EAST	1,344.66	3,130.76	3,276.78	4.66	143.69	
Abia	1,468.00	3,158.44	3,825.00	21.10	160.56	
Anambra	1,252.00	3,171.07	3,057.73	-3.57	144.23	
Ebonyi	1,398.75	2,862.50	2,900.00	1.31	107.33	
Enugu	1,426.92	3,500.75	3,574.52	2.11	150.51	
Imo	1,177.63	2,961.05	3,026.67	2.22	157.01	
SOUTH SOUTH	1,235.53	2,767.17	2,871.91	3.79	132.44	
Akwa Ibom	1,346.67	2,562.50	2,750.00	7.32	104.21	
Bayelsa	991.67	2,580.00	2,752.50	6.69	177.56	
Cross River	1,533.16	2,979.17	3,097.31	3.97	102.02	
Delta	1,153.39	2,571.00	2,584.42	0.52	124.07	
Edo	1,423.57	3,085.33	3,161.54	2.47	122.08	
Rivers	964.75	2,825.00	2,885.71	2.15	199.12	
SOUTH WEST	1,363.69	3,186.93	3,073.27	-3.57	125.36	
Ekiti	1,503.57	3,450.00	3,443.33	-0.19	129.01	
Lagos	1,343.33	3,072.22	2,526.32	-17.77	88.06	
Ogun	1,166.38	3,217.31	3,070.45	-4.56	163.25	
Ondo	1,415.83	3,001.92	3,016.15	0.47	113.03	
Osun	1,374.67	3,078.57	3,033.33	-1.47	120.66	
Oyo	1,378.33	3,301.56	3,350.00	1.47	143.05	
					143.03 122.40	
Average	1,325.39	2,886.41	2,947.65	2.12	122.40	

CONTACT



National Bureau of Statistics

Head Office

Plot 762 Independence Avenue, Central Business District, Garki Abuja.

Sunday J. Ichedi

Information Desk

Head, Communication & Public Relations Department (C&PRD) Phone: +2348037051701 sjichedi@nigerianstat.gov.ng

Moses Mathew

Statistical Information Officer

Phone: +2347069071157 matmoses@nigerianstat.gov.ng

Nuhu Joseph Waney II

Chief of Protocol

Phone: +2348037020063 jwnuhu@nigerianstat.gov.ng



@nbs_nigeria



NBSNigeria



Nbs_nigeria

