

National Household Kerosene Price Watch

(JULY 2022)

Report Date: August 2022

Data Source: National Bureau of Statistics (NBS)

CONTENT

Executive Summary ————————————————————————————————————	.————3
Average Kerosene Prices per liter across States ————————————————————————————————————	4
Average Kerosene Prices per liter across Zones ————————————————————————————————————	5
12 Months Average Prices per liter ————————————————————————————————————	6
Average Kerosene Prices per gallon across States ————————————	7
Average Kerosene Prices per gallon across Zones ————————————————————————————————————	8
12 Months Average Prices per gallon ———————————————————————————————————	9
Methodology ————————————————————————————————————	10
Appendix ————————————————————————————————————	11
Contact ———————————————————————————————————	13

EXECUTIVE SUMMARY

The average retail price per litre of Household Kerosene (HHK) paid by consumers in July 2022 was N789.75, indicating an increase of 3.68% compared to N761.69 recorded in June 2022. On a year-on-year basis, the average retail price per litre of the product rose by 98.76% from N397.34 in July 2021.


On state profile analysis, the highest average price per litre in July 2022 was recorded in Enugu with N1,003.68, followed by Ekiti with N989.58 and Osun with N949.12. On the other hand, the lowest price was recorded in Bayelsa with N643.06, followed by Benue with N654.76 and Rivers with N655.24. In addition, analysis by zone showed that the South-West recorded the highest average retail price per litre of Household Kerosene with N900.90, followed by the South-East with N892.40 and North-Central with N761.92, while the South-South recorded the lowest with N727.07.

The average retail price per gallon of Household Kerosene paid by consumers in July 2022 was N2,886.41, showing an increase of 7.98% from N2,673.04 in June 2022. On a year-on-year basis, this increased by 121.60% from N1,302.56 in July 2021.

On state profile analysis, Abuja recorded the highest average retail price per gallon of Household Kerosene with N3,600.00, followed by Enugu with N3,500.75 and Ekiti with N3,450.00. On the other hand, Zamfara recorded the lowest price with N2,430.57, followed by Borno and Gombe with N2,500.00 and N2,530.00 respectively. Analysis by zone showed that the South-West recorded the highest average retail price per gallon of Household Kerosene with N3,186.93, followed by the South-East and North-Central with N3,130.76 and N2,924.73 respectively, while the North-East recorded the lowest with N2,597.04.

Average Kerosene Prices per litre Across States





STATES WITH THE HIGHEST AVERAGE PRICES

STATES WITH THE LOWEST AVERAGE PRICES

ENUGU **N1,003.68**

BAYELSA → N643.06

EKITI → N989.58

BENUE → N654.76

OSUN **→** N949.12

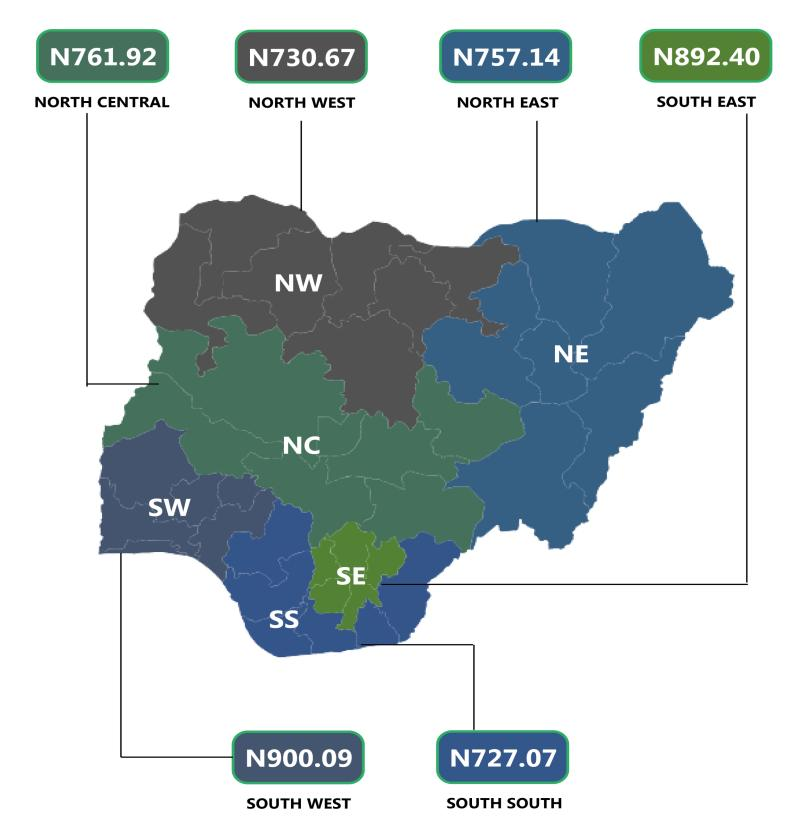
RIVERS

→ N655.24



Average Kerosene Prices per litre Across Zones






- JULY 2022


12 Month Average Prices per litre

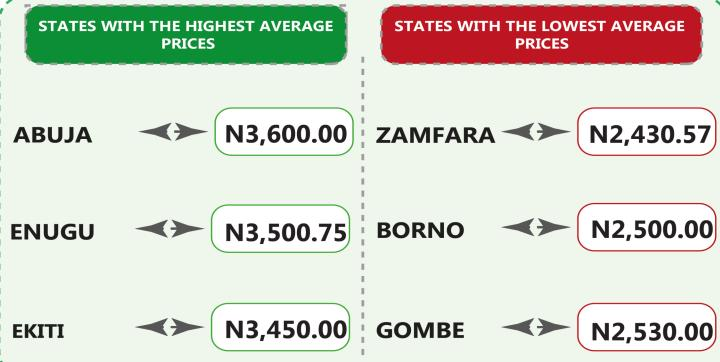




Average Kerosene Prices per gallon Across States

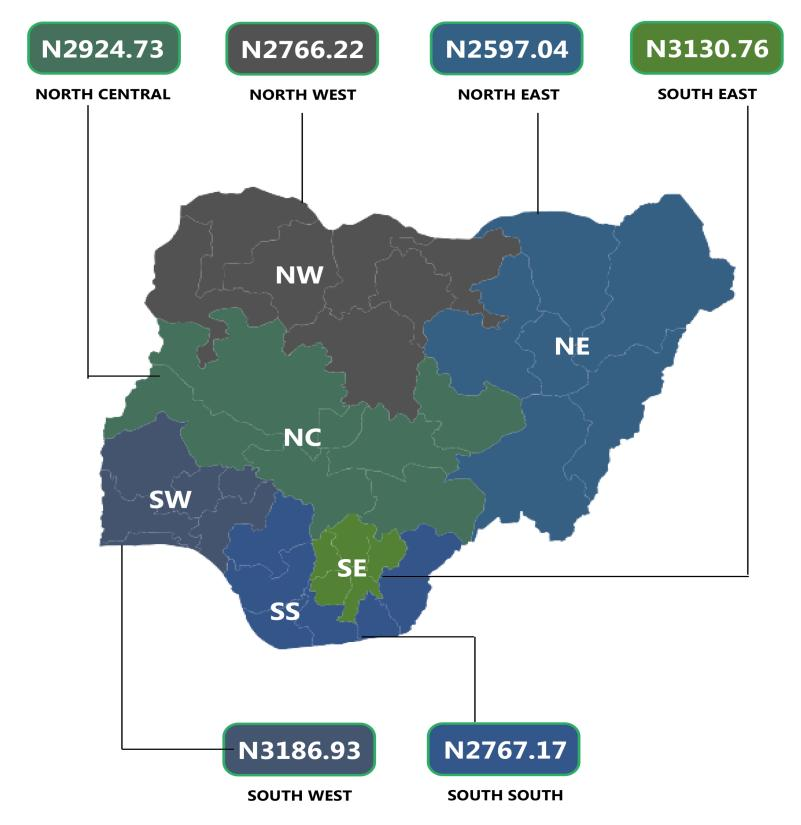






Average Kerosene Prices per gallon Across Zones






- JULY 2022

12 Month Average Prices per gallon





METHODOLOGY

Fieldwork is done solely by over 700 NBS Staff in all States of the federation supported by supervisors who are monitored by internal and external observers.

Fuel Prices are collected across all the 774 local governments across all States and the FCT from over 10,000 respondents and locations and reflect actual prices households state they actually bought those fuels together with the prices reportedly sold by the fuel suppliers.

The average of all these prices is then reported for each state and the average for the country is the average for the state.

NBS audit team subsequently conducts randomly selected verification of prices recorded.

APPENDIX

HOUSEHOLD KEROSENE PRICE WATCH (PER LITRE)

Litre

NORTH CENTRAL 410.48 729.80 761.92 4.40 Abuja 425.67 850.00 860.00 1.18 Benue 452.08 650.15 654.76 0.71 Kogi 396.15 704.17 695.83 -1.18 Kwara 400.00 629.63 690.59 9.68 Nasarawa 440.00 618.06 665.28 7.64 Niger 338.64 821.21 873.61 6.38 Plateau 420.83 835.42 893.33 6.93	95.61 102.04 44.83 75.65 72.65 51.20 157.98 112.28
Abuja 425.67 850.00 860.00 1.18 Benue 452.08 650.15 654.76 0.71 Kogi 396.15 704.17 695.83 -1.18 Kwara 400.00 629.63 690.59 9.68 Nasarawa 440.00 618.06 665.28 7.64 Niger 338.64 821.21 873.61 6.38 Plateau 420.83 835.42 893.33 6.93	102.04 44.83 75.65 72.65 51.20 157.98
Benue 452.08 650.15 654.76 0.71 Kogi 396.15 704.17 695.83 -1.18 Kwara 400.00 629.63 690.59 9.68 Nasarawa 440.00 618.06 665.28 7.64 Niger 338.64 821.21 873.61 6.38 Plateau 420.83 835.42 893.33 6.93	44.83 75.65 72.65 51.20 157.98
Kogi 396.15 704.17 695.83 -1.18 Kwara 400.00 629.63 690.59 9.68 Nasarawa 440.00 618.06 665.28 7.64 Niger 338.64 821.21 873.61 6.38 Plateau 420.83 835.42 893.33 6.93	75.65 72.65 51.20 157.98
Kwara 400.00 629.63 690.59 9.68 Nasarawa 440.00 618.06 665.28 7.64 Niger 338.64 821.21 873.61 6.38 Plateau 420.83 835.42 893.33 6.93	72.65 51.20 157.98
Nasarawa 440.00 618.06 665.28 7.64 Niger 338.64 821.21 873.61 6.38 Plateau 420.83 835.42 893.33 6.93	51.20 157.98
Niger 338.64 821.21 873.61 6.38 Plateau 420.83 835.42 893.33 6.93	157.98
Plateau 420.83 835.42 893.33 6.93	
	<u>112</u> .28
NORTH EAST 400.53 750.42 757.14 0.90	89.03
Adamawa 316.67 700.00 695.83 -0.60	119.74
Bauchi 397.92 700.00 700.00 0.00	75.92
Borno 375.93 750.00 775.83 3.44	106.38
Gombe 424.58 760.00 742.86 -2.26	74.96
Taraba 491.67 812.50 795.00 -2.15	61.69
Yobe 396.43 780.00 833.33 6.84	110.21
NORTH WEST 382.22 706.16 730.67 3.47	91.17
Jigawa 457.41 625.00 690.24 10.44	50.90
Kaduna 423.33 653.33 704.36 7.81	66.38
Kano 340.63 738.89 746.43 1.02	119.13
Katsina 364.58 710.71 753.33 6.00	106.63
Kebbi 350.00 716.67 722.62 0.83	106.46
Sokoto 395.83 727.08 729.17 0.29	84.21
Zamfara 343.75 771.43 768.57 -0.37	123.58
SOUTH EAST 439.58 846.64 892.40 5.41	103.01
Abia 444.79 819.05 905.82 10.59	103.65
Anambra 388.10 674.44 702.22 4.12	80.94
Ebonyi 520.83 916.67 946.94 3.30	81.81
Enugu 435.42 961.11 1003.68 4.43	130.51
Imo 408.77 861.91 903.33 4.81	120.99
SOUTH SOUTH 383.75 687.81 727.07 5.71	89.46
Akwa Ibom 416.67 722.22 770.83 6.73	85.00
Bayelsa 241.67 641.67 643.06 0.22	166.09
Cross River 439.58 824.56 904.91 9.74	105.86
Delta 392.26 675.00 685.26 1.52	74.69
Edo 411.54 645.00 703.10 9.01	70.85
Rivers 400.79 618.42 655.24 5.95	63.49
SOUTH WEST 374.86 878.05 900.90 2.60	140.33
Ekiti 415.28 926.47 989.58 6.81	138.29
Lagos 371.93 807.96 860.00 6.44	131.23
Ogun 377.78 961.54 942.59 -1.97	149.51
Ondo 341.67 866.67 861.11 -0.64	152.03
Osun 376.67 913.10 949.12 3.95	151.98
Oyo 365.83 792.59 802.96 1.31	119.49
Grand Total 397.34 761.69 789.75 3.68	

HOUSEHOLD KEROSENE PRICE WATCH (PER GALLON)

Gallon

	Average of Ivil 21	Average of him 22	Average of Ivil 22	N/-N/	VeV
NODTH CENTRAL	1 -			MoM	YoY 111.37
NORTH CENTRAL	1,383.69	2,623.12	2,924.73	11.50	
Abuja	1,480.00	3590.00			143.24
Benue	1,300.00	2400.00		_	107.69
Kogi	1,248.33	2400.00			132.61
Kwara	1,440.00	2500.00		_	113.89
Nasarawa	1,417.73	2681.82			112.78
Niger	1,243.50	2390.00		_	106.89
Plateau	1,556.25	2400.00			67.07
NORTH EAST	1,252.25	2,428.33	2,597.04	6.95	107.39
Adamawa	1,240.00	2600.00		_	111.29
Bauchi	1,325.63	2500.00		_	90.95
Borno	1,305.56	2300.00			91.49
Gombe	1,303.75	2400.00			94.06
Taraba	1,258.57	2420.00	2676.00	10.58	112.62
Yobe	1,080.00	2350.00			152.31
NORTH WEST	1,312.49	2,633.32	2,766.22	5.05	110.76
Jigawa	1,277.78	2542.31	3016.67	18.66	136.09
Kaduna	1,433.33	2675.00	2700.00	0.93	88.37
Kano	1,290.63	2540.63	2936.67	15.59	127.54
Katsina	1,214.29	3000.00	2995.00	-0.17	146.65
Kebbi	1,350.00	2653.85	2684.62	1.16	98.86
Sokoto	1,350.00	2592.86	2600.00	0.28	92.59
Zamfara	1,271.43	2428.57	2430.57	0.08	91.17
SOUTH EAST	1,259.75	2,851.52	3,130.76	9.79	148.52
Abia	1,404.55	2973.33	3158.44	6.23	124.87
Anambra	1,268.71	3017.33	3171.07	5.10	149.94
Ebonyi	1,206.07	2435.71	2862.50	17.52	137.34
Enugu	1,310.67	3178.33	3500.75	10.14	167.10
Imo	1,108.75	2652.89	2961.05	11.62	167.06
SOUTH SOUTH	1,229.09	2,549.80	2,767.17	8.52	125.14
Akwa Ibom	1,303.46	2577.78	2562.50	-0.59	96.59
Bayelsa	1,088.46	2482.14	2580.00	3.94	137.03
Cross River	1,415.28	2533.33	2979.17	17.60	110.50
Delta	1,166.55	2529.17	2571.00	1.65	120.39
Edo	1,319.23	2616.07	3085.33	17.94	133.87
Rivers	1,081.58	2560.29	2825.00	10.34	161.19
SOUTH WEST	1,355.77	2,996.86	3,186.93	6.34	135.06
Ekiti	1,591.67	3014.06	3450.00	14.46	116.75
Lagos	1,296.47	2902.78	3072.22	5.84	136.97
Ogun	1,278.13	3118.75			151.72
Ondo	1,314.64	2823.00			128.35
Osun	1,400.36				119.84
Oyo	1,253.33	3136.07			163.42
Grand Total	1302.56				121.60
	1001.00	20,0.04	2000.72		

CONTACT



National Bureau of Statistics

Head Office

Plot 762 Independence Avenue, Central Business District, Garki Abuja.

Sunday J. Ichedi

Information Desk

Head, Communication & Public Relations Department (C&PRD) Phone: +2348037051701 sjichedi@nigerianstat.gov.ng

Moses Mathew

Statistical Information Officer

Phone: +2347069071157 matmoses@nigerianstat.gov.ng

Nuhu Joseph Waney II

Chief of Protocol

Phone: +2348037020063 jwnuhu@nigerianstat.gov.ng



@nbs_nigeria



NBSNigeria



Nbs_nigeria

