

National Household Kerosene Price Watch

(JUNE 2022)

Report Date: July 2022

Data Source: National Bureau of Statistics (NBS)

CONTENT

Executive Summary	3
Average Kerosene Prices per liter across States ————————————————————————————————————	-——4
Average Kerosene Prices per liter across Zones ————————————————————————————————————	———5
12 Months Average Prices per liter ————————————————————————————————————	———6
Average Kerosene Prices per gallon across States ————————————————————————————————————	———7
Average Kerosene Prices per gallon across Zones ————————————————————————————————————	———8
12 Months Average Prices per gallon ———————————————————————————————————	9
Methodology ————————————————————————————————————	-——10
Appendix	-——11
Contact	-——13

EXECUTIVE SUMMARY

The average retail price per litre of Household Kerosene (HHK) paid by consumers in June 2022 increased by 12.09% on a month-on-month basis from N679.54 in May 2022 to N761.69 in June 2022. On a year-on-year basis, the average retail price per litre rose by 105.70% from N370.29 in June 2021.

The state profile analysis showed that the highest average price per litre in June 2022 was recorded in Ogun with N961.54, followed by Enugu with N961.11 and Ekiti with N926.47. On the other hand, the lowest price was recorded in Nasarawa with N618.06, followed by Rivers with N618.42 and Jigawa with N625.00. In addition, South-West recorded the highest average retail price per litre of Household Kerosene with N878.05, followed by South-East with N 846.64 and North-East with N750.42, while the South-South recorded the lowest with N687.81.

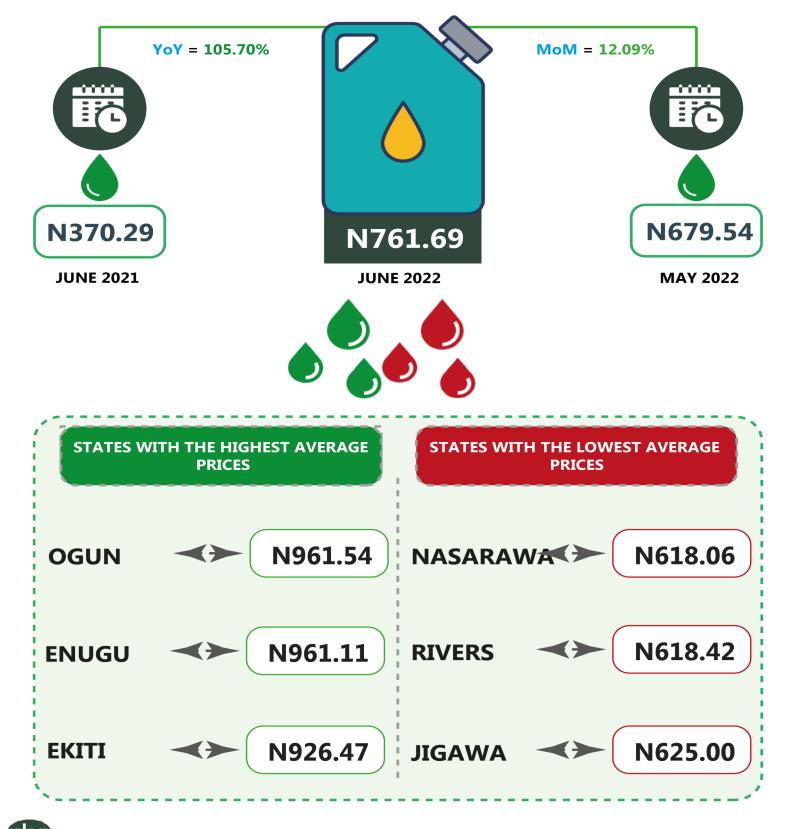
The average retail price per gallon of Household Kerosene paid by consumers increased by 13.35% on a month-on-month basis from N2,358.30 in May 2022 to N2673.04 in June 2022. On a year-on year basis, this increased by 112.97% from N1,255.15 in June 2021.

On state profile analysis, Abuja recorded the highest average retail price with N3590.00, followed by Enugu with N3178.33 and Oyo with N3136.07. On the other hand, Borno recorded the lowest price with N2300.00, followed by Yobe and Niger with N2,350.00 and N2,390.00, respectively. Analysis by zone showed that South-West recorded the highest average retail price per gallon of Household Kerosene with N2,996.86, followed by South-East and North-West with N2,851.52 and N2,633.32 respectively, while the North-East recorded the lowest with N2,428.33.

3

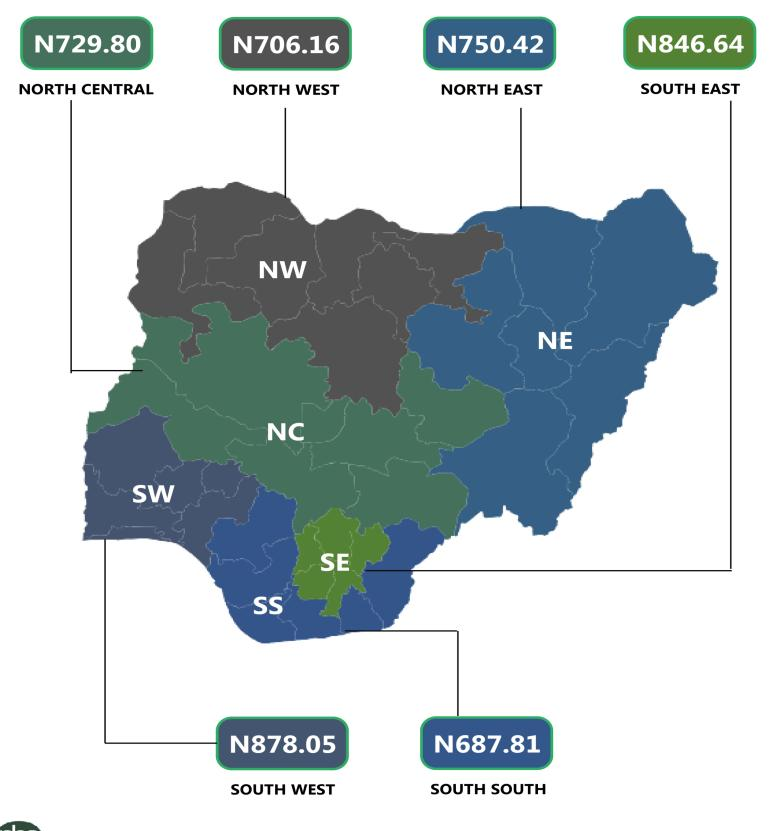
Average Kerosene Prices per litre Across States






Average Kerosene Prices per litre Across Zones





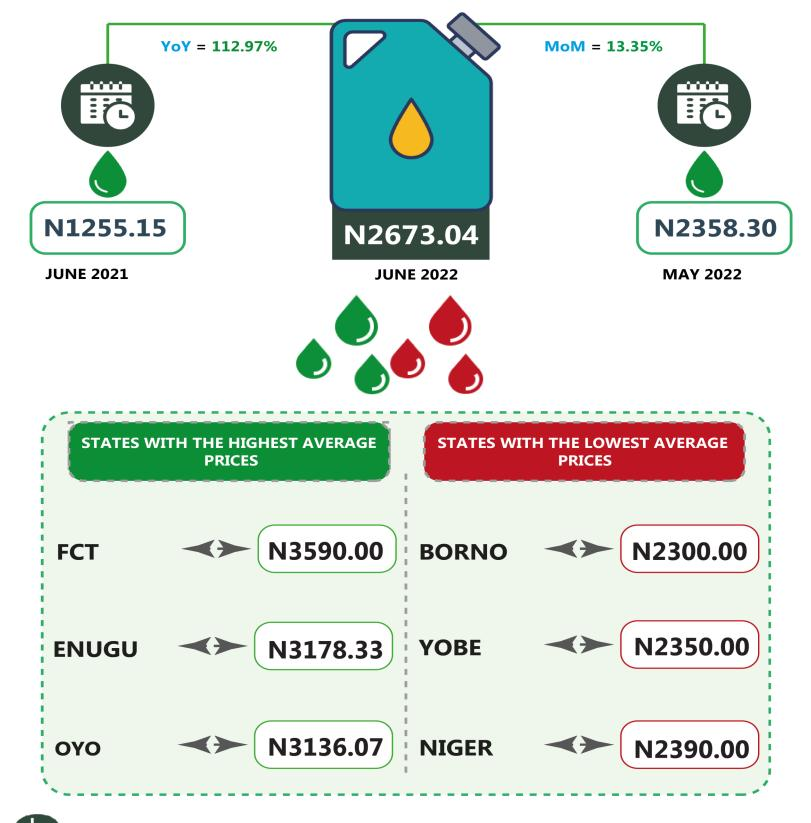
12 Month Average Prices per litre

NATIONAL BUREAU OF STATISTICS



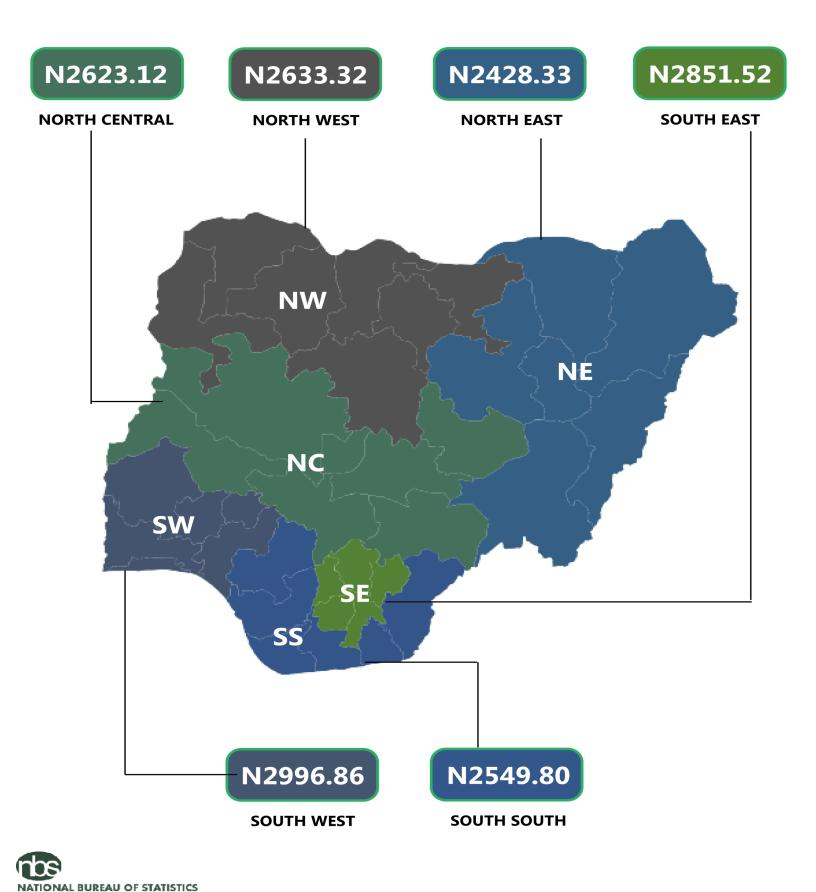
Average Kerosene Prices per gallon Across States





Average Kerosene Prices per gallon Across Zones

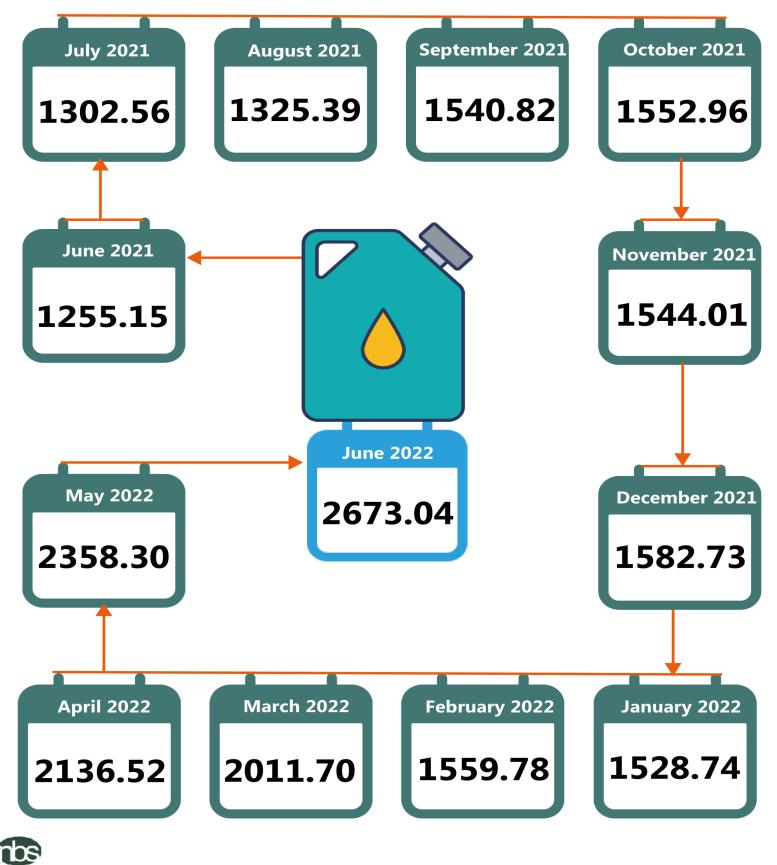




8



12 Month Average Prices per gallon



METHODOLOGY

Fieldwork is done solely by over 700 NBS Staff in all States of the federation supported by supervisors who are monitored by internal and external observers.

Fuel Prices are collected across all the 774 local governments across all States and the FCT from over 10,000 respondents and locations and reflect actual prices households state they actually bought those fuels together with the prices reportedly sold by the fuel suppliers.

The average of all these prices is then reported for each state and the average for the country is the average for the state.

NBS audit team subsequently conducts randomly selected verification of prices recorded.

APPENDIX

	Litre				
	Average of Jun-21	Average of May-22	Average of Jun-22	МоМ	YoY
NORTH CENTRAL	375.00	668.78	729.80	9.12	94.62
Abuja	333.33	700.00	850.00	21.43	155.00
Benue	434.58	664.58	650.15	-2.17	49.60
Kogi	375.00	618.89	704.17	13.78	87.78
Kwara	344.45	611.11	629.63	3.03	82.80
Nasarawa	393.59	603.33	618.06	2.44	57.03
Niger	347.73	775.00	821.21	5.96	136.17
Plateau	396.30			17.90	110.81
NORTH EAST	383.58	632.06	750.42	18.73	95.64
Adamawa	350.00		700.00		100.00
Bauchi	422.22				65.79
Borno	357.57				109.75
Gombe	333.33				128.00
Taraba	488.33				66.38
Yobe	350.00			29.70	122.86
NORTH WEST	346.81	647.66	706.16	9.03	103.62
Jigawa	401.04				55.84
Kaduna	343.33				90.29
					111.11
Kano	350.00				127.63
Katsina	312.22				
Kebbi	350.00				104.76
Sokoto	358.33				102.91
Zamfara	312.74				146.67
SOUTH EAST	420.40	773.09	846.64	9.51	101.39
Abia	413.33				98.16
Anambra	347.92				93.85
Ebonyi	478.33			6.45	91.64
Enugu	465.69				106.39
Imo	396.74			7.51	117.25
SOUTH SOUTH	349.10	640.13	687.81	7.45	97.02
Akwa Ibom	372.73				93.77
Bayelsa	224.36	558.06	641.67	14.98	186.00
Cross River	406.14	708.70	824.56	16.35	103.02
Delta	341.67	609.76	675.00	10.70	97.56
Edo	397.62	679.41	645.00	-5.06	62.21
Rivers	352.10	618.18	618.42	0.04	75.64
SOUTH WEST	358.34	738.19	878.05	18.95	145.04
Ekiti	385.30	791.67	926.47	17.03	140.46
Lagos	366.67	655.83	807.96	23.20	120.35
Ogun	362.22	711.54	961.54	35.14	165.46
Ondo	333.33	795.45	866.67	8.95	160.00
Osun	360.83	735.09	913.10	24.22	153.05
Оуо	341.67	739.58	792.59	7.17	131.98
Grand Total	370.29	679.54	761.69	12.09	105.70

HOUSEHOLD KEROSENE PRICE WATCH (PER LITRE)

11

HOUSEHOLD KEROSENE PRICE WATCH (PER GALLON)

		Gallon			
	Average of Jun-21	Average of May-22	Average of Jun-22	МоМ	ΥοΥ
NORTH CENTRAL	1,331.06	2,309.76	2,623.12	13.57	97.07
Abuja	1326.50	3050.00	3590.00	17.70	170.64
Benue	1283.33	2142.86	2400.00	12.00	87.01
Kogi	1322.08	1920.00	2400.00	25.00	81.53
Kwara	1285.71	2757.14	2500.00	-9.33	94.44
Nasarawa	1301.43	2183.33	2681.82	22.83	106.07
Niger	1399.50	2040.00	2390.00	17.16	70.78
Plateau	1398.89	2075.00	2400.00	15.66	71.56
NORTH EAST	1,178.38	2,126.90	2,428.33	14.17	106.07
Adamawa	1020.00	2154.29	2600.00	20.69	154.90
Bauchi	1126.11	2166.67	·		122.00
Borno	1158.89				98.47
Gombe	1312.50				82.86
Taraba	1267.78				90.89
Yobe	1185.00				98.31
NORTH WEST	1,353.51	2,390.86	2,633.32	10.14	94.55
Jigawa	1407.14		-		80.67
Kaduna	1407.14				90.73
Kano	1377.78				84.40
Katsina	1383.33				116.87
Kebbi	1383.33				89.56
Sokoto	1233.33				110.23
Zamfara	1270.50				91.15
SOUTH EAST	1,246.86	2,548.07	2,851.52	11.91	128.70
Abia	1156.92				157.00
Anambra	1214.63				148.42
Ebonyi	1342.50				81.43
Enugu	1341.00				137.01
Imo	1179.26				124.96
SOUTH SOUTH	1,145.28	2,252.63	2,549.80	13.19	122.64
Akwa Ibom	1280.45				101.32
Bayelsa	990.00				150.72
Cross River	1314.74	2644.12	2533.33		92.69
Delta	1068.27	2191.67	2529.17	15.40	136.75
Edo	1141.54	2133.33	2616.07	22.63	129.17
Rivers	1076.67	2060.00	2560.29	24.29	137.80
SOUTH WEST	1,245.39	2,555.89	2,996.86	17.25	140.64
Ekiti	1406.11	2542.86	3014.06	18.53	114.35
Lagos	1273.53	2464.71	2902.78	17.77	127.93
Ogun	1242.00	2795.00	3118.75	11.58	151.11
Ondo	1186.36	2355.83	2823.00	19.83	137.95
Osun	1134.00	2914.29	2986.50	2.48	163.36
Оуо	1230.31	2262.67	3136.07	38.60	154.90
Grand Total	1255.15	2358.3	2673.04	13.35	112.97

CONTACT



National Bureau of Statistics Head Office

Plot 762 Independence Avenue, Central Business District, Garki Abuja. Sunday J. Ichedi Information Desk

Head, Communication & Public Relations Department (C&PRD) Phone: +2348037051701 sjichedi@nigerianstat.gov.ng Moses Mathew Statistical Information Officer

Phone: +2347069071157 matmoses@nigerianstat.gov.ng Nuhu Joseph Waney II Chief of Protocol

Phone: +2348037020063 jwnuhu@nigerianstat.gov.ng



f

NBSNigeria



Nbs_nigeria

