

National Household Kerosene Price Watch

(MARCH 2022)

Report Date: April 2022

Data Source: National Bureau of Statistics (NBS)

CONTENT

Executive Summary	3
Average Kerosene Prices per liter across States ————————————————————————————————————	-——4
Average Kerosene Prices per liter across Zones ————————————————————————————————————	———5
12 Months Average Prices per liter ————————————————————————————————————	———6
Average Kerosene Prices per gallon across States ————————————————————————————————————	7
Average Kerosene Prices per gallon across Zones ————————————————————————————————————	———8
12 Months Average Prices per gallon ———————————————————————————————————	9
Methodology ————————————————————————————————————	-——10
Appendix	-——11
Contact	-——13

EXECUTIVE SUMMARY

The average retail price per litre of Household Kerosene (HHK) paid by consumers in March 2022 stood at ₦564.55 from ₦450.66 in February 2022, this shows an increase of 25.27 percent on monthon-month analysis. However, year-on-year comparison showed that the average price per litre increased by 56.26 percent from ₦361.29 in March 2021.

The state profile showed that the highest average price per litre in March 2022 was recorded was Ebonyi with \$700.00 followed by Kaduna with \$687.50 and Ekiti with \$666.67. On the other hand, the state with the lowest average price per litre was Kano with \$426.67, followed by Borno with \$431.25 and Kebbi with \$446.67.

Furthermore, the average retail price per litre of Household Kerosene by zone showed that South-West recorded the highest with ₩623.49 followed by South-East with ₦ 614.89 and South-South with ₦580.80, while the zone with the lowest average retail price was the North-West with ₦502.50.

The average price per gallon of Household Kerosene paid by consumers increased to ₦2011.70 in March 2022 from ₦1559.78 in February 2022, indicating an increase in average retail price by 28.97 percent on month-on-month basis. However, the price per gallon of kerosene increased by 62.65 percent from ₦1236.86 in March, 2021.


State analysis shows that Jigawa state recorded the highest average retail price with ₩2265.38 followed by Ebonyi with ₩2200.00 and Anambra with ₩2185.00. Conversely, Kogi recorded the lowest price with ₩1690.59 followed by Abuja and Sokoto with ₩1800.00 and ₩1900.00, respectively.

In addition, the average retail price per gallon of Household Kerosene by zones shows that the average retail price was highest in the South-West with \aleph 2057.83 followed by South-East and North-West with \aleph 2063.35 and \aleph 2028.62 respectively while the North-Central Zone recorded the lowest average price with \aleph 1975.56.

3

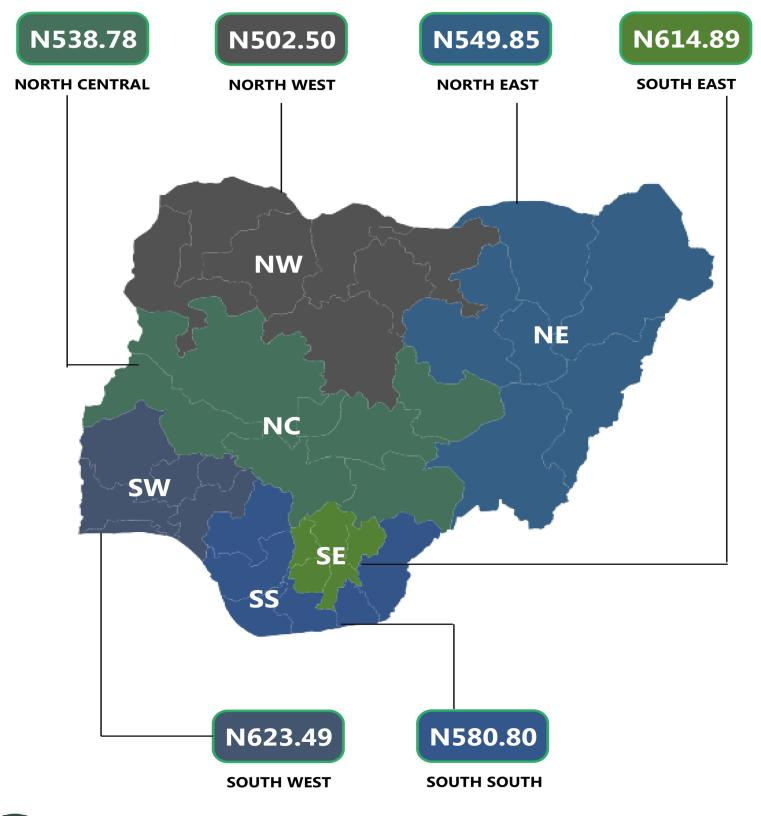
Average Kerosene Prices per litre Across States





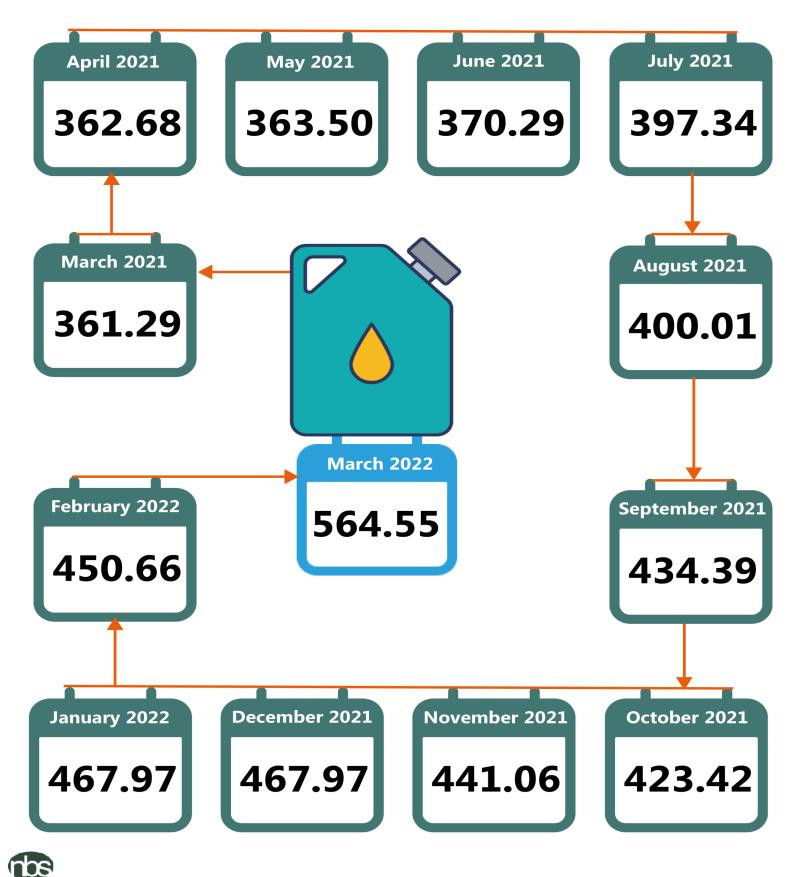
Average Kerosene Prices per litre Across Zones





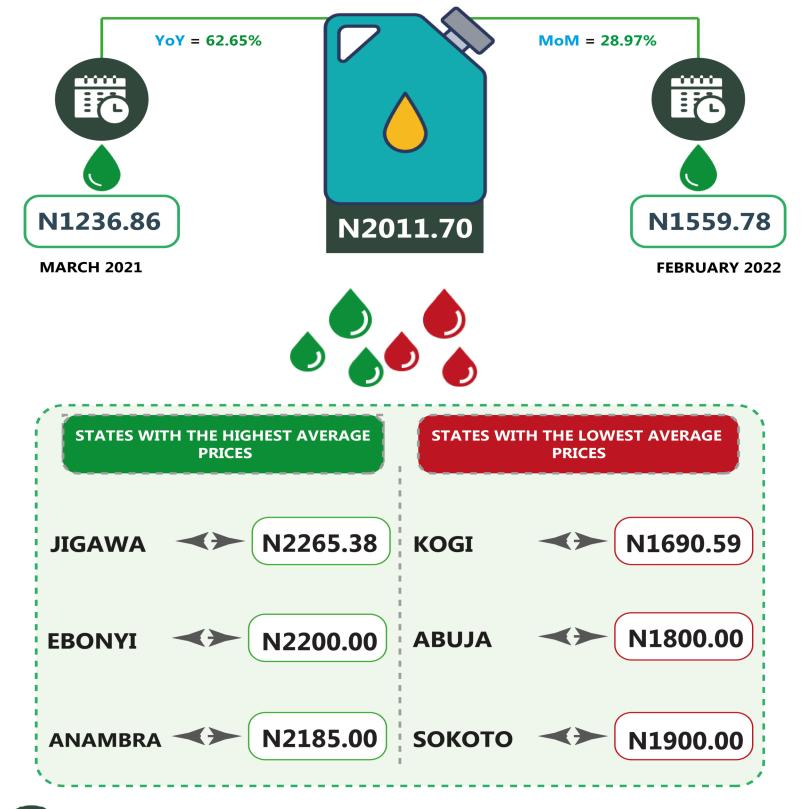


12 Month Average Prices per litre



Average Kerosene Prices per gallon Across States

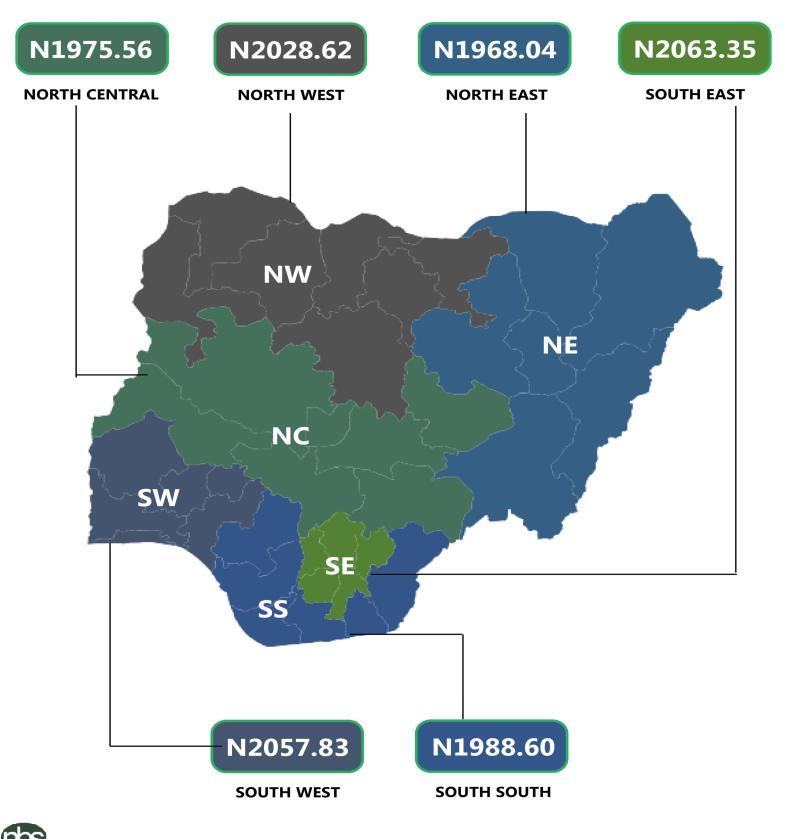




7


Average Kerosene Prices per gallon Across Zones





12 Month Average Prices per gallon





METHODOLOGY

Field work is done solely by over 700 NBS Staff in all States of the federation supported by supervisors who are monitored by internal and external observers.

Fuel Prices are collected across all the 774 local governments across all States and the FCT from over 10,000 respondents and locations and reflect actual prices households state they actually bought those fuels together with the prices reportedly sold by the fuel suppliers.

The average of all these prices is then reported for each state and the average for the country is the average for the state.

NBS audit team subsequently conducts randomly selected verification of prices recorded.

APPENDIX

		EROSENE PRICE W			
	Average of Mar-21 Avera	-	-		
NORTH CENTRAL	365.68	462.05	538.78	16.61	47.34
Abuja	333.33	433.33	466.67	7.69	40.00
Benue	448.15	433.33	500.00	15.38	11.57
Kogi	338.89	499.33	544.44	9.03	60.66
Kwara	348.48	519.05	605.83	16.72	73.85
Nasarawa	358.72	430.95	551.52	27.98	53.75
Niger	339.58	483.33	536.36	10.97	57.95
Plateau	392.59	435.00	566.67	30.27	44.34
NORTH EAST	384.79	441.94	549.85	24.42	42.90
Adamawa	383.33	438.89	555.56	26.58	44.93
Bauchi	382.22	470.00	572.92	21.90	49.89
Borno	384.85	375.56	431.25	14.83	12.06
Gombe	395.24	483.33	566.67	17.24	43.37
Taraba	466.67	529.67	615.19	16.15	31.83
Yobe	296.43	354.17	557.50	57.41	88.07
NORTH WEST	346.48	360.46	502.50	39.41	45.03
Jigawa	350.00	326.39	466.67	42.98	33.33
Kaduna	340.28	383.33	687.50	79.35	102.04
Kano	384.75	350.00	426.67	21.90	10.89
Katsina	318.33	403.33	566.67	40.50	78.01
Kebbi	365.33	351.67	446.67	27.01	22.26
Sokoto	333.33	340.14	466.67	37.20	40.00
Zamfara	333.33	368.33	456.67	23.98	37.00
SOUTH EAST	409.12	522.15	614.89	17.76	50.29
Abia	380.39	500.00	573.33	14.67	50.72
Anambra	369.05	484.44	520.00	7.34	40.90
Ebonyi	450.00	607.14	700.00	15.29	55.56
Enugu	447.55	524.17	624.85	19.21	39.62
Imo	398.61	495.00	656.25	32.58	64.63
SOUTH SOUTH	332.53	463.00	580.80	25.44	74.66
Akwa Ibom	386.36	500.00	591.67	18.33	53.14
Bayelsa	250.00	290.44	566.67	95.10	126.67
Cross River	363.89	593.75	604.65	1.84	66.16
Delta	336.31	478.89	605.00	26.33	79.90
Edo	332.78	495.24	548.81	10.82	64.92
Rivers	325.87	419.67	567.98		74.30
SOUTH WEST	338.86	479.45	623.49	30.04	84.00
					60.32
-					
-					
•					
Kano Katsina Kebbi Sokoto Zamfara SOUTH EAST Abia Anambra Ebonyi Enugu Imo SOUTH SOUTH Akwa Ibom Bayelsa Cross River Delta Edo	384.75 318.33 365.33 333.33 409.12 380.39 369.05 450.00 447.55 398.61 332.53 386.36 250.00 363.89 336.31 332.78	350.00 403.33 351.67 340.14 368.33 522.15 500.00 484.44 607.14 524.17 495.00 463.00 500.00 290.44 593.75 478.89 495.24	426.67 566.67 446.67 456.67 614.89 573.33 520.00 700.00 624.85 656.25 580.80 591.67 566.67 604.65 605.00	21.90 40.50 27.01 37.20 23.98 17.76 14.67 7.34 15.29 19.21 32.58 25.44 18.33 95.10 1.84	10.89 78.01 22.26 40.00 37.00 50.29 50.72 40.90 55.56 39.62 64.63 74.66 53.14 126.67 66.16 79.90 64.92 74.30 84.00

11

HOUSEHOLD KEROSENE PRICE WATCH (PER GALLON)

NORTH CENTRAL Abuja Benue Kogi Kwara Nasarawa Niger Plateau NORTH EAST Adamawa Bauchi Borno Gombe	1,309.55 1,210.00 1,321.43 1,233.93 1,355.56 1,340.38 1,300.00 1,405.56 1,192.10 1,126.67	1,618.05 1,406.67 1,526.67 1,638.33 1,629.17 1,628.46 1,668.18 1,828.89 1,239.07	1,975.56 1,800.00 1,990.63 1,690.59 2,085.71 2,161.36 2,127.27	22.09 27.96 30.39 3.19 28.02 32.72 27.52	50.86 48.76 50.64 37.01 53.86 61.25
Benue Kogi Kwara Nasarawa Niger Plateau NORTH EAST Adamawa Bauchi Borno	1,321.43 1,233.93 1,355.56 1,340.38 1,300.00 1,405.56 1,192.10 1,126.67	1,526.67 1,638.33 1,629.17 1,628.46 1,668.18 1,828.89	1,990.63 1,690.59 2,085.71 2,161.36 2,127.27	30.39 3.19 28.02 32.72	50.64 37.01 53.86
Kogi Kwara Nasarawa Niger Plateau NORTH EAST Adamawa Bauchi Borno	1,233.93 1,355.56 1,340.38 1,300.00 1,405.56 1,192.10 1,126.67	1,638.33 1,629.17 1,628.46 1,668.18 1,828.89	1,690.59 2,085.71 2,161.36 2,127.27	3.19 28.02 32.72	37.01 53.86
Kwara Nasarawa Niger Plateau NORTH EAST Adamawa Bauchi Borno	1,355.56 1,340.38 1,300.00 1,405.56 1,192.10 1,126.67	1,629.17 1,628.46 1,668.18 1,828.89	2,085.71 2,161.36 2,127.27	28.02 32.72	53.86
Nasarawa Niger Plateau NORTH EAST Adamawa Bauchi Borno	1,340.38 1,300.00 1,405.56 1,192.10 1,126.67	1,628.46 1,668.18 1,828.89	2,161.36 2,127.27	32.72	
Niger Plateau NORTH EAST Adamawa Bauchi Borno	1,300.00 1,405.56 1,192.10 1,126.67	1,668.18 1,828.89	2,127.27		61.25
Plateau NORTH EAST Adamawa Bauchi Borno	1,405.56 1,192.10 1,126.67	1,828.89	-	27.52	
NORTH EAST Adamawa Bauchi Borno	1,192.10 1,126.67		4 070 00		63.64
Adamawa Bauchi Borno	1,126.67	1.239.07	1,973.33	7.90	40.40
Bauchi Borno	•	_,,	1,968.04	58.83	65.09
Borno		900.00	1,986.67	120.74	76.33
	1,255.56	1,428.00	2,050.00	43.56	63.27
Gombe	1,181.82	1,240.00	1,905.00	53.63	61.19
	1,322.86	1,254.55	1,957.14	56.00	47.95
Taraba	1,185.71	1,401.88	1,954.44	39.42	64.83
Yobe	1,080.00	1,210.00	1,955.00	61.57	81.02
NORTH WEST	1,377.45	1,591.93	2,028.62	27.43	47.27
Jigawa	1,357.69	1,934.62	2,265.38	17.10	66.86
Kaduna	1,254.17	1,477.78	2,071.43	40.17	65.16
Kano	1,440.00	1,808.33	1,930.00	6.73	34.03
Katsina	1,631.82	1,620.00	2,062.50	27.31	26.39
Kebbi	1,592.31	1,425.00	1,952.31	37.00	22.61
Sokoto	1,120.00	1,350.00	1,900.00	40.74	69.64
Zamfara	1,246.15	1,527.78	2,018.75	32.14	62.00
SOUTH EAST	1,209.74	1,614.80	2,063.35	27.78	70.56
Abia	1,219.23	1,435.63	1,942.86	35.33	59.35
Anambra	1,168.33	1,513.50	2,185.00	44.37	87.02
Ebonyi	1,231.25	1,807.86	2,200.00	21.69	78.68
Enugu	1,232.14	1,935.95	2,067.50	6.79	67.80
Imo	1,197.73	1,381.05	1,921.39	39.12	60.42
SOUTH SOUTH	1,077.91	1,671.49	1,988.60	18.97	84.49
Akwa Ibom	1,167.73	1,786.50	2,035.42	13.93	74.31
Bayelsa	907.27	1,769.23	2,100.00	18.70	131.46
Cross River	1,180.83	1,802.33	1,920.88	6.58	62.67
Delta	958.96	1,280.77	1,949.29	52.20	103.27
Edo	1,265.42	1,608.85	2,023.21	25.76	59.89
Rivers	987.22	1,781.25	1,902.78	6.82	92.74
SOUTH WEST	1,214.36	1,617.44	2,057.83	27.23	69.46
Ekiti	1,355.88	1,813.33	2,000.00	10.29	47.51
Lagos	1,283.00	1,539.06	2,112.50	37.26	64.65
Ogun	1,128.33	1,607.00	2,102.00	30.80	86.29
Ondo	1,288.67	1,619.62	2,069.23	27.76	60.57
Osun	1,100.53	1,643.33	2,155.56	31.17	95.87
Оуо	1,129.72	1,482.31	1,907.69	28.70	68.86
Grand Total	1,236.86	1,559.78	2,011.70	28.97	62.65

CONTACT



National Bureau of Statistics Head Office

Plot 762 Independence Avenue, Central Business District, Garki Abuja. Sunday J. Ichedi Information Desk

Head, Communication & Public Relations Department (C&PRD) Phone: +2348037051701 sjichedi@nigerianstat.gov.ng Moses Mathew Statistical Information Officer

Phone: +2347069071157 matmoses@nigerianstat.gov.ng Nuhu Joseph Waney II Chief of Protocol

Phone: +2348037020063 jwnuhu@nigerianstat.gov.ng



f

NBSNigeria



Nbs_nigeria

