

National Household Kerosene Price Watch

(SEPTEMBER 2022)

Report Date: October 2022

Data Source: National Bureau of Statistics (NBS)

CONTENT

Executive Summary ————————————————————————————————————	.————3
Average Kerosene Prices per liter across States ————————————————————————————————————	4
Average Kerosene Prices per liter across Zones ————————————————————————————————————	5
12 Months Average Prices per liter ————————————————————————————————————	6
Average Kerosene Prices per gallon across States ————————————	7
Average Kerosene Prices per gallon across Zones ————————————————————————————————————	8
12 Months Average Prices per gallon ———————————————————————————————————	9
Methodology ————————————————————————————————————	10
Appendix ————————————————————————————————————	11
Contact ———————————————————————————————————	13

EXECUTIVE SUMMARY

The average retail price per litre of Household Kerosene (HHK) paid by consumers in September 2022 was N947.30, indicating an increase of 17.02% compared to N809.52 recorded in August 2022. On a year-on-year basis, the average retail price per litre of the product rose by 118.08% from N434.39 in September 2021.


On state profile analysis, the highest average price per litre in September 2022 was recorded in Enugu with N1,272.50, followed by Ebonyi with N1,263.89 and Cross River with N1,187.50. On the other hand, the lowest price was recorded in Rivers with N686.27, followed by Bayelsa with N715.15 and Nasarawa with N735.29. In addition, analysis by zone showed that the South-East recorded the highest average retail price per litre of Household Kerosene with N1,128.28, followed by the South-West with N1,068.18, while the North-West recorded the lowest with N868.89.

The average retail price per gallon of Household Kerosene paid by consumers in September 2022 was N3,236.27, showing an increase of 9.79% from N2,947.65 in August 2022. On a year-on-year basis, this increased by 110.04% from N1,540.82 in September 2021.

On state profile analysis, Abuja recorded the highest average retail price per gallon of Household Kerosene with N4,200.00, followed by Abia with N4,078.57 and Enugu with N4,052.38. On the other hand, Borno recorded the lowest price with N2,500.00, followed by Zamfara and Delta with N2,555.56 and N2,576.92 respectively. Analysis by zone showed that the South-East recorded the highest average retail price per gallon of Household Kerosene with N3,607.38, followed by the South-West with N3,468.42, while the North-East recorded the lowest with N2,803.96.

Average Kerosene Prices per litre Across States





STATES WITH THE HIGHEST AVERAGE PRICES

STATES WITH THE LOWEST AVERAGE

ENUGU → N1,272.50

RIVERS → N686.27

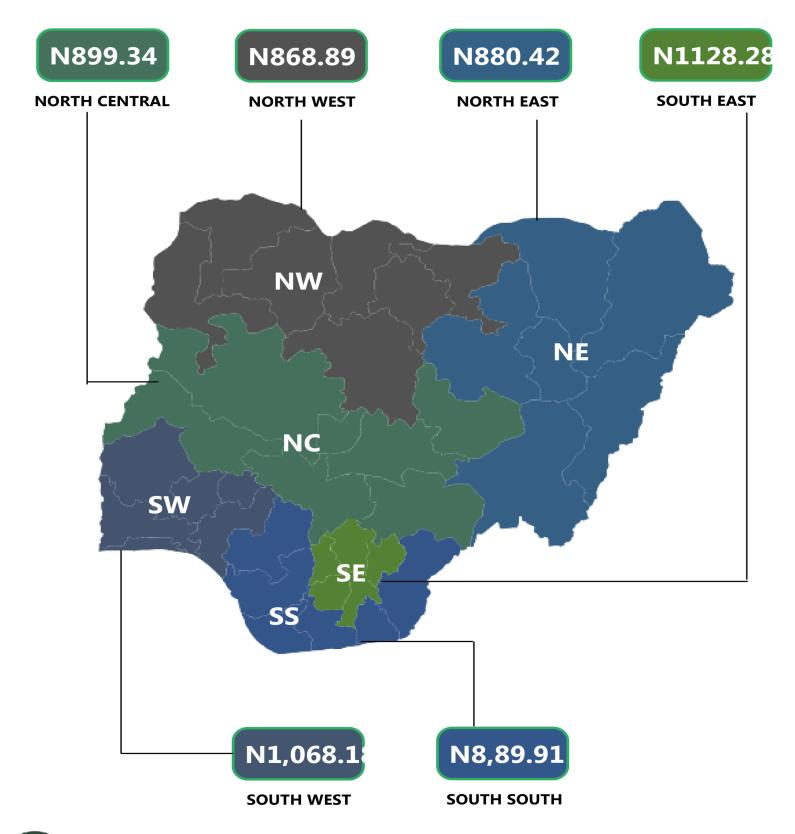
EBONYI → N1,263.89

BAYELSA N715.15

NASARAWA N735.29

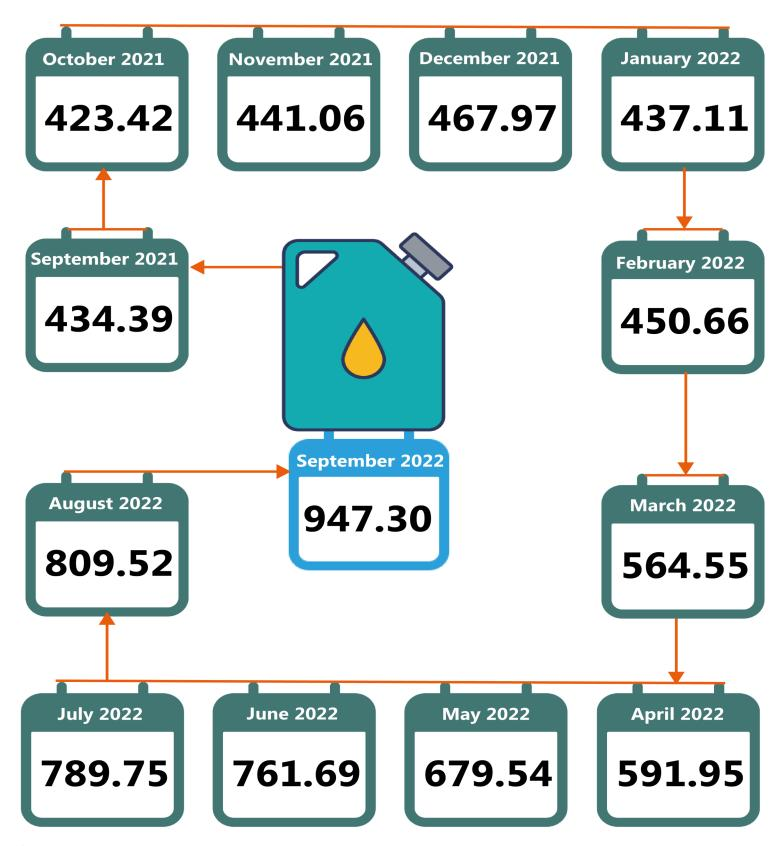
Average Kerosene Prices per litre Across Zones





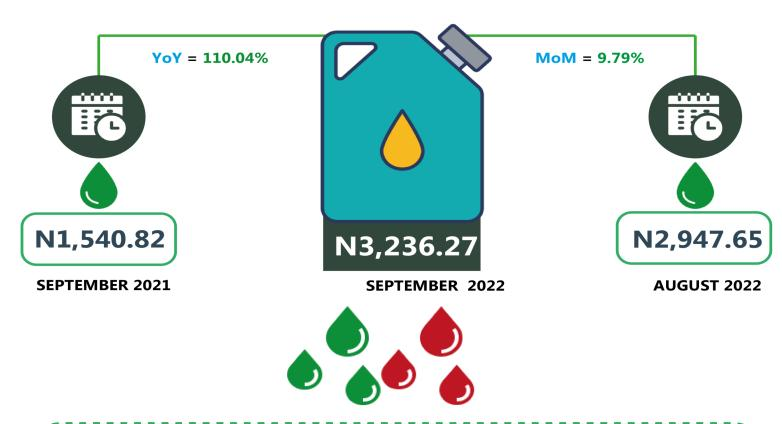
12 Month Average Prices per litre





Average Kerosene Prices per gallon Across States

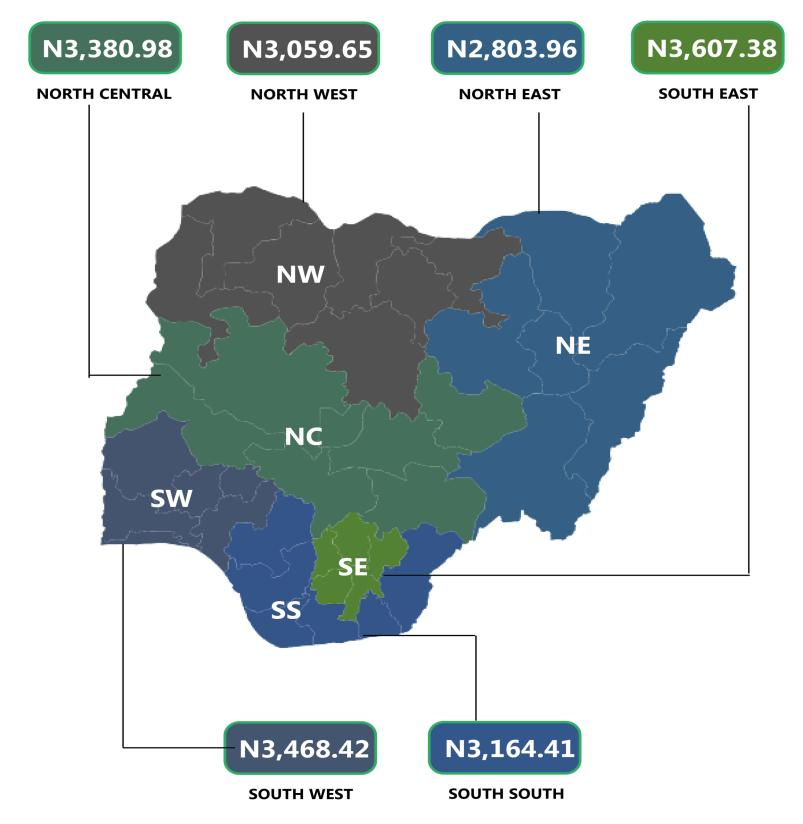




ABUJA N4,200.00 BORNO N2,500.00 ABIA N4,078.57 ZAMFARA N2,555.56 ENUGU N4,052.38 DELTA N2,576.92

Average Kerosene Prices per gallon Across Zones

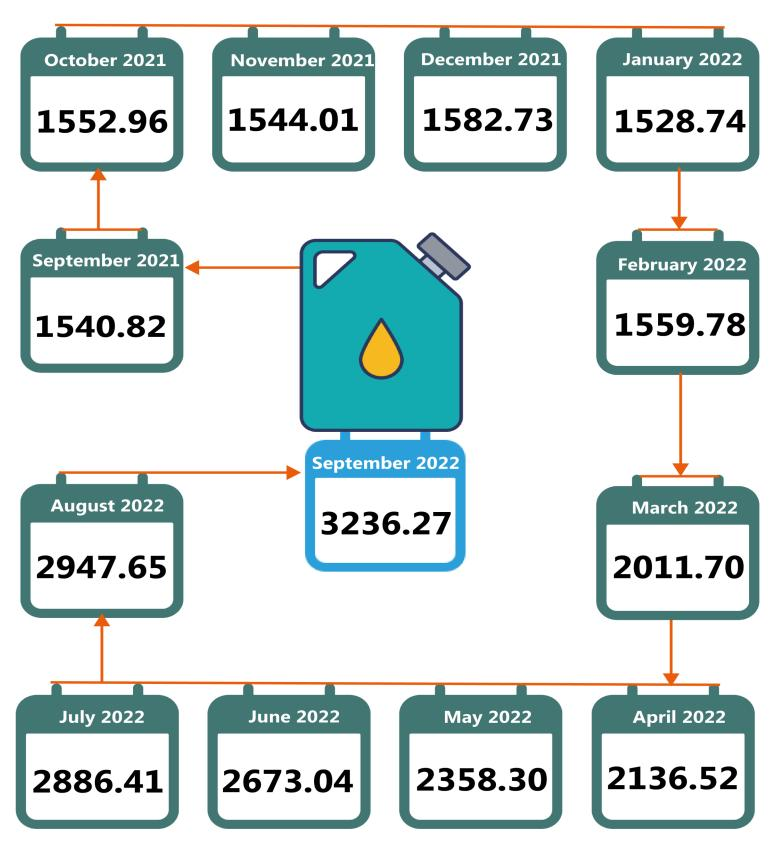






12 Month Average Prices per gallon





METHODOLOGY

Fieldwork is done solely by over 700 NBS Staff in all States of the federation supported by supervisors who are monitored by internal and external observers.

Fuel Prices are collected across all the 774 local governments across all States and the FCT from over 10,000 respondents and locations and reflect actual prices households state they actually bought those fuels together with the prices reportedly sold by the fuel suppliers.

The average of all these prices is then reported for each state and the average for the country is the average for the state.

NBS audit team subsequently conducts randomly selected verification of prices recorded.

APPENDIX

HOUSEHOLD KEROSENE PRICE WATCH (PER LITRE)

	Average of Sep-21	Average of Aug-22	Average of Sep-22	МоМ	YoY
NORTH CENTRAL	459.75	753.05	•	19.43	95.62
Abuja	450.00	912.50	1,100.00	20.55	144.44
Benue	443.75	664.29			90.92
Kogi	494.53	701.67	751.39	7.09	51.94
Kwara	483.33	720.00	962.00	33.61	99.03
Nasarawa	484.72	625.00	735.29	17.65	51.69
Niger	433.33	908.33	989.39	8.92	128.32
Plateau	428.57	739.58	910.10	23.06	112.36
NORTH EAST	433.58	781.11	880.42	12.71	103.06
Adamawa	458.33	633.33	800.00	26.32	74.55
Bauchi	407.14	783.33	866.67	10.64	112.87
Borno	366.67	800.00	915.28	14.41	149.62
Gombe	452.38	810.00	970.83	19.86	114.61
Taraba	526.67	800.00	833.33	4.17	58.23
Yobe	390.28	860.00	896.43	4.24	129.69
NORTH WEST	380.21	751.80	868.89	15.57	128.53
Jigawa	404.17	725.76	846.97	16.70	109.56
Kaduna	356.30	715.00	865.63	21.07	142.95
Kano	475.00	748.72	906.67	21.10	90.88
Katsina	286.90	764.81	840.74	9.93	193.04
Kebbi	350.00	779.17	933.33	19.79	166.67
Sokoto	395.24	729.17	827.78	13.52	109.44
Zamfara	393.85	800.00	861.11	7.64	118.64
SOUTH EAST	459.89	953.88	1,128.28	18.28	145.34
Abia	458.33	966.67	1,098.15	13.60	139.60
Anambra	382.05	710.00	982.22	38.34	157.09
Ebonyi	553.33	991.67	1,263.89	27.45	128.41
Enugu	486.90	1,017.74	1,272.50	25.03	161.34
Imo	418.81	1,083.33	1,024.64	-5.42	144.65
SOUTH SOUTH	380.78	749.51	889.91	18.73	133.71
Akwa Ibom	405.56	804.76	1,064.81	32.31	162.56
Bayelsa	229.17	643.33	715.15	11.16	212.07
Cross River	487.18	950.00	1,187.50	25.00	143.75
Delta	348.15	680.48	816.67	20.01	134.57
Edo	421.28	791.03	869.05	9.86	106.29
Rivers	393.33	627.45	686.27	9.38	74.48
SOUTH WEST	501.16	910.85	1,068.18	17.27	113.14
Ekiti	491.88	1,026.92	1,047.62	2.02	112.98
Lagos	605.21	900.00	1,126.92	25.21	86.20
Ogun	524.51	974.36	1,187.50	21.88	126.40
Ondo	426.67	839.29	1,064.10	26.79	149.40
Osun	480.95	930.39	1,044.44	12.26	117.16
Oyo	477.78	794.12	938.46	18.18	96.42
Grand Total	434.39	809.52	947.30	17.02	118.08

HOUSEHOLD KEROSENE PRICE WATCH (PER GALLON)

	Average of Sep-21	Average of Aug-22	Average of Sep-22	МоМ	YoY
NORTH CENTRAL	1,720.41	-			96.52
Abuja	2,766.67	·		t	51.81
Benue	1,547.14				98.43
Kogi	1,668.18				
Kwara	1,446.67	2,985.00			+
Nasarawa	1,502.50			1	120.69
Niger	1,554.55				88.03
Plateau	1,557.14	2,737.50	2,766.67	1.07	77.68
NORTH EAST	1,602.83			4.33	74.94
Adamawa	1,975.00	2,615.79	2,914.29	11.41	47.56
Bauchi	1,981.54			1	38.78
Borno	1,256.25		2,500.00	-3.85	99.00
Gombe	1,578.57	2,570.00	2,692.00	4.75	70.53
Taraba	1,745.63	2,750.00	2,887.50	5.00	65.41
Yobe	1,080.00	2,900.00	3,080.00	6.21	185.19
NORTH WEST	1,452.80	2,821.20	3,059.65	8.45	110.60
Jigawa	1,570.83	3,190.91	3,275.00	2.64	108.49
Kaduna	1,277.78	2,801.82	3,065.00	9.39	139.87
Kano	1,640.00	3,092.31	3,205.36	3.66	95.45
Katsina	1,381.82	3,033.33	3,250.00	7.14	135.20
Kebbi	1,412.50	2,700.00	3,000.00	11.11	112.39
Sokoto	1,600.00	2,650.00	3,066.67	15.72	91.67
Zamfara	1,286.67	2,280.00	2,555.56	12.09	98.62
SOUTH EAST	1,470.38	3,276.78	3,607.38	10.09	145.34
Abia	1,672.27	3,825.00	4,078.57	6.63	143.89
Anambra	1,314.62	3,057.73	3,350.00	9.56	154.83
Ebonyi	1,510.00	2,900.00	3,114.29	7.39	106.24
Enugu	1,655.77	3,574.52	4,052.38	13.37	144.74
Imo	1,199.23	3,026.67	3,441.67	13.71	186.99
SOUTH SOUTH	1,479.97	2,871.91	3,164.41	10.18	113.82
Akwa Ibom	1,386.36	2,750.00	3,525.00	28.18	154.26
Bayelsa	1,688.64	2,752.50	2,900.00	5.36	71.74
Cross River	1,587.69	3,097.31	3,605.95	16.42	127.12
Delta	1,218.13	2,584.42	2,576.92	-0.29	111.55
Edo	1,532.08	3,161.54	3,410.71	7.88	122.62
Rivers	1,466.92	2,885.71	2,967.86	2.85	102.32
SOUTH WEST	1,491.54	3,073.27	3,468.42	12.86	132.54
Ekiti	1,554.38	3,443.33	3,507.69	1.87	125.67
Lagos	1,432.35	2,526.32	2,867.86	13.52	100.22
Ogun	1,409.55	3,070.45	3,327.69	8.38	136.08
Ondo	1,565.42	3,016.15	3,893.46	29.09	148.72
Osun	1,546.43	3,033.33	3,718.85	22.60	140.48
Оуо	1,441.11	3,350.00	3,495.00	4.33	142.52
AVG	1,540.82	2,947.65	3,236.27	9.79	110.04

CONTACT



National Bureau of Statistics

Head Office

Plot 762 Independence Avenue, Central Business District, Garki Abuja.

Sunday J. Ichedi

Information Desk

Head, Communication & Public Relations Department (C&PRD) Phone: +2348037051701 sjichedi@nigerianstat.gov.ng

Moses Mathew

Statistical Information Officer

Phone: +2347069071157 matmoses@nigerianstat.gov.ng

Nuhu Joseph Waney II

Chief of Protocol

Phone: +2348037020063 jwnuhu@nigerianstat.gov.ng



@nbs_nigeria



NBSNigeria



Nbs_nigeria

