

Nigerian Domestic and Foreign Debt

(Q1 2021)

Report Date: June 2021

CONTENTS

Executive Summary	1
Nigerian Domestic and Foreign Debt - Q1 2021	
Abia	2
Adamawa	3
Akwa Ibom	4
Anambra	5
Bauchi	6
Bayelsa	7
Benue	8
Borno	9
Cross River	10
Delta	11
Ebonyi	
Edo	12
Ekiti	13
	14
Enugu	15
Gombe	16
Imo	17
Jigawa	18
Kaduna	19
Kano	20
Katsina	21
Kebbi	22
Kogi	23
Kwara	24
Lagos	25
Nassarawa	26
Niger	27
Ogun	28
Ondo	29
Osun	30
Оуо · · · · · · · · · · · · · · · · · · ·	31
Plateau	32
Rivers	33
Sokoto	34
Taraba	35
Yobe	36
Zamfara	37
FCT	
Total	38 39
Federal Government Domestic Debt Stock By Instrument As At March 31, 2021	40
Nigeria's Total Public Debt Portfolio As At March 31, 2021	40 43
Federal Government Actual Domestic Debt Service For First Quarter, 2021	
	46
Actual External Debt Service Payments January - March, 2021 In Thousands Of USD	49
External Debt Stock By Type	61
Methodology	63
Appendix ·····	64
Acknowledgements/Contacts	70
/ on one of the one of	10

EXECUTIVE SUMMARY

Nigerian States and Federal Debt Stock data as of 31st March 2021 reflected that the country's total public debt portfolio stood at N33.11trn.

Further disaggregation of Nigeria's total public debt showed that N12.47trn or 37.67% of the debt was external while 20.64trn or 62.33% of the debt was domestic.

FGN Only domestic debt stock was put at N16.51 while States and FCT domestic debt stock was put at N4.12trn

Lagos state accounting for 12.31% of the total domestic debt stock while Jigawa State has the least debt stock in this category with a contribution of 0.77% to the total domestic debt stock.

^{1.} This Domestic Debt Data Report is generated from the signed-off submissions received from the States and the FCT.

Domestic Debt Stock for Thirty five (35) States: Abia, Adamawa, Akwa Ibom, Anambra, Bauchi, Bayelsa, Benue, Borno, Cross River, Delta, Ebonyi, Edo, Ekiti, Enugu, Gombe, Imo, Jigawa, Kaduna, Kano, Kebbi, Kogi, Kwara, Lagos, Nasarawa, Niger, Ogun, Ondo, Osun, Oyo, Plateau, Sokoto, Taraba, Yobe, Zamafara and the FCT as at March 31, 2021.

^{3.} Domestic Debt Stock Figures for Rivers State were as at December 30, 2018.

ABIA STATE





Land Area:2,440 sq mi

Total FAAC Allocation 2020

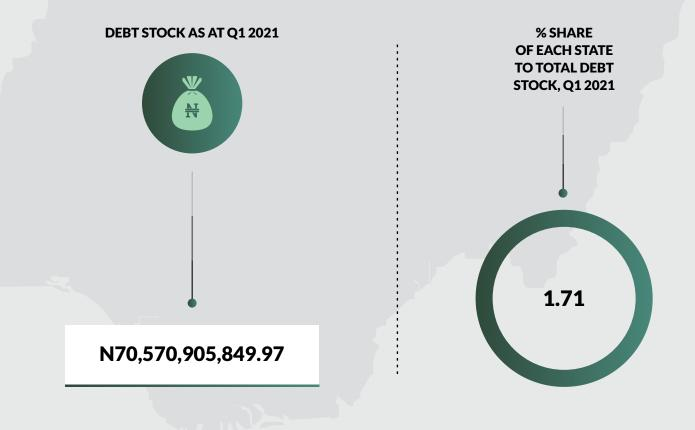
N48,369,064,079.91

Population: 3,616,382

Total IGR As At Full Year 2020

N14,376,871,322.30

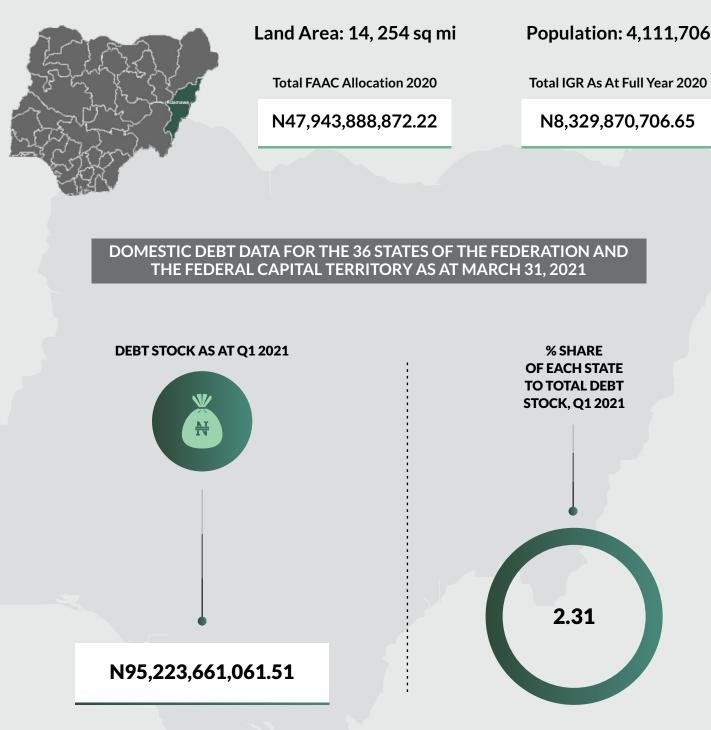
DOMESTIC DEBT DATA FOR THE 36 STATES OF THE FEDERATION AND THE FEDERAL CAPITAL TERRITORY AS AT MARCH 31, 2021



- 1. This Domestic Debt Data Report is generated from the signed-off submissions received from the States and the FCT.
- Domestic Debt Stock for Thirty five (35) States: Abia, Adamawa, Akwa Ibom, Anambra, Bauchi, Bayelsa, Benue, Borno, Cross River, Delta, Ebonyi, Edo, Ekiti, Enugu, Gombe, Imo, Jigawa, Kaduna, Kano, Kebbi, Kogi, Kwara, Lagos, Nasarawa, Niger, Ogun, Ondo, Osun, Oyo, Plateau, Sokoto, Taraba, Yobe, Zamafara and the FCT as at March 31, 2021.
- 3. Domestic Debt Stock Figures for Rivers State were as at December 30, 2018.

ADAMAWA STATE

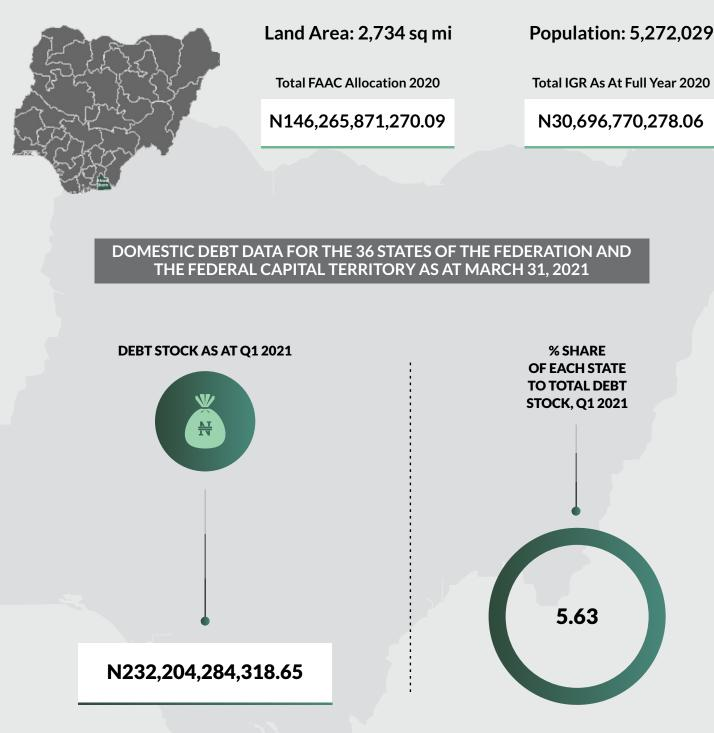




- 1. This Domestic Debt Data Report is generated from the signed-off submissions received from the States and the FCT.
- Domestic Debt Stock for Thirty five (35) States: Abia, Adamawa, Akwa Ibom, Anambra, Bauchi, Bayelsa, Benue, Borno, Cross River, Delta, Ebonyi, Edo, Ekiti, Enugu, Gombe, Imo, Jigawa, Kaduna, Kano, Kebbi, Kogi, Kwara, Lagos, Nasarawa, Niger, Ogun, Ondo, Osun, Oyo, Plateau, Sokoto, Taraba, Yobe, Zamafara and the FCT as at March 31, 2021.
- 3. Domestic Debt Stock Figures for Rivers State were as at December 30, 2018.

AKWA IBOM STATE





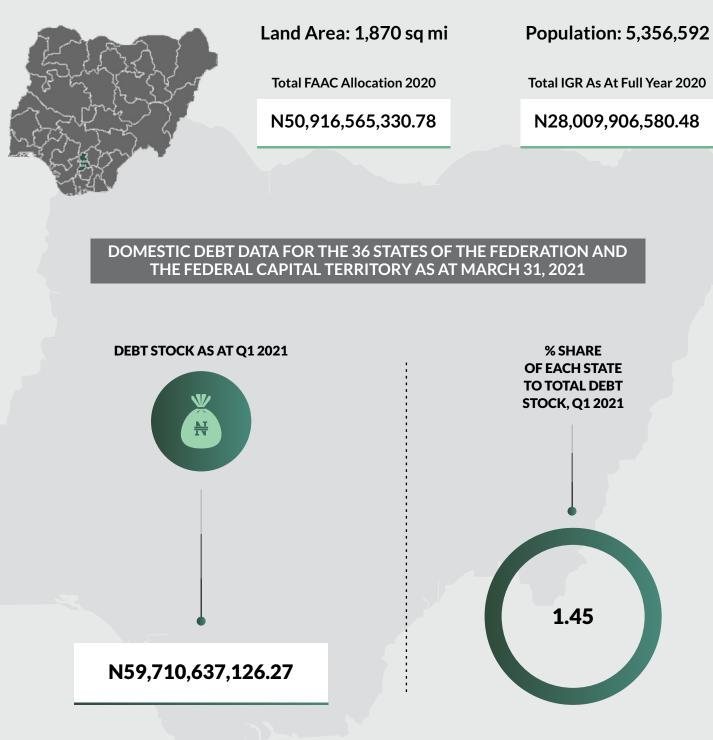
Important Notes:

- 1. This Domestic Debt Data Report is generated from the signed-off submissions received from the States and the FCT.
- Domestic Debt Stock for Thirty five (35) States: Abia, Adamawa, Akwa Ibom, Anambra, Bauchi, Bayelsa, Benue, Borno, Cross River, Delta, Ebonyi, Edo, Ekiti, Enugu, Gombe, Imo, Jigawa, Kaduna, Kano, Kebbi, Kogi, Kwara, Lagos, Nasarawa, Niger, Ogun, Ondo, Osun, Oyo, Plateau, Sokoto, Taraba, Yobe, Zamafara and the FCT as at March 31, 2021.
- 3. Domestic Debt Stock Figures for Rivers State were as at December 30, 2018.

4

ANAMBRA STATE





- 1. This Domestic Debt Data Report is generated from the signed-off submissions received from the States and the FCT.
- Domestic Debt Stock for Thirty five (35) States: Abia, Adamawa, Akwa Ibom, Anambra, Bauchi, Bayelsa, Benue, Borno, Cross River, Delta, Ebonyi, Edo, Ekiti, Enugu, Gombe, Imo, Jigawa, Kaduna, Kano, Kebbi, Kogi, Kwara, Lagos, Nasarawa, Niger, Ogun, Ondo, Osun, Oyo, Plateau, Sokoto, Taraba, Yobe, Zamafara and the FCT as at March 31, 2021.
- 3. Domestic Debt Stock Figures for Rivers State were as at December 30, 2018.





Land Area: 18, 965 sq mi

Total FAAC Allocation 2020

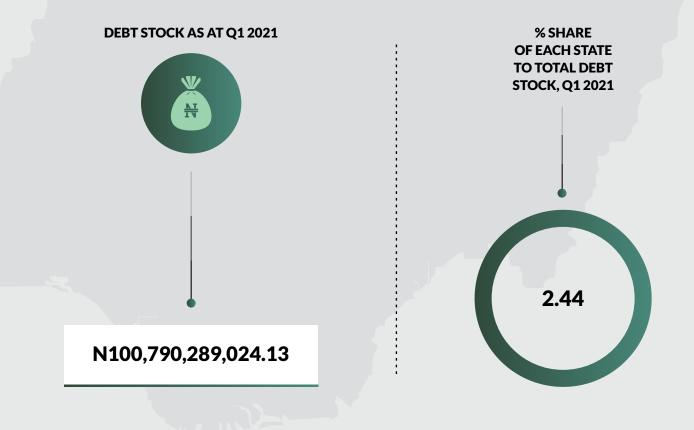
N49,144,349,945.81

Population: 6,286,719

Total IGR As At Full Year 2020

N12,502,599,363.55

DOMESTIC DEBT DATA FOR THE 36 STATES OF THE FEDERATION AND THE FEDERAL CAPITAL TERRITORY AS AT MARCH 31, 2021



- 1. This Domestic Debt Data Report is generated from the signed-off submissions received from the States and the FCT.
- Domestic Debt Stock for Thirty five (35) States: Abia, Adamawa, Akwa Ibom, Anambra, Bauchi, Bayelsa, Benue, Borno, Cross River, Delta, Ebonyi, Edo, Ekiti, Enugu, Gombe, Imo, Jigawa, Kaduna, Kano, Kebbi, Kogi, Kwara, Lagos, Nasarawa, Niger, Ogun, Ondo, Osun, Oyo, Plateau, Sokoto, Taraba, Yobe, Zamafara and the FCT as at March 31, 2021.
- 3. Domestic Debt Stock Figures for Rivers State were as at December 30, 2018.

BAYELSA STATE





Land Area: 8,150 sq mi

Total FAAC Allocation 2020

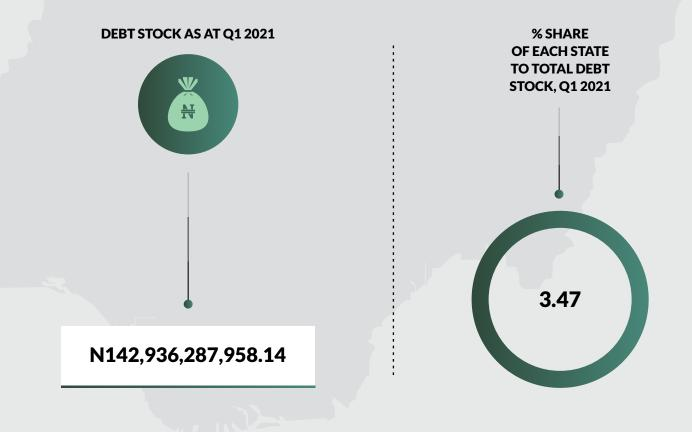
N116,401,465,403.37

Population: 2,204,648

Total IGR As At Full Year 2020

N12,180,775,243.00

DOMESTIC DEBT DATA FOR THE 36 STATES OF THE FEDERATION AND THE FEDERAL CAPITAL TERRITORY AS AT MARCH 31, 2021



- 1. This Domestic Debt Data Report is generated from the signed-off submissions received from the States and the FCT.
- Domestic Debt Stock for Thirty five (35) States: Abia, Adamawa, Akwa Ibom, Anambra, Bauchi, Bayelsa, Benue, Borno, Cross River, Delta, Ebonyi, Edo, Ekiti, Enugu, Gombe, Imo, Jigawa, Kaduna, Kano, Kebbi, Kogi, Kwara, Lagos, Nasarawa, Niger, Ogun, Ondo, Osun, Oyo, Plateau, Sokoto, Taraba, Yobe, Zamafara and the FCT as at March 31, 2021.
- 3. Domestic Debt Stock Figures for Rivers State were as at December 30, 2018.

NIGERIAN DOMESTIC AND FOREIGN DEBT - Q1 2021 BENUE STATE





Land Area: 13,150 sq m

Total FAAC Allocation 2020

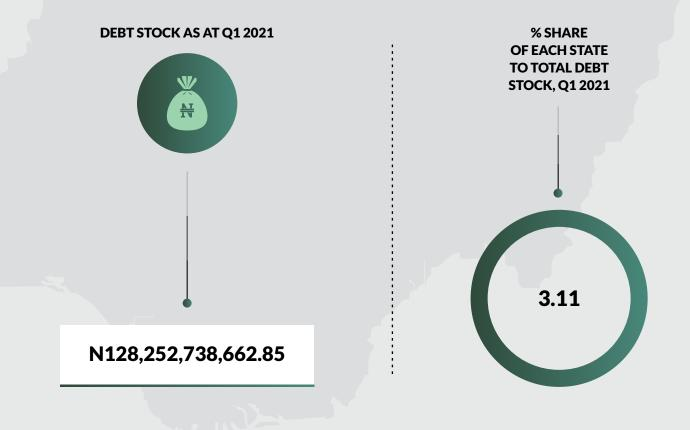
N47,213,359,604.04

Population: 5,553,037

Total IGR As At Full Year 2020

N10,463,674,280.73

DOMESTIC DEBT DATA FOR THE 36 STATES OF THE FEDERATION AND THE FEDERAL CAPITAL TERRITORY AS AT MARCH 31, 2021



- 1. This Domestic Debt Data Report is generated from the signed-off submissions received from the States and the FCT.
- Domestic Debt Stock for Thirty five (35) States: Abia, Adamawa, Akwa Ibom, Anambra, Bauchi, Bayelsa, Benue, Borno, Cross River, Delta, Ebonyi, Edo, Ekiti, Enugu, Gombe, Imo, Jigawa, Kaduna, Kano, Kebbi, Kogi, Kwara, Lagos, Nasarawa, Niger, Ogun, Ondo, Osun, Oyo, Plateau, Sokoto, Taraba, Yobe, Zamafara and the FCT as at March 31, 2021.
- 3. Domestic Debt Stock Figures for Rivers State were as at December 30, 2018.

NIGERIAN DOMESTIC AND FOREIGN DEBT - Q1 2021 BORNO STATE





Land Area: 22, 316 sq mi

Total FAAC Allocation 2020

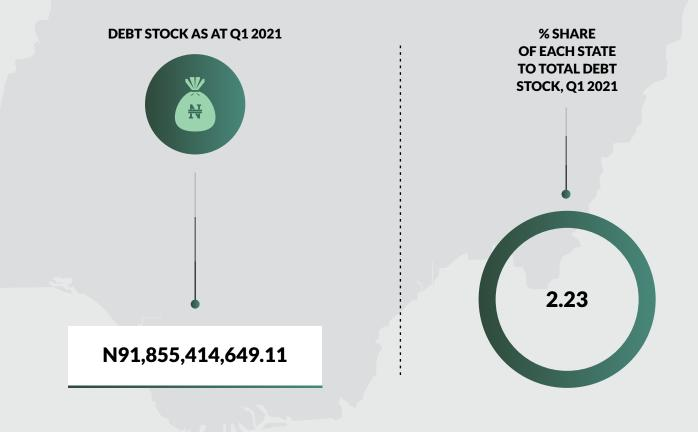
N60,083,280,097.80

Population: 5,635,544

Total IGR As At Full Year 2020

N11,578,518,120.67

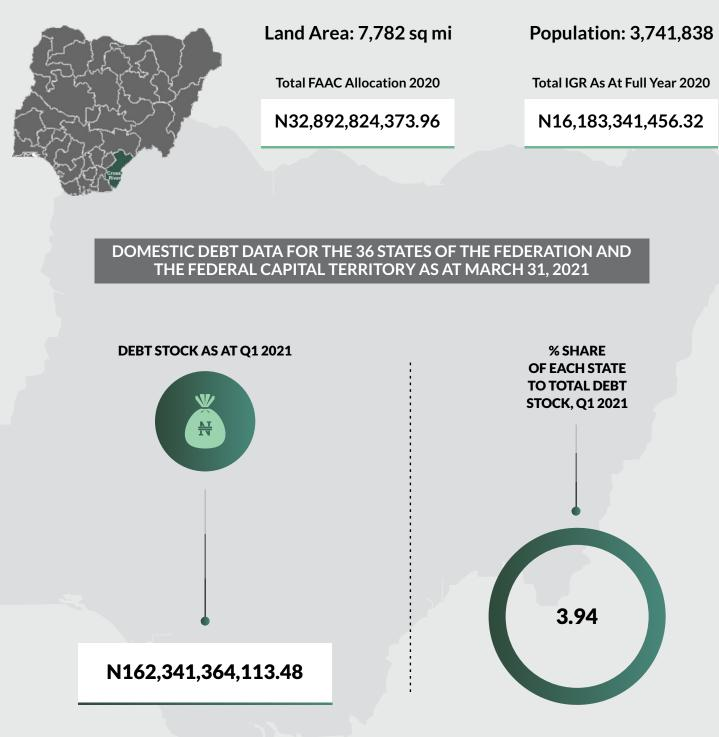
DOMESTIC DEBT DATA FOR THE 36 STATES OF THE FEDERATION AND THE FEDERAL CAPITAL TERRITORY AS AT MARCH 31, 2021



- 1. This Domestic Debt Data Report is generated from the signed-off submissions received from the States and the FCT.
- Domestic Debt Stock for Thirty five (35) States: Abia, Adamawa, Akwa Ibom, Anambra, Bauchi, Bayelsa, Benue, Borno, Cross River, Delta, Ebonyi, Edo, Ekiti, Enugu, Gombe, Imo, Jigawa, Kaduna, Kano, Kebbi, Kogi, Kwara, Lagos, Nasarawa, Niger, Ogun, Ondo, Osun, Oyo, Plateau, Sokoto, Taraba, Yobe, Zamafara and the FCT as at March 31, 2021.
- 3. Domestic Debt Stock Figures for Rivers State were as at December 30, 2018.

CROSS RIVER STATE





- 1. This Domestic Debt Data Report is generated from the signed-off submissions received from the States and the FCT.
- Domestic Debt Stock for Thirty five (35) States: Abia, Adamawa, Akwa Ibom, Anambra, Bauchi, Bayelsa, Benue, Borno, Cross River, Delta, Ebonyi, Edo, Ekiti, Enugu, Gombe, Imo, Jigawa, Kaduna, Kano, Kebbi, Kogi, Kwara, Lagos, Nasarawa, Niger, Ogun, Ondo, Osun, Oyo, Plateau, Sokoto, Taraba, Yobe, Zamafara and the FCT as at March 31, 2021.
- 3. Domestic Debt Stock Figures for Rivers State were as at December 30, 2018.

DELTA STATE





Land Area: 6,833 sq mi

Total FAAC Allocation 2020

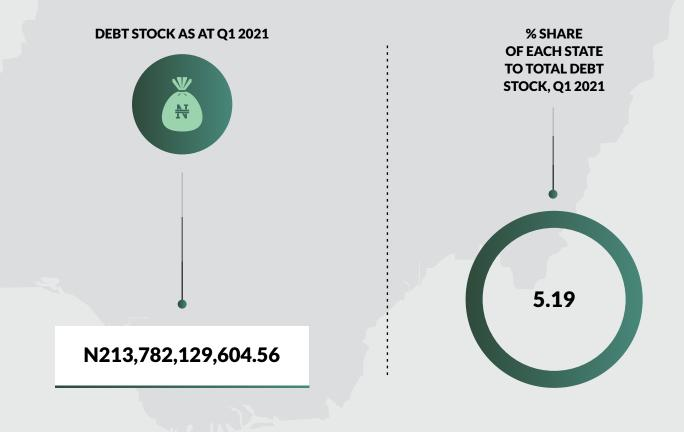
N186,828,313,891.51

Population: 5,460,311

Total IGR As At Full Year 2020

N59,732,882,662.97

DOMESTIC DEBT DATA FOR THE 36 STATES OF THE FEDERATION AND THE FEDERAL CAPITAL TERRITORY AS AT MARCH 31, 2021



- 1. This Domestic Debt Data Report is generated from the signed-off submissions received from the States and the FCT.
- Domestic Debt Stock for Thirty five (35) States: Abia, Adamawa, Akwa Ibom, Anambra, Bauchi, Bayelsa, Benue, Borno, Cross River, Delta, Ebonyi, Edo, Ekiti, Enugu, Gombe, Imo, Jigawa, Kaduna, Kano, Kebbi, Kogi, Kwara, Lagos, Nasarawa, Niger, Ogun, Ondo, Osun, Oyo, Plateau, Sokoto, Taraba, Yobe, Zamafara and the FCT as at March 31, 2021.
- 3. Domestic Debt Stock Figures for Rivers State were as at December 30, 2018.

NIGERIAN DOMESTIC AND FOREIGN DEBT - Q1 2021 EBONYI STATE





Land Area: 2,136 sq mi

Total FAAC Allocation 2020

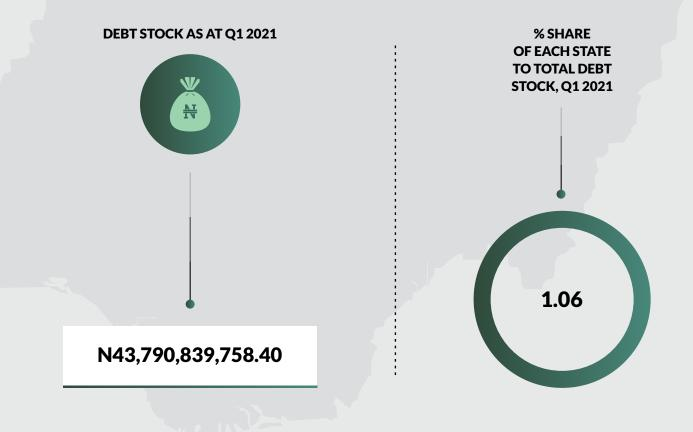
N43,963,560,710.14

Population: 2,791,167

Total IGR As At Full Year 2020

N13,591,038,584.15

DOMESTIC DEBT DATA FOR THE 36 STATES OF THE FEDERATION AND THE FEDERAL CAPITAL TERRITORY AS AT MARCH 31, 2021



- 1. This Domestic Debt Data Report is generated from the signed-off submissions received from the States and the FCT.
- Domestic Debt Stock for Thirty five (35) States: Abia, Adamawa, Akwa Ibom, Anambra, Bauchi, Bayelsa, Benue, Borno, Cross River, Delta, Ebonyi, Edo, Ekiti, Enugu, Gombe, Imo, Jigawa, Kaduna, Kano, Kebbi, Kogi, Kwara, Lagos, Nasarawa, Niger, Ogun, Ondo, Osun, Oyo, Plateau, Sokoto, Taraba, Yobe, Zamafara and the FCT as at March 31, 2021.
- 3. Domestic Debt Stock Figures for Rivers State were as at December 30, 2018.

EDO STATE





Land Area: 6,873 sq mi

Total FAAC Allocation 2020

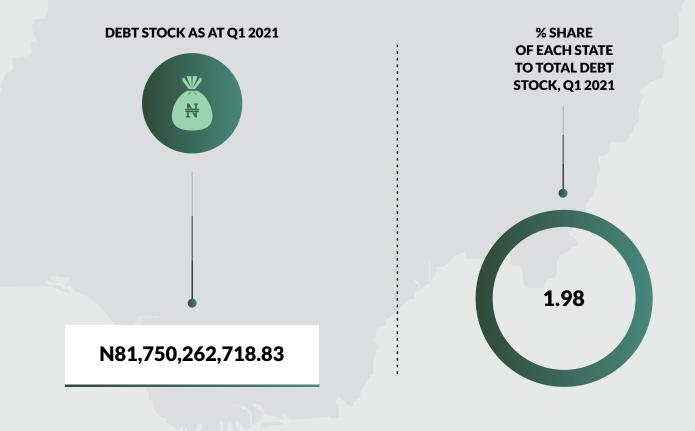
N58,405,582,559.72

Population: 4,109,499

Total IGR As At Full Year 2020

N27,184,350,734.90

DOMESTIC DEBT DATA FOR THE 36 STATES OF THE FEDERATION AND THE FEDERAL CAPITAL TERRITORY AS AT MARCH 31, 2021



- 1. This Domestic Debt Data Report is generated from the signed-off submissions received from the States and the FCT.
- Domestic Debt Stock for Thirty five (35) States: Abia, Adamawa, Akwa Ibom, Anambra, Bauchi, Bayelsa, Benue, Borno, Cross River, Delta, Ebonyi, Edo, Ekiti, Enugu, Gombe, Imo, Jigawa, Kaduna, Kano, Kebbi, Kogi, Kwara, Lagos, Nasarawa, Niger, Ogun, Ondo, Osun, Oyo, Plateau, Sokoto, Taraba, Yobe, Zamafara and the FCT as at March 31, 2021.
- 3. Domestic Debt Stock Figures for Rivers State were as at December 30, 2018.

EKITI STATE





Land Area: 2,453 sq mi

Total FAAC Allocation 2020

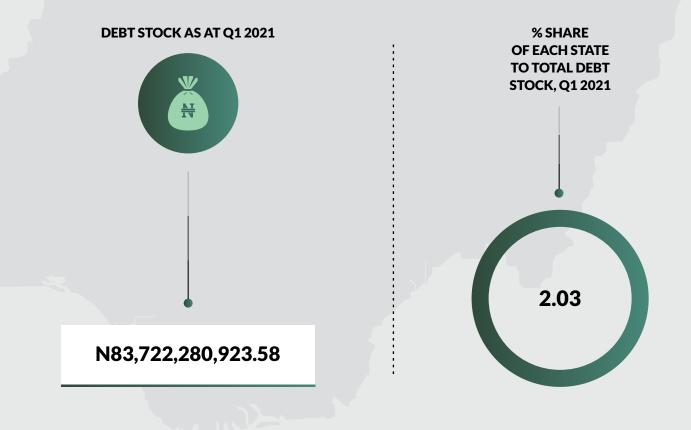
N39,522,983,724.48

Population: 3,157,552

Total IGR As At Full Year 2020

N8,716,460,193.84

DOMESTIC DEBT DATA FOR THE 36 STATES OF THE FEDERATION AND THE FEDERAL CAPITAL TERRITORY AS AT MARCH 31, 2021



- 1. This Domestic Debt Data Report is generated from the signed-off submissions received from the States and the FCT.
- Domestic Debt Stock for Thirty five (35) States: Abia, Adamawa, Akwa Ibom, Anambra, Bauchi, Bayelsa, Benue, Borno, Cross River, Delta, Ebonyi, Edo, Ekiti, Enugu, Gombe, Imo, Jigawa, Kaduna, Kano, Kebbi, Kogi, Kwara, Lagos, Nasarawa, Niger, Ogun, Ondo, Osun, Oyo, Plateau, Sokoto, Taraba, Yobe, Zamafara and the FCT as at March 31, 2021.
- 3. Domestic Debt Stock Figures for Rivers State were as at December 30, 2018.

NIGERIAN DOMESTIC AND FOREIGN DEBT - Q1 2021 ENUGU STATE





Land Area: 2,765 sq mi

Total FAAC Allocation 2020

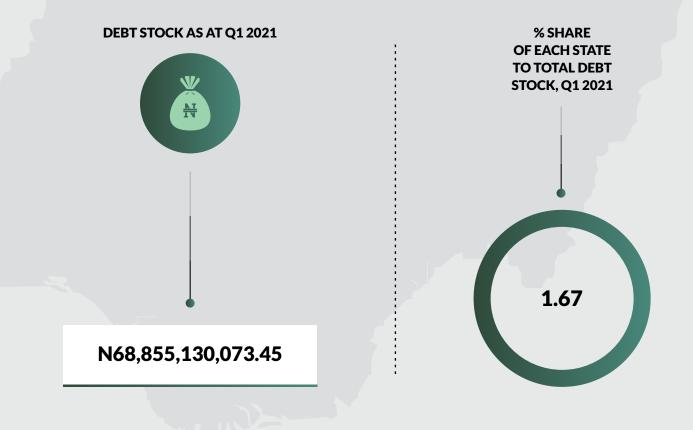
N49,887,509,995.29

Population: 4,263,786

Total IGR As At Full Year 2020

N23,650,723,357.00

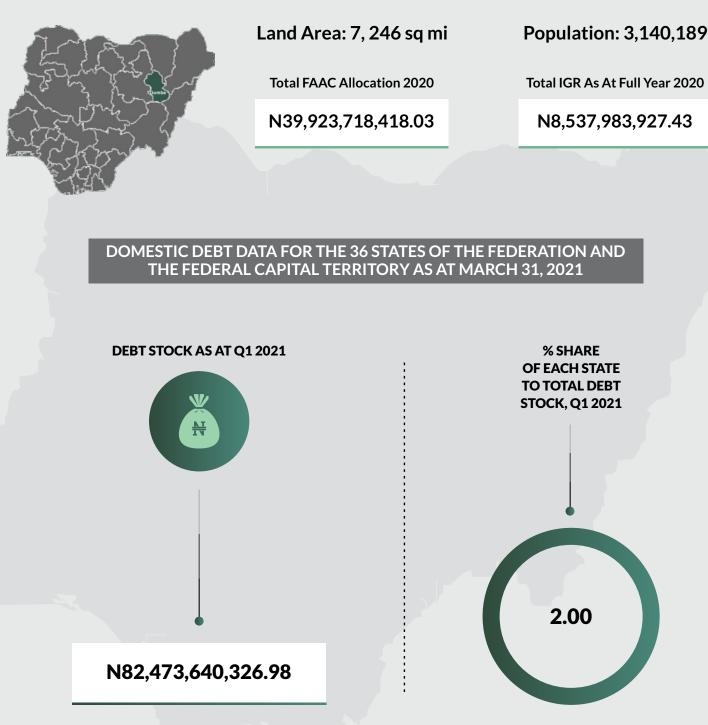
DOMESTIC DEBT DATA FOR THE 36 STATES OF THE FEDERATION AND THE FEDERAL CAPITAL TERRITORY AS AT MARCH 31, 2021



- 1. This Domestic Debt Data Report is generated from the signed-off submissions received from the States and the FCT.
- Domestic Debt Stock for Thirty five (35) States: Abia, Adamawa, Akwa Ibom, Anambra, Bauchi, Bayelsa, Benue, Borno, Cross River, Delta, Ebonyi, Edo, Ekiti, Enugu, Gombe, Imo, Jigawa, Kaduna, Kano, Kebbi, Kogi, Kwara, Lagos, Nasarawa, Niger, Ogun, Ondo, Osun, Oyo, Plateau, Sokoto, Taraba, Yobe, Zamafara and the FCT as at March 31, 2021.
- 3. Domestic Debt Stock Figures for Rivers State were as at December 30, 2018.

NIGERIAN DOMESTIC AND FOREIGN DEBT - Q1 2021 GOMBE STATE





- 1. This Domestic Debt Data Report is generated from the signed-off submissions received from the States and the FCT.
- Domestic Debt Stock for Thirty five (35) States: Abia, Adamawa, Akwa Ibom, Anambra, Bauchi, Bayelsa, Benue, Borno, Cross River, Delta, Ebonyi, Edo, Ekiti, Enugu, Gombe, Imo, Jigawa, Kaduna, Kano, Kebbi, Kogi, Kwara, Lagos, Nasarawa, Niger, Ogun, Ondo, Osun, Oyo, Plateau, Sokoto, Taraba, Yobe, Zamafara and the FCT as at March 31, 2021.
- 3. Domestic Debt Stock Figures for Rivers State were as at December 30, 2018.

IMO STATE





Land Area: 2,140 sq mi

Total FAAC Allocation 2020

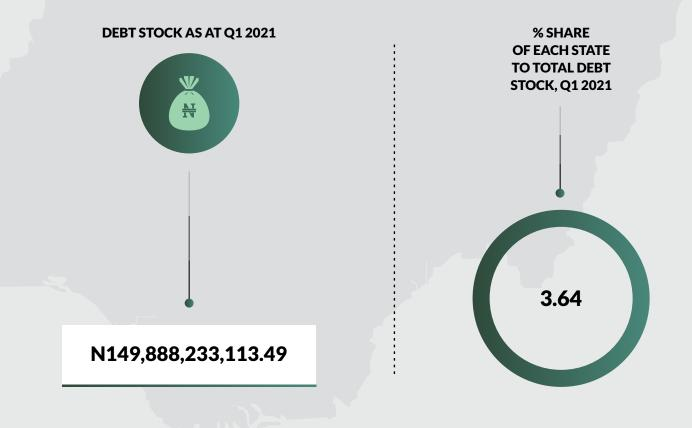
N55,724,444,607.35

Population: 5,214,833

Total IGR As At Full Year 2020

N17,081,878,984.93

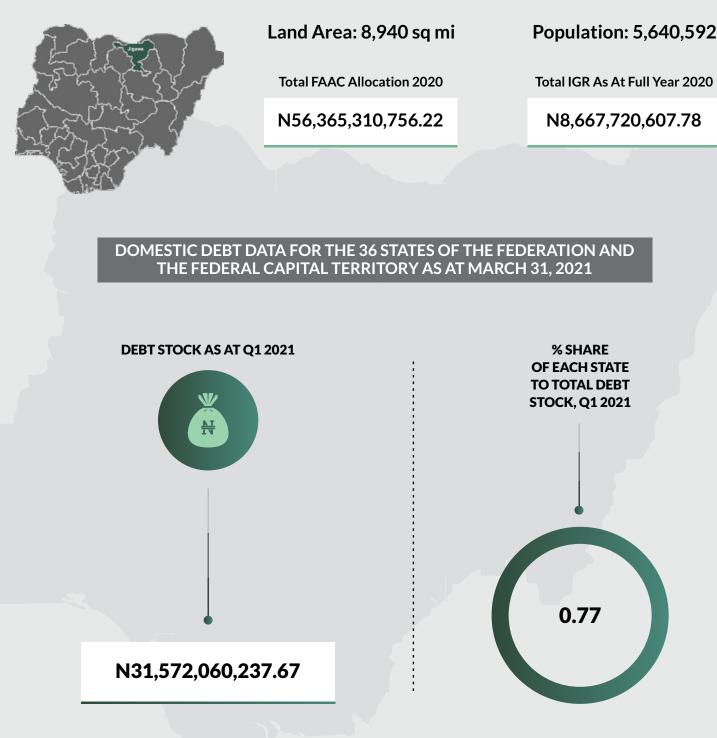
DOMESTIC DEBT DATA FOR THE 36 STATES OF THE FEDERATION AND THE FEDERAL CAPITAL TERRITORY AS AT MARCH 31, 2021



- 1. This Domestic Debt Data Report is generated from the signed-off submissions received from the States and the FCT.
- Domestic Debt Stock for Thirty five (35) States: Abia, Adamawa, Akwa Ibom, Anambra, Bauchi, Bayelsa, Benue, Borno, Cross River, Delta, Ebonyi, Edo, Ekiti, Enugu, Gombe, Imo, Jigawa, Kaduna, Kano, Kebbi, Kogi, Kwara, Lagos, Nasarawa, Niger, Ogun, Ondo, Osun, Oyo, Plateau, Sokoto, Taraba, Yobe, Zamafara and the FCT as at March 31, 2021.
- 3. Domestic Debt Stock Figures for Rivers State were as at December 30, 2018.

JIGAWA STATE

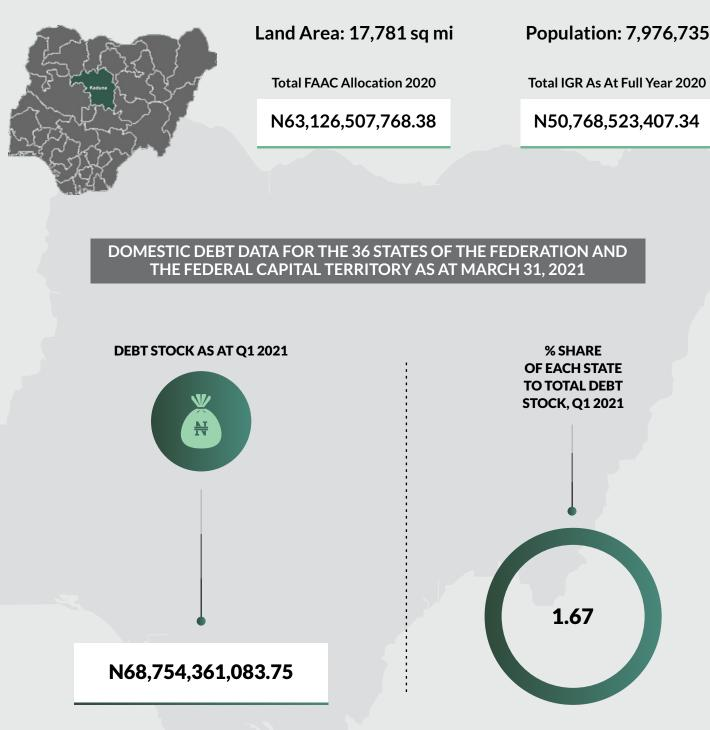




- 1. This Domestic Debt Data Report is generated from the signed-off submissions received from the States and the FCT.
- Domestic Debt Stock for Thirty five (35) States: Abia, Adamawa, Akwa Ibom, Anambra, Bauchi, Bayelsa, Benue, Borno, Cross River, Delta, Ebonyi, Edo, Ekiti, Enugu, Gombe, Imo, Jigawa, Kaduna, Kano, Kebbi, Kogi, Kwara, Lagos, Nasarawa, Niger, Ogun, Ondo, Osun, Oyo, Plateau, Sokoto, Taraba, Yobe, Zamafara and the FCT as at March 31, 2021.
- 3. Domestic Debt Stock Figures for Rivers State were as at December 30, 2018.

KADUNA STATE





- 1. This Domestic Debt Data Report is generated from the signed-off submissions received from the States and the FCT.
- Domestic Debt Stock for Thirty five (35) States: Abia, Adamawa, Akwa Ibom, Anambra, Bauchi, Bayelsa, Benue, Borno, Cross River, Delta, Ebonyi, Edo, Ekiti, Enugu, Gombe, Imo, Jigawa, Kaduna, Kano, Kebbi, Kogi, Kwara, Lagos, Nasarawa, Niger, Ogun, Ondo, Osun, Oyo, Plateau, Sokoto, Taraba, Yobe, Zamafara and the FCT as at March 31, 2021.
- 3. Domestic Debt Stock Figures for Rivers State were as at December 30, 2018.

NIGERIAN DOMESTIC AND FOREIGN DEBT - Q1 2021 KANO STATE





Land Area: 7,773 sq mi

Total FAAC Allocation 2020

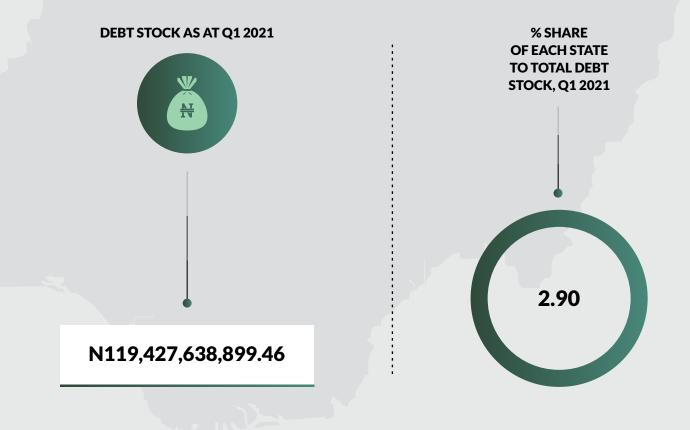
N81,265,346,346.94

Population: 12,591,871

Total IGR As At Full Year 2020

N31,819,816,711.74

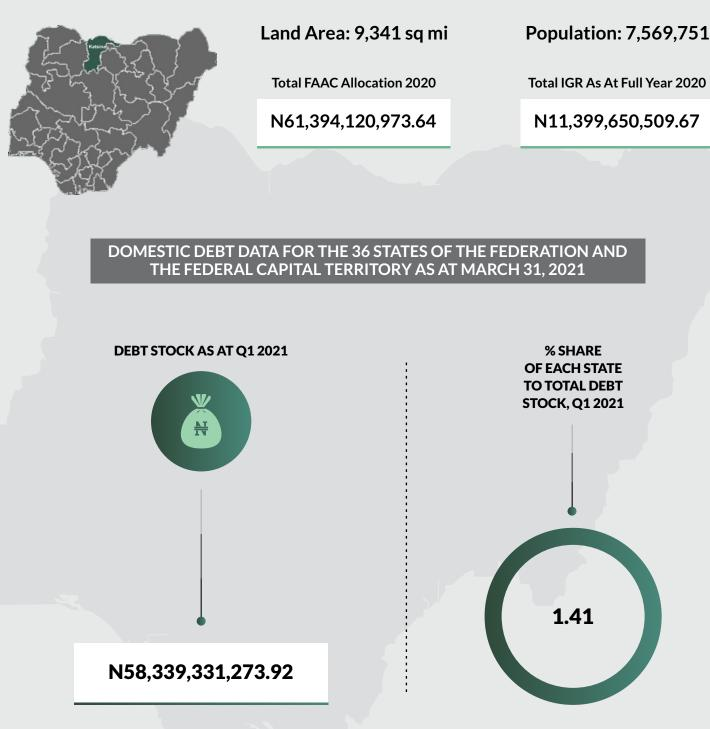
DOMESTIC DEBT DATA FOR THE 36 STATES OF THE FEDERATION AND THE FEDERAL CAPITAL TERRITORY AS AT MARCH 31, 2021



- 1. This Domestic Debt Data Report is generated from the signed-off submissions received from the States and the FCT.
- Domestic Debt Stock for Thirty five (35) States: Abia, Adamawa, Akwa Ibom, Anambra, Bauchi, Bayelsa, Benue, Borno, Cross River, Delta, Ebonyi, Edo, Ekiti, Enugu, Gombe, Imo, Jigawa, Kaduna, Kano, Kebbi, Kogi, Kwara, Lagos, Nasarawa, Niger, Ogun, Ondo, Osun, Oyo, Plateau, Sokoto, Taraba, Yobe, Zamafara and the FCT as at March 31, 2021.
- 3. Domestic Debt Stock Figures for Rivers State were as at December 30, 2018.

KATSINA STATE





- 1. This Domestic Debt Data Report is generated from the signed-off submissions received from the States and the FCT.
- Domestic Debt Stock for Thirty five (35) States: Abia, Adamawa, Akwa Ibom, Anambra, Bauchi, Bayelsa, Benue, Borno, Cross River, Delta, Ebonyi, Edo, Ekiti, Enugu, Gombe, Imo, Jigawa, Kaduna, Kano, Kebbi, Kogi, Kwara, Lagos, Nasarawa, Niger, Ogun, Ondo, Osun, Oyo, Plateau, Sokoto, Taraba, Yobe, Zamafara and the FCT as at March 31, 2021.
- 3. Domestic Debt Stock Figures for Rivers State were as at December 30, 2018.

KEBBI STATE





Land Area: 14,200 sq mi

Total FAAC Allocation 2020

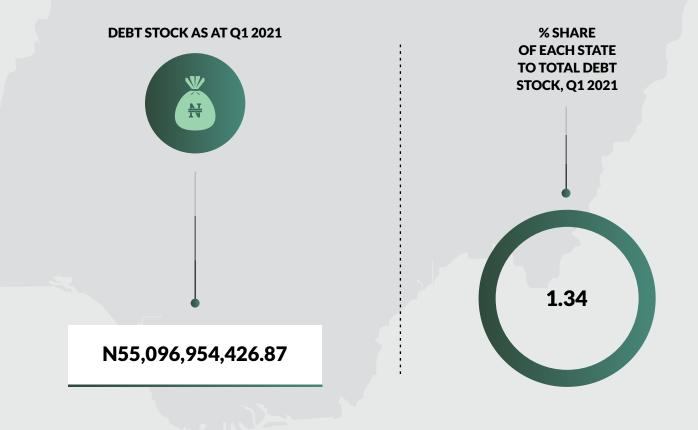
N51,180,577,366.74

Population: 4,286,319

Total IGR As At Full Year 2020

N13,778,260,800.14

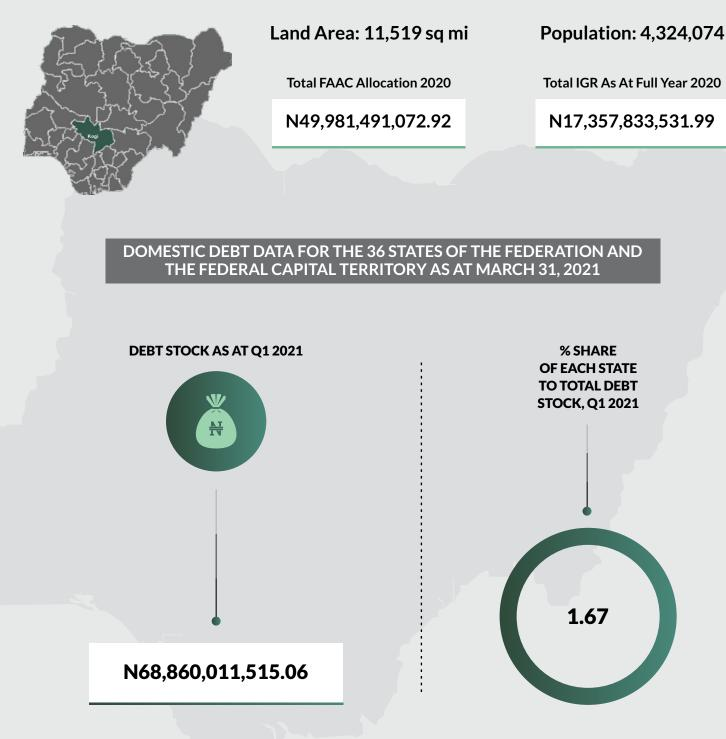
DOMESTIC DEBT DATA FOR THE 36 STATES OF THE FEDERATION AND THE FEDERAL CAPITAL TERRITORY AS AT MARCH 31, 2021



- 1. This Domestic Debt Data Report is generated from the signed-off submissions received from the States and the FCT.
- Domestic Debt Stock for Thirty five (35) States: Abia, Adamawa, Akwa Ibom, Anambra, Bauchi, Bayelsa, Benue, Borno, Cross River, Delta, Ebonyi, Edo, Ekiti, Enugu, Gombe, Imo, Jigawa, Kaduna, Kano, Kebbi, Kogi, Kwara, Lagos, Nasarawa, Niger, Ogun, Ondo, Osun, Oyo, Plateau, Sokoto, Taraba, Yobe, Zamafara and the FCT as at March 31, 2021.
- 3. Domestic Debt Stock Figures for Rivers State were as at December 30, 2018.

KOGI STATE





- 1. This Domestic Debt Data Report is generated from the signed-off submissions received from the States and the FCT.
- Domestic Debt Stock for Thirty five (35) States: Abia, Adamawa, Akwa Ibom, Anambra, Bauchi, Bayelsa, Benue, Borno, Cross River, Delta, Ebonyi, Edo, Ekiti, Enugu, Gombe, Imo, Jigawa, Kaduna, Kano, Kebbi, Kogi, Kwara, Lagos, Nasarawa, Niger, Ogun, Ondo, Osun, Oyo, Plateau, Sokoto, Taraba, Yobe, Zamafara and the FCT as at March 31, 2021.
- 3. Domestic Debt Stock Figures for Rivers State were as at December 30, 2018.





Land Area: 14, 218 sq mi

Total FAAC Allocation 2020

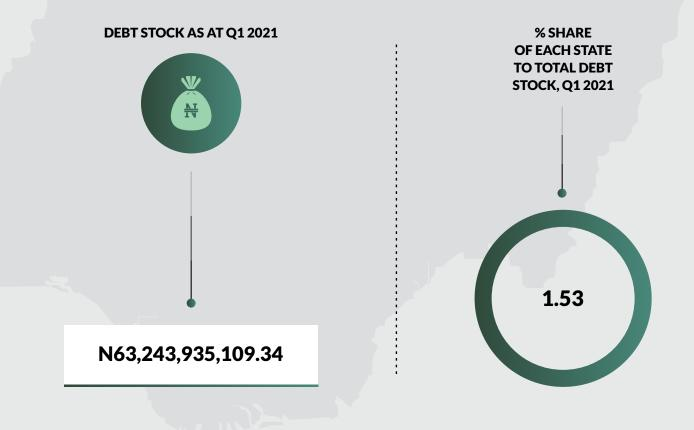
N42,095,648,742.86

Population: 3,086,249

Total IGR As At Full Year 2020

N19,604,303,787.64

DOMESTIC DEBT DATA FOR THE 36 STATES OF THE FEDERATION AND THE FEDERAL CAPITAL TERRITORY AS AT MARCH 31, 2021



- 1. This Domestic Debt Data Report is generated from the signed-off submissions received from the States and the FCT.
- Domestic Debt Stock for Thirty five (35) States: Abia, Adamawa, Akwa Ibom, Anambra, Bauchi, Bayelsa, Benue, Borno, Cross River, Delta, Ebonyi, Edo, Ekiti, Enugu, Gombe, Imo, Jigawa, Kaduna, Kano, Kebbi, Kogi, Kwara, Lagos, Nasarawa, Niger, Ogun, Ondo, Osun, Oyo, Plateau, Sokoto, Taraba, Yobe, Zamafara and the FCT as at March 31, 2021.
- 3. Domestic Debt Stock Figures for Rivers State were as at December 30, 2018.

LAGOS STATE





Land Area: 1,381 sq mi

Total FAAC Allocation 2020

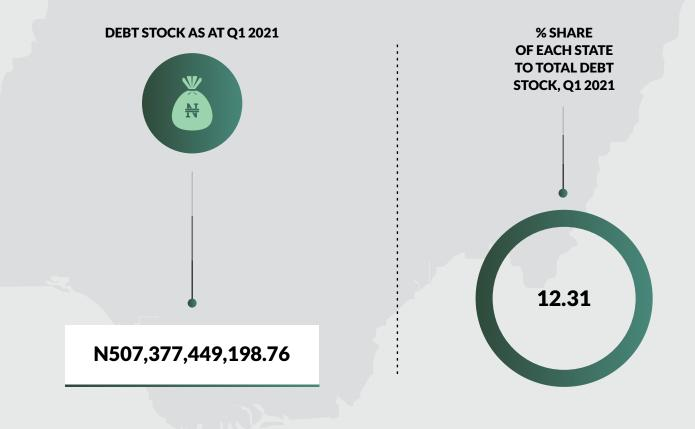
N115,932,620,456.70

Population: 12,100,616

Total IGR As At Full Year 2020

N418,988,587,897.11

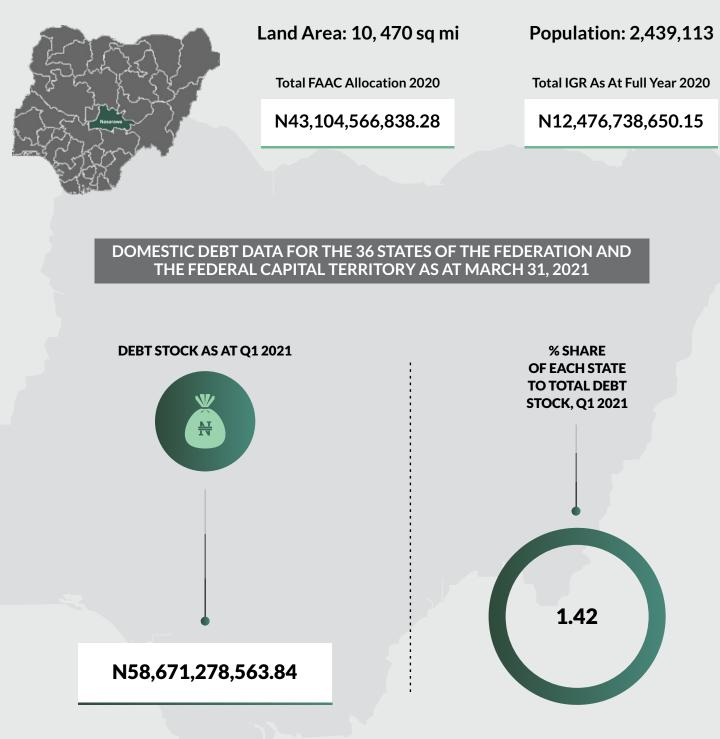
DOMESTIC DEBT DATA FOR THE 36 STATES OF THE FEDERATION AND THE FEDERAL CAPITAL TERRITORY AS AT MARCH 31, 2021



- 1. This Domestic Debt Data Report is generated from the signed-off submissions received from the States and the FCT.
- Domestic Debt Stock for Thirty five (35) States: Abia, Adamawa, Akwa Ibom, Anambra, Bauchi, Bayelsa, Benue, Borno, Cross River, Delta, Ebonyi, Edo, Ekiti, Enugu, Gombe, Imo, Jigawa, Kaduna, Kano, Kebbi, Kogi, Kwara, Lagos, Nasarawa, Niger, Ogun, Ondo, Osun, Oyo, Plateau, Sokoto, Taraba, Yobe, Zamafara and the FCT as at March 31, 2021.
- 3. Domestic Debt Stock Figures for Rivers State were as at December 30, 2018.

NASARAWA STATE





- 1. This Domestic Debt Data Report is generated from the signed-off submissions received from the States and the FCT.
- Domestic Debt Stock for Thirty five (35) States: Abia, Adamawa, Akwa Ibom, Anambra, Bauchi, Bayelsa, Benue, Borno, Cross River, Delta, Ebonyi, Edo, Ekiti, Enugu, Gombe, Imo, Jigawa, Kaduna, Kano, Kebbi, Kogi, Kwara, Lagos, Nasarawa, Niger, Ogun, Ondo, Osun, Oyo, Plateau, Sokoto, Taraba, Yobe, Zamafara and the FCT as at March 31, 2021.
- 3. Domestic Debt Stock Figures for Rivers State were as at December 30, 2018.





Land Area: 10, 470 sq mi

Total FAAC Allocation 2020

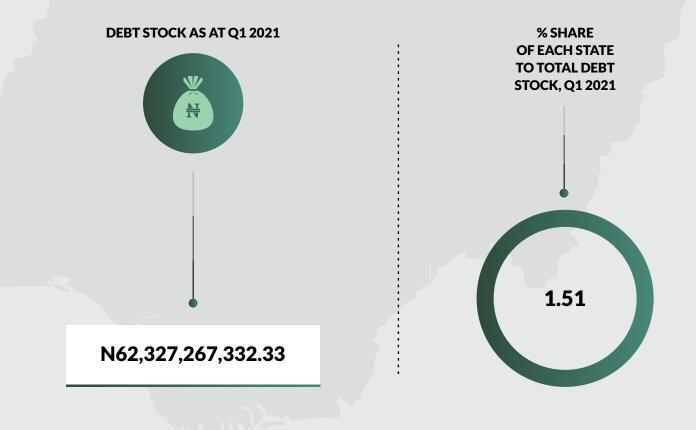
N54,567,994,993.75

Population: 5,343,260

Total IGR As At Full Year 2020

N10,524,281,921.17

DOMESTIC DEBT DATA FOR THE 36 STATES OF THE FEDERATION AND THE FEDERAL CAPITAL TERRITORY AS AT MARCH 31, 2021



- 1. This Domestic Debt Data Report is generated from the signed-off submissions received from the States and the FCT.
- Domestic Debt Stock for Thirty five (35) States: Abia, Adamawa, Akwa Ibom, Anambra, Bauchi, Bayelsa, Benue, Borno, Cross River, Delta, Ebonyi, Edo, Ekiti, Enugu, Gombe, Imo, Jigawa, Kaduna, Kano, Kebbi, Kogi, Kwara, Lagos, Nasarawa, Niger, Ogun, Ondo, Osun, Oyo, Plateau, Sokoto, Taraba, Yobe, Zamafara and the FCT as at March 31, 2021.
- 3. Domestic Debt Stock Figures for Rivers State were as at December 30, 2018.





Land Area: 6,556.23 sq mi

Total FAAC Allocation 2020

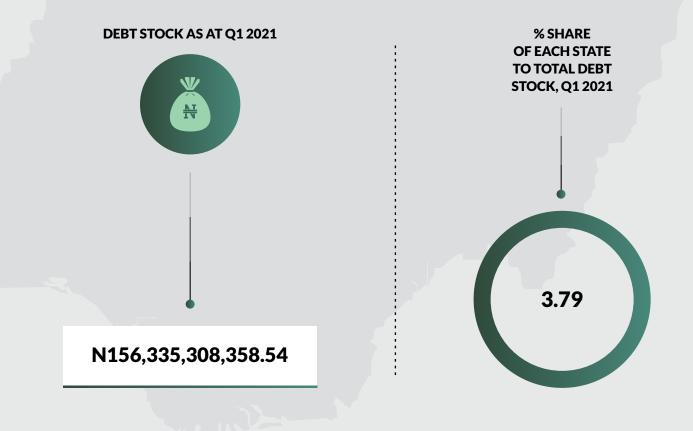
N37,679,432,983.66

Population: 5,024,191

Total IGR As At Full Year 2020

N50,749,595,850.07

DOMESTIC DEBT DATA FOR THE 36 STATES OF THE FEDERATION AND THE FEDERAL CAPITAL TERRITORY AS AT MARCH 31, 2021



- 1. This Domestic Debt Data Report is generated from the signed-off submissions received from the States and the FCT.
- Domestic Debt Stock for Thirty five (35) States: Abia, Adamawa, Akwa Ibom, Anambra, Bauchi, Bayelsa, Benue, Borno, Cross River, Delta, Ebonyi, Edo, Ekiti, Enugu, Gombe, Imo, Jigawa, Kaduna, Kano, Kebbi, Kogi, Kwara, Lagos, Nasarawa, Niger, Ogun, Ondo, Osun, Oyo, Plateau, Sokoto, Taraba, Yobe, Zamafara and the FCT as at March 31, 2021.
- 3. Domestic Debt Stock Figures for Rivers State were as at December 30, 2018.

ONDO STATE





Land Area: 6,000 sq mi

Total FAAC Allocation 2020

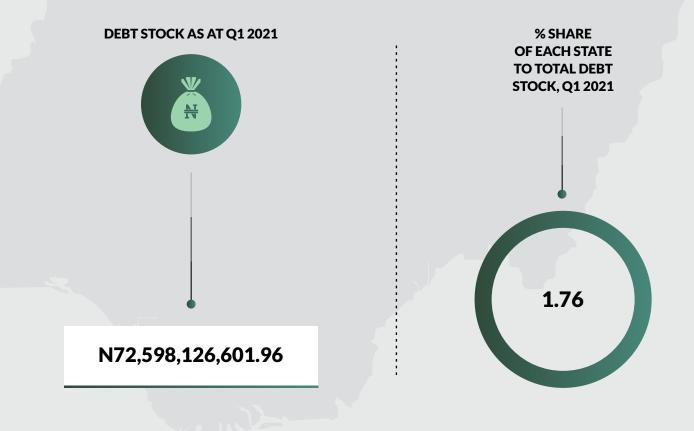
N46,651,761,688.76

Population: 4,515,660

Total IGR As At Full Year 2020

N24,848,466,192.88

DOMESTIC DEBT DATA FOR THE 36 STATES OF THE FEDERATION AND THE FEDERAL CAPITAL TERRITORY AS AT MARCH 31, 2021



- 1. This Domestic Debt Data Report is generated from the signed-off submissions received from the States and the FCT.
- Domestic Debt Stock for Thirty five (35) States: Abia, Adamawa, Akwa Ibom, Anambra, Bauchi, Bayelsa, Benue, Borno, Cross River, Delta, Ebonyi, Edo, Ekiti, Enugu, Gombe, Imo, Jigawa, Kaduna, Kano, Kebbi, Kogi, Kwara, Lagos, Nasarawa, Niger, Ogun, Ondo, Osun, Oyo, Plateau, Sokoto, Taraba, Yobe, Zamafara and the FCT as at March 31, 2021.
- 3. Domestic Debt Stock Figures for Rivers State were as at December 30, 2018.

OSUN STATE





Land Area: 3,572 sq mi

Total FAAC Allocation 2020

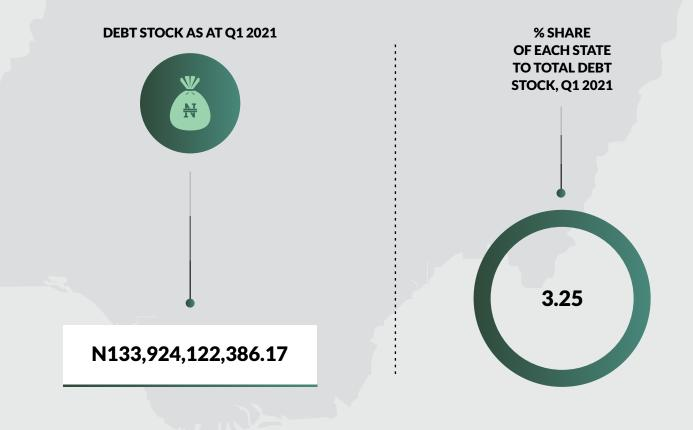
N30,627,107,890.14

Population: 4,536,877

Total IGR As At Full Year 2020

N19,668,371,916.01

DOMESTIC DEBT DATA FOR THE 36 STATES OF THE FEDERATION AND THE FEDERAL CAPITAL TERRITORY AS AT MARCH 31, 2021



- 1. This Domestic Debt Data Report is generated from the signed-off submissions received from the States and the FCT.
- Domestic Debt Stock for Thirty five (35) States: Abia, Adamawa, Akwa Ibom, Anambra, Bauchi, Bayelsa, Benue, Borno, Cross River, Delta, Ebonyi, Edo, Ekiti, Enugu, Gombe, Imo, Jigawa, Kaduna, Kano, Kebbi, Kogi, Kwara, Lagos, Nasarawa, Niger, Ogun, Ondo, Osun, Oyo, Plateau, Sokoto, Taraba, Yobe, Zamafara and the FCT as at March 31, 2021.
- 3. Domestic Debt Stock Figures for Rivers State were as at December 30, 2018.

OYO STATE





Land Area: 10,986 sq mi

Total FAAC Allocation 2020

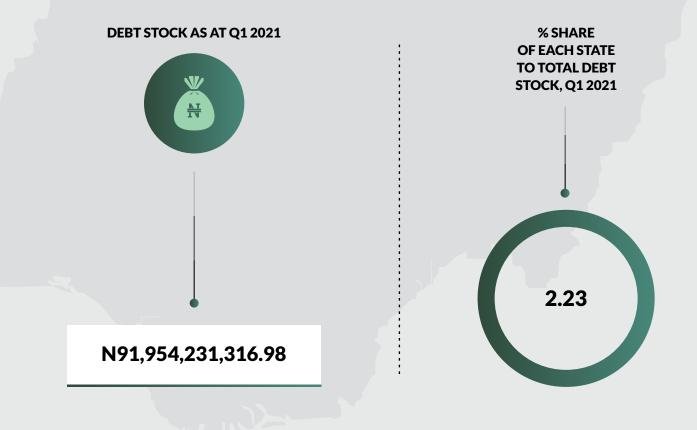
N53,664,588,449.85

Population: 7,540,300

Total IGR As At Full Year 2020

N38,042,733,036.47

DOMESTIC DEBT DATA FOR THE 36 STATES OF THE FEDERATION AND THE FEDERAL CAPITAL TERRITORY AS AT MARCH 31, 2021



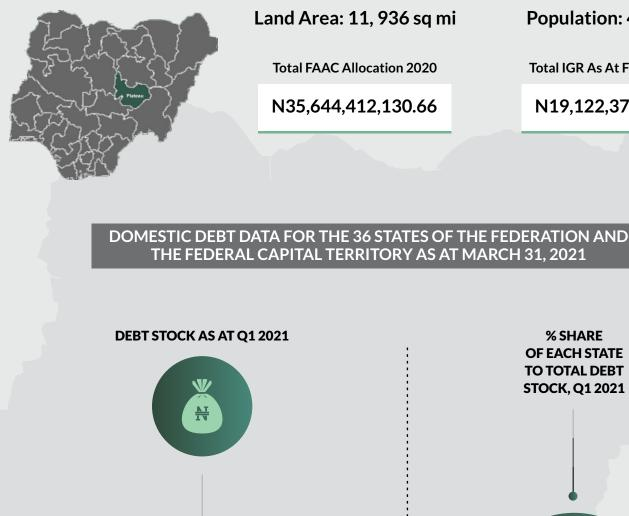
- 1. This Domestic Debt Data Report is generated from the signed-off submissions received from the States and the FCT.
- Domestic Debt Stock for Thirty five (35) States: Abia, Adamawa, Akwa Ibom, Anambra, Bauchi, Bayelsa, Benue, Borno, Cross River, Delta, Ebonyi, Edo, Ekiti, Enugu, Gombe, Imo, Jigawa, Kaduna, Kano, Kebbi, Kogi, Kwara, Lagos, Nasarawa, Niger, Ogun, Ondo, Osun, Oyo, Plateau, Sokoto, Taraba, Yobe, Zamafara and the FCT as at March 31, 2021.
- 3. Domestic Debt Stock Figures for Rivers State were as at December 30, 2018.



Population: 4,075,392

Total IGR As At Full Year 2020

N19,122,375,801.59





Important Notes:

- This Domestic Debt Data Report is generated from the signed-off submissions received from the States and the FCT. 1.
- 2. Domestic Debt Stock for Thirty five (35) States: Abia, Adamawa, Akwa Ibom, Anambra, Bauchi, Bayelsa, Benue, Borno, Cross River, Delta, Ebonyi, Edo, Ekiti, Enugu, Gombe, Imo, Jigawa, Kaduna, Kano, Kebbi, Kogi, Kwara, Lagos, Nasarawa, Niger, Ogun, Ondo, Osun, Oyo, Plateau, Sokoto, Taraba, Yobe, Zamafara and the FCT as at March 31, 2021.
- З. Domestic Debt Stock Figures for Rivers State were as at December 30, 2018.

N134,223,134,679.17

32

RIVERS STATE





Land Area: 4,277 sq mi

Total FAAC Allocation 2020

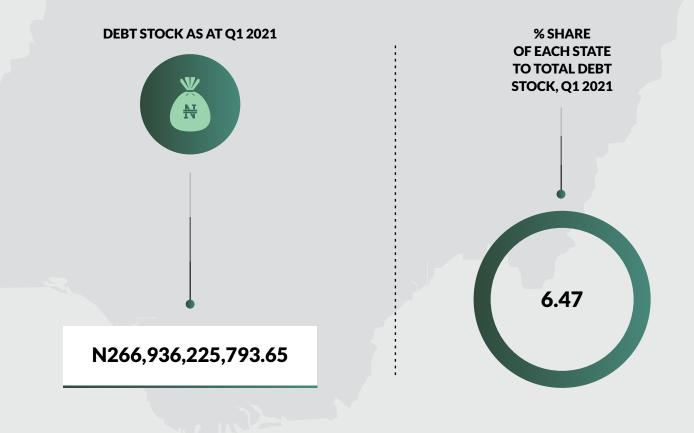
N141,187,041,344.69

Population: 7,023,942

Total IGR As At Full Year 2020

N117,189,729,245.29

DOMESTIC DEBT DATA FOR THE 36 STATES OF THE FEDERATION AND THE FEDERAL CAPITAL TERRITORY AS AT MARCH 31, 2021



- 1. This Domestic Debt Data Report is generated from the signed-off submissions received from the States and the FCT.
- Domestic Debt Stock for Thirty five (35) States: Abia, Adamawa, Akwa Ibom, Anambra, Bauchi, Bayelsa, Benue, Borno, Cross River, Delta, Ebonyi, Edo, Ekiti, Enugu, Gombe, Imo, Jigawa, Kaduna, Kano, Kebbi, Kogi, Kwara, Lagos, Nasarawa, Niger, Ogun, Ondo, Osun, Oyo, Plateau, Sokoto, Taraba, Yobe, Zamafara and the FCT as at March 31, 2021.
- 3. Domestic Debt Stock Figures for Rivers State were as at December 30, 2018.





Land Area: 10,028 sq mi

Total FAAC Allocation 2020

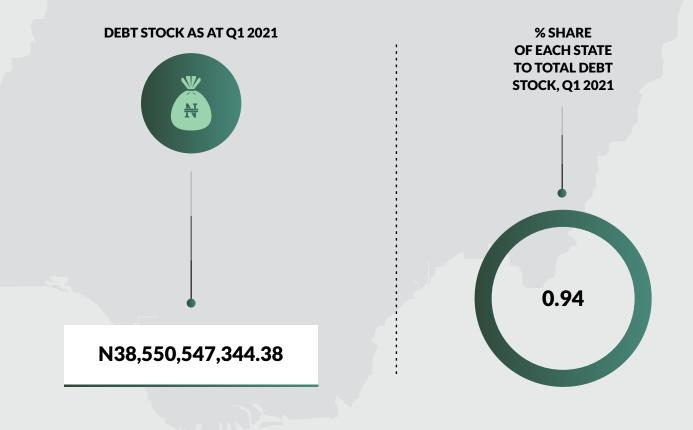
N54,118,448,840.43

Population: 4,831,152

Total IGR As At Full Year 2020

N11,796,827,128.19

DOMESTIC DEBT DATA FOR THE 36 STATES OF THE FEDERATION AND THE FEDERAL CAPITAL TERRITORY AS AT MARCH 31, 2021



- 1. This Domestic Debt Data Report is generated from the signed-off submissions received from the States and the FCT.
- Domestic Debt Stock for Thirty five (35) States: Abia, Adamawa, Akwa Ibom, Anambra, Bauchi, Bayelsa, Benue, Borno, Cross River, Delta, Ebonyi, Edo, Ekiti, Enugu, Gombe, Imo, Jigawa, Kaduna, Kano, Kebbi, Kogi, Kwara, Lagos, Nasarawa, Niger, Ogun, Ondo, Osun, Oyo, Plateau, Sokoto, Taraba, Yobe, Zamafara and the FCT as at March 31, 2021.
- 3. Domestic Debt Stock Figures for Rivers State were as at December 30, 2018.





Land Area: 21, 032 sq mi

Total FAAC Allocation 2020

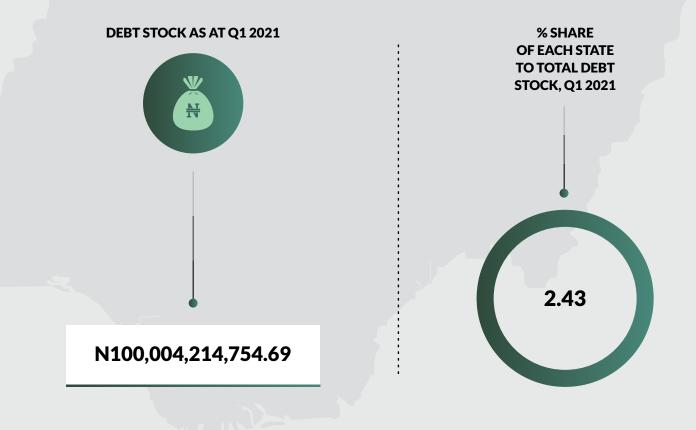
N43,826,280,935.45

Population: 2,968,132

Total IGR As At Full Year 2020

N8,114,973,143.14

DOMESTIC DEBT DATA FOR THE 36 STATES OF THE FEDERATION AND THE FEDERAL CAPITAL TERRITORY AS AT MARCH 31, 2021

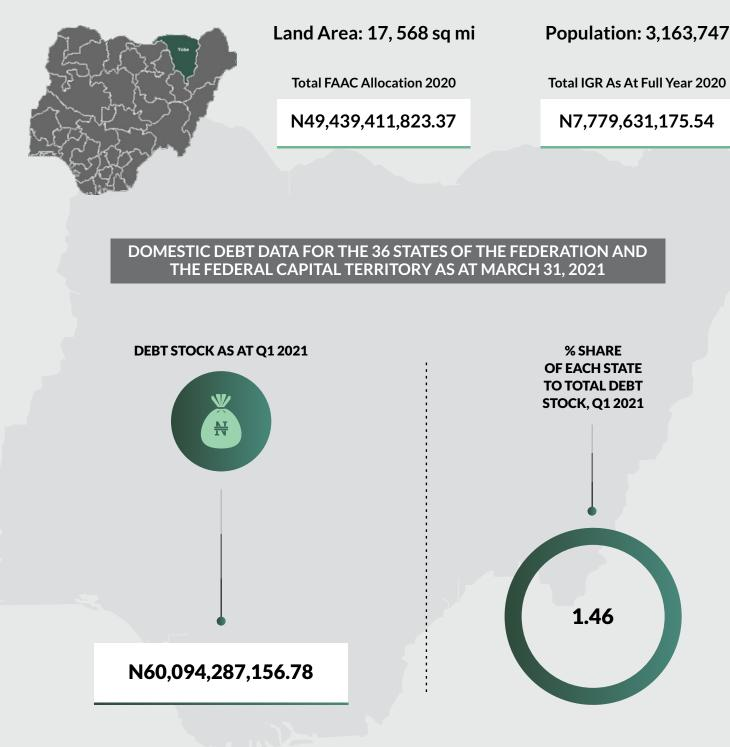


Important Notes:

- 1. This Domestic Debt Data Report is generated from the signed-off submissions received from the States and the FCT.
- Domestic Debt Stock for Thirty five (35) States: Abia, Adamawa, Akwa Ibom, Anambra, Bauchi, Bayelsa, Benue, Borno, Cross River, Delta, Ebonyi, Edo, Ekiti, Enugu, Gombe, Imo, Jigawa, Kaduna, Kano, Kebbi, Kogi, Kwara, Lagos, Nasarawa, Niger, Ogun, Ondo, Osun, Oyo, Plateau, Sokoto, Taraba, Yobe, Zamafara and the FCT as at March 31, 2021.
- 3. Domestic Debt Stock Figures for Rivers State were as at December 30, 2018.

YOBE STATE





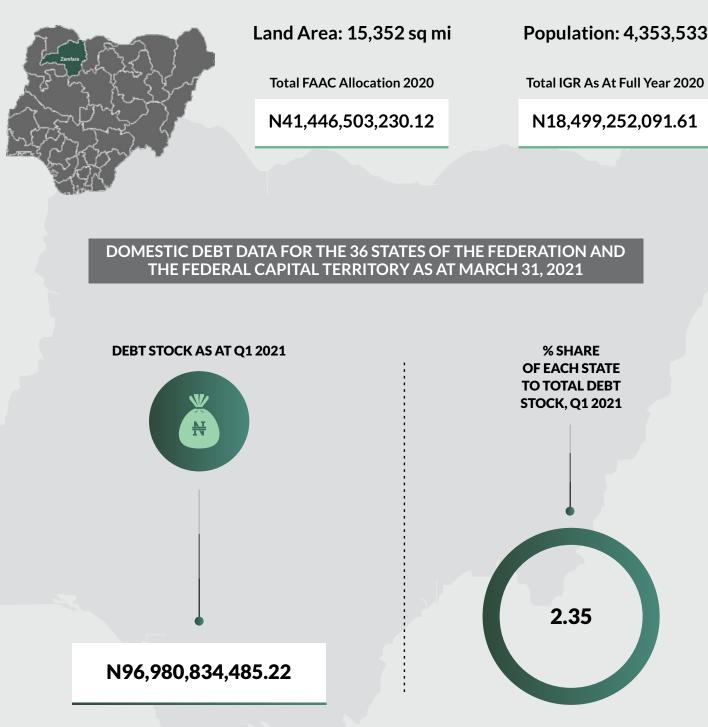
Important Notes:

- 1. This Domestic Debt Data Report is generated from the signed-off submissions received from the States and the FCT.
- Domestic Debt Stock for Thirty five (35) States: Abia, Adamawa, Akwa Ibom, Anambra, Bauchi, Bayelsa, Benue, Borno, Cross River, Delta, Ebonyi, Edo, Ekiti, Enugu, Gombe, Imo, Jigawa, Kaduna, Kano, Kebbi, Kogi, Kwara, Lagos, Nasarawa, Niger, Ogun, Ondo, Osun, Oyo, Plateau, Sokoto, Taraba, Yobe, Zamafara and the FCT as at March 31, 2021.
- 3. Domestic Debt Stock Figures for Rivers State were as at December 30, 2018.

36

ZAMFARA STATE





Important Notes:

- 1. This Domestic Debt Data Report is generated from the signed-off submissions received from the States and the FCT.
- Domestic Debt Stock for Thirty five (35) States: Abia, Adamawa, Akwa Ibom, Anambra, Bauchi, Bayelsa, Benue, Borno, Cross River, Delta, Ebonyi, Edo, Ekiti, Enugu, Gombe, Imo, Jigawa, Kaduna, Kano, Kebbi, Kogi, Kwara, Lagos, Nasarawa, Niger, Ogun, Ondo, Osun, Oyo, Plateau, Sokoto, Taraba, Yobe, Zamafara and the FCT as at March 31, 2021.
- 3. Domestic Debt Stock Figures for Rivers State were as at December 30, 2018.

37

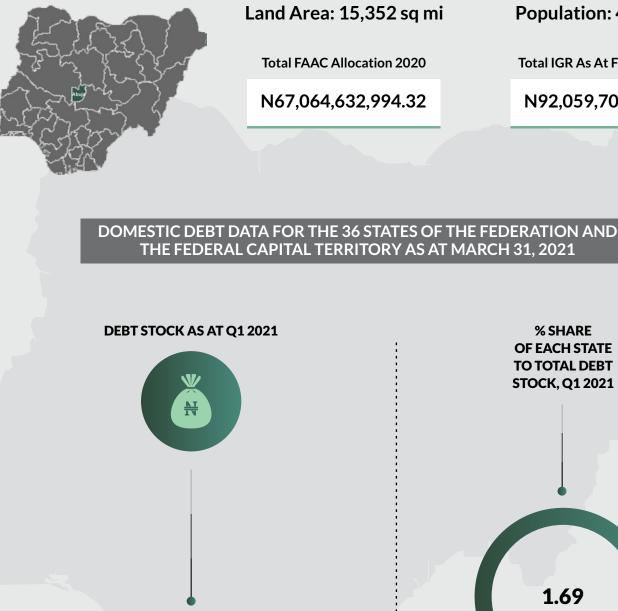
FCT-ABUJA



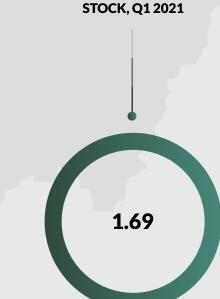
Population: 4,353,533

Total IGR As At Full Year 2020

N92,059,700,897.42



N69,532,417,465.77



% SHARE **OF EACH STATE TO TOTAL DEBT**

Important Notes:

- This Domestic Debt Data Report is generated from the signed-off submissions received from the States and the FCT. 1.
- 2. Domestic Debt Stock for Thirty five (35) States: Abia, Adamawa, Akwa Ibom, Anambra, Bauchi, Bayelsa, Benue, Borno, Cross River, Delta, Ebonyi, Edo, Ekiti, Enugu, Gombe, Imo, Jigawa, Kaduna, Kano, Kebbi, Kogi, Kwara, Lagos, Nasarawa, Niger, Ogun, Ondo, Osun, Oyo, Plateau, Sokoto, Taraba, Yobe, Zamafara and the FCT as at March 31, 2021.
- З. Domestic Debt Stock Figures for Rivers State were as at December 30, 2018.

TOTAL



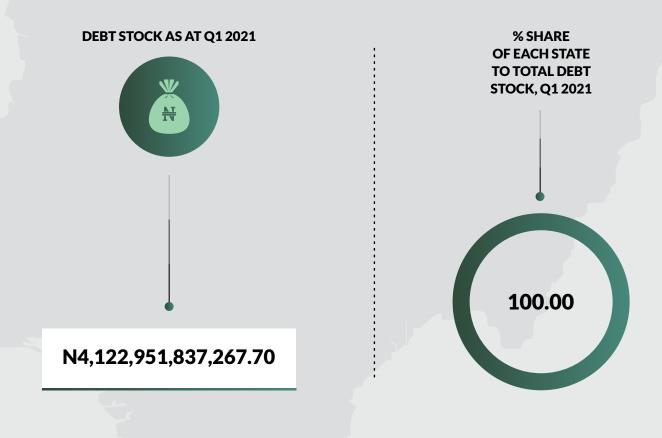
Total FAAC Allocation 2020

Total IGR As At Full Year 2020

N2,295,879,535,222.53

N1,306,075,020,099.92

DOMESTIC DEBT DATA FOR THE 36 STATES OF THE FEDERATION AND THE FEDERAL CAPITAL TERRITORY AS AT MARCH 31, 2021

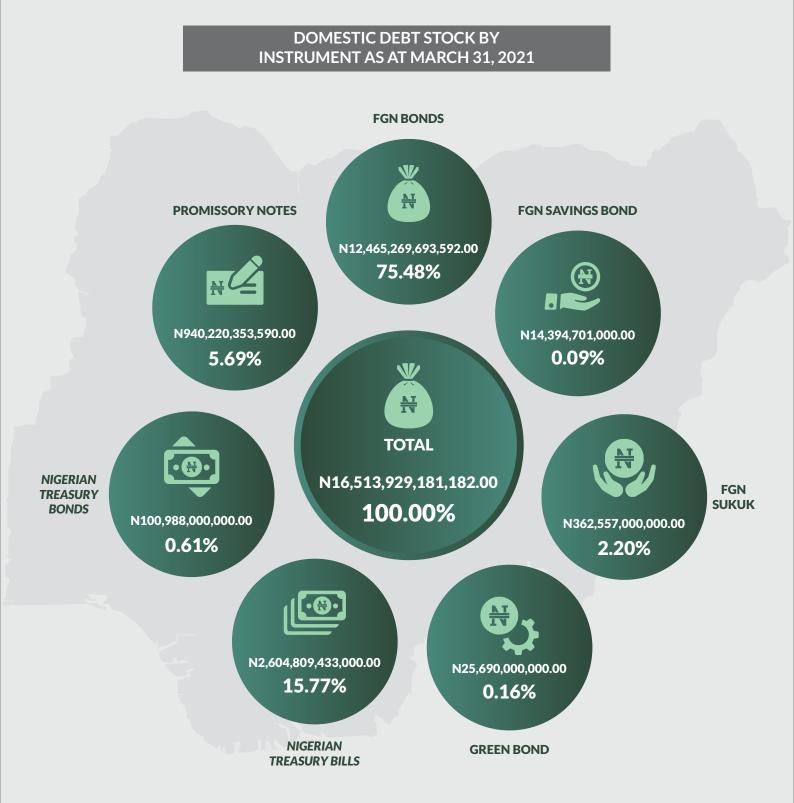


Important Notes:

- 1. This Domestic Debt Data Report is generated from the signed-off submissions received from the States and the FCT.
- Domestic Debt Stock for Thirty five (35) States: Abia, Adamawa, Akwa Ibom, Anambra, Bauchi, Bayelsa, Benue, Borno, Cross River, Delta, Ebonyi, Edo, Ekiti, Enugu, Gombe, Imo, Jigawa, Kaduna, Kano, Kebbi, Kogi, Kwara, Lagos, Nasarawa, Niger, Ogun, Ondo, Osun, Oyo, Plateau, Sokoto, Taraba, Yobe, Zamafara and the FCT as at March 31, 2021.
- 3. Domestic Debt Stock Figures for Rivers State were as at December 30, 2018.

FEDERAL GOVERNMENT DOMESTIC DEBT STOCK BY INSTRUMENT AS AT MARCH 31, 2021

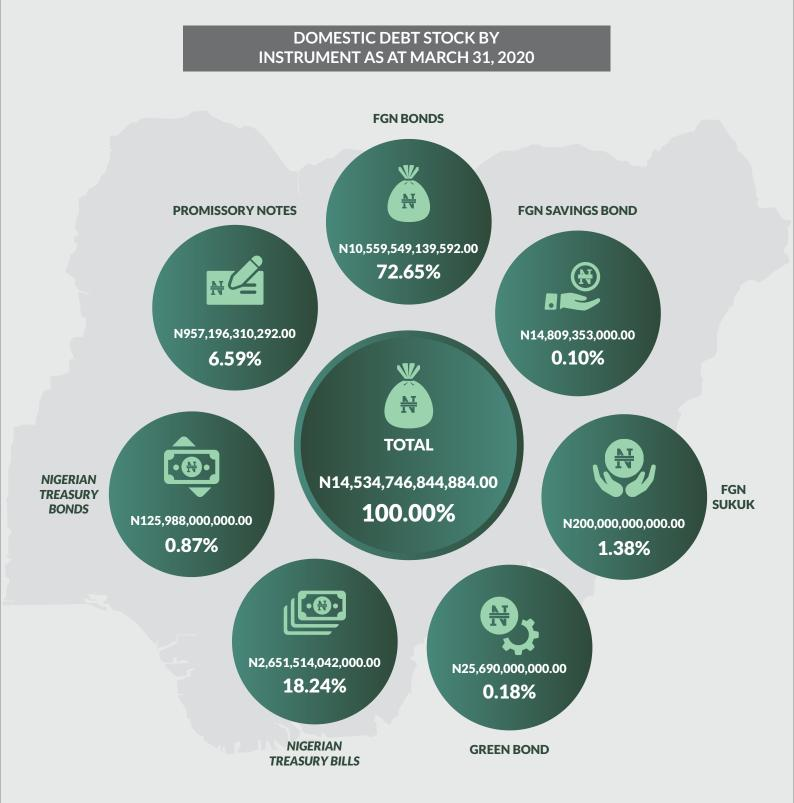




Note: * These are non-interest Notes issued to settle the arrears of the Federal Government to Local Contractors.

FEDERAL GOVERNMENT DOMESTIC DEBT STOCK BY INSTRUMENT AS AT MARCH 31, 2021

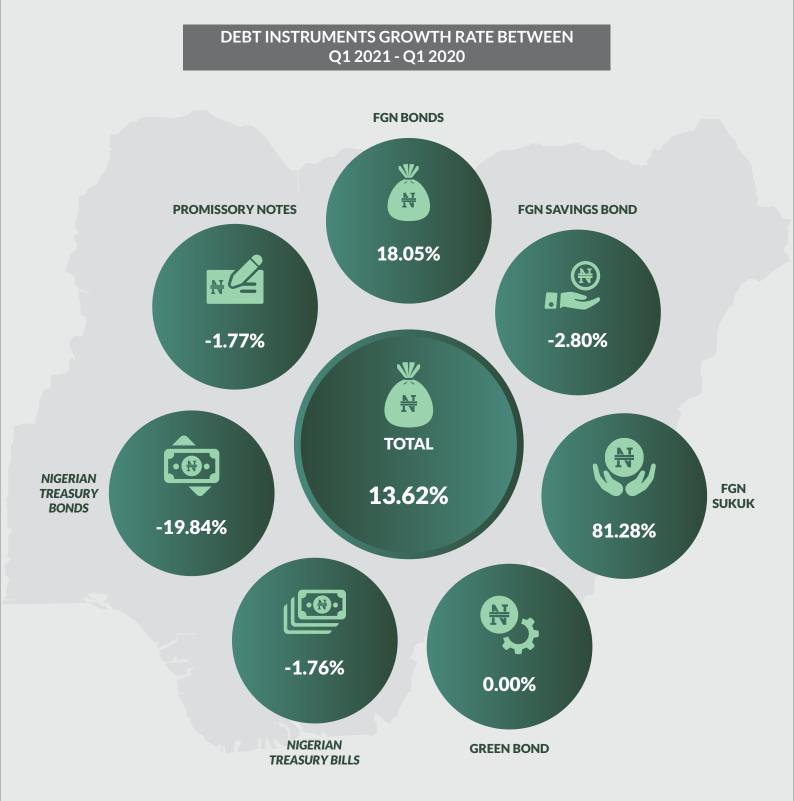




Note: * These are non-interest Notes issued to settle the arrears of the Federal Government to Local Contractors.

FEDERAL GOVERNMENT DOMESTIC DEBT STOCK BY INSTRUMENT AS AT MARCH 31, 2021



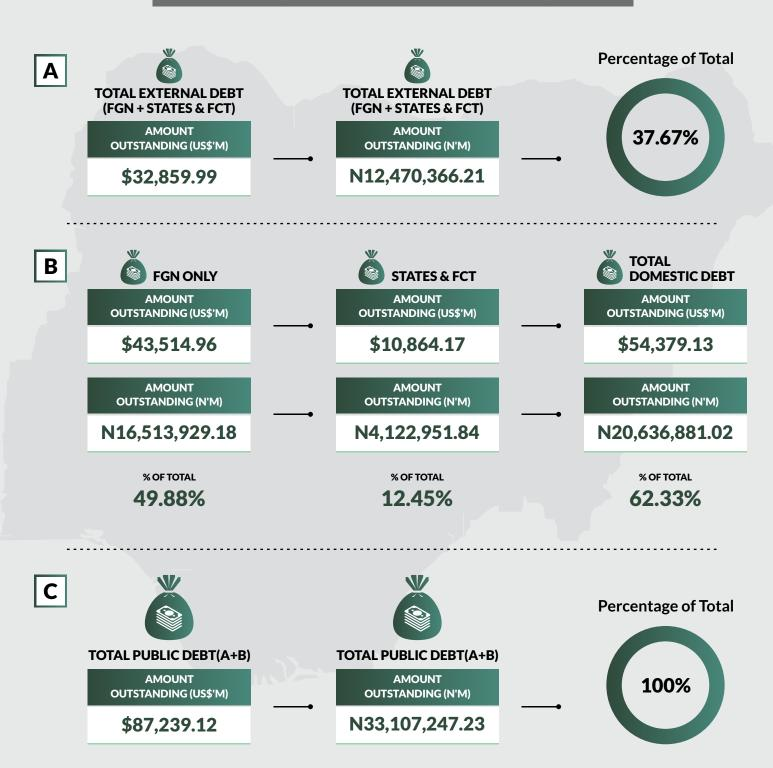


Note: * These are non-interest Notes issued to settle the arrears of the Federal Government to Local Contractors.

NIGERIA'S TOTAL PUBLIC DEBT PORTFOLIO AS AT MARCH 31, 2021



PUBLIC DEBT STOCK - EXTERNAL AND DOMESTIC DEBT OF THE FGN, STATES AND FCT AS AT MARCH 31, 2021



Important Notes:

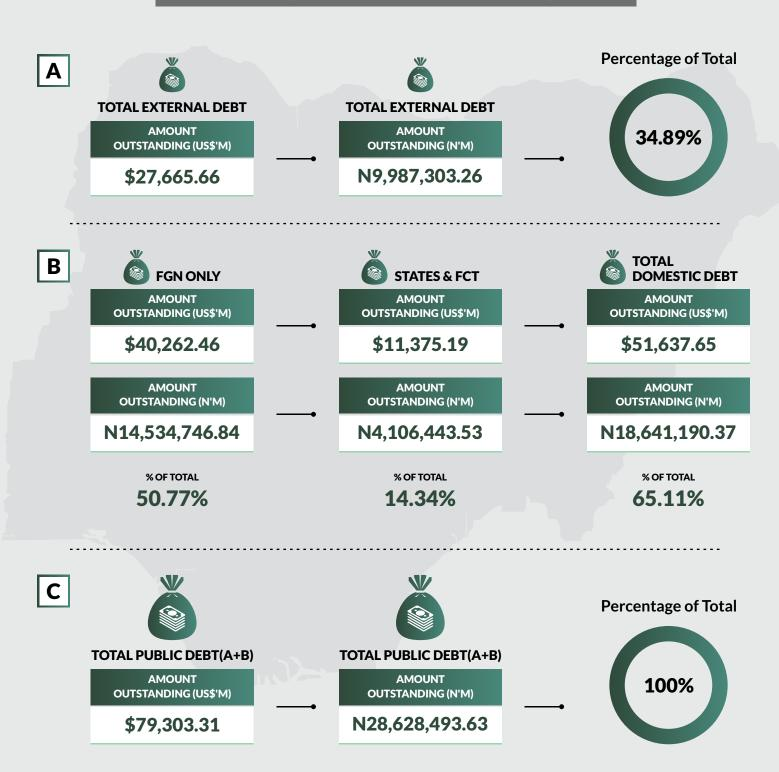
1. Domestic Debt Stock for Thirty-four (34) States, (Abia, Adamawa, Akwa-Ibom, Anambra, Bauchi, Bayelsa, Benue, Borno, Cross-River, Delta, Ebonyi, Edo, Ekiti, Enugu, Gombe, Imo, Jigawa, Kaduna, Kebbi, Kogi, Kwara, Lagos, Nasarawa, Niger, Ogun, Ondo, Osun Plateau, Sokoto, Taraba, Yobe, Zamfara and the FCT) were as at December 31, 2020.

Domestic Debt Stock figures for Katsina State was as at September 30, 2020, while Domestic Debt Stock for Rivers State was as at December 31, 2018. 2. CBN Official Exchange Rate of US\$1 to NGN381 as at December 31, 2020 was used for conversion.

NIGERIA'S TOTAL PUBLIC DEBT PORTFOLIO AS AT MARCH 31, 2021



PUBLIC DEBT STOCK - EXTERNAL AND DOMESTIC DEBT OF THE FGN, STATES AND FCT AS AT MARCH 31, 2020



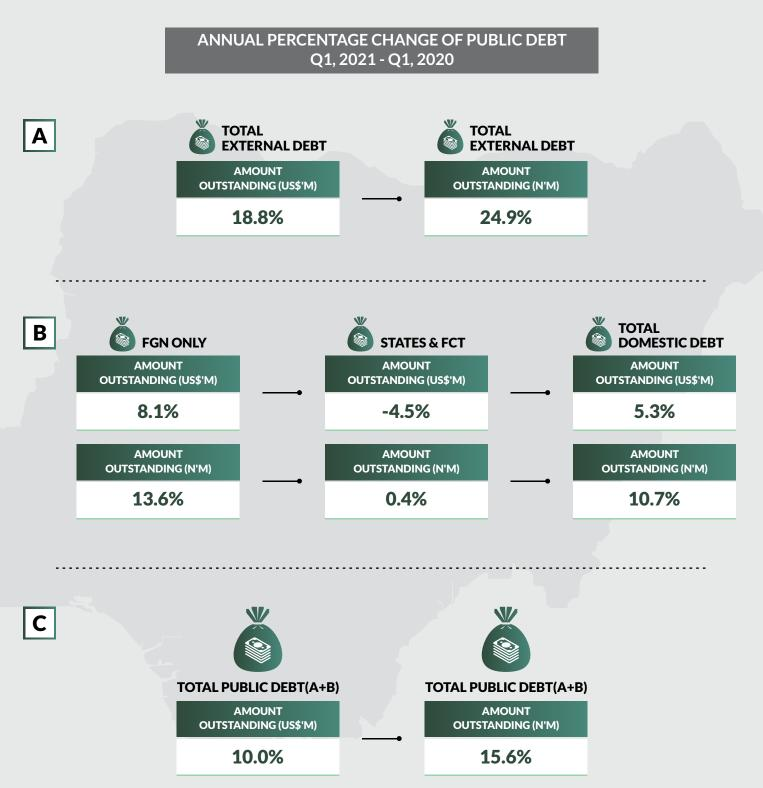
Important Notes:

 Domestic Debt Stock for Thirty-four (34) States, (Abia, Adamawa, Akwa-Ibom, Anambra, Bauchi, Bayelsa, Benue, Borno, Cross-River, Delta, Ebonyi, Edo, Ekiti, Enugu, Gombe, Imo, Jigawa, Kaduna, Kebbi, Kogi, Kwara, Lagos, Nasarawa, Niger, Ogun, Ondo, Osun Plateau, Sokoto, Taraba, Yobe, Zamfara and the FCT) were as at December 31, 2020.

Domestic Debt Stock figures for Katsina State was as at September 30, 2020, while Domestic Debt Stock for Rivers State was as at December 31, 2018. 2. CBN Official Exchange Rate of US\$1 to NGN381 as at December 31, 2020 was used for conversion.

NIGERIA'S TOTAL PUBLIC DEBT PORTFOLIO AS AT MARCH 31, 2021






Important Notes:

- 1. Domestic Debt Stock for Thirty-four (34) States, (Abia, Adamawa, Akwa-Ibom, Anambra, Bauchi, Bayelsa, Benue, Borno, Cross-River, Delta, Ebonyi, Edo, Ekiti, Enugu, Gombe, Imo, Jigawa, Kaduna, Kebbi, Kogi, Kwara, Lagos, Nasarawa, Niger, Ogun, Ondo, Osun Plateau, Sokoto, Taraba, Yobe, Zamfara and the FCT) were as at December 31, 2020.
- Domestic Debt Stock figures for Katsina State was as at September 30, 2020, while Domestic Debt Stock for Rivers State was as at December 31, 2018. 2. CBN Official Exchange Rate of US\$1 to NGN381 as at December 31, 2020 was used for conversion.

FEDERAL GOVERNMENT ACTUAL DOMESTIC DEBT SERVICE FOR FIRST QUARTER, 2021






NOTES: *Principal Repayment is in respect of Promissory Notes.

FEDERAL GOVERNMENT ACTUAL DOMESTIC DEBT SERVICE FOR FIRST QUARTER, 2021



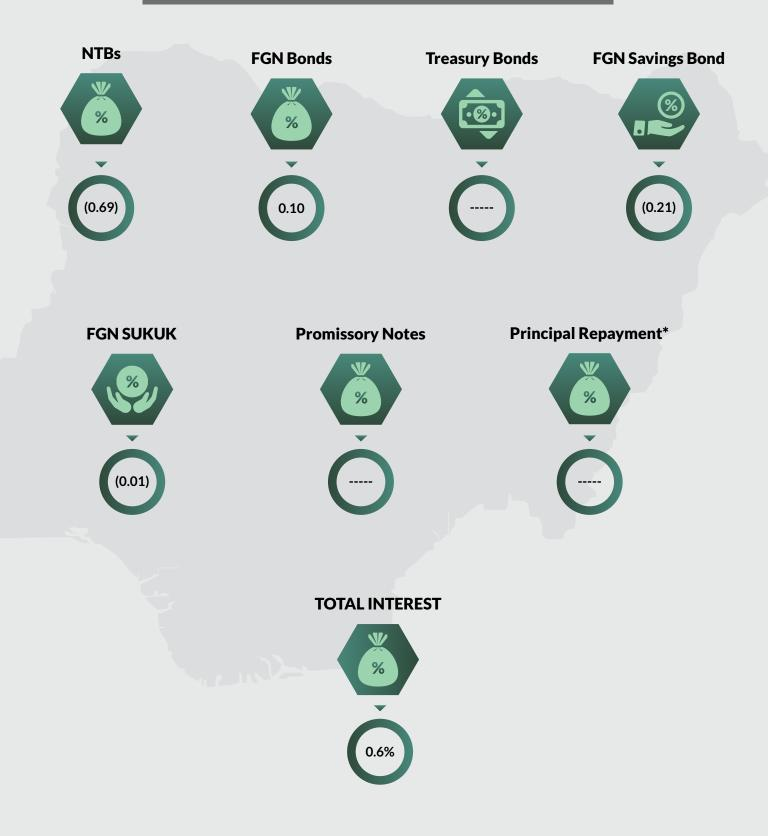


NOTES: *Principal Repayment is in respect of Promissory Notes.

FEDERAL GOVERNMENT ACTUAL DOMESTIC DEBT SERVICE FOR FIRST QUARTER, 2021



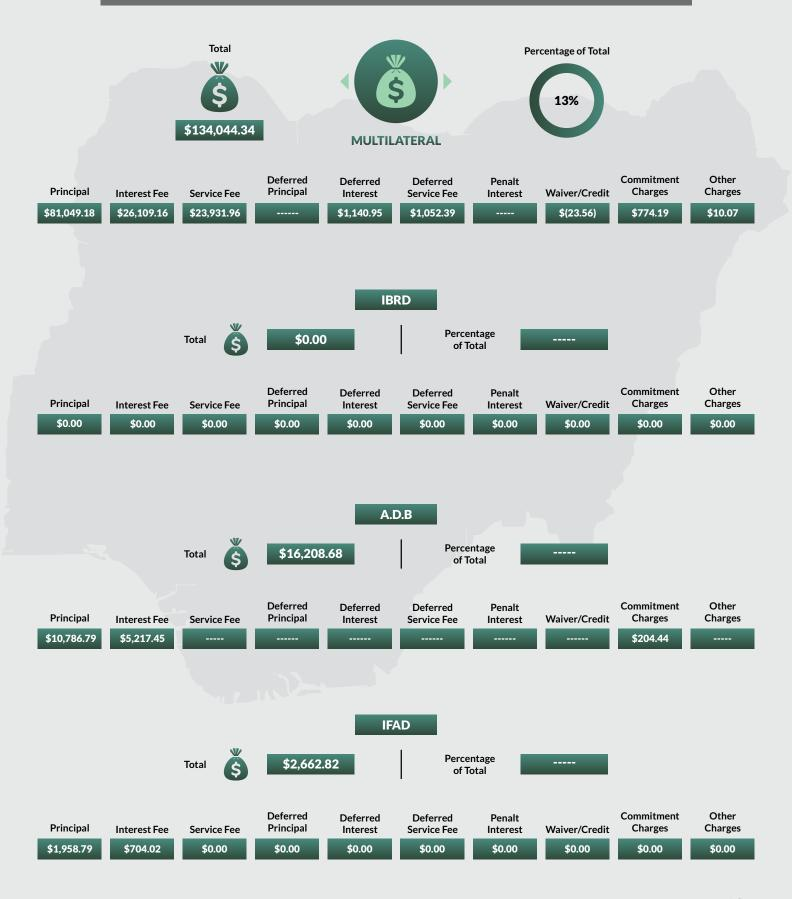
% CHANGE OF FGN ACTUAL DOMESTIC DEBT SERVICE Q1, 2021 & Q1, 2020



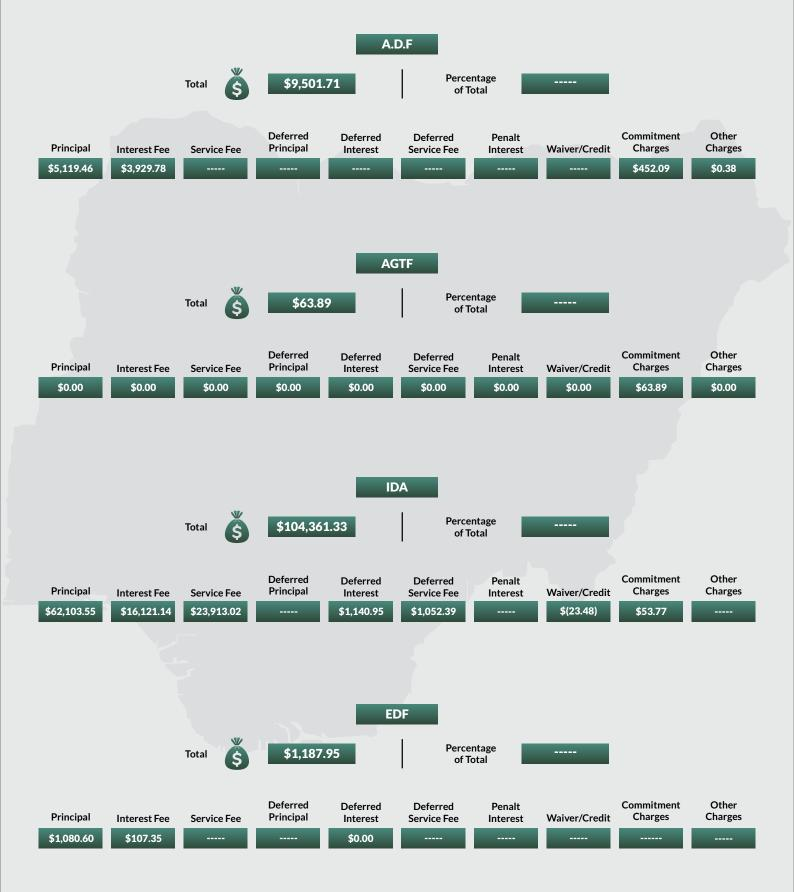
NOTES: *Principal Repayment is in respect of Promissory Notes.



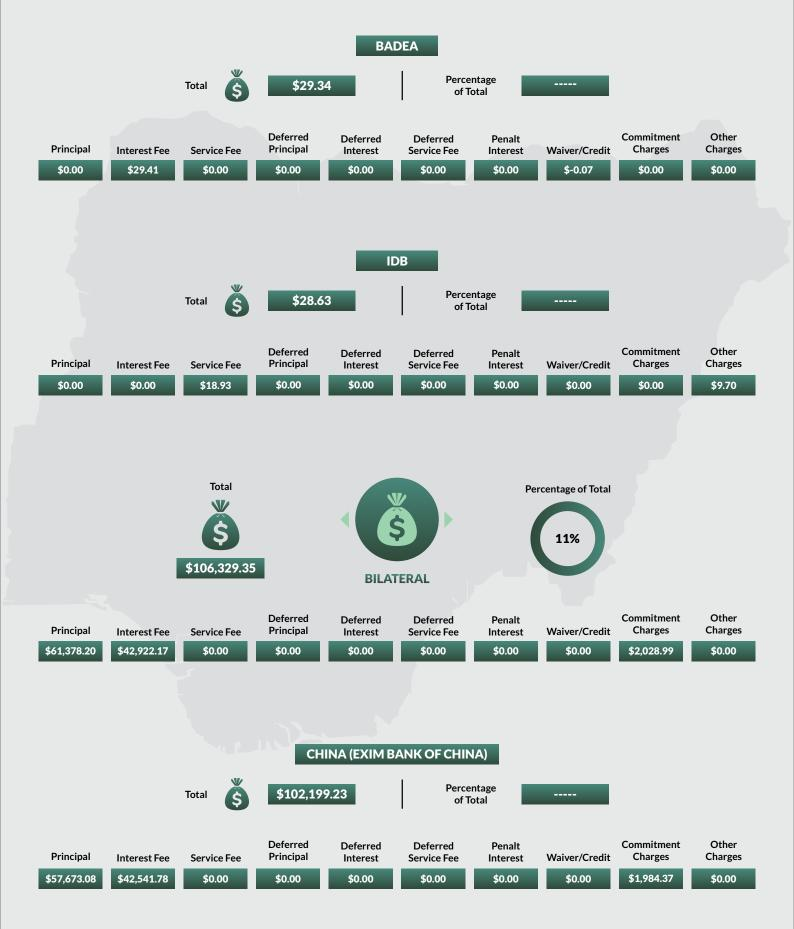
ACTUAL EXTERNAL DEBT SERVICE PAYMENTS JANUARY - MARCH, 2021



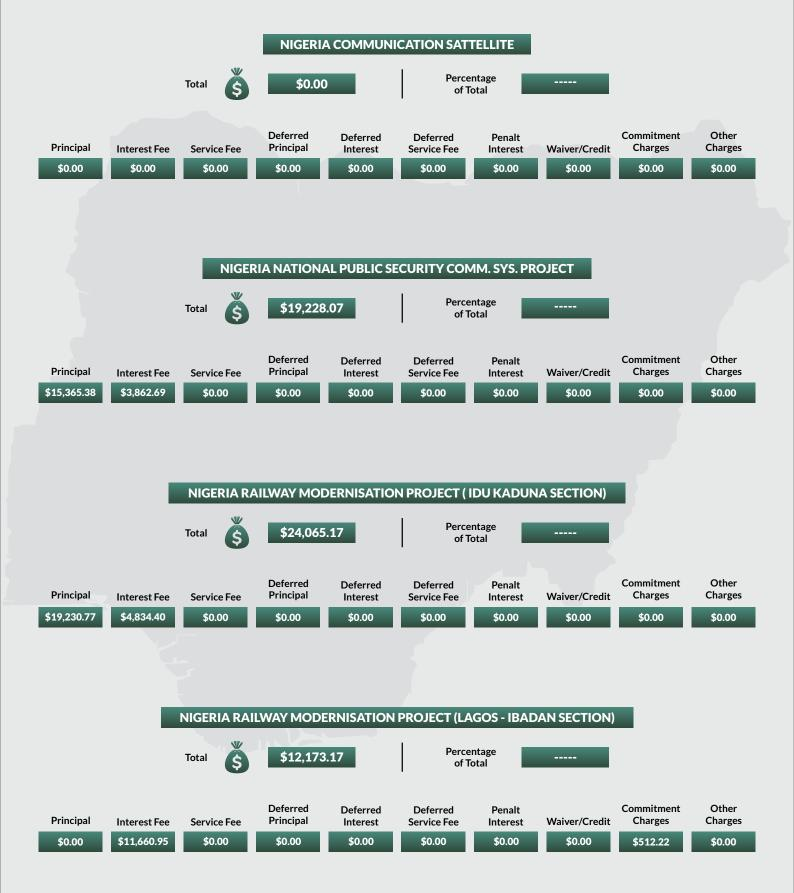




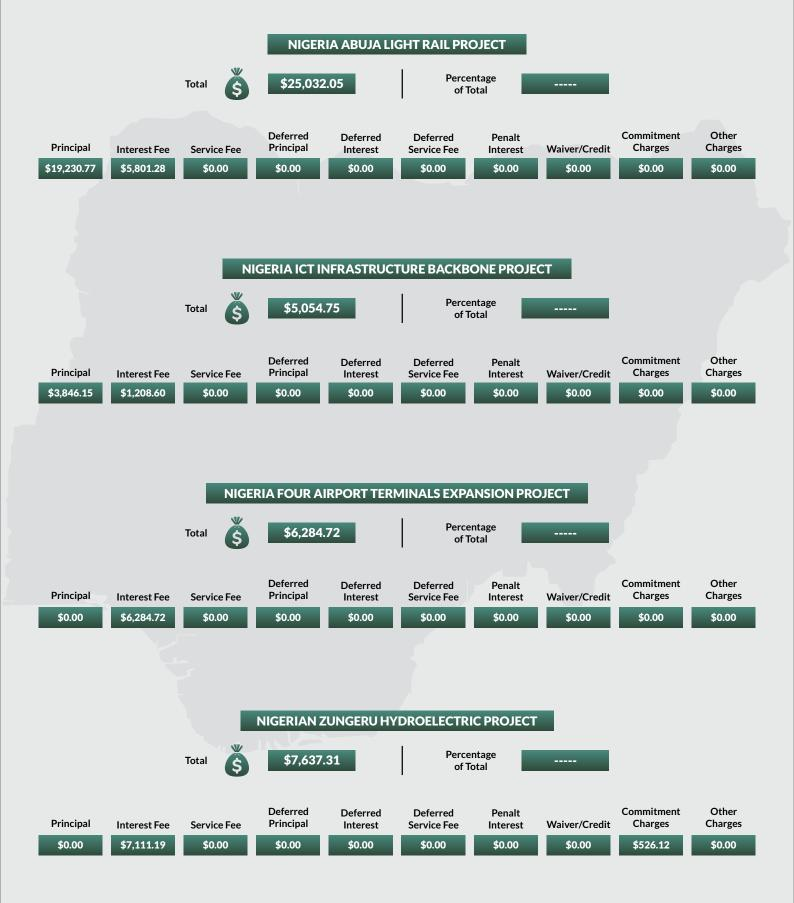




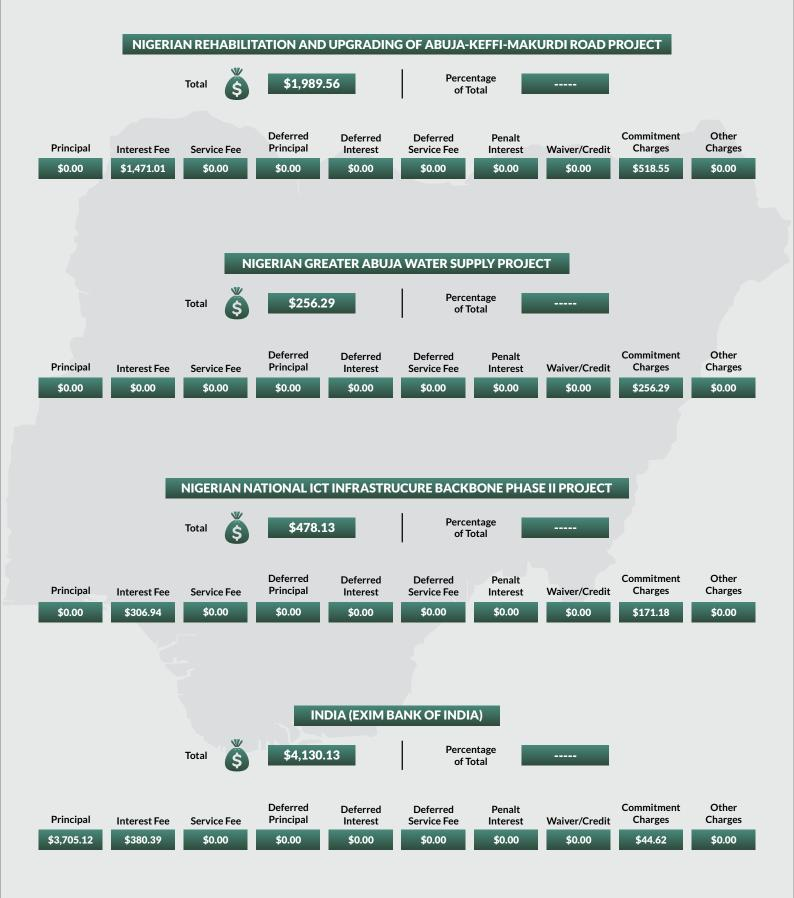




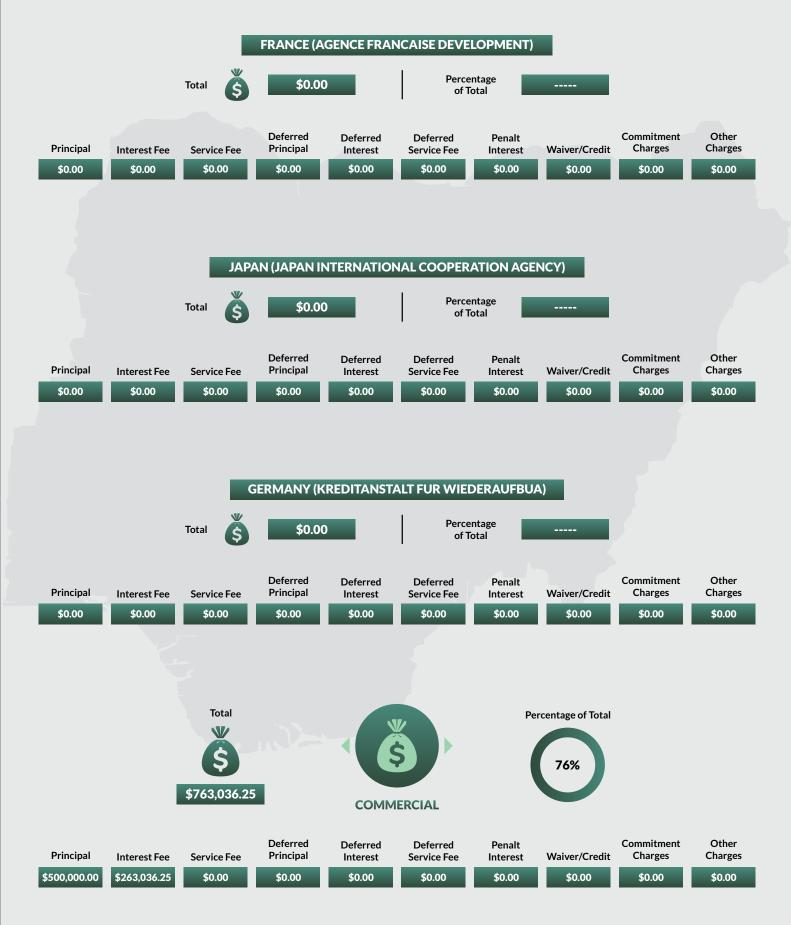




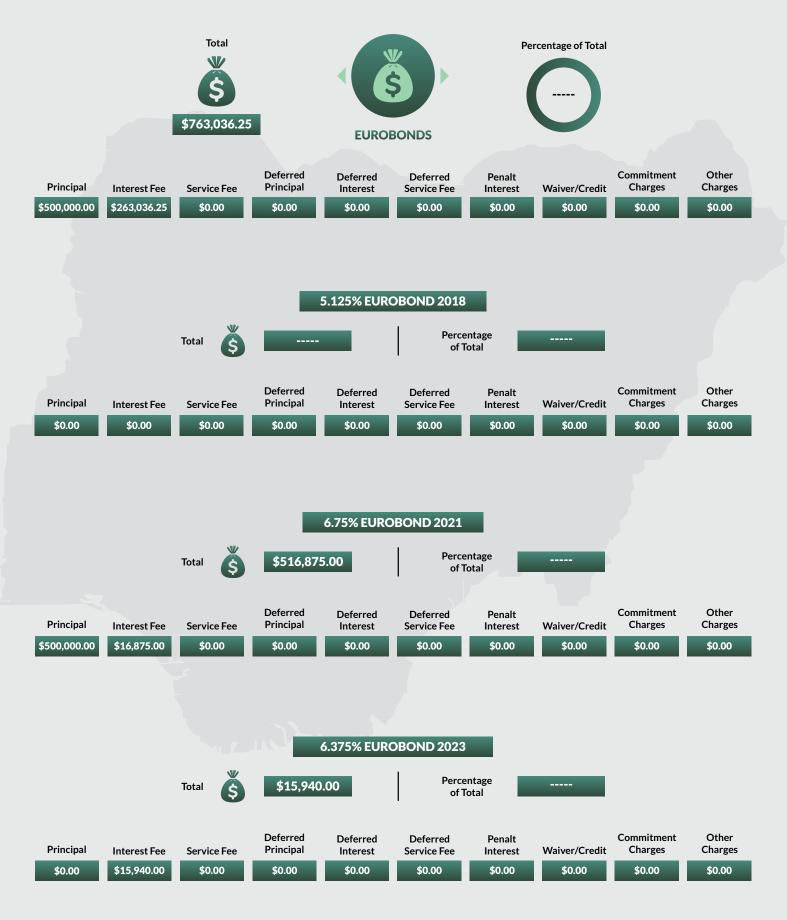




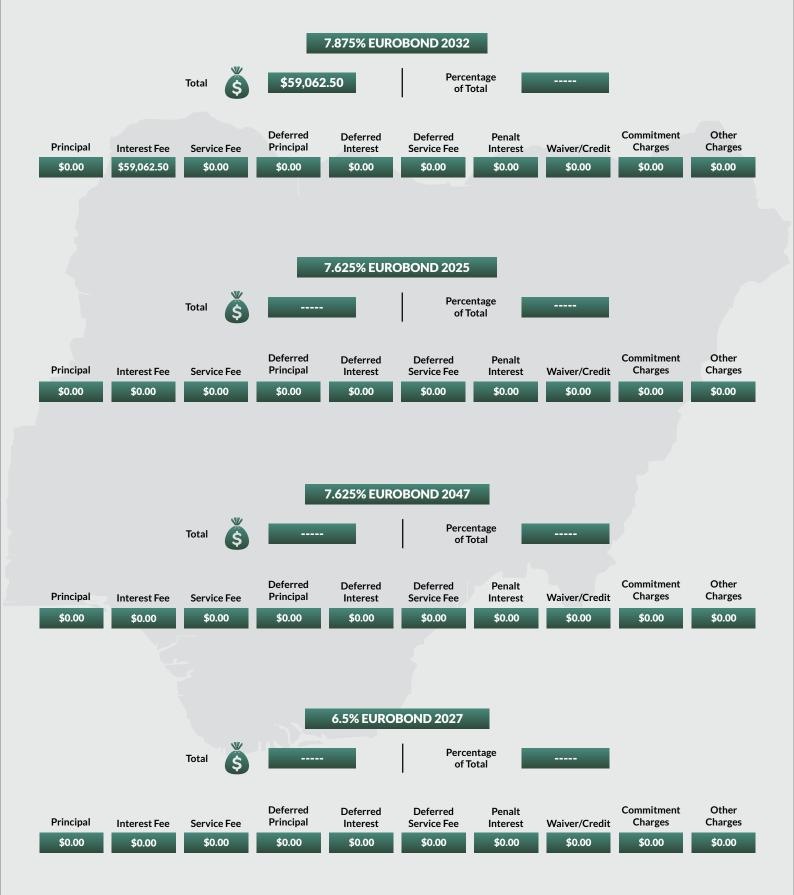




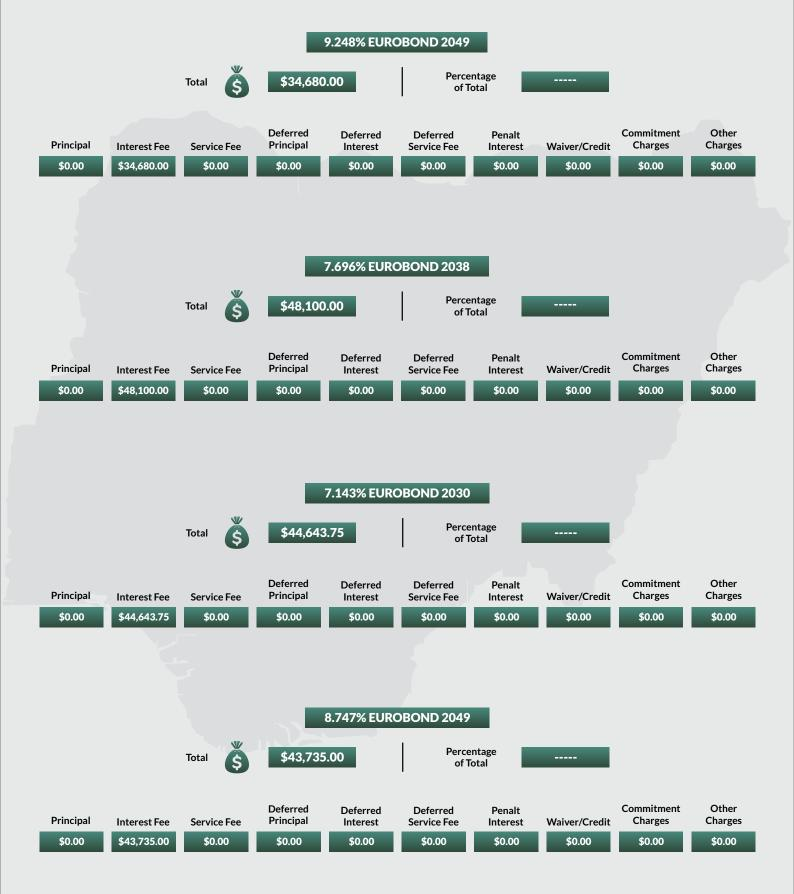




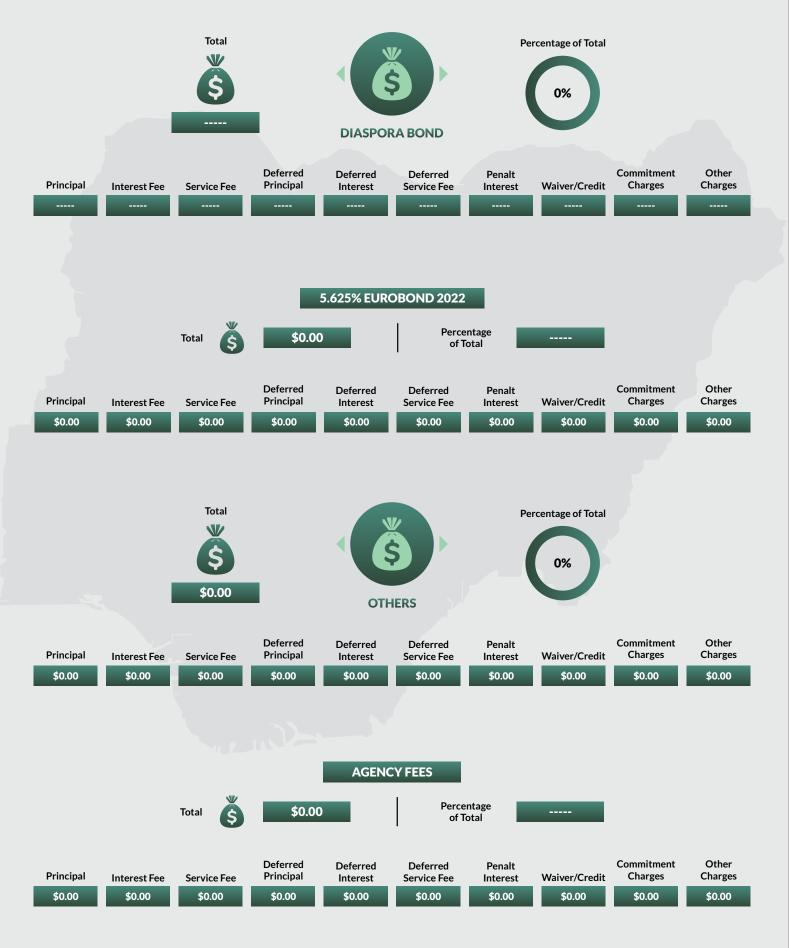




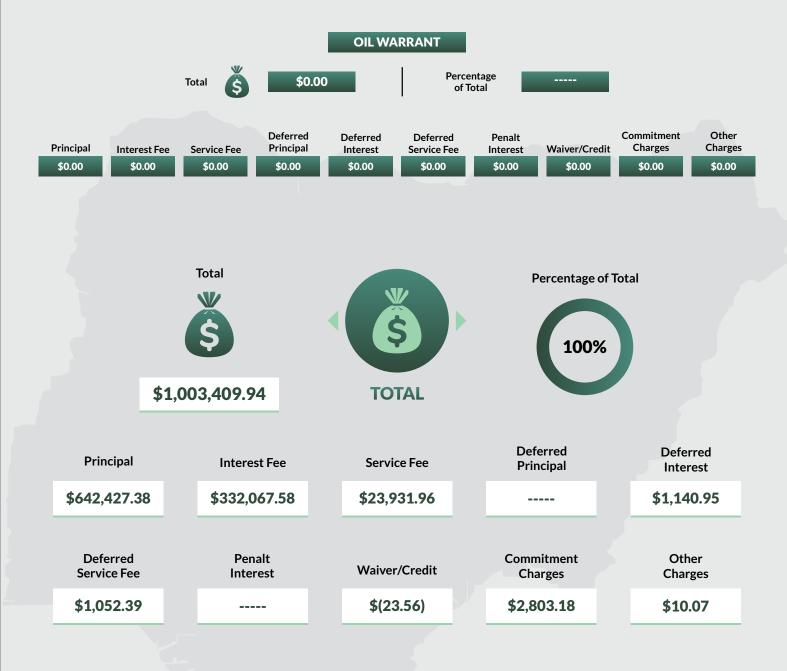




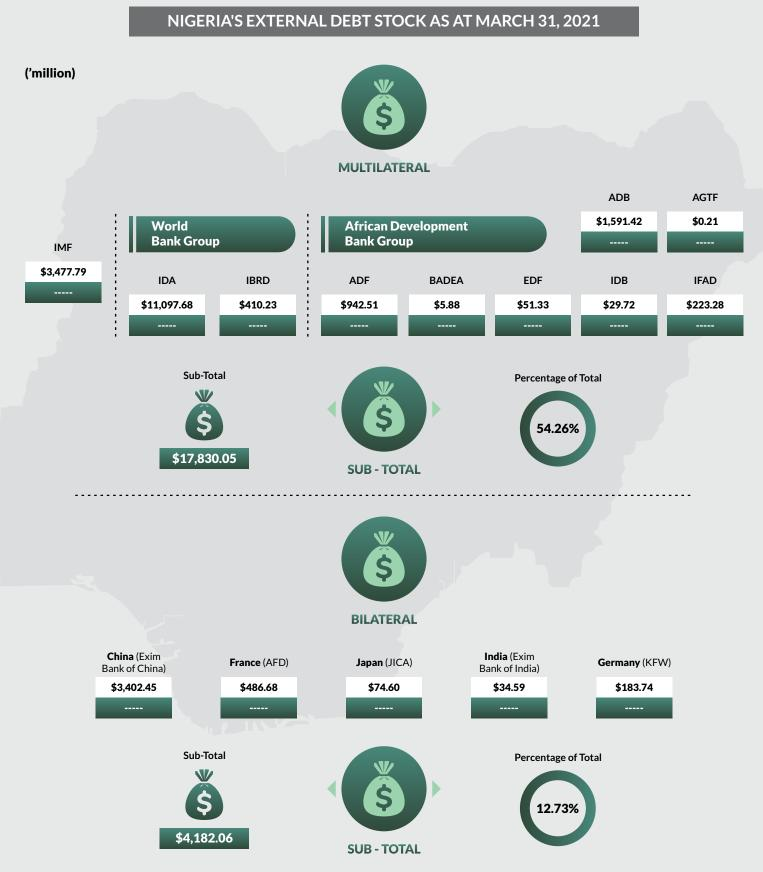








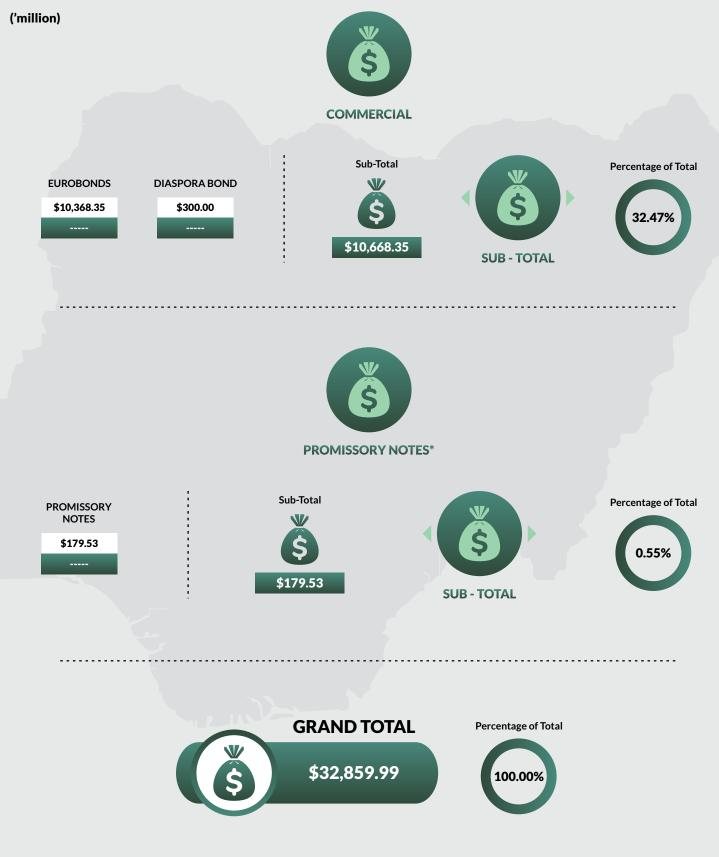




NOTES:

These are non-interest Notes issued to settle the arrears of the Federal Government to Local Contractors.





NOTES:

These are non-interest Notes issued to settle the arrears of the Federal Government to Local Contractors.

METHODOLOGY

Data is supplied administratively by the Debt Management Office, Nigeria and verified and validated by the National Bureau of Statistics, Nigeria.

2021								
	Debt Category	Amount Outstanding (US\$'M)	Amount Outstanding (N'M)	% of Total				
A.	Total External Debt (FGN + States & FCT)	32,859.99	12,470,366.21	37.67%				
В.	Total Domestic Debt	54,379.13	20,636,881.02	62.33%				
	FGN Only	43,514.96	16,513,929.18	49.88%				
	States & FCT	10,864.17	4,122,951.84	12.45%				
C.	Total Public Debt(A+B)	87,239.12	33,107,247.23	100%				

					Annual Percentage Change		
	: Debt Stock - External a and FCT as at March 31	of Public Debt Q1, 2021 - Q 2020					
	Debt Category	USD	NGN				
A.	Total External Debt	27,665.66	9,987,303.26	34.89%	18.8%	24.9%	
В.	Total Domestic Debt	51,637.65	18,641,190.37	65.11%	5.3%	10.7%	
	FGN Only	40,262.46	14,534,746.84	50.77%	8.1%	13.6%	
	States & FCT	11,375.19	4,106,443.53	14.34%	-4.5%	0.4%	
C.	Total Public Debt(A+B)	79,303.31	28,628,493.63	100%	10.0%	15.6%	

Public Debt Stock - External and Domestic Debt of the FGN, States and FCT as at March 31, 2021

Federal Government Domestic Debt Stock by Instrument as at March 31, 2021

Instruments	Amounts in Naira	% Share of each Debt Instrument
FGN Bonds	12,465,269,693,592.00	75.48%
FGN Savings Bond	14,394,701,000.00	0.09%
FGN Sukuk	362,557,000,000.00	2.20%
Green Bond	25,690,000,000.00	0.16%
Nigerian Treasury Bills	2,604,809,433,000.00	15.77%
Nigerian Treasury Bonds	100,988,000,000.00	0.61%
Promissory Notes	940,220,353,590.00	5.69%
TOTAL	16,513,929,181,182.00	100.00%

Federal Government D at March 31, 2020		Debt Instruments			
Instruments	struments Amounts in Naira % Share of each Debt Instrument				
FGN Bonds	10,559,549,139,592.00	72.65%		18.05%	
FGN Savings Bond	14,809,353,000.00	0.10%		-2.80%	
FGN Sukuk	200,000,000,000.00	1.38%		81.28%	
Green Bond	25,690,000,000.00	0.18%		0.00%	
Nigerian Treasury Bills	2,651,514,042,000.00	18.24%		-1.76%	
Nigerian Treasury Bonds	125,988,000,000.00	0.87%		-19.84%	
Promissory Notes	957,196,310,292.00	6.59%		-1.77%	
TOTAL	14,534,746,844,884.00	100.00		13.62%	

Notes:

 ${}^{*} These are non-interest \, Notes \, issued \, to \, settle \, the \, arrears \, of \, the \, Federal \, Government \, to \, Local \, Contractors$

Federal Government Actual Domestic Debt Service for First Quarter, 2021

(Amount in Naira)									
Instruments	JANUARY	FEBRUARY	MARCH	Total					
NTBs									
Interest	17,233,053,176.39	12,298,957,837.19	5,493,117,777.44	35,025,128,791.02					
Federal Govt. Bonds									
Interest	201,945,139,211.93	79,257,209,916.79	256,580,760,763.56	537,783,109,892.28					
Treasury Bonds									
Interest									
Principal									
FGNSB									
Interest	111,653,996.35	97,074,539.65	99,650,189.61	308,378,725.61					
FGN Sukuk									
Rentals			8,155,356,164.49	8,155,356,164.49					
Interest									
Promissory Notes									
Principal Repayment*		31,440,652,571.00		31,440,652,571.00					
TOTAL INTEREST	219,289,846,384.67	123,093,894,864.63	270,328,884,895.10	612,712,626,144.40					

Federal Governme	nt Actual Domestic	Debt Service for Fi	rst Quarter, 2020		% Change of FGN
(Amount in Naira)	Actual Domestic Deb Service Q1, 2021 & Q				
Instruments	2020				
NTBs					
Interest	65,766,681,347.53	31,027,886,690.24	14,810,464,448.69	111,605,032,486.46	(0.69)
Federal Govt. Bonds					
Interest	185,445,736,195.36	126,970,834,067.52	176,518,570,365.66	488,935,140,628.54	0.10
Treasury Bonds					
Interest					
Principal					
FGNSB					
Interest	140,256,361.85	124,617,072.62	127,920,585.85	392,794,020.32	(0.21)
FGN Sukuk					
Rentals			8,201,958,904.11	8,201,958,904.11	(0.01)
Interest					
Promissory Notes					
Principal Repayment*					
TOTAL INTEREST	251,352,673,904.74	158,123,337,830.38	199,658,914,304.30	609,134,926,039.42	0.6%

Notes:

*Principal Repayment is in respect of Promissory Notes.

DOMESTIC DEBT DATA FOR THE 36 STATES OF THE FEDERATION AND THE FEDERAL CAPITAL TERRITORY AS AT MARCH 31, 2021 AMOUNT IN NAIRA

SN	STATE	DEBT STOCK (N)				
1	ABIA	70,570,905,849.97				
2	ADAMAWA	95,223,661,061.51				
3	AKWA IBOM	232,204,284,318.65				
4	ANAMBRA	59,710,637,126.27				
5	BAUCHI	100,790,289,024.13				
6	BAYELSA	142,936,287,958.14				
7	BENUE	128,252,738,662.85				
8	BORNO	91,855,414,649.11				
9	CROSS-RIVER	162,341,364,113.48				
10	DELTA	213,782,129,604.56				
11	EBONYI	43,790,839,758.40				
12	EDO	81,750,262,718.83				
13	EKITI	83,722,280,923.58				
14	ENUGU	68,855,130,073.45				
15	GOMBE	82,473,640,326.98				
16	IMO	149,888,233,113.49				
17	JIGAWA	31,572,060,237.67				
18	KADUNA	68,754,361,083.75				
19	KANO	119,427,638,899.46				
20	KATSINA	58,339,331,273.92				
21	KEBBI	55,096,954,426.87				
22	KOGI	68,860,011,515.06				
23	KWARA	63,243,935,109.34				
24	LAGOS	507,377,449,198.76				
25	NASARAWA	58,671,278,563.84				
26	NIGER	62,327,267,332.33				
27	OGUN	156,335,308,358.54				
28	ONDO	72,598,126,601.96				
29	OSUN	133,924,122,386.17				
30	ОУО	91,954,231,316.98				
31	PLATEAU	134,223,134,679.17				
32	RIVERS	266,936,225,793.65				
33	SOKOTO	38,550,547,344.38				
34	ТАКАВА	100,004,214,754.69				
35	YOBE	60,094,287,156.78				
36	ZAMFARA	96,980,834,485.22				
37	FCT	69,532,417,465.77				
Total		4,122,951,837,267.70				
Important Notes		-,:22,751,007,207.70				
1		igned-off submissions received from the States and the FCT amawa, Akwa Ibom, Anambra, Bauchi, Bayelsa, Benue, Borno,				
2	z Cross River, Delta, Ebonyi, Edo, Ekiti, Enugu, Gombé, Imo, Jigawa, Kaduna, Kano, Kebbi, Kogi, Kwara, Lagos, Nasarawa, Niger, Ogun, Ondo, Osun, Oyo, Plateau, Sokoto, Taraba, Yobe, Zamafara and the FCT as at March 31, 2021					
3	Domestic Debt Stock Figures for Rivers State were as at	December 30, 2018				

NIGERIA'S EXTERNAL DEBT STOCK AS AT MARCH 31, 2021 IN MILLIONS OF USD

Category	Outstanding Debt	Percentage of Total
MULTILATERAL		
International Monetary Fund	3,477.79	
World Bank Group		
International Development Association	11,097.68	
Int'l Bank for Reconstruction and Devpt.	410.23	
African Development Bank Group		
African Development Bank	1,591.42	
Africa Growing Together Fund	0.21	
African Development Fund	942.51	
Arab Bank for Economic Development in Africa	5.88	
European Development Fund	51.33	
Islamic Development Bank	29.72	
Int'l Fund For Agricultural Development	223.28	
SUB-TOTAL	17,830.05	54.26%
BILATERAL		
China (Exim Bank of China)	3,402.45	
France (Agence Francaise Development)	486.68	
Japan (Japan International Cooperation Agency)	74.60	
India (Exim Bank of India)	34.59	
Germany (Kreditanstalt Fur Wiederaufbua)	183.74	
SUB-TOTAL	4,182.06	12.73%
COMMERCIAL		
Eurobonds	10,368.35	
Diaspora Bond	300.00	
SUB-TOTAL	10,668.35	32.47%
PROMISSORY NOTES*		
Promissory Notes*	179.53	
SUB-TOTAL	179.53	0.55%
GRAND TOTAL	32,859.99	100.00%
Note: *These are non-interest Notes issued to settle the arrears of the Federal Gov	vernment to Local Contractors	


					SOFU							
CATEGORY	Principal	Interest Fee	Service Fee	Deferred Principal	Deferred Interest	Deferred Service Fee	Penalt Interest	Waiver/C redit	Commitment Charges	Other Charges	Percentage Total	of Total
MULTILATERAL	81,049.18	26,109.16	23,931.96	-	1,140.95	1,052.39	-	(23.56)	774.19	10.07	134,044.34	13%
Int'l Bank for Reconstruction and Devpt.	0.00	0.00	0.00	0.00	0.00	0.00	0.00	0.00	0.00	0.00	0.00	
African Development Bank	10,786.79	5,217.45	-	-	-	-	-	-	204.44	-	16,208.68	
Int'l Fund For Agricultural Development	1,958.79	704.02	0.00	0.00	0.00	0.00	0.00	0.00	0.00	0.00	2,662.82	
African Development Fund	5,119.46	3,929.78	-	-	-	-	-	-	452.09	0.38	9,501.71	
Africa Growing Together Fund	0.00	0.00	0.00	0.00	0.00	0.00	0.00	0.00	63.89	0.00	63.89	
International Development Association	62,103.55	16,121.14	23,913.02	-	1,140.95	1,052.39	-	(23.48)	53.77	-	104,361.33	
European Development Fund	1,080.60	107.35	-	-	0.00	-	-	-	-	-	1,187.95	
Arab Bank for Economic Development in Africa	0.00	29.41	0.00	0.00	0.00	0.00	0.00	-0.07	0.00	0.00	29.34	
Islamic Development Bank	0.00	0.00	18.93	0.00	0.00	0.00	0.00	0.00	0.00	9.70	28.63	
BILATERAL	61,378.20	42,922.17	0.00	0.00	0.00	0.00	0.00	0.00	2,028.99	0.00	106,329.35	11%
China (Exim Bank of China)	57,673.08	42,541.78	0.00	0.00	0.00	0.00	0.00	0.00	1,984.37	0.00	102,199.23	
Nigeria Communication Sattellite	0.00	0.00	0.00	0.00	0.00	0.00	0.00	0.00	0.00	0.00	0.00	
Nigeria National Public Security Comm. Sys.	15.365.38	3,862.69	0.00	0.00	0.00	0.00	0.00	0.00	0.00	0.00	19,228.07	
Project Nigeria Railway Modernisation Project(Idu		4,834.40	0.00	0.00	0.00	0.00	0.00	0.00	0.00	0.00	24,065.17	
Kaduna Section) Nigeria Railway Modernisation Project(Lagos -	0.00		0.00	0.00	0.00	0.00	0.00	0.00	512.22	0.00		
Ibadan Section)		11,660.95									12,173.17	
Nigeria Abuja Light Rail Project	19,230.77	5,801.28	0.00	0.00	0.00	0.00	0.00	0.00	0.00	0.00	25,032.05	
Nigeria ICT Infrastructure Backbone Project Nigeria Four Airport Terminals Expansion	3,846.15	1,208.60	0.00	0.00	0.00	0.00	0.00	0.00	0.00	0.00	5,054.75	
Project	0.00	6,284.72	0.00	0.00	0.00	0.00	0.00	0.00	0.00	0.00	6,284.72	
Nigerian Zungeru Hydroelectric Project Nigerian Rehabilitation and Upgrading of Abuja-	0.00	7,111.19	0.00	0.00	0.00	0.00	0.00	0.00	526.12	0.00	7,637.31	
Keffi-Makurdi Road Project	0.00	1,471.01	0.00	0.00	0.00	0.00	0.00	0.00	518.55	0.00	1,989.56	
Nigerian Greater Abuja Water Supply Project Nigerian National ICT Infrastrucure Backbone	0.00	0.00	0.00	0.00	0.00	0.00	0.00	0.00	256.29	0.00	256.29	
Phase II Project	0.00	306.94	0.00	0.00	0.00	0.00	0.00	0.00	171.18	0.00	478.13	
India (Exim Bank of India)	3,705.12	380.39	0.00	0.00	0.00	0.00	0.00	0.00	44.62	0.00	4,130.13	
France (Agence Francaise Development)	0.00	0.00	0.00	0.00	0.00	0.00	0.00	0.00	0.00	0.00	0.00	
Japan (Japan International Cooperation Agency)	0.00	0.00	0.00	0.00	0.00	0.00	0.00	0.00	0.00	0.00	0.00	
Germany (Kreditanstalt Fur Wiederaufbua)	0.00	0.00	0.00	0.00	0.00	0.00	0.00	0.00	0.00	0.00	0.00	
COMMERCIAL	500,000.00	263,036.25	0.00	0.00	0.00	0.00	0.00	0.00	0.00	0.00	763,036.25	76%
EURO BOND	500,000.00	263,036.25	0.00	0.00	0.00	0.00	0.00	0.00	0.00	0.00	763,036.25	
5.125% Eurobond 2018	0.00	0.00	0.00	0.00	0.00	0.00	0.00	0.00	0.00	0.00	-	
6.75% Eurobond 2021	500,000.00	16,875.00	0.00	0.00	0.00	0.00	0.00	0.00	0.00	0.00	516,875.00	
6.375% Eurobond 2023	0.00	15,940.00	0.00	0.00	0.00	0.00	0.00	0.00	0.00	0.00	15,940.00	
7.875% Eurobond 2032	0.00	59,062.50	0.00	0.00	0.00	0.00	0.00	0.00	0.00	0.00	59,062.50	
7.625% Eurobond 2025	0.00	0.00	0.00	0.00	0.00	0.00	0.00	0.00	0.00	0.00	-	
7.625% Eurobond 2047	0.00	0.00	0.00	0.00	0.00	0.00	0.00	0.00	0.00	0.00	-	
6.5% Eurobond 2027	0.00	0.00	0.00	0.00	0.00	0.00	0.00	0.00	0.00	0.00	-	
9.248% Eurobond 2049	0.00	34,680.00	0.00	0.00	0.00	0.00	0.00	0.00	0.00	0.00	34,680.00	
7.696% Eurobond 2038	0.00	48,100.00	0.00	0.00	0.00	0.00	0.00	0.00	0.00	0.00	48,100.00	
7.143% Eurobond 2030	0.00	44,643.75	0.00	0.00	0.00	0.00	0.00	0.00	0.00	0.00	44,643.75	
8.747% Eurobond 2049	0.00	43,735.00	0.00	0.00	0.00	0.00	0.00	0.00	0.00	0.00	43,735.00	
DIASPORA BOND												
5.625% Eurobond 2022	0.00	0.00	0.00	0.00	0.00	0.00	0.00	0.00	0.00	0.00	0.00	
				5.00	5.00	5.00	0.00	2.00		5.50		
OTHERS	0.00	0.00	0.00	0.00	0.00	0.00	0.00	0.00	0.00	0.00	-	
		0.00	0.00	0.00	0.00	0.00	0.00	0.00	0.00	0.00	-	_
Agency Fees												
Oil Warrant		0.00	0.00	0.00	0.00	0.00	0.00	0.00	0.00	0.00	0.00	100%
TOTAL	642,427.38	332,067.58	23,931.96	-	1,140.95	1,052.39	-	(23.56)	2,803.18	10.07	1,003,409.94	100%

ACKNOWLEDGEMENTS/CONTACTS

Acknowledgements

proshare

We acknowledge the contributions of our strategic partner Debt Management Office, Nigeria and our technical partner, Proshare in the design, concept and production of this publication.



DEBT MANAGEMENT OFFICE NIGERIA