

Nigerian Domestic and Foreign Debt (Q2 2020)

Report Date: September 2020

CONTENTS

Executive Summary	1
Nigerian Domestic and Foreign Debt - Q2 2020	
Abia	2
Adamawa	3
Akwa Ibom	4
Anambra	5
Bauchi	6
Bayelsa	7
Benue	8
Borno	9
Cross River	10
Delta	11
Ebonyi	12
Edo	13
Ekiti	14
Enugu	15
Gombe	16
lmo	17
Jigawa	18
Kaduna	19
Kano	20
Katsina	21
Kebbi	22
Kogi	23
Kwara	24
Lagos	25
Nassarawa	26
Niger	27
Ogun	28
Ondo	29
Osun	30
Oyo	31
Plateau	32
Rivers	33
Sokoto	34
Taraba	35
Yobe	36
Zamfara	37
FCT	38
Sub-Total State & FCT · · · · · · · · · · · · · · · · · · ·	39
FGN	40
Grand Total · · · · · · · · · · · · · · · · · · ·	41
Percentage Share · · · · · · · · · · · · · · · · · · ·	42
Federal Government Domestic Debt Stock By Instrument As At June 30, 2020 · · · · · · · · · · · · · · · · ·	43
Federal Government Domestic Debt Stock By Instrument As At June 30, 2019	44
Debt Instruments Growth Rate Between Q2 2020 and Q2 2019 · · · · · · · · · · · · · · · · · · ·	
Nigeria's Total Public Debt Portfolio As At June 30, 2020	46
Domestic Debt Service For Q2 2020	49
External Debt Service Q2 2020 · · · · · · · · · · · · · · · · ·	52
External Debt Stock By Type	
Methodology ·····	63
Appendix	64
Acknowledgements/Contacts ·····	70

EXECUTIVE SUMMARY

Nigerian States and Federal Debt Stock data as at 30th June 2020 reflected that the country's total public debt portfolio stood at N31.01trn.

Further disaggregation of Nigeria's total public debt showed that N11.36trn or 36.65% of the debt was external while N19.65trn or 63.35% of the debt was domestic.

Total States and FCT domestic debt was put at N4.19trillion with Lagos state accounting for 11.77% of the debt stock while Yobe State has the least debt stock in this category with a contribution of 0.70%.

- 1. Domestic Debt Stock for Twenty Eight (28) States: Abia, Adamawa, Akwa Ibom, Anambra, Bauchi, Bayelsa, Benue, Borno, Cross River, Delta, Ebonyi, Edo, Ekiti, Enugu, Gombe, Imo, Jigawa, Kaduna, Kano, Katsina, Kebbi, Kogi, Kwara, Lagos, Nasarawa, Niger, Ogun, Ondo, Osun, Oyo, Plateau, Sokoto, Taraba, Yobe, Zamfara and the FCT as at June 30, 2020.
- 2. Domestic Debt Stock Figures for Rivers State were as at December 31, 2018

ABIA STATE





Land Area: 2,440 sq mi

Population: 3,616,382

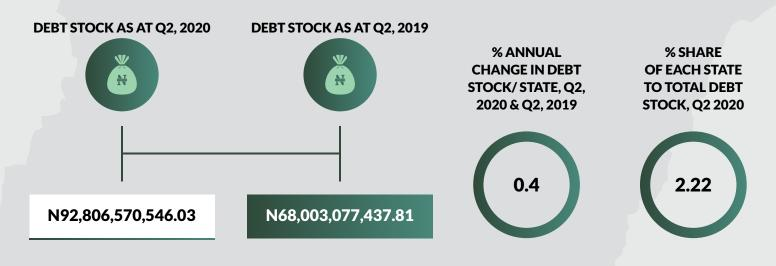
Total FAAC Allocation 2019

Total IGR As At Full Year 2019

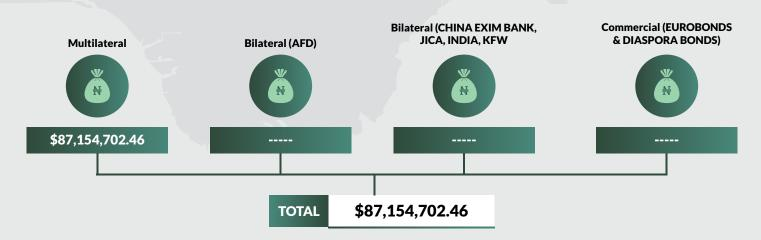
N52,039,868,624.86

N14,769,307,658.56

DOMESTIC DEBT DATA FOR THE 36 STATES OF THE FEDERATION AND THE FEDERAL CAPITAL TERRITORY AS AT JUNE 30, 2020



STATES, FCT AND FEDERAL GOVERNMENTS' EXTERNAL DEBT STOCK AS AT 30TH JUNE, 2020



- 1. Domestic Debt Stock for Twenty Eight (28) States: Abia, Adamawa, Akwa Ibom, Anambra, Bauchi, Bayelsa, Benue, Borno, Cross River, Delta, Ebonyi, Edo, Ekiti, Enugu, Gombe, Imo, Jigawa, Kaduna, Kano, Katsina, Kebbi, Kogi, Kwara, Lagos, Nasarawa, Niger, Ogun, Ondo, Osun, Oyo, Plateau, Sokoto, Taraba, Yobe, Zamfara and the FCT as at June 30, 2020.
- 2. Domestic Debt Stock Figures for Rivers State were as at December 31, 2018

ADAMAWA STATE





Land Area: 14, 254 sq mi

Population: 4,111,706

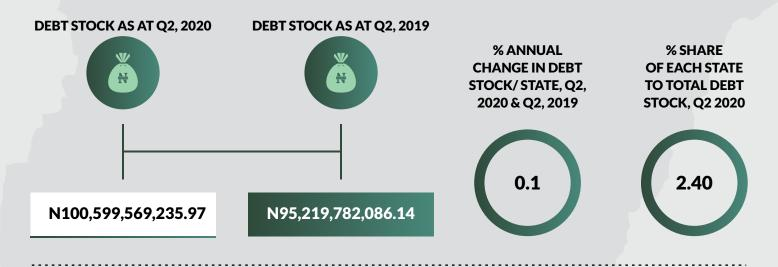
Total FAAC Allocation 2019

Total IGR As At Full Year 2019

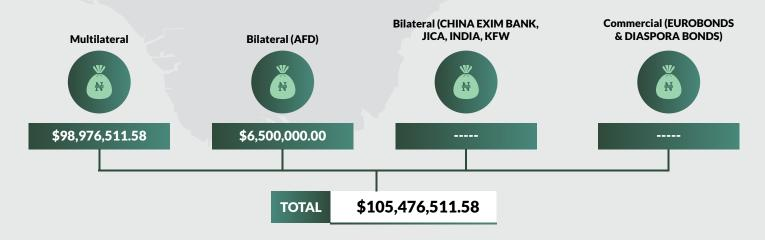
N48,338,702,097.28

N9,232,405,633.53

DOMESTIC DEBT DATA FOR THE 36 STATES OF THE FEDERATION AND THE FEDERAL CAPITAL TERRITORY AS AT JUNE 30, 2020



STATES, FCT AND FEDERAL GOVERNMENTS' EXTERNAL DEBT STOCK AS AT 30TH JUNE, 2020



- 1. Domestic Debt Stock for Twenty Eight (28) States: Abia, Adamawa, Akwa Ibom, Anambra, Bauchi, Bayelsa, Benue, Borno, Cross River, Delta, Ebonyi, Edo, Ekiti, Enugu, Gombe, Imo, Jigawa, Kaduna, Kano, Katsina, Kebbi, Kogi, Kwara, Lagos, Nasarawa, Niger, Ogun, Ondo, Osun, Oyo, Plateau, Sokoto, Taraba, Yobe, Zamfara and the FCT as at June 30, 2020.
- 2. Domestic Debt Stock Figures for Rivers State were as at December 31, 2018

AKWA IBOM STATE





Land Area: 2,734 sq mi

Population: 5,272,029

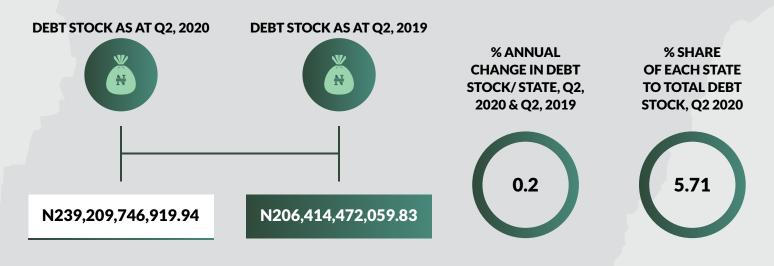
Total FAAC Allocation 2019

Total IGR As At Full Year 2019


N171,975,537,274.47

N32,291,014,771.52

DOMESTIC DEBT DATA FOR THE 36 STATES OF THE FEDERATION AND THE FEDERAL CAPITAL TERRITORY AS AT JUNE 30, 2020



STATES, FCT AND FEDERAL GOVERNMENTS' EXTERNAL DEBT STOCK AS AT 30TH JUNE, 2020



- 1. Domestic Debt Stock for Twenty Eight (28) States: Abia, Adamawa, Akwa Ibom, Anambra, Bauchi, Bayelsa, Benue, Borno, Cross River, Delta, Ebonyi, Edo, Ekiti, Enugu, Gombe, Imo, Jigawa, Kaduna, Kano, Katsina, Kebbi, Kogi, Kwara, Lagos, Nasarawa, Niger, Ogun, Ondo, Osun, Oyo, Plateau, Sokoto, Taraba, Yobe, Zamfara and the FCT as at June 30, 2020.
- 2. Domestic Debt Stock Figures for Rivers State were as at December 31, 2018

ANAMBRA STATE





Land Area: 1,870 sq mi

Population: 5,356,592

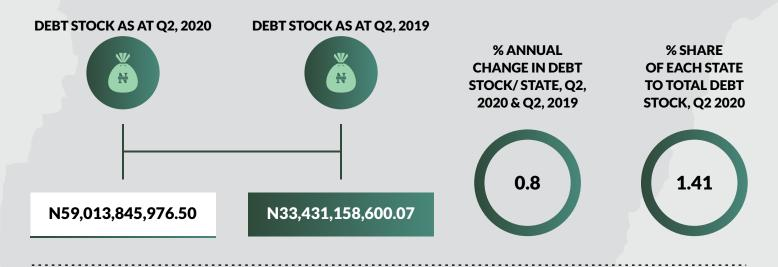
Total FAAC Allocation 2019

Total IGR As At Full Year 2019


N53,893,862,221.01

N26,369,195,864.89

DOMESTIC DEBT DATA FOR THE 36 STATES OF THE FEDERATION AND THE FEDERAL CAPITAL TERRITORY AS AT JUNE 30, 2020



STATES, FCT AND FEDERAL GOVERNMENTS' EXTERNAL DEBT STOCK AS AT 30TH JUNE, 2020



- 1. Domestic Debt Stock for Twenty Eight (28) States: Abia, Adamawa, Akwa Ibom, Anambra, Bauchi, Bayelsa, Benue, Borno, Cross River, Delta, Ebonyi, Edo, Ekiti, Enugu, Gombe, Imo, Jigawa, Kaduna, Kano, Katsina, Kebbi, Kogi, Kwara, Lagos, Nasarawa, Niger, Ogun, Ondo, Osun, Oyo, Plateau, Sokoto, Taraba, Yobe, Zamfara and the FCT as at June 30, 2020.
- 2. Domestic Debt Stock Figures for Rivers State were as at December 31, 2018

BAUCHI STATE





Land Area: 18, 965 sq mi

Population: 6,286,719

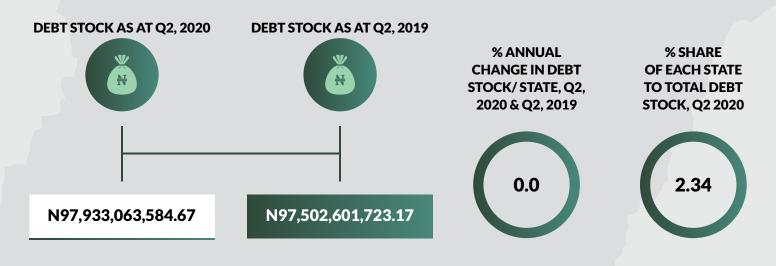
Total FAAC Allocation 2019

Total IGR As At Full Year 2019

N52,357,124,339.87

N11,696,955,884.75

DOMESTIC DEBT DATA FOR THE 36 STATES OF THE FEDERATION AND THE FEDERAL CAPITAL TERRITORY AS AT JUNE 30, 2020



STATES, FCT AND FEDERAL GOVERNMENTS' EXTERNAL DEBT STOCK AS AT 30TH JUNE, 2020



- 1. Domestic Debt Stock for Twenty Eight (28) States: Abia, Adamawa, Akwa Ibom, Anambra, Bauchi, Bayelsa, Benue, Borno, Cross River, Delta, Ebonyi, Edo, Ekiti, Enugu, Gombe, Imo, Jigawa, Kaduna, Kano, Katsina, Kebbi, Kogi, Kwara, Lagos, Nasarawa, Niger, Ogun, Ondo, Osun, Oyo, Plateau, Sokoto, Taraba, Yobe, Zamfara and the FCT as at June 30, 2020.
- 2. Domestic Debt Stock Figures for Rivers State were as at December 31, 2018

NIGERIAN DOMESTIC AND FOREIGN DEBT - Q2 2020 BAYELSA STATE





Land Area: 8,150 sq mi

Population: 2,204,648

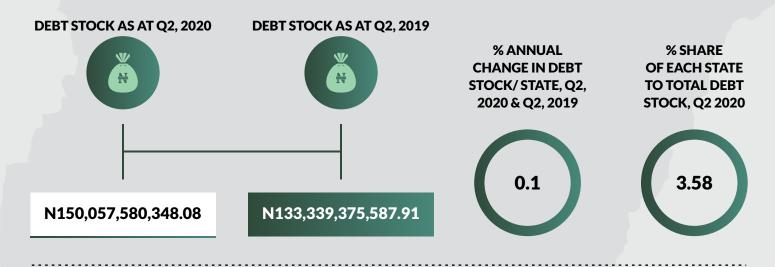
Total FAAC Allocation 2019

Total IGR As At Full Year 2019


N140,129,363,936.74

N16,342,762,531.98

DOMESTIC DEBT DATA FOR THE 36 STATES OF THE FEDERATION AND THE FEDERAL CAPITAL TERRITORY AS AT JUNE 30, 2020



STATES, FCT AND FEDERAL GOVERNMENTS' EXTERNAL DEBT STOCK AS AT 30TH JUNE, 2020



- 1. Domestic Debt Stock for Twenty Eight (28) States: Abia, Adamawa, Akwa Ibom, Anambra, Bauchi, Bayelsa, Benue, Borno, Cross River, Delta, Ebonyi, Edo, Ekiti, Enugu, Gombe, Imo, Jigawa, Kaduna, Kano, Katsina, Kebbi, Kogi, Kwara, Lagos, Nasarawa, Niger, Ogun, Ondo, Osun, Oyo, Plateau, Sokoto, Taraba, Yobe, Zamfara and the FCT as at June 30, 2020.
- 2. Domestic Debt Stock Figures for Rivers State were as at December 31, 2018

BENUE STATE





Land Area: 13,150 sq m

Population: 5,553,037

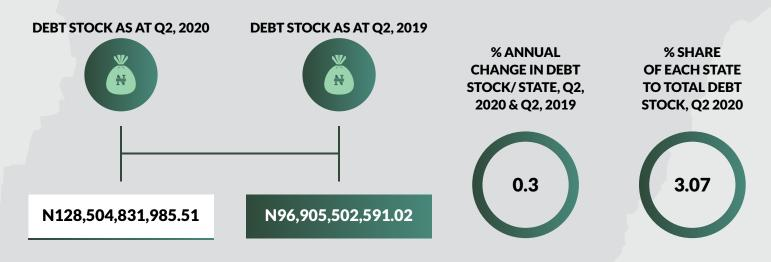
Total FAAC Allocation 2019

Total IGR As At Full Year 2019

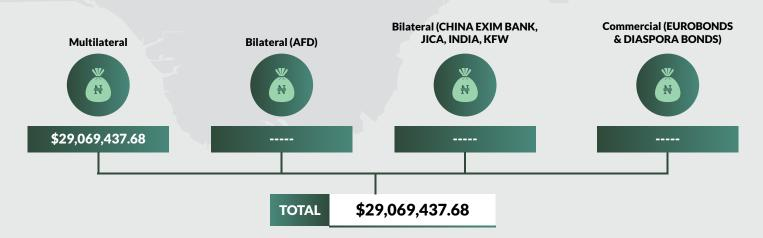
N54,340,296,718.03

N17,850,480,389.57

DOMESTIC DEBT DATA FOR THE 36 STATES OF THE FEDERATION AND THE FEDERAL CAPITAL TERRITORY AS AT JUNE 30, 2020



STATES, FCT AND FEDERAL GOVERNMENTS' EXTERNAL DEBT STOCK AS AT 30TH JUNE, 2020



- 1. Domestic Debt Stock for Twenty Eight (28) States: Abia, Adamawa, Akwa Ibom, Anambra, Bauchi, Bayelsa, Benue, Borno, Cross River, Delta, Ebonyi, Edo, Ekiti, Enugu, Gombe, Imo, Jigawa, Kaduna, Kano, Katsina, Kebbi, Kogi, Kwara, Lagos, Nasarawa, Niger, Ogun, Ondo, Osun, Oyo, Plateau, Sokoto, Taraba, Yobe, Zamfara and the FCT as at June 30, 2020.
- 2. Domestic Debt Stock Figures for Rivers State were as at December 31, 2018

BORNO STATE





Land Area: 22, 316 sq mi

Population: 5,635,544

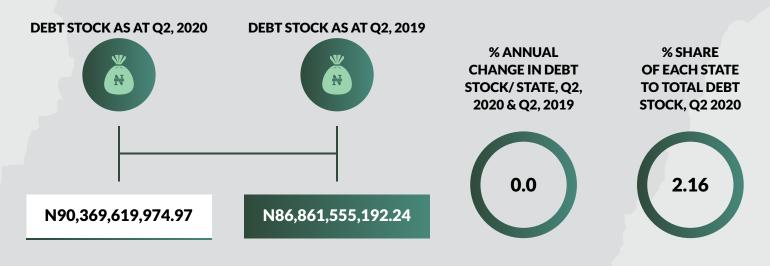
Total FAAC Allocation 2019

Total IGR As At Full Year 2019


N61,713,490,791.62

N8,175,248,326.42

DOMESTIC DEBT DATA FOR THE 36 STATES OF THE FEDERATION AND THE FEDERAL CAPITAL TERRITORY AS AT JUNE 30, 2020



STATES, FCT AND FEDERAL GOVERNMENTS' EXTERNAL DEBT STOCK AS AT 30TH JUNE, 2020



- 1. Domestic Debt Stock for Twenty Eight (28) States: Abia, Adamawa, Akwa Ibom, Anambra, Bauchi, Bayelsa, Benue, Borno, Cross River, Delta, Ebonyi, Edo, Ekiti, Enugu, Gombe, Imo, Jigawa, Kaduna, Kano, Katsina, Kebbi, Kogi, Kwara, Lagos, Nasarawa, Niger, Ogun, Ondo, Osun, Oyo, Plateau, Sokoto, Taraba, Yobe, Zamfara and the FCT as at June 30, 2020.
- 2. Domestic Debt Stock Figures for Rivers State were as at December 31, 2018

CROSS RIVER STATE





Land Area: 7,782 sq mi

Total FAAC Allocation 2019

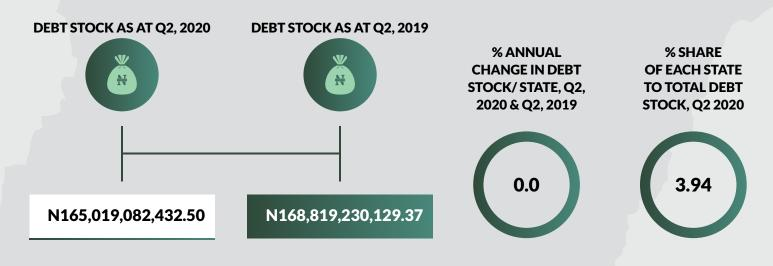
N36,312,879,237.96

Population: 3,741,838


Total IGR As At Full Year 2019

N22,597,063,882.55

DOMESTIC DEBT DATA FOR THE 36 STATES OF THE FEDERATION AND THE FEDERAL CAPITAL TERRITORY AS AT JUNE 30, 2020



STATES, FCT AND FEDERAL GOVERNMENTS' EXTERNAL DEBT STOCK AS AT 30TH JUNE, 2020



- 1. Domestic Debt Stock for Twenty Eight (28) States: Abia, Adamawa, Akwa Ibom, Anambra, Bauchi, Bayelsa, Benue, Borno, Cross River, Delta, Ebonyi, Edo, Ekiti, Enugu, Gombe, Imo, Jigawa, Kaduna, Kano, Katsina, Kebbi, Kogi, Kwara, Lagos, Nasarawa, Niger, Ogun, Ondo, Osun, Oyo, Plateau, Sokoto, Taraba, Yobe, Zamfara and the FCT as at June 30, 2020.
- 2. Domestic Debt Stock Figures for Rivers State were as at December 31, 2018

DELTA STATE





Land Area: 6,833 sq mi

Population: 5,460,311

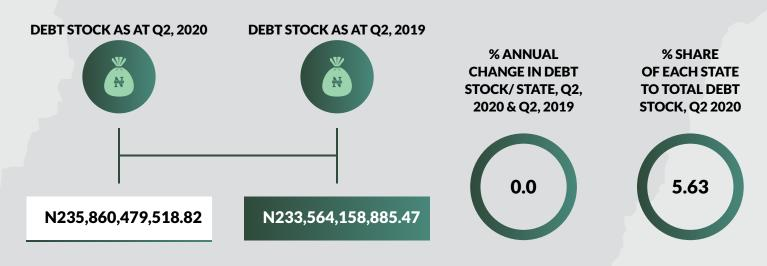
Total FAAC Allocation 2019

Total IGR As At Full Year 2019


N219,282,893,930.70

N64,678,796,991.57

DOMESTIC DEBT DATA FOR THE 36 STATES OF THE FEDERATION AND THE FEDERAL CAPITAL TERRITORY AS AT JUNE 30, 2020



STATES, FCT AND FEDERAL GOVERNMENTS' EXTERNAL DEBT STOCK AS AT 30TH JUNE, 2020



- Domestic Debt Stock for Twenty Eight (28) States: Abia, Adamawa, Akwa Ibom, Anambra, Bauchi, Bayelsa, Benue, Borno, Cross River, Delta, Ebonyi, Edo, Ekiti, Enugu, Gombe, Imo, Jigawa, Kaduna, Kano, Katsina, Kebbi, Kogi, Kwara, Lagos, Nasarawa, Niger, Ogun, Ondo, Osun, Oyo, Plateau, Sokoto, Taraba, Yobe, Zamfara and the FCT as at June 30, 2020.
- 2. Domestic Debt Stock Figures for Rivers State were as at December 31, 2018

EBONYI STATE





Land Area: 2,136 sq mi

Total FAAC Allocation 2019

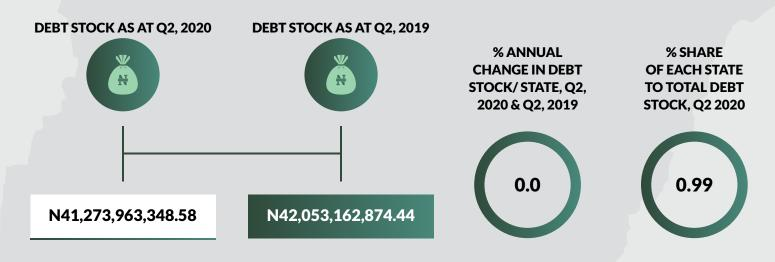
Total IGR As At Full Year 2019

Population: 2,791,167


N44,627,158,742.33

N7,455,294,676.59

DOMESTIC DEBT DATA FOR THE 36 STATES OF THE FEDERATION AND THE FEDERAL CAPITAL TERRITORY AS AT JUNE 30, 2020



STATES, FCT AND FEDERAL GOVERNMENTS' EXTERNAL DEBT STOCK AS AT 30TH JUNE, 2020



- Domestic Debt Stock for Twenty Eight (28) States: Abia, Adamawa, Akwa Ibom, Anambra, Bauchi, Bayelsa, Benue, Borno, Cross River, Delta, Ebonyi, Edo, Ekiti, Enugu, Gombe, Imo, Jigawa, Kaduna, Kano, Katsina, Kebbi, Kogi, Kwara, Lagos, Nasarawa, Niger, Ogun, Ondo, Osun, Oyo, Plateau, Sokoto, Taraba, Yobe, Zamfara and the FCT as at June 30, 2020.
- 2. Domestic Debt Stock Figures for Rivers State were as at December 31, 2018

EDO STATE





Land Area: 6,873 sq mi

Population: 4,109,499

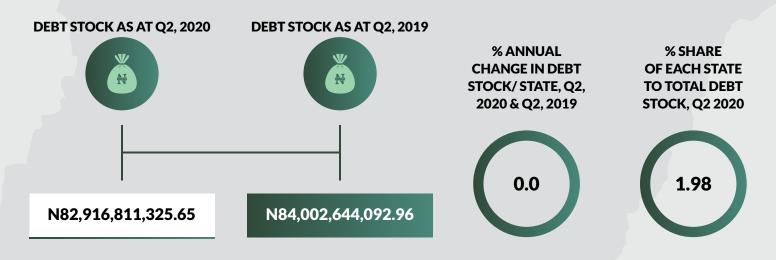
Total FAAC Allocation 2019

Total IGR As At Full Year 2019


N64,679,690,145.36

N29,478,406,024.31

DOMESTIC DEBT DATA FOR THE 36 STATES OF THE FEDERATION AND THE FEDERAL CAPITAL TERRITORY AS AT JUNE 30, 2020



STATES, FCT AND FEDERAL GOVERNMENTS' EXTERNAL DEBT STOCK AS AT 30TH JUNE, 2020



- 1. Domestic Debt Stock for Twenty Eight (28) States: Abia, Adamawa, Akwa Ibom, Anambra, Bauchi, Bayelsa, Benue, Borno, Cross River, Delta, Ebonyi, Edo, Ekiti, Enugu, Gombe, Imo, Jigawa, Kaduna, Kano, Katsina, Kebbi, Kogi, Kwara, Lagos, Nasarawa, Niger, Ogun, Ondo, Osun, Oyo, Plateau, Sokoto, Taraba, Yobe, Zamfara and the FCT as at June 30, 2020.
- 2. Domestic Debt Stock Figures for Rivers State were as at December 31, 2018

EKITI STATE





Land Area: 2,453 sq mi

Population: 3,157,552

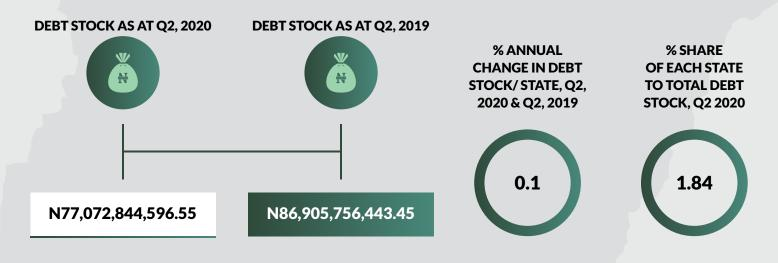
Total FAAC Allocation 2019

Total IGR As At Full Year 2019


N41,286,185,929.89

N8,546,875,648.24

DOMESTIC DEBT DATA FOR THE 36 STATES OF THE FEDERATION AND THE FEDERAL CAPITAL TERRITORY AS AT JUNE 30, 2020



STATES, FCT AND FEDERAL GOVERNMENTS' EXTERNAL DEBT STOCK AS AT 30TH JUNE, 2020



- Domestic Debt Stock for Twenty Eight (28) States: Abia, Adamawa, Akwa Ibom, Anambra, Bauchi, Bayelsa, Benue, Borno, Cross River, Delta, Ebonyi, Edo, Ekiti, Enugu, Gombe, Imo, Jigawa, Kaduna, Kano, Katsina, Kebbi, Kogi, Kwara, Lagos, Nasarawa, Niger, Ogun, Ondo, Osun, Oyo, Plateau, Sokoto, Taraba, Yobe, Zamfara and the FCT as at June 30, 2020.
- 2. Domestic Debt Stock Figures for Rivers State were as at December 31, 2018

ENUGU STATE





Land Area: 2,765 sq mi

Population: 4,263,786

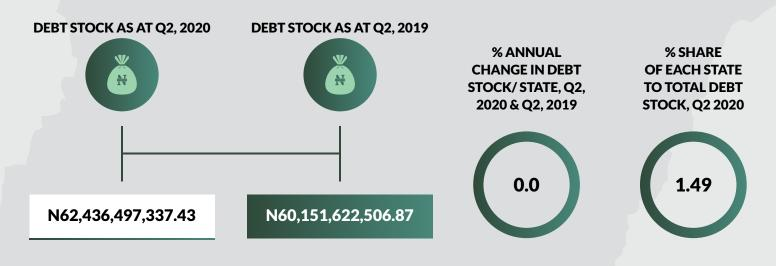
Total FAAC Allocation 2019

Total IGR As At Full Year 2019


N51,984,942,970.06

N31,069,466,913.00

DOMESTIC DEBT DATA FOR THE 36 STATES OF THE FEDERATION AND THE FEDERAL CAPITAL TERRITORY AS AT JUNE 30, 2020



STATES, FCT AND FEDERAL GOVERNMENTS' EXTERNAL DEBT STOCK AS AT 30TH JUNE, 2020



- Domestic Debt Stock for Twenty Eight (28) States: Abia, Adamawa, Akwa Ibom, Anambra, Bauchi, Bayelsa, Benue, Borno, Cross River, Delta, Ebonyi, Edo, Ekiti, Enugu, Gombe, Imo, Jigawa, Kaduna, Kano, Katsina, Kebbi, Kogi, Kwara, Lagos, Nasarawa, Niger, Ogun, Ondo, Osun, Oyo, Plateau, Sokoto, Taraba, Yobe, Zamfara and the FCT as at June 30, 2020.
- 2. Domestic Debt Stock Figures for Rivers State were as at December 31, 2018

GOMBE STATE





Land Area: 7, 246 sq mi

Population: 3,140,189

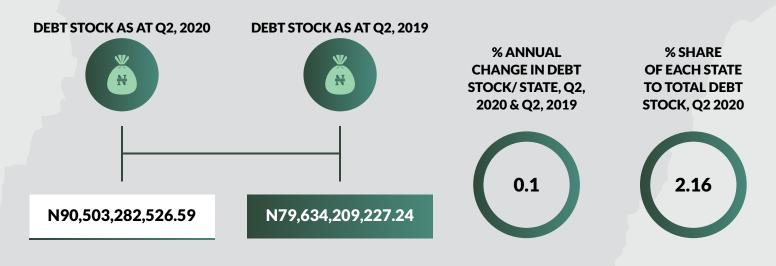
Total FAAC Allocation 2019

Total IGR As At Full Year 2019


N41,019,881,265.47

N6,803,064,814.10

DOMESTIC DEBT DATA FOR THE 36 STATES OF THE FEDERATION AND THE FEDERAL CAPITAL TERRITORY AS AT JUNE 30, 2020



STATES, FCT AND FEDERAL GOVERNMENTS' EXTERNAL DEBT STOCK AS AT 30TH JUNE, 2020



- Domestic Debt Stock for Twenty Eight (28) States: Abia, Adamawa, Akwa Ibom, Anambra, Bauchi, Bayelsa, Benue, Borno, Cross River, Delta, Ebonyi, Edo, Ekiti, Enugu, Gombe, Imo, Jigawa, Kaduna, Kano, Katsina, Kebbi, Kogi, Kwara, Lagos, Nasarawa, Niger, Ogun, Ondo, Osun, Oyo, Plateau, Sokoto, Taraba, Yobe, Zamfara and the FCT as at June 30, 2020.
- 2. Domestic Debt Stock Figures for Rivers State were as at December 31, 2018

IMO STATE





Land Area: 2,140 sq mi

Population: 5,214,833

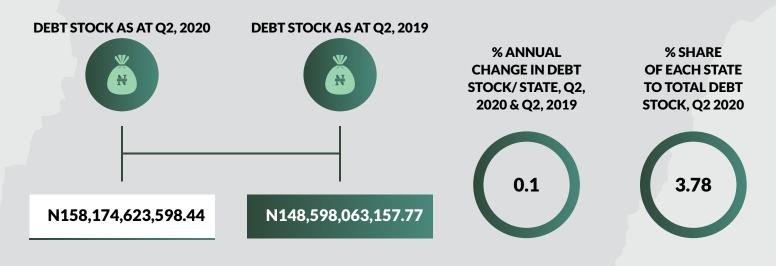
Total FAAC Allocation 2019

Total IGR As At Full Year 2019


N56,086,098,287.13

N16,095,299,620.59

DOMESTIC DEBT DATA FOR THE 36 STATES OF THE FEDERATION AND THE FEDERAL CAPITAL TERRITORY AS AT JUNE 30, 2020



STATES, FCT AND FEDERAL GOVERNMENTS' EXTERNAL DEBT STOCK AS AT 30TH JUNE, 2020



- 1. Domestic Debt Stock for Twenty Eight (28) States: Abia, Adamawa, Akwa Ibom, Anambra, Bauchi, Bayelsa, Benue, Borno, Cross River, Delta, Ebonyi, Edo, Ekiti, Enugu, Gombe, Imo, Jigawa, Kaduna, Kano, Katsina, Kebbi, Kogi, Kwara, Lagos, Nasarawa, Niger, Ogun, Ondo, Osun, Oyo, Plateau, Sokoto, Taraba, Yobe, Zamfara and the FCT as at June 30, 2020.
- 2. Domestic Debt Stock Figures for Rivers State were as at December 31, 2018

JIGAWA STATE





Land Area: 8,940 sq mi

Population: 5,640,592

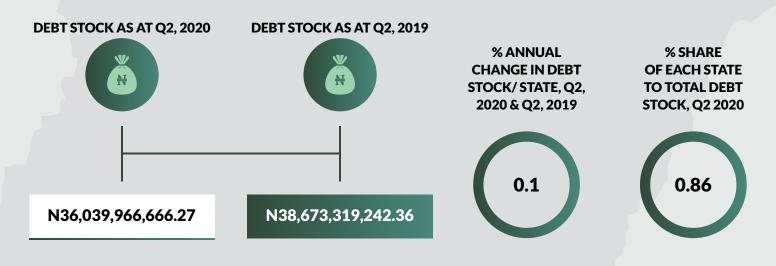
Total FAAC Allocation 2019

Total IGR As At Full Year 2019


N58,858,181,316.18

N12,926,658,146.29

DOMESTIC DEBT DATA FOR THE 36 STATES OF THE FEDERATION AND THE FEDERAL CAPITAL TERRITORY AS AT JUNE 30, 2020



STATES, FCT AND FEDERAL GOVERNMENTS' EXTERNAL DEBT STOCK AS AT 30TH JUNE, 2020



- 1. Domestic Debt Stock for Twenty Eight (28) States: Abia, Adamawa, Akwa Ibom, Anambra, Bauchi, Bayelsa, Benue, Borno, Cross River, Delta, Ebonyi, Edo, Ekiti, Enugu, Gombe, Imo, Jigawa, Kaduna, Kano, Katsina, Kebbi, Kogi, Kwara, Lagos, Nasarawa, Niger, Ogun, Ondo, Osun, Oyo, Plateau, Sokoto, Taraba, Yobe, Zamfara and the FCT as at June 30, 2020.
- 2. Domestic Debt Stock Figures for Rivers State were as at December 31, 2018

KADUNA STATE





Land Area: 17,781 sq mi

Population: 7,976,735

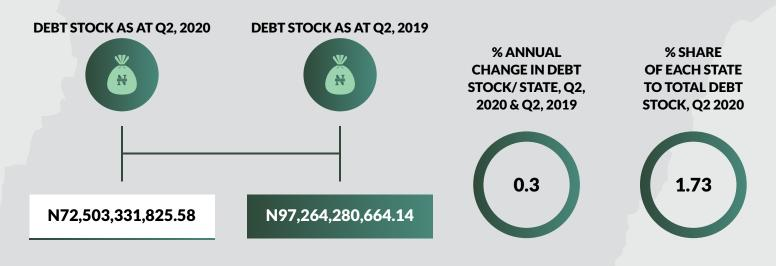
Total FAAC Allocation 2019

Total IGR As At Full Year 2019


N67,100,907,303.95

N44,956,576,583.38

DOMESTIC DEBT DATA FOR THE 36 STATES OF THE FEDERATION AND THE FEDERAL CAPITAL TERRITORY AS AT JUNE 30, 2020



STATES, FCT AND FEDERAL GOVERNMENTS' EXTERNAL DEBT STOCK AS AT 30TH JUNE, 2020



- 1. Domestic Debt Stock for Twenty Eight (28) States: Abia, Adamawa, Akwa Ibom, Anambra, Bauchi, Bayelsa, Benue, Borno, Cross River, Delta, Ebonyi, Edo, Ekiti, Enugu, Gombe, Imo, Jigawa, Kaduna, Kano, Katsina, Kebbi, Kogi, Kwara, Lagos, Nasarawa, Niger, Ogun, Ondo, Osun, Oyo, Plateau, Sokoto, Taraba, Yobe, Zamfara and the FCT as at June 30, 2020.
- 2. Domestic Debt Stock Figures for Rivers State were as at December 31, 2018

KANO STATE





Land Area: 7,773 sq mi

Total FAAC Allocation 2019

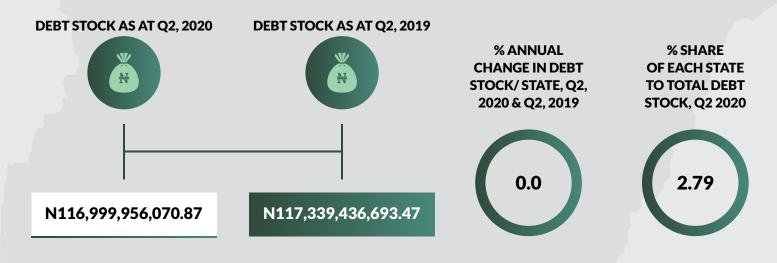
N82,485,067,955.07

Population: 12,591,871

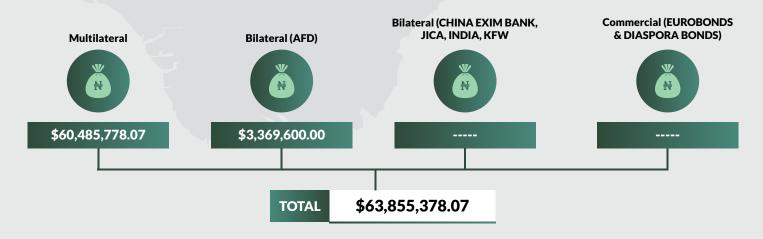
Total IGR As At Full Year 2019

N40,593,701,332.48

DOMESTIC DEBT DATA FOR THE 36 STATES OF THE FEDERATION AND THE FEDERAL CAPITAL TERRITORY AS AT JUNE 30, 2020



STATES, FCT AND FEDERAL GOVERNMENTS' EXTERNAL DEBT STOCK AS AT 30TH JUNE, 2020



- Domestic Debt Stock for Twenty Eight (28) States: Abia, Adamawa, Akwa Ibom, Anambra, Bauchi, Bayelsa, Benue, Borno, Cross River, Delta, Ebonyi, Edo, Ekiti, Enugu, Gombe, Imo, Jigawa, Kaduna, Kano, Katsina, Kebbi, Kogi, Kwara, Lagos, Nasarawa, Niger, Ogun, Ondo, Osun, Oyo, Plateau, Sokoto, Taraba, Yobe, Zamfara and the FCT as at June 30, 2020.
- 2. Domestic Debt Stock Figures for Rivers State were as at December 31, 2018

KATSINA STATE





Land Area: 9,341 sq mi

Population: 7,569,751

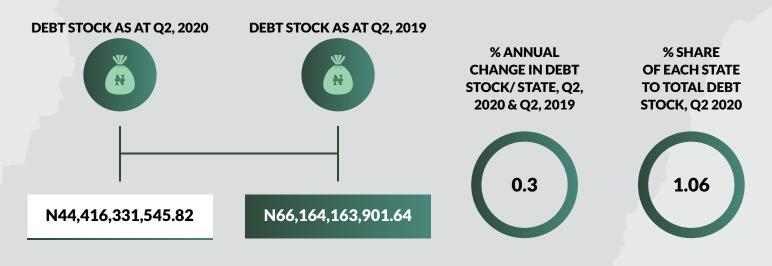
Total FAAC Allocation 2019

Total IGR As At Full Year 2019


N63,256,905,564.21

N8,496,742,119.00

DOMESTIC DEBT DATA FOR THE 36 STATES OF THE FEDERATION AND THE FEDERAL CAPITAL TERRITORY AS AT JUNE 30, 2020



STATES, FCT AND FEDERAL GOVERNMENTS' EXTERNAL DEBT STOCK AS AT 30TH JUNE, 2020



- 1. Domestic Debt Stock for Twenty Eight (28) States: Abia, Adamawa, Akwa Ibom, Anambra, Bauchi, Bayelsa, Benue, Borno, Cross River, Delta, Ebonyi, Edo, Ekiti, Enugu, Gombe, Imo, Jigawa, Kaduna, Kano, Katsina, Kebbi, Kogi, Kwara, Lagos, Nasarawa, Niger, Ogun, Ondo, Osun, Oyo, Plateau, Sokoto, Taraba, Yobe, Zamfara and the FCT as at June 30, 2020.
- 2. Domestic Debt Stock Figures for Rivers State were as at December 31, 2018

KEBBI STATE





Land Area: 14,200 sq mi

Population: 4,286,319

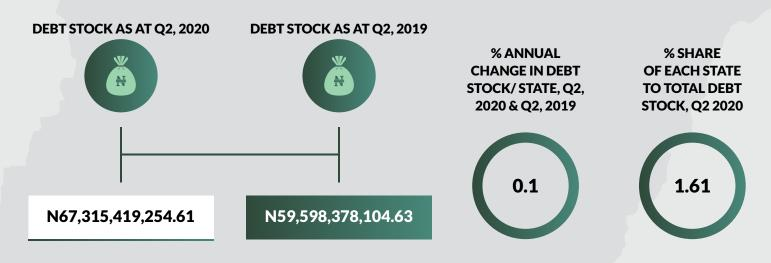
Total FAAC Allocation 2019

Total IGR As At Full Year 2019

N52,903,252,905.60

N7,367,334,837.13

DOMESTIC DEBT DATA FOR THE 36 STATES OF THE FEDERATION AND THE FEDERAL CAPITAL TERRITORY AS AT JUNE 30, 2020



STATES, FCT AND FEDERAL GOVERNMENTS' EXTERNAL DEBT STOCK AS AT 30TH JUNE, 2020



- 1. Domestic Debt Stock for Twenty Eight (28) States: Abia, Adamawa, Akwa Ibom, Anambra, Bauchi, Bayelsa, Benue, Borno, Cross River, Delta, Ebonyi, Edo, Ekiti, Enugu, Gombe, Imo, Jigawa, Kaduna, Kano, Katsina, Kebbi, Kogi, Kwara, Lagos, Nasarawa, Niger, Ogun, Ondo, Osun, Oyo, Plateau, Sokoto, Taraba, Yobe, Zamfara and the FCT as at June 30, 2020.
- 2. Domestic Debt Stock Figures for Rivers State were as at December 31, 2018

KOGI STATE





Land Area: 11,519 sq mi

Population: 4,324,074

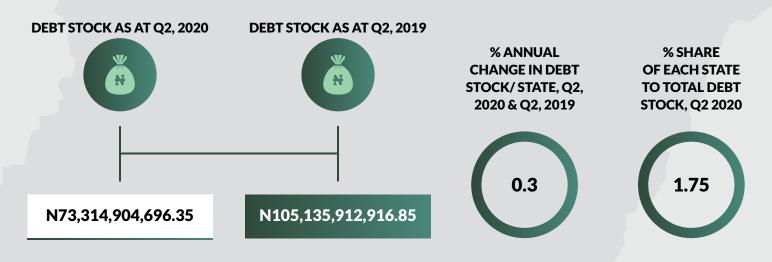
Total FAAC Allocation 2019

Total IGR As At Full Year 2019


N52,336,274,793.13

N16,389,026,388.86

DOMESTIC DEBT DATA FOR THE 36 STATES OF THE FEDERATION AND THE FEDERAL CAPITAL TERRITORY AS AT JUNE 30, 2020



STATES, FCT AND FEDERAL GOVERNMENTS' EXTERNAL DEBT STOCK AS AT 30TH JUNE, 2020



- 1. Domestic Debt Stock for Twenty Eight (28) States: Abia, Adamawa, Akwa Ibom, Anambra, Bauchi, Bayelsa, Benue, Borno, Cross River, Delta, Ebonyi, Edo, Ekiti, Enugu, Gombe, Imo, Jigawa, Kaduna, Kano, Katsina, Kebbi, Kogi, Kwara, Lagos, Nasarawa, Niger, Ogun, Ondo, Osun, Oyo, Plateau, Sokoto, Taraba, Yobe, Zamfara and the FCT as at June 30, 2020.
- 2. Domestic Debt Stock Figures for Rivers State were as at December 31, 2018

KWARA STATE





Land Area: 14, 218 sq mi

Population: 3,086,249

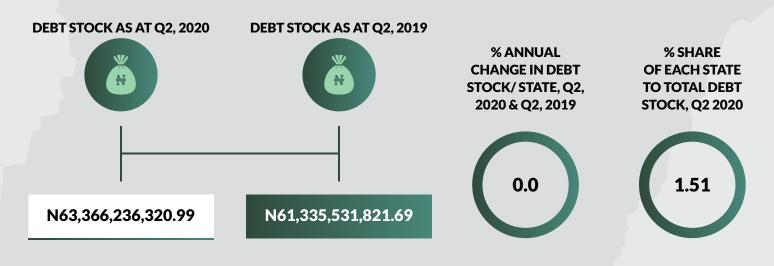
Total FAAC Allocation 2019

Total IGR As At Full Year 2019


N42,432,526,858.74

N30,646,731,408.92

DOMESTIC DEBT DATA FOR THE 36 STATES OF THE FEDERATION AND THE FEDERAL CAPITAL TERRITORY AS AT JUNE 30, 2020



STATES, FCT AND FEDERAL GOVERNMENTS' EXTERNAL DEBT STOCK AS AT 30TH JUNE, 2020



- 1. Domestic Debt Stock for Twenty Eight (28) States: Abia, Adamawa, Akwa Ibom, Anambra, Bauchi, Bayelsa, Benue, Borno, Cross River, Delta, Ebonyi, Edo, Ekiti, Enugu, Gombe, Imo, Jigawa, Kaduna, Kano, Katsina, Kebbi, Kogi, Kwara, Lagos, Nasarawa, Niger, Ogun, Ondo, Osun, Oyo, Plateau, Sokoto, Taraba, Yobe, Zamfara and the FCT as at June 30, 2020.
- 2. Domestic Debt Stock Figures for Rivers State were as at December 31, 2018

LAGOS STATE





Land Area: 1,381 sq mi

Population: 12,100,616

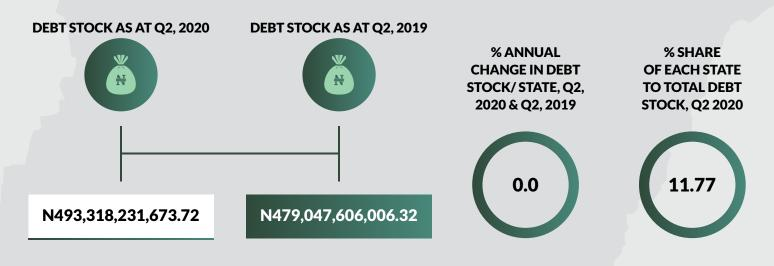
Total FAAC Allocation 2019

Total IGR As At Full Year 2019

N117,883,619,963.70

N398,732,246,493.38

DOMESTIC DEBT DATA FOR THE 36 STATES OF THE FEDERATION AND THE FEDERAL CAPITAL TERRITORY AS AT JUNE 30, 2020



STATES, FCT AND FEDERAL GOVERNMENTS' EXTERNAL DEBT STOCK AS AT 30TH JUNE, 2020



- 1. Domestic Debt Stock for Twenty Eight (28) States: Abia, Adamawa, Akwa Ibom, Anambra, Bauchi, Bayelsa, Benue, Borno, Cross River, Delta, Ebonyi, Edo, Ekiti, Enugu, Gombe, Imo, Jigawa, Kaduna, Kano, Katsina, Kebbi, Kogi, Kwara, Lagos, Nasarawa, Niger, Ogun, Ondo, Osun, Oyo, Plateau, Sokoto, Taraba, Yobe, Zamfara and the FCT as at June 30, 2020.
- 2. Domestic Debt Stock Figures for Rivers State were as at December 31, 2018

NASARAWA STATE





Land Area: 10, 470 sq mi

Population: 2,439,113

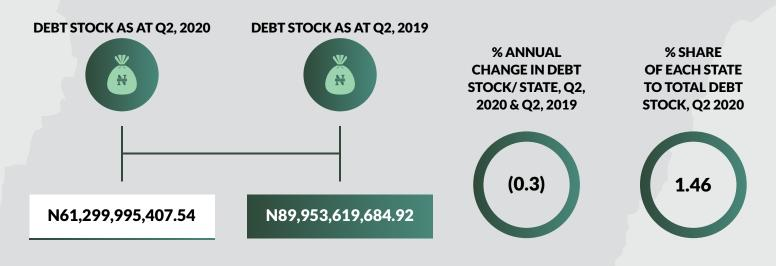
Total FAAC Allocation 2019

Total IGR As At Full Year 2019


N44,865,859,450.71

N10,858,822,422.98

DOMESTIC DEBT DATA FOR THE 36 STATES OF THE FEDERATION AND THE FEDERAL CAPITAL TERRITORY AS AT JUNE 30, 2020



STATES, FCT AND FEDERAL GOVERNMENTS' EXTERNAL DEBT STOCK AS AT 30TH JUNE, 2020



- Domestic Debt Stock for Twenty Eight (28) States: Abia, Adamawa, Akwa Ibom, Anambra, Bauchi, Bayelsa, Benue, Borno, Cross River, Delta, Ebonyi, Edo, Ekiti, Enugu, Gombe, Imo, Jigawa, Kaduna, Kano, Katsina, Kebbi, Kogi, Kwara, Lagos, Nasarawa, Niger, Ogun, Ondo, Osun, Oyo, Plateau, Sokoto, Taraba, Yobe, Zamfara and the FCT as at June 30, 2020.
- 2. Domestic Debt Stock Figures for Rivers State were as at December 31, 2018

NIGER STATE





Land Area: 10, 470 sq mi

Population: 5,343,260

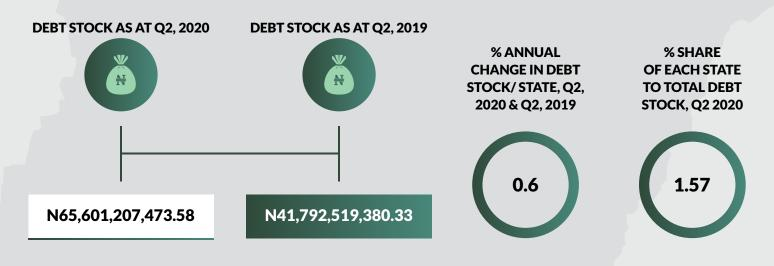
Total FAAC Allocation 2019

Total IGR As At Full Year 2019


N56,447,911,750.79

N12,765,034,972.30

DOMESTIC DEBT DATA FOR THE 36 STATES OF THE FEDERATION AND THE FEDERAL CAPITAL TERRITORY AS AT JUNE 30, 2020



STATES, FCT AND FEDERAL GOVERNMENTS' EXTERNAL DEBT STOCK AS AT 30TH JUNE, 2020



- 1. Domestic Debt Stock for Twenty Eight (28) States: Abia, Adamawa, Akwa Ibom, Anambra, Bauchi, Bayelsa, Benue, Borno, Cross River, Delta, Ebonyi, Edo, Ekiti, Enugu, Gombe, Imo, Jigawa, Kaduna, Kano, Katsina, Kebbi, Kogi, Kwara, Lagos, Nasarawa, Niger, Ogun, Ondo, Osun, Oyo, Plateau, Sokoto, Taraba, Yobe, Zamfara and the FCT as at June 30, 2020.
- 2. Domestic Debt Stock Figures for Rivers State were as at December 31, 2018

OGUN STATE





Land Area: 6,556.23 sq mi

Population: 5,024,191

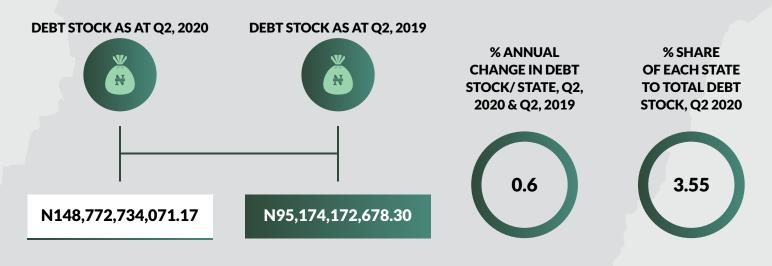
Total FAAC Allocation 2019

Total IGR As At Full Year 2019


N38,710,634,518.43

N70,922,590,495.89

DOMESTIC DEBT DATA FOR THE 36 STATES OF THE FEDERATION AND THE FEDERAL CAPITAL TERRITORY AS AT JUNE 30, 2020



STATES, FCT AND FEDERAL GOVERNMENTS' EXTERNAL DEBT STOCK AS AT 30TH JUNE, 2020



- 1. Domestic Debt Stock for Twenty Eight (28) States: Abia, Adamawa, Akwa Ibom, Anambra, Bauchi, Bayelsa, Benue, Borno, Cross River, Delta, Ebonyi, Edo, Ekiti, Enugu, Gombe, Imo, Jigawa, Kaduna, Kano, Katsina, Kebbi, Kogi, Kwara, Lagos, Nasarawa, Niger, Ogun, Ondo, Osun, Oyo, Plateau, Sokoto, Taraba, Yobe, Zamfara and the FCT as at June 30, 2020.
- 2. Domestic Debt Stock Figures for Rivers State were as at December 31, 2018

ONDO STATE





Land Area: 6,000 sq mi

Population: 4,515,660

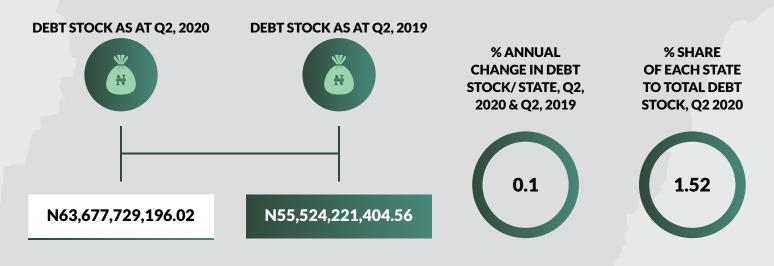
Total FAAC Allocation 2019

Total IGR As At Full Year 2019


N57,927,048,890.29

N30,135,881,918.26

DOMESTIC DEBT DATA FOR THE 36 STATES OF THE FEDERATION AND THE FEDERAL CAPITAL TERRITORY AS AT JUNE 30, 2020



STATES, FCT AND FEDERAL GOVERNMENTS' EXTERNAL DEBT STOCK AS AT 30TH JUNE, 2020



- 1. Domestic Debt Stock for Twenty Eight (28) States: Abia, Adamawa, Akwa Ibom, Anambra, Bauchi, Bayelsa, Benue, Borno, Cross River, Delta, Ebonyi, Edo, Ekiti, Enugu, Gombe, Imo, Jigawa, Kaduna, Kano, Katsina, Kebbi, Kogi, Kwara, Lagos, Nasarawa, Niger, Ogun, Ondo, Osun, Oyo, Plateau, Sokoto, Taraba, Yobe, Zamfara and the FCT as at June 30, 2020.
- 2. Domestic Debt Stock Figures for Rivers State were as at December 31, 2018

OSUN STATE





Land Area: 3,572 sq mi

Total FAAC Allocation 2019

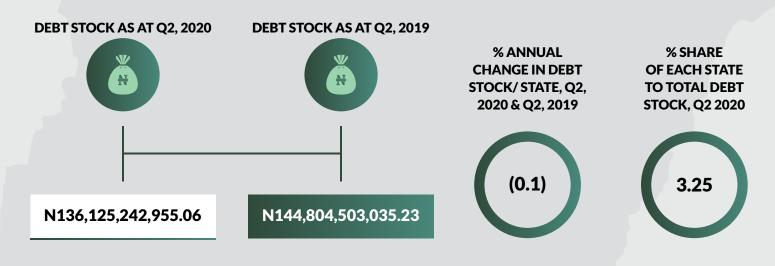
N24,222,272,968.41

Population: 4,536,877


Total IGR As At Full Year 2019

N17,922,394,523.43

DOMESTIC DEBT DATA FOR THE 36 STATES OF THE FEDERATION AND THE FEDERAL CAPITAL TERRITORY AS AT JUNE 30, 2020



STATES, FCT AND FEDERAL GOVERNMENTS' EXTERNAL DEBT STOCK AS AT 30TH JUNE, 2020



- 1. Domestic Debt Stock for Twenty Eight (28) States: Abia, Adamawa, Akwa Ibom, Anambra, Bauchi, Bayelsa, Benue, Borno, Cross River, Delta, Ebonyi, Edo, Ekiti, Enugu, Gombe, Imo, Jigawa, Kaduna, Kano, Katsina, Kebbi, Kogi, Kwara, Lagos, Nasarawa, Niger, Ogun, Ondo, Osun, Oyo, Plateau, Sokoto, Taraba, Yobe, Zamfara and the FCT as at June 30, 2020.
- 2. Domestic Debt Stock Figures for Rivers State were as at December 31, 2018

OYO STATE





Land Area: 10,986 sq mi

Population: 7,540,300

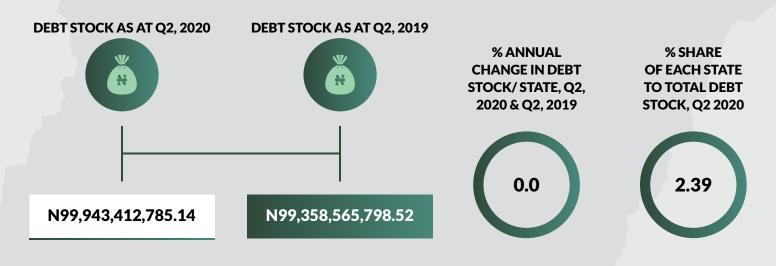
Total FAAC Allocation 2019

Total IGR As At Full Year 2019

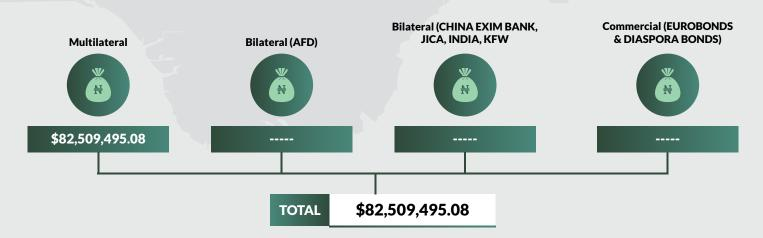
N55,800,604,161.25

N26,746,460,235.93

DOMESTIC DEBT DATA FOR THE 36 STATES OF THE FEDERATION AND THE FEDERAL CAPITAL TERRITORY AS AT JUNE 30, 2020



STATES, FCT AND FEDERAL GOVERNMENTS' EXTERNAL DEBT STOCK AS AT 30TH JUNE, 2020



- Domestic Debt Stock for Twenty Eight (28) States: Abia, Adamawa, Akwa Ibom, Anambra, Bauchi, Bayelsa, Benue, Borno, Cross River, Delta, Ebonyi, Edo, Ekiti, Enugu, Gombe, Imo, Jigawa, Kaduna, Kano, Katsina, Kebbi, Kogi, Kwara, Lagos, Nasarawa, Niger, Ogun, Ondo, Osun, Oyo, Plateau, Sokoto, Taraba, Yobe, Zamfara and the FCT as at June 30, 2020.
- 2. Domestic Debt Stock Figures for Rivers State were as at December 31, 2018

PLATEAU STATE





Land Area: 11, 936 sq mi

Population: 4,075,392

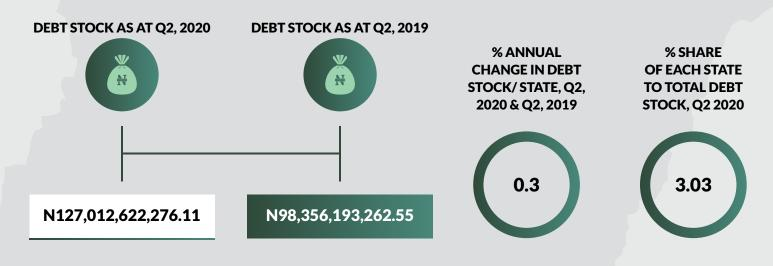
Total FAAC Allocation 2019

Total IGR As At Full Year 2019


N42,224,236,190.96

N16,480,111,593.83

DOMESTIC DEBT DATA FOR THE 36 STATES OF THE FEDERATION AND THE FEDERAL CAPITAL TERRITORY AS AT JUNE 30, 2020



STATES, FCT AND FEDERAL GOVERNMENTS' EXTERNAL DEBT STOCK AS AT 30TH JUNE, 2020



- Domestic Debt Stock for Twenty Eight (28) States: Abia, Adamawa, Akwa Ibom, Anambra, Bauchi, Bayelsa, Benue, Borno, Cross River, Delta, Ebonyi, Edo, Ekiti, Enugu, Gombe, Imo, Jigawa, Kaduna, Kano, Katsina, Kebbi, Kogi, Kwara, Lagos, Nasarawa, Niger, Ogun, Ondo, Osun, Oyo, Plateau, Sokoto, Taraba, Yobe, Zamfara and the FCT as at June 30, 2020.
- 2. Domestic Debt Stock Figures for Rivers State were as at December 31, 2018

RIVERS STATE





Land Area: 4,277 sq mi

Total FAAC Allocation 2019

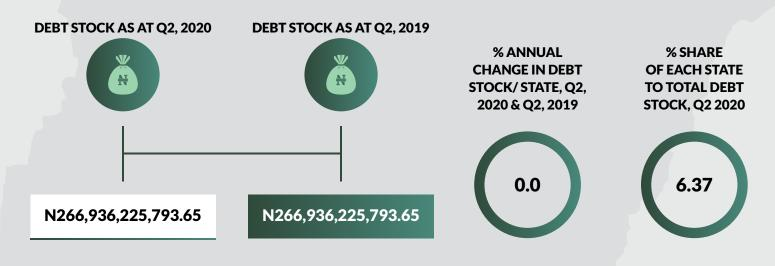
N158,449,294,787.50

Population: 7,023,942


Total IGR As At Full Year 2019

N140,398,744,302.70

DOMESTIC DEBT DATA FOR THE 36 STATES OF THE FEDERATION AND THE FEDERAL CAPITAL TERRITORY AS AT JUNE 30, 2020



STATES, FCT AND FEDERAL GOVERNMENTS' EXTERNAL DEBT STOCK AS AT 30TH JUNE, 2020



- Domestic Debt Stock for Twenty Eight (28) States: Abia, Adamawa, Akwa Ibom, Anambra, Bauchi, Bayelsa, Benue, Borno, Cross River, Delta, Ebonyi, Edo, Ekiti, Enugu, Gombe, Imo, Jigawa, Kaduna, Kano, Katsina, Kebbi, Kogi, Kwara, Lagos, Nasarawa, Niger, Ogun, Ondo, Osun, Oyo, Plateau, Sokoto, Taraba, Yobe, Zamfara and the FCT as at June 30, 2020.
- 2. Domestic Debt Stock Figures for Rivers State were as at December 31, 2018

NIGERIAN DOMESTIC AND FOREIGN DEBT - Q2 2020 SOKOTO STATE





Land Area: 10,028 sq mi

Population: 4,831,152

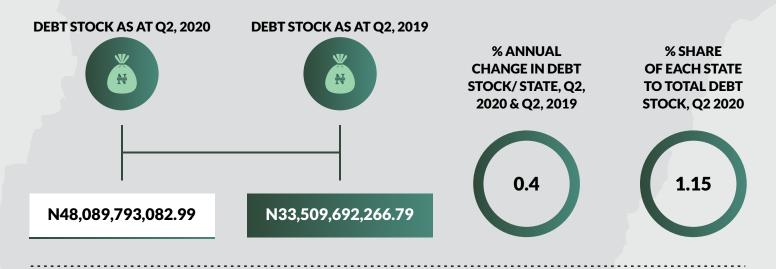
Total FAAC Allocation 2019

Total IGR As At Full Year 2019

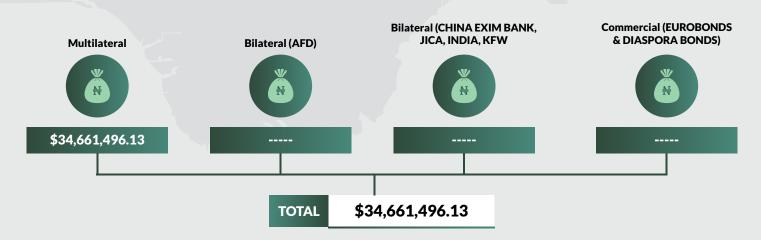
N55,476,385,825.97

N19,005,093,541.11

DOMESTIC DEBT DATA FOR THE 36 STATES OF THE FEDERATION AND THE FEDERAL CAPITAL TERRITORY AS AT JUNE 30, 2020



STATES, FCT AND FEDERAL GOVERNMENTS' EXTERNAL DEBT STOCK AS AT 30TH JUNE, 2020



- 1. Domestic Debt Stock for Twenty Eight (28) States: Abia, Adamawa, Akwa Ibom, Anambra, Bauchi, Bayelsa, Benue, Borno, Cross River, Delta, Ebonyi, Edo, Ekiti, Enugu, Gombe, Imo, Jigawa, Kaduna, Kano, Katsina, Kebbi, Kogi, Kwara, Lagos, Nasarawa, Niger, Ogun, Ondo, Osun, Oyo, Plateau, Sokoto, Taraba, Yobe, Zamfara and the FCT as at June 30, 2020.
- 2. Domestic Debt Stock Figures for Rivers State were as at December 31, 2018

TARABA STATE





Land Area: 21, 032 sq mi

Population: 2,968,132

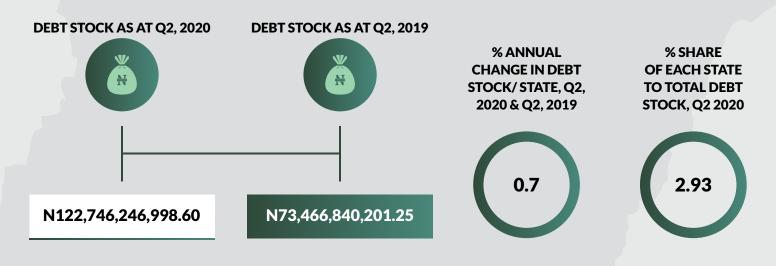
Total FAAC Allocation 2019

Total IGR As At Full Year 2019

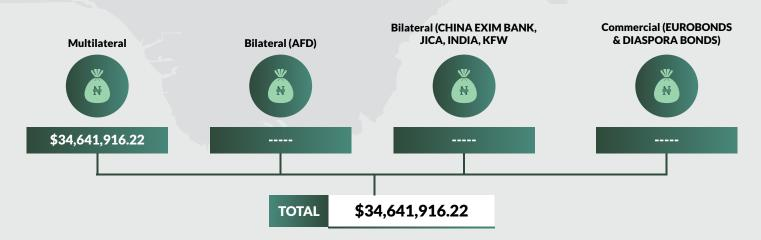
N46,515,352,151.03

N6,533,106,447.27

DOMESTIC DEBT DATA FOR THE 36 STATES OF THE FEDERATION AND THE FEDERAL CAPITAL TERRITORY AS AT JUNE 30, 2020



STATES, FCT AND FEDERAL GOVERNMENTS' EXTERNAL DEBT STOCK AS AT 30TH JUNE, 2020



- 1. Domestic Debt Stock for Twenty Eight (28) States: Abia, Adamawa, Akwa Ibom, Anambra, Bauchi, Bayelsa, Benue, Borno, Cross River, Delta, Ebonyi, Edo, Ekiti, Enugu, Gombe, Imo, Jigawa, Kaduna, Kano, Katsina, Kebbi, Kogi, Kwara, Lagos, Nasarawa, Niger, Ogun, Ondo, Osun, Oyo, Plateau, Sokoto, Taraba, Yobe, Zamfara and the FCT as at June 30, 2020.
- 2. Domestic Debt Stock Figures for Rivers State were as at December 31, 2018

YOBE STATE





Land Area: 17, 568 sq mi

Population: 3,163,747

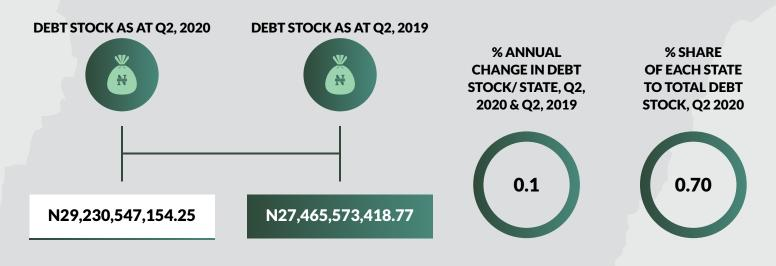
Total FAAC Allocation 2019

Total IGR As At Full Year 2019


N51,606,083,679.10

N8,444,634,099.09

DOMESTIC DEBT DATA FOR THE 36 STATES OF THE FEDERATION AND THE FEDERAL CAPITAL TERRITORY AS AT JUNE 30, 2020



STATES, FCT AND FEDERAL GOVERNMENTS' EXTERNAL DEBT STOCK AS AT 30TH JUNE, 2020



- 1. Domestic Debt Stock for Twenty Eight (28) States: Abia, Adamawa, Akwa Ibom, Anambra, Bauchi, Bayelsa, Benue, Borno, Cross River, Delta, Ebonyi, Edo, Ekiti, Enugu, Gombe, Imo, Jigawa, Kaduna, Kano, Katsina, Kebbi, Kogi, Kwara, Lagos, Nasarawa, Niger, Ogun, Ondo, Osun, Oyo, Plateau, Sokoto, Taraba, Yobe, Zamfara and the FCT as at June 30, 2020.
- 2. Domestic Debt Stock Figures for Rivers State were as at December 31, 2018

ZAMFARA STATE





Land Area: 15,352 sq mi

Population: 4,353,533

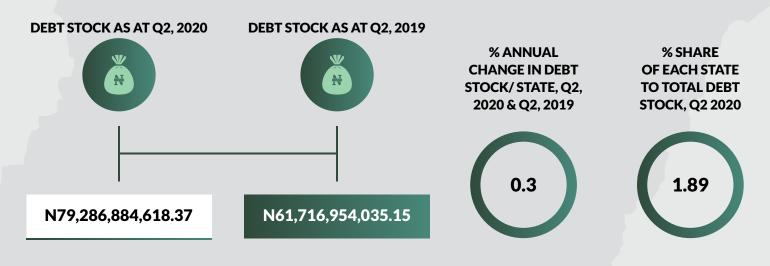
Total FAAC Allocation 2019

Total IGR As At Full Year 2019


N41,762,298,726.55

N15,416,043,399.76

DOMESTIC DEBT DATA FOR THE 36 STATES OF THE FEDERATION AND THE FEDERAL CAPITAL TERRITORY AS AT JUNE 30, 2020



STATES, FCT AND FEDERAL GOVERNMENTS' EXTERNAL DEBT STOCK AS AT 30TH JUNE, 2020



- Domestic Debt Stock for Twenty Eight (28) States: Abia, Adamawa, Akwa Ibom, Anambra, Bauchi, Bayelsa, Benue, Borno, Cross River, Delta, Ebonyi, Edo, Ekiti, Enugu, Gombe, Imo, Jigawa, Kaduna, Kano, Katsina, Kebbi, Kogi, Kwara, Lagos, Nasarawa, Niger, Ogun, Ondo, Osun, Oyo, Plateau, Sokoto, Taraba, Yobe, Zamfara and the FCT as at June 30, 2020.
- 2. Domestic Debt Stock Figures for Rivers State were as at December 31, 2018

FCT- ABUJA





Land Area: 15,352 sq mi

Population: 4,353,533

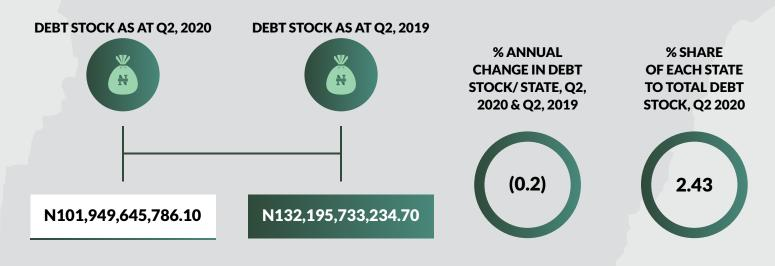
Total FAAC Allocation 2019

Total IGR As At Full Year 2019


N71,905,269,001.29

N74,564,180,835.31

DOMESTIC DEBT DATA FOR THE 36 STATES OF THE FEDERATION AND THE FEDERAL CAPITAL TERRITORY AS AT JUNE 30, 2020



STATES, FCT AND FEDERAL GOVERNMENTS' EXTERNAL DEBT STOCK AS AT 30TH JUNE, 2020



- 1. Domestic Debt Stock for Twenty Eight (28) States: Abia, Adamawa, Akwa Ibom, Anambra, Bauchi, Bayelsa, Benue, Borno, Cross River, Delta, Ebonyi, Edo, Ekiti, Enugu, Gombe, Imo, Jigawa, Kaduna, Kano, Katsina, Kebbi, Kogi, Kwara, Lagos, Nasarawa, Niger, Ogun, Ondo, Osun, Oyo, Plateau, Sokoto, Taraba, Yobe, Zamfara and the FCT as at June 30, 2020.
- 2. Domestic Debt Stock Figures for Rivers State were as at December 31, 2018

NIGERIAN DOMESTIC AND FOREIGN DEBT - Q2 2020 SUB-TOTAL STATE & FCT



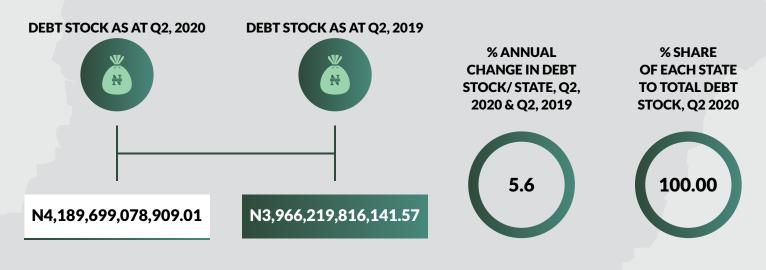
Total FAAC Allocation 2019

Total IGR As At Full Year 2019


N2,473,237,965,275.64

N1,333,753,755,729.47

DOMESTIC DEBT DATA FOR THE 36 STATES OF THE FEDERATION AND THE FEDERAL CAPITAL TERRITORY AS AT JUNE 30, 2020



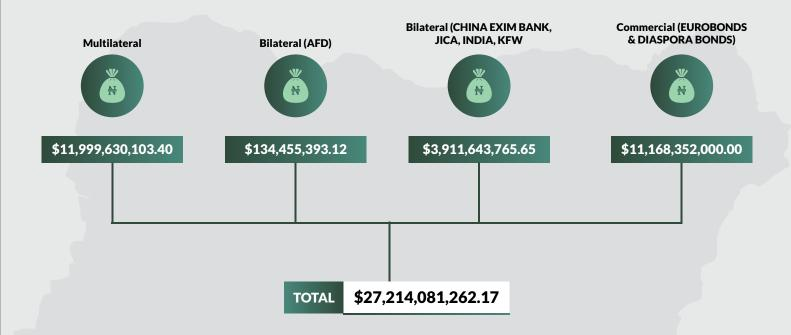
STATES, FCT AND FEDERAL GOVERNMENTS' EXTERNAL DEBT STOCK AS AT 30TH JUNE, 2020



- 1. Domestic Debt Stock for Twenty Eight (28) States: Abia, Adamawa, Akwa Ibom, Anambra, Bauchi, Bayelsa, Benue, Borno, Cross River, Delta, Ebonyi, Edo, Ekiti, Enugu, Gombe, Imo, Jigawa, Kaduna, Kano, Katsina, Kebbi, Kogi, Kwara, Lagos, Nasarawa, Niger, Ogun, Ondo, Osun, Oyo, Plateau, Sokoto, Taraba, Yobe, Zamfara and the FCT as at June 30, 2020.
- 2. Domestic Debt Stock Figures for Rivers State were as at December 31, 2018



STATES, FCT AND FEDERAL GOVERNMENTS' EXTERNAL DEBT STOCK AS AT 30TH JUNE, 2020

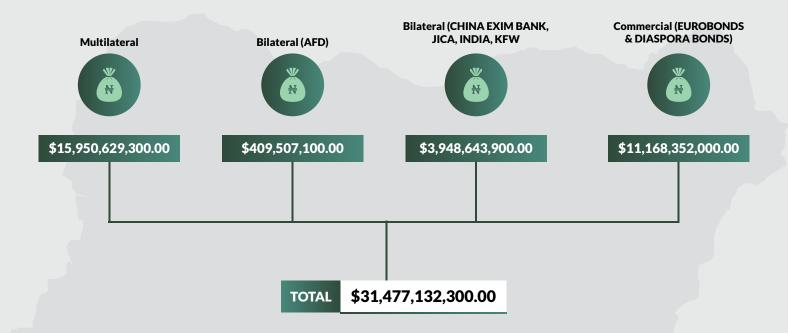


- 1. Domestic Debt Stock for Twenty Eight (28) States: Abia, Adamawa, Akwa Ibom, Anambra, Bauchi, Bayelsa, Benue, Borno, Cross River, Delta, Ebonyi, Edo, Ekiti, Enugu, Gombe, Imo, Jigawa, Kaduna, Kano, Katsina, Kebbi, Kogi, Kwara, Lagos, Nasarawa, Niger, Ogun, Ondo, Osun, Oyo, Plateau, Sokoto, Taraba, Yobe, Zamfara and the FCT as at June 30, 2020.
- 2. Domestic Debt Stock Figures for Rivers State were as at December 31, 2018

NIGERIAN DOMESTIC AND FOREIGN DEBT - Q2 2020 GRAND TOTAL



STATES, FCT AND FEDERAL GOVERNMENTS' EXTERNAL DEBT STOCK AS AT 30TH JUNE, 2020

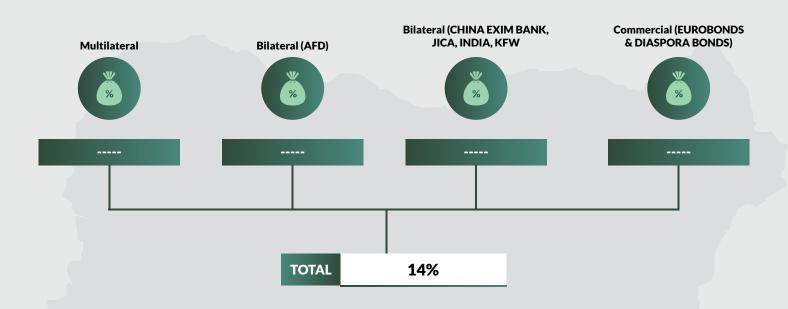


- 1. Domestic Debt Stock for Twenty Eight (28) States: Abia, Adamawa, Akwa Ibom, Anambra, Bauchi, Bayelsa, Benue, Borno, Cross River, Delta, Ebonyi, Edo, Ekiti, Enugu, Gombe, Imo, Jigawa, Kaduna, Kano, Katsina, Kebbi, Kogi, Kwara, Lagos, Nasarawa, Niger, Ogun, Ondo, Osun, Oyo, Plateau, Sokoto, Taraba, Yobe, Zamfara and the FCT as at June 30, 2020.
- 2. Domestic Debt Stock Figures for Rivers State were as at December 31, 2018

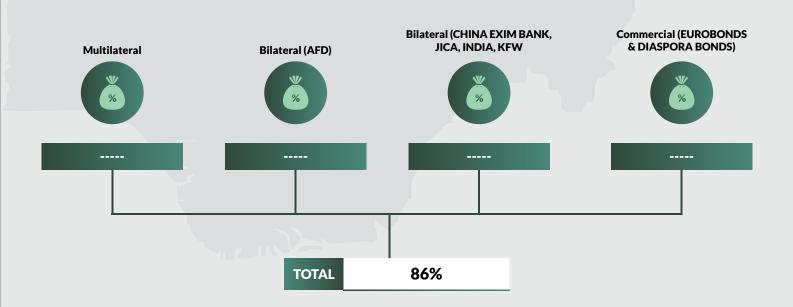
NIGERIAN DOMESTIC AND FOREIGN DEBT - Q2 2020 PERCENTAGE SHARE



PERCENTAGE OF STATES & FCT TO GRAND TOTAL



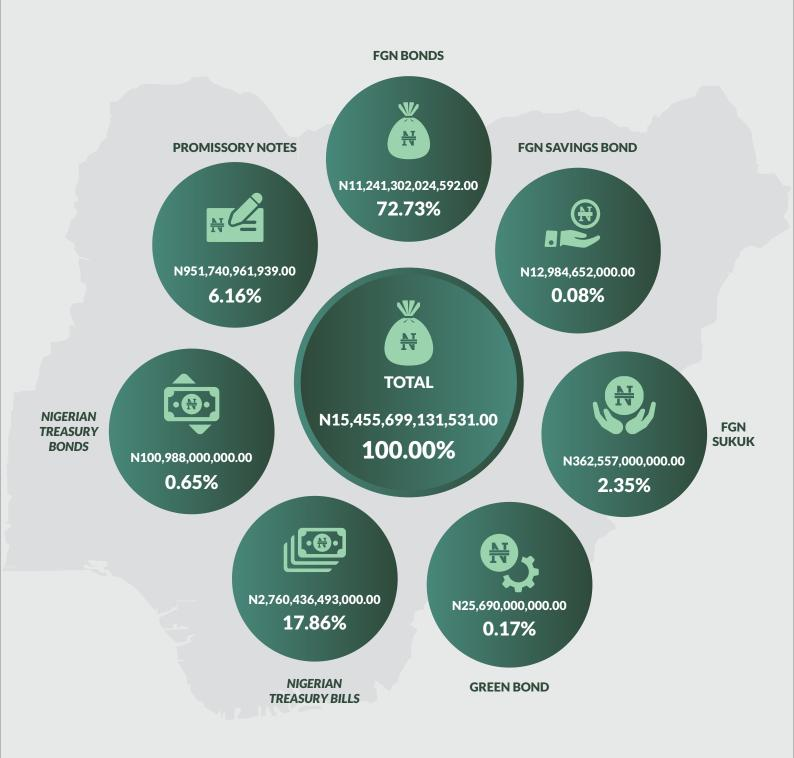
PERCENTAGE OF FGN TO GRAND TOTAL



- 1. Domestic Debt Stock for Twenty Eight (28) States: Abia, Adamawa, Akwa Ibom, Anambra, Bauchi, Bayelsa, Benue, Borno, Cross River, Delta, Ebonyi, Edo, Ekiti, Enugu, Gombe, Imo, Jigawa, Kaduna, Kano, Katsina, Kebbi, Kogi, Kwara, Lagos, Nasarawa, Niger, Ogun, Ondo, Osun, Oyo, Plateau, Sokoto, Taraba, Yobe, Zamfara and the FCT as at June 30, 2020.
- 2. Domestic Debt Stock Figures for Rivers State were as at December 31, 2018

FEDERAL GOVERNMENT DOMESTIC DEBT STOCK BY INSTRUMENT AS AT JUNE 30, 2020

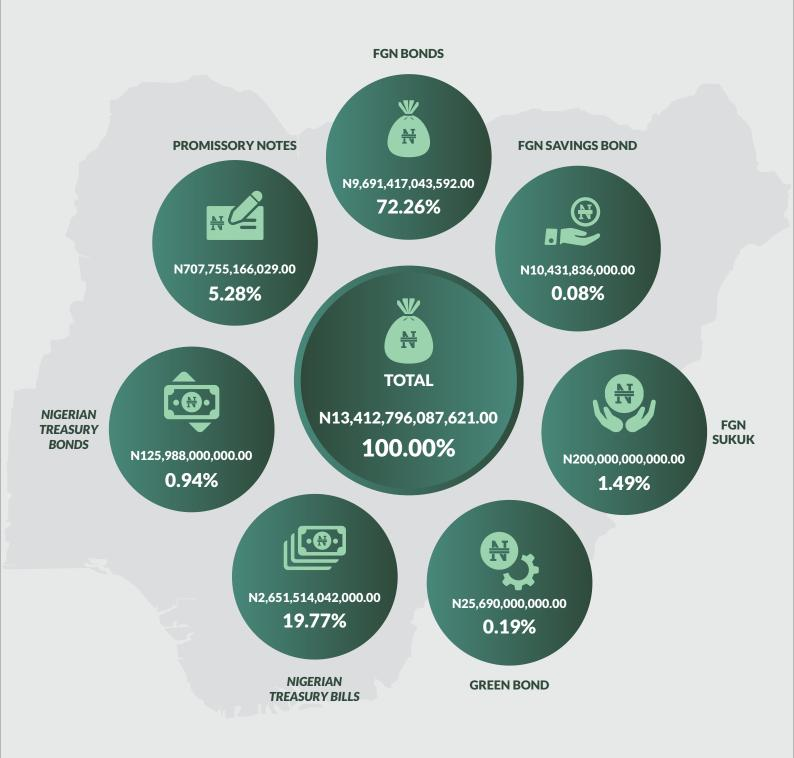




N.B: FIGURES ARE PROVISIONAL SUBJECT TO RECONCILIATION

FEDERAL GOVERNMENT DOMESTIC DEBT STOCK BY INSTRUMENT AS AT JUNE 30, 2019

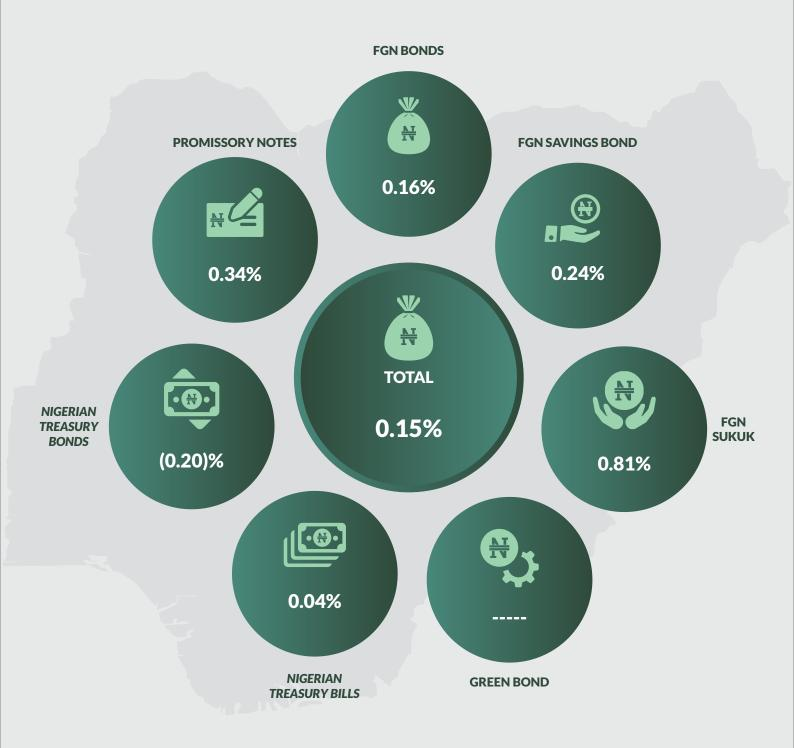




N.B: FIGURES ARE PROVISIONAL SUBJECT TO RECONCILIATION

DEBT INSTRUMENTS GROWTH RATE BETWEEN Q2 2020 AND Q2 2019





N.B: FIGURES ARE PROVISIONAL SUBJECT TO RECONCILIATION

NIGERIA'S TOTAL PUBLIC DEBT PORTFOLIO AS AT JUNE 30, 2020



PUBLIC DEBT STOCK - EXTERNAL AND DOMESTIC DEBT OF THE FGN, STATES AND FCT AS AT JUNE 30, 2020

	OF TH	E FGN, STATES AND FCT AS AT JUNE 30	, 2020
Α	FGN ONLY	STATES & FCT	TOTAL EXTERNAL DEBT
	AMOUNT OUTSTANDING (US\$'M)	AMOUNT OUTSTANDING (US\$'M)	AMOUNT OUTSTANDING (US\$'M)
	\$27,214.08	\$4,263.05	\$31,477.13
	AAAAA II NII	****	
	AMOUNT OUTSTANDING (N'M)	AMOUNT OUTSTANDING (N'M)	AMOUNT OUTSTANDING (N'M)
	N9,824,282.88	N1,538,961.05	N11,363,243.93
	% OF TOTAL	% OF TOTAL	% OF TOTAL
	31.68	4.96	36.65
В	FGN ONLY	STATES & FCT	TOTAL DOMESTIC DEBT
	AMOUNT OUTSTANDING (US\$'M)	AMOUNT OUTSTANDING (US\$'M)	AMOUNT OUTSTANDING (US\$'M)
	\$42,813.57	\$11,605.81	\$54,419.39
	AMOUNT OUTSTANDING (N'M)	AMOUNT OUTSTANDING (N'M)	AMOUNT OUTSTANDING (N'M)
	N15,455,699.13	N4,189,699.08	N19,645,398.21
	% OF TOTAL	% OF TOTAL	% OF TOTAL





49.84

TOTAL PUBLIC DEBT(A+B)

AMOUNT OUTSTANDING (US\$'M)

\$85,896.52



13.51

TOTAL PUBLIC DEBT(A+B)

AMOUNT OUTSTANDING (N'M)

N31,008,642.14



63.35



Important Notes:

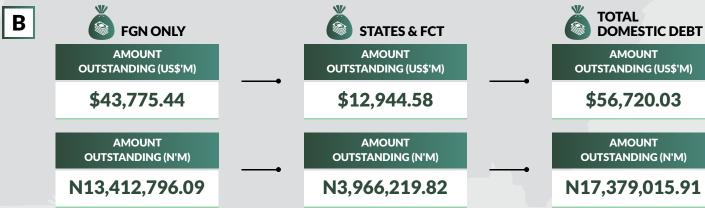
1. CBN Official Exchange Rate of US\$1 to NGN361 as at June 30, 2020 was used in converting the Domestic Debts to USD.

NIGERIA'S TOTAL PUBLIC DEBT PORTFOLIO AS AT JUNE 30, 2020



PUBLIC DEBT STOCK - EXTERNAL AND DOMESTIC DEBT

	OF TH	E FGN, STA	TES AND FCT AS AT JU	NE 30, 2019	_
Α	FGN ONLY		STATES & FCT		TOTAL EXTERNAL DEBT
	AMOUNT OUTSTANDING (US\$'M)		AMOUNT OUTSTANDING (US\$'M)		AMOUNT OUTSTANDING (US\$'M)
	\$22,887.96		\$4,274.67		\$27,162.63
	AMOUNT OUTSTANDING (N'M)		AMOUNT OUTSTANDING (N'M)		AMOUNT OUTSTANDING (N'M)
	N7,012,870.94		N1,309,758.89		N8,322,629.83
	% OF TOTAL 27.29		% OF TOTAL 5.10	-	% OF TOTAL 32.38
В	FGN ONLY		STATES & FCT		TOTAL DOMESTIC DEBT



% OF TOTAL % OF TOTAL % OF TOTAL 52.19 15.43 67.62



TOTAL PUBLIC DEBT(A+B) AMOUNT OUTSTANDING (N'M) N25,701,645.74

Percentage of Total 100%

Important Notes:

CBN Official Exchange Rate of US\$1 to NGN361 as at June 30, 2020 was used in converting the Domestic Debts to USD.

NIGERIA'S TOTAL PUBLIC DEBT PORTFOLIO AS AT JUNE 30, 2020



ANNUAL PERCENTAGE INCREASE OF NIGERIA'S PUBLIC DEBT Q2, 2020 & Q2, 2019

Α	FGN ONLY	STATES & FCT	TOTAL EXTERNAL DEBT
	AMOUNT OUTSTANDING (US\$'M)	AMOUNT OUTSTANDING (US\$'M)	AMOUNT OUTSTANDING (US\$'M)
	18.9%	-0.3%	15.9%
	AMOUNT OUTSTANDING (N'M)	AMOUNT OUTSTANDING (N'M)	AMOUNT OUTSTANDING (N'M)
	40.1%	17.5%	36.5%
В	FGN ONLY	STATES & FCT	TOTAL DOMESTIC DEBT
	AMOUNT OUTSTANDING (US\$'M)	AMOUNT OUTSTANDING (US\$'M)	AMOUNT OUTSTANDING (US\$'M)
	-2.2%	-10.3%	-4.1%
	AMOUNT OUTSTANDING (N'M)	AMOUNT OUTSTANDING (N'M)	AMOUNT OUTSTANDING (N'M)
	15.2%	5.6%	13.0%
С			Percentage of Total
	TOTAL PUBLIC DEBT(A+B)	TOTAL PUBLIC DEBT(A+B)	
	AMOUNT OUTSTANDING (US\$'M)	AMOUNT OUTSTANDING (N'M)	100%

20.6%

Important Notes:

1. CBN Official Exchange Rate of US\$1 to NGN361 as at June 30, 2020 was used in converting the Domestic Debts to USD.

2.4%

DOMESTIC DEBT SERVICE FOR Q2 2020



FEDERAL GOVERNMENT ACTUAL DOMESTIC DEBT SERVICE FOR SECOND QUARTER, 2020





April

Interest N25,970,431,060.35



Interest N5,856,405,366.18



Interest N11,799,416,906.39



Interest

N43,626,253,332.92

FGN Bonds



April April

Interest N202,191,929,521.11



Interest N31,886,342,240.96



June Interest



Total

Interest

N234,078,271,762.07

Treasury Bonds



April
Interest

Principal



Principal -----



Interest

Principal N25000000000



Interest

N0.00

Principal

N25,000,000,000.00

FGN Savings Bond



April

Interest N162,049,612.61



N131,339,036.76



Interest

N131,907,561.70



Total

Interest

N425,296,211.07

FGN SUKUK



April

Rentals -----

Interest

) May

Rentals

Interest

June

Rentals

Interest

N7,871,971,382.59



Rentals

rtorrtoris

Interest

N7,871,971,382.59

FGN Green Bond



April
Interest

May Interest





TOTAL INTEREST



April
Interest

N228,324,410,194.07



Interest N37,874,086,643.90



N46,611,719,060.97



Interest

N312,810,215,898.94

NOTES:

- 1. TOTAL INTEREST EXCLUDES THE SINKING FUND CHARGES OF N161,092,250.00 IN RESPECT OF TREASURY BONDS (MANAGED BY THE CBN)
- 2. TOTAL DOMESTIC DEBT SERVICE ARE PROVISIONAL SUBJECT TO RECONCILIATION AND SIGN-OFF WITH THE CBN & OAGF

DOMESTIC DEBT SERVICE FOR Q2 2020



FEDERAL GOVERNMENT ACTUAL DOMESTIC **DEBT SERVICE FOR SECOND QUARTER, 2019**





April

Interest N14,897,947,747.19



Interest N14,700,317,313.85 June

Interest N16,113,483,121.45 Total

Interest

N45,711,748,182.49

FGN Bonds



April

Interest N69,184,981,715.55 May

Interest N31,779,137,060.69



Interest

N28,027,002,739.73



Total

Interest

N128,991,121,515.97

Treasury Bonds



April

Interest

Principal



May

Interest N3,125,000,000.00

Principal



Interest

N3,125,000,000.00

Principal



Interest

N6,250,000,000.00

Principal

FGN Savings Bond



April

Interest N112,381,123.27



N100,208,236.88



June

Interest N98,031,264.55



Total

Interest

N310,620,624.70

FGN SUKUK



April

Rentals

Interest



May

Rentals

Interest

iiii) June

Rentals

Interest N7,849,934,246.58



Rentals

N0.00

Interest

N7,849,934,246.58

FGN Green Bond



April Interest

May Interest

June Interest

N718,532,010.96

Total

Interest

N718,532,010.96

TOTAL INTEREST



April

N84,195,310,586.01

May Interest

N49,704,662,611.42

m June

Interest N55,931,983,383.27



Interest

N189,831,956,580.70

NOTES:

- TOTAL INTEREST EXCLUDES THE SINKING FUND CHARGES OF N161,092,250.00 IN RESPECT OF TREASURY BONDS (MANAGED BY THE CBN)
- TOTAL DOMESTIC DEBT SERVICE ARE PROVISIONAL SUBJECT TO RECONCILIATION AND SIGN-OFF WITH THE CBN & OAGF

DOMESTIC DEBT SERVICE FOR Q2 2020



PERCENTAGE CHANGE OF INTEREST PAYMENT IN DOMESTIC DEBT SERVICE Q1, 2020 & Q4, 2019







FGN Bonds





Treasury Bonds





FGN Savings Bond





FGN SUKUK





FGN Green Bond





TOTAL INTEREST

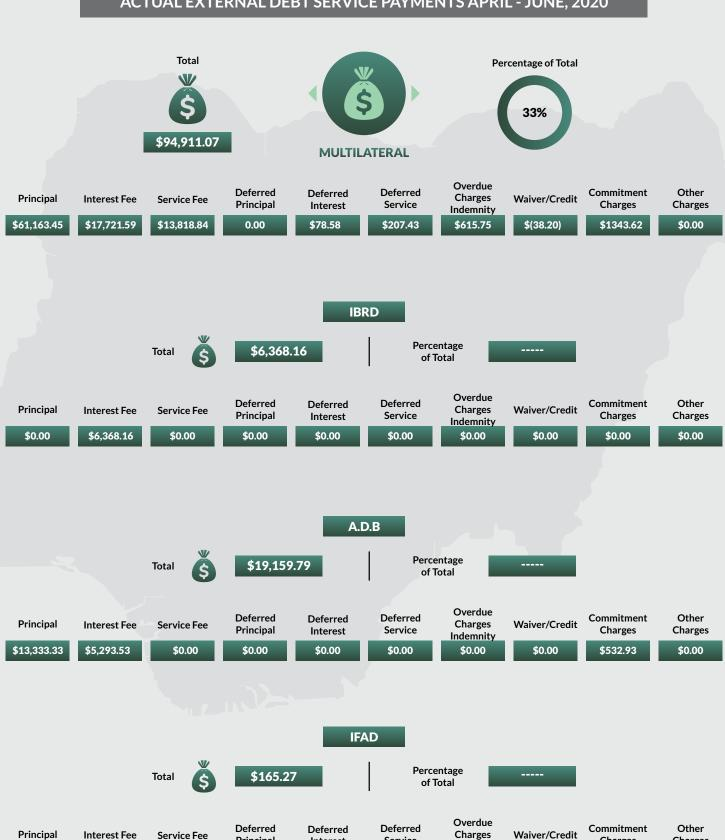




EXTERNAL DEBT SERVICE Q2 2020



ACTUAL EXTERNAL DEBT SERVICE PAYMENTS APRIL - JUNE, 2020



Service

\$0.00

Indemnity

\$0.00

\$0.00

Interest

\$0.00

Charges

\$0.00

Charges

\$0.00

\$165.27

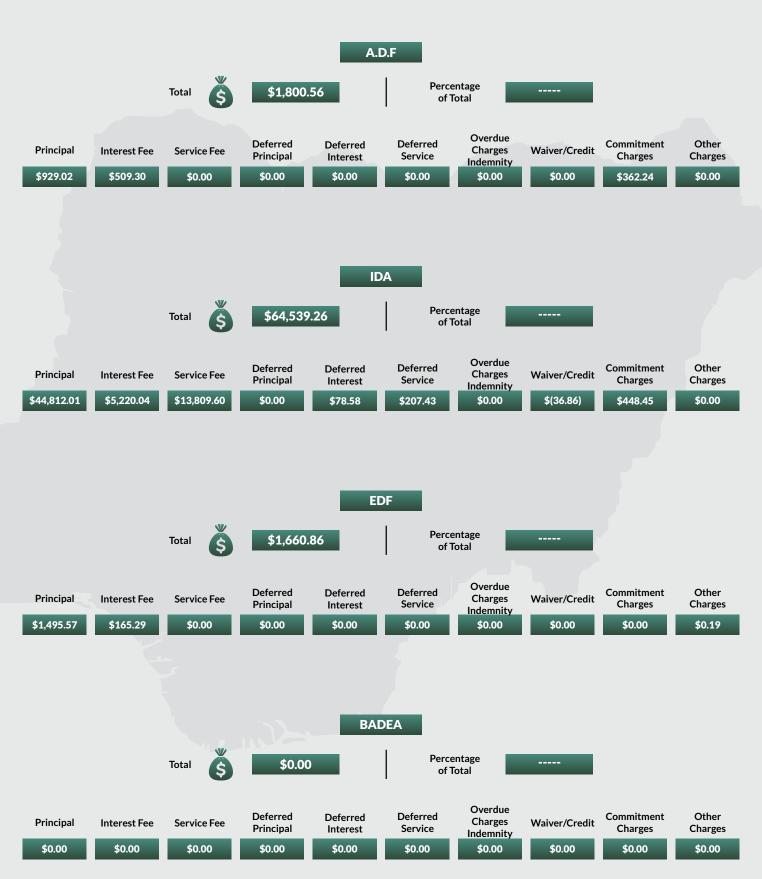
\$0.00

\$00.0

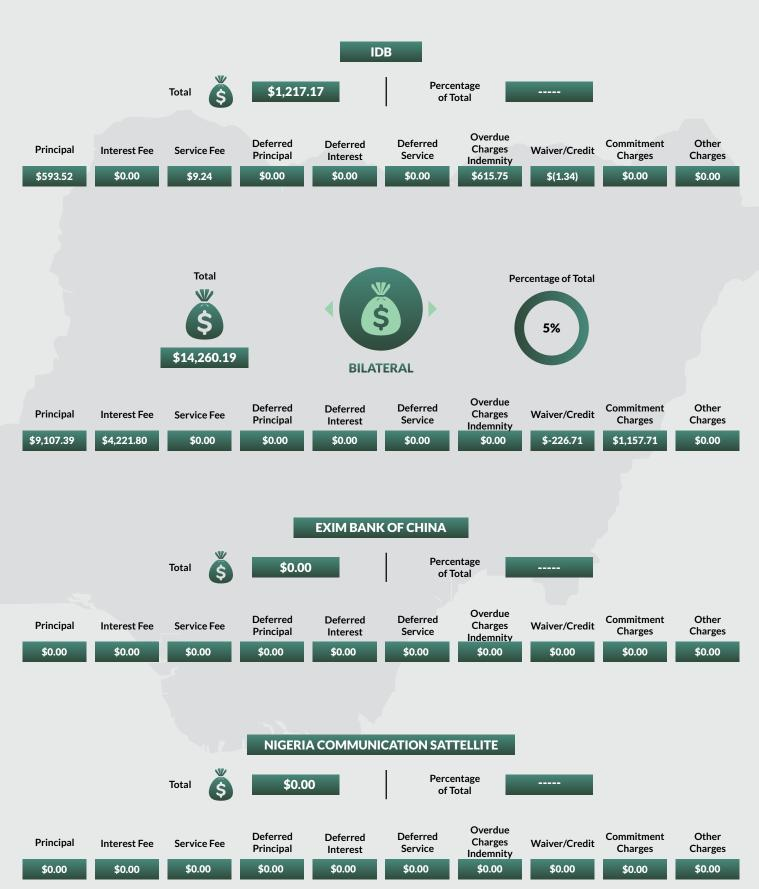
Principal

\$0.00











NIGERIA NATIONAL PUBLIC SECURITY COMM. SYS. PROJECT



NIGERIA RAILWAY MODERNISATION PROJECT (IDU KADUNA SECTION)



NIGERIA RAILWAY MODERNISATION PROJECT (LAGOS - IBADAN SECTION)





NIGERIA ABUJA LIGHT RAIL PROJECT



NIGERIA ICT INFRASTRUCTURE BACKBONE PROJECT



NIGERIA FOUR AIRPORT TERMINALS EXPANSION PROJECT



NIGERIAN ZUNGERU HYDROELECTRIC PROJECT

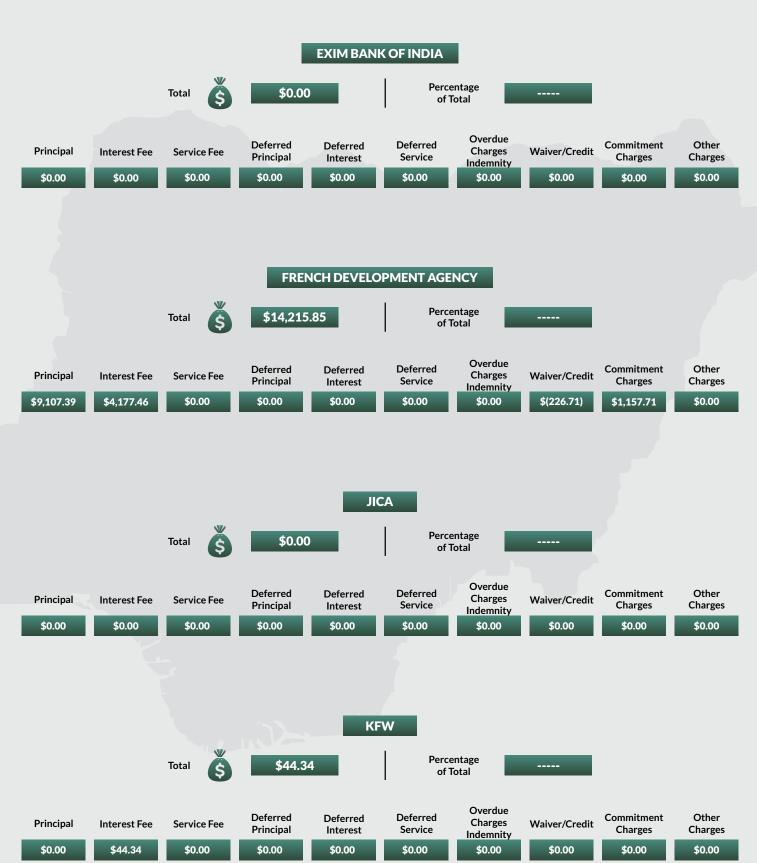


NIGERIAN REHABILITATION AND UPGRADING OF ABUJA-KEFFI-MAKURDI ROAD PROJECT

Percentage

		5	Ψ0.00		of 7	Total				
Principal	Interest Fee	Service Fee	Deferred Principal	Deferred Interest	Deferred Service	Overdue Charges Indemnity	Waiver/Credit	Commitment Charges	Other Charges	
\$0.00	\$0.00	\$0.00	\$0.00	\$0.00	\$0.00	\$0.00	\$0.00	\$0.00	\$0.00	





EXTERNAL DEBT SERVICE Q2 2020









Principal	Interest Fee	Service Fee	Deferred Principal	Deferred Interest	Deferred Service	Overdue Charges Indemnity	Waiver/Credit	Commitment Charges	Other Charges
\$0.00	\$157,012.17	\$0.00	\$0.00	\$0.00	\$0.00	\$0.00	\$0.00	\$0.00	\$0.00



Total

Total





Principal	Interest Fee	Service Fee	Deferred Principal	Deferred Interest	Deferred Service	Overdue Charges Indemnity	Waiver/Credit	Commitment Charges	Other Charges
\$0.00	\$148,574.67	\$0.00	\$0.00	\$0.00	\$0.00	\$0.00	\$0.00	\$0.00	\$0.00

7.625% EUROBOND 2025

\$42,637.17

\$48,750.00

Percentage

of Total

Percentage

of Total

Overdue Deferred Deferred Deferred Commitment Other Charges Principal Interest Fee Service Fee Waiver/Credit Charges Principal Service Interest Charges Indemnity \$0.00 \$42,637.17 \$0.00 \$0.00 \$0.00 \$0.00 \$0.00 \$0.00 \$0.00 \$0.00

6.5% EUROBOND 2027

Overdue Deferred Deferred Commitment Other Deferred Principal Interest Fee Charges Waiver/Credit Service Fee Charges Principal Interest Service Charges Indemnity \$48,750.00 \$0.00 \$0.00 \$0.00 \$0.00 \$0.00 \$0.00 \$0.00 \$0.00 \$0.00

EXTERNAL DEBT SERVICE Q2 2020









\$57,187.50

Percentage of Total

Principal

Interest Fee

Service Fee

Deferred Principal Deferred Interest

Deferred Service

Overdue Charges Indemnity

Waiver/Credit

Commitment Charges

Other

\$0.00

\$57,187.50

\$0.00

\$0.00

\$0.00

\$0.00

\$0.00

\$0.00

Charges

\$0.00

\$0.00

Total

\$8,437.50

DIASPORA BOND

Percentage of Total



Principal

Interest Fee

Service Fee

Deferred Principal

Deferred Interest

Deferred Service

Overdue Charges Indemnity

Waiver/Credit

Commitment Charges

Other Charges

\$0.00

\$8,437.50

\$0.00

\$0.00

\$0.00

\$0.00

\$0.00

\$0.00

\$0.00

\$0.00

Total

\$20,859.63

OTHERS

Percentage of Total

Principal

Interest Fee

Service Fee

Deferred Principal

Deferred Interest

Deferred Service

AGENCY FEES

Overdue Charges Indemnity \$0.00

Waiver/Credit

Commitment Charges

Other Charges

\$0.00

\$20,859.63

\$0.00

\$0.00

\$0.00

\$0.00

\$0.00

\$0.00 \$0.00

\$0.00

Percentage of Total

Principal

Interest Fee

Service Fee

Deferred Principal Deferred Interest

Deferred Service

Overdue Charges Indemnity \$0.00

Waiver/Credit

Commitment Charges

Other Charges

\$0.00

\$0.00

\$0.00

Total

\$0.00

\$0.00

\$0.00

\$0.00

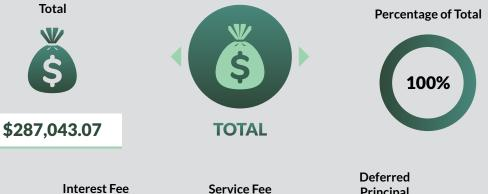
\$0.00

\$0.00









Principal	Interest Fee	Service Fee	Deferred Principal	Deferred Interest
\$70,270.84	\$199,815.19	\$13,818.84	\$0.00	\$78.58
Deferred Service	Overdue Charges Indemnity	Waiver/Credit	Commitment Charges	Other Charges
\$207.43	\$615.75	\$(264.91)	\$2,501.33	\$0.00

NIGERIAN DOMESTIC AND FOREIGN DEBT - Q2 2020 EXTERNAL DEBT STOCK BY TYPE



NIGERIA'S EXTERNAL DEBT STOCK AS AT JUNE 30, 2020

('million)



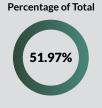
IMF \$3,358.90





\$16,360.14







China (Exim Bank of China) \$3,240.73

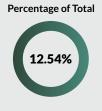
\$403.65

Japan (JICA) \$76.69 India (Exim Bank of India) \$34.87

Germany (KFW) **\$192.71** -----

\$3,948.65





NIGERIAN DOMESTIC AND FOREIGN DEBT - Q2 2020 EXTERNAL DEBT STOCK BY TYPE



('million)



EUROBONDS

\$10,868.35

DIASPORA BOND

\$300.00

Sub-Total



SUB-TOTAL

Percentage of Total

35.48%

GRAND TOTAL

\$31,477.14

Percentage of Total



METHODOLOGY

Data is supplied administratively by the Debt Management Office, Nigeria and verified and validated by the National Bureau of Statistics, Nigeria.

Annual Percentage Increase of NIGERIA'S TOTAL PUBLIC DEBT PORTFOLIO AS AT JUNE 30, 2020 Nigeria's Public Debt Q2, 2020 & Q2, 2019 Public Debt Stock - External and Domestic Debt of the FGN, States and FCT as at June 30, 2020 Public Debt Stock - External and Domestic Debt of the FGN, States and FCT as at June 30, 2019 Amount Amount Amount Amount Outstanding **Debt Category** Outstanding % of Total **Debt Category** Outstandin Outstanding % of Total USD NGN (N'M) (US\$'M) g (US\$'M) (N'M) A. **Total External Debt** 31,477.13 11,363,243.93 36.65% **Total External Debt** 27,162.63 8,322,629.83 32.38% 15.9% 36.5% A. FGN Only 27,214.08 9,824,282.88 FGN Only 22,887.96 7,012,870.94 31.68% 27.29% 18.9% 40.1% States & FCT 4,263.05 1,538,961.05 4.96% States & FCT 4,274.67 1,309,758.89 5.10% -0.3% 17.5% B. Total Domestic Debt 54,419.39 19,645,398.21 63.35% B. **Total Domestic Debt** 56,720.03 17,379,015.91 67.62% -4.1% 13.0% FGN Only 42,813.57 15,455,699.13 49.84% FGN Only 43,775.44 13,412,796.09 52.19% -2.2% 15.2% States & FCT 11,605.81 4,189,699.08 13.51% States & FCT 12,944.58 3,966,219.82 15.43% -10.3% 5.6% C. Total Public Debt(A+B) 85,896.52 31,008,642.14 100% C. Total Public Debt(A+B) 83,882.66 25,701,645.74 100% 2.4% 20.6%

Note: I. CBN Official Exchange Rate of US\$1 to NGN361 as at June 30, 2020 was used in converting the Domestic Debts to USD.

Federal Government Domest	ic Debt Stock by Instrument as	at June 30, 2020	Federal Government Do	Federal Government Domestic Debt Stock by Instrument as at June 30, 201					
Instruments	Amounts in Naira	% Share of each Debt Instrument	Instruments	Amounts in Naira	% Share of each Debt Instrument		Debt Instruments growth rate between Q2 2020 and Q2 2019		
FGN Bonds	11,241,302,024,592.00	72.73%	FGN Bonds	9,691,417,043,592.00	72.26		0.16		
FGN Savings Bond	12,984,652,000.00	0.08%	FGN Savings Bond	10,431,836,000.00	0.08		0.24		
FGN Sukuk	362,557,000,000.00	2.35%	FGN Sukuk	200,000,000,000.00	1.49		0.81		
Green Bond	25,690,000,000.00	0.17%	Green Bond	25,690,000,000.00	0.19		-		
Nigerian Treasury Bills	2,760,436,493,000.00	17.86%	Nigerian Treasury Bills	2,651,514,042,000.00	19.77		0.04		
Nigerian Treasury Bonds	100,988,000,000.00	0.65%	Nigerian Treasury Bonds	125,988,000,000.00	0.94		(0.20)		
Promissory Notes	951,740,961,939.00	6.16%	Promissory Notes	707,755,166,029.00	5.28		0.34		
TOTAL	15,455,699,131,531.00	100.00%	TOTAL	13,412,796,087,621.00	100.00		0.15		
N.B: FIGURES ARE PROVISIONAL	SUBJECT TO RECONCILIATION								

DOM	1ESTIC DEBT DATA FC	OR THE 36 STATES OF THE FEDERATION TERRITORY AS AT JUNE 30, 2020	N AND THE FEDERAL CAPITAL	Description of S	Description of State Debt Status			
		AMOUNT IN NAIRA PROVISIONA	L					
SN	STATE	DEBT STOCK AS AT Q2, 2020	DEBT STOCK AS AT Q2, 2019	% ANNUAL CHANGE IN DEBT STOCK/ STATE, Q2,2020 & Q2,2019	% Share of each State to Total Debt Stock, Q2 2020			
1	ABIA	92,806,570,546.03	68,003,077,437.81	0.4	2.22%			
2	ADAMAWA	100,599,569,235.97	95,219,782,086.14	0.1	2.40%			
3	AKWA IBOM	239,209,746,919.94	206,414,472,059.83	0.2	5.71%			
4	ANAMBRA	59,013,845,976.50	33,431,158,600.07	0.8	1.41%			
5	BAUCHI	97,933,063,584.67	97,502,601,723.17	0.0	2.34%			
6	BAYELSA	150,057,580,348.08	133,339,375,587.91	0.1	3.58%			
7	BENUE	128,504,831,985.51	96,905,502,591.02	0.3	3.07%			
8	BORNO	90,369,619,974.97	86,861,555,192.24	0.0	2.16%			
9	CROSS-RIVER	165,019,082,432.50	168,819,230,129.37	(0.0)	3.94%			
10	DELTA	235,860,479,518.82	233,564,158,885.47	0.0	5.63%			
11	EBONYI	41,273,963,348.58	42,053,162,874.44	(0.0)	0.99%			
12	EDO	82,916,811,325.65	84.002.644.092.96	(0.0)	1.98%			
13	EKITI	77,072,844,596.55	86,905,756,443.45	(0.1)	1.84%			
14	ENUGU	62,436,497,337.43	60,151,622,506.87	0.0	1.49%			
15	GOMBE	90,503,282,526.59	79,634,209,227.24	0.1	2.16%			
16	IMO	158,174,623,598.44	148,598,063,157.77	0.1	3.78%			
17	JIGAWA	36,039,966,666.27	38,673,319,242.36	(0.1)	0.86%			
18	KADUNA	72,503,331,825.58	97,264,280,664.14	(0.3)	1.73%			
19	KANO	116,999,956,070.87	117,339,436,693.47	(0.0)	2.79%			
20	KATSINA	44,416,331,545.82	66,164,163,901.64	(0.3)	1.06%			
21	KEBBI	67,315,419,254.61	59,598,378,104.63	0.1	1.61%			
22	KOGI	73,314,904,696.35	105,135,912,916.85	(0.3)	1.75%			
23	KWARA	63,366,236,320.99	61,335,531,821.69	0.0	1.51%			
24	LAGOS	493,318,231,673.72	479,047,606,006.32	0.0	11.77%			
25	NASARAWA	61,299,995,407.54	89,953,619,684.92	(0.3)	1.46%			
26	NIGER	65,601,207,473.58	41,792,519,380.33	0.6	1.57%			
27	OGUN	148,772,734,071.17	95,174,172,678.30	0.6	3.55%			
28	ONDO	63,677,729,196.02	55,524,221,404.56	0.1	1.52%			
29	OSUN	136,125,242,955.06	144,804,503,035.23	(0.1)	3.25%			
30	OYO	99,943,412,785.14	99,358,565,798.52	0.0	2.39%			
31	PLATEAU	127,012,622,276.11	98,356,193,262.55	0.3	3.03%			
32	RIVERS	266,936,225,793.65		0.0				
33	SOKOTO	48,089,793,082.99	266,936,225,793.65 33,509,692,266.79	0.0	6.37% 1.15%			
34	TARABA	122,746,246,998.60	73,466,840,201.25	0.7	2.93%			
35	YOBE	29,230,547,154.25	27,465,573,418.77	0.1	0.70%			
36	ZAMFARA	79,286,884,618.37	61,716,954,035.15	0.3	1.89%			
37 Total	FCT	101,949,645,786.10 4,189,699,078,909.01	132,195,733,234.70 3,966,219,816,141.57	(0.2) 5.6%	2.43% 100.00%			

Note:

Domestic Debt Stock for Twenty Eight (28) States: Abia, Adamawa, Akwa Ibom, Anambra, Bauchi, Bayelsa, Benue, Borno, Cross River, Delta, Ebonyi, Edo, Ekiti, Enugu, Gombe, Imo, Jigawa, Kaduna, Kano, Katsina, Kebbi, Kogi, Kwara, Lagos, Nasarawa, Niger, Ogun, Ondo, Osun, Oyo, Plateau, Sokoto, Taraba, Yobe, Zamfara and the FCT as at June 30, 2020.

Federal G	overnment Actual Dom	estic Debt Service for	r Second Quarter, 202	0		Feder	Federal Government Actual Domestic Debt Service for Second Quarter, 2019					
	(An	nount in Naira)					(Amount in Naira)					
Instruments	April	May	June	Total		Instruments	April	May	June	Total		Debt Service Q1, 2020
NTBs						NTBs						& Q4, 2019
Interest	25,970,431,060.35	5,856,405,366.18	11,799,416,906.39	43,626,253,332.92	2	Interest	14,897,947,747.19	14,700,317,313.85	16,113,483,121.45	45,711,748,182.49		(0.05)
Federal Govt. Bonds				-		Federal Govt. Bonds				-		-
Interest	202,191,929,521.11	31,886,342,240.96		234,078,271,762.07	1	Interest	69,184,981,715.55	31,779,137,060.69	28,027,002,739.73	128,991,121,515.97		0.81
Treasury Bonds						Treasury Bonds						-
Interest				-		Interest	-	3,125,000,000.00	3,125,000,000.00	6,250,000,000.00		-
Principal			25000000000	25,000,000,000.00		Principal	-	-	-			-
FGNSB				-		FGNSB				-		
Interest	162,049,612.61	131,339,036.76	131,907,561.70	425,296,211.07	7	Interest	112,381,123.27	100,208,236.88	98,031,264.55	310,620,624.70		0.37
FGN Sukuk	-			•		FGN SUKUK	-	-	-			
Rentals			ii.	-		Rentals				0.00		-
Interest			7,871,971,382.59	7,871,971,382.59	9	Interest	-	-	7,849,934,246.58	7,849,934,246.58		0.00
FGN Green Bond	-	-	-	-		FGN Green Bond	-	-	-	-		
Interest	-	-	1808423210	1,808,423,210.29		Interest	-	-	718,532,010.96	718,532,010.96		1.52
TOTAL INTEREST	228,324,410,194.07	37,874,086,643.90	46,611,719,060.97	312,810,215,898.94	4	TOTAL INTEREST	84,195,310,586.01	49,704,662,611.42	55,931,983,383.27	189,831,956,580.70		64.8%

Note:

(I) TOTAL INTEREST EXCLUDES THE SINKING FUND CHARGES OF N161,092,250.00 IN RESPECT OF TREASURY BONDS (MANAGED BY THE CBN)

(II) TOTAL DOMESTIC DEBT SERVICE ARE PROVISIONAL SUBJECT TO RECONCILIATION AND SIGN-OFF WITH THE CBN & OAGF

Nigeria's External Debt Stock as at June 30, 2020 in Millions of USD

		Percentage of Total
Category	Outstanding Debt	
MULTILATERAL	2 250 00	
International Monetary Fund	3,358.90	
World Bank Group		
International Development Association	10,053.66	
Int'l Bank for Reconstruction and Devpt.	409.51	
African Development Bank Group		
African Development Bank	1,325.72	
Africa Growing Together Fund	0.14	
African Development Fund	921.91	
Arab Bank for Economic Development in Africa	5.88	
European Development Fund	52.52	
Islamic Development Bank	30.22	
Int'l Fund For Agricultural Development	201.68	
SUB-TOTAL	16,360.14	51.97%
BILATERAL		
China (Exim Bank of China)	3,240.73	
France (Agence Francaise Development)	403.65	
Japan (Japan International Cooperation Agency)	76.69	
India (Exim Bank of India)	34.87	
Germany (Kreditanstalt Fur Wiederaufbua)	192.71	
SUB-TOTAL	3,948.65	12.54%
COMMERCIAL		
Eurobonds	10,868.35	
Diaspora Bond	300.00	
SUB-TOTAL	11,168.35	35.48%
GRAND TOTAL	31,477.14	100.00%

ACTUAL EXTERNAL DEBT SERVICE PAYMENTS APRIL - JUNE, 2020 IN THOUSANDS OF USD

CATEGORY		Interest	Service	Deferred	Deferred	Deferred	Overdue Charges	Waiver/	Commitment	Other		Percentage
	Principal	Fee	Fee	Principal	Interest	Sevice	Indemnity	Credit	Charges	Charges	Total	of Total
MULTILATERAL	61,163.45	17,721.59	13,818.84	0.00	78.58	207.43	615.75	(38.20)	1343.62	0.00	94,911.07	33%
IBRD	0.00	6,368.16	0.00	0.00	0.00	0.00	0.00	0.00	0.00	0.00	6,368.16	
A.D.B	13,333.33	5,293.53	0.00	0.00	0.00	0.00	0.00	0.00	532.93	0.00	19,159.79	
IFAD	0.00	165.27	0.00	0.00	0.00	0.00	0.00	0.00	0.00	0.00	165.27	
A.D.F	929.02	509.30	0.00	0.00	0.00	0.00	0.00	0.00	362.24	0.00	1,800.56	
IDA	44,812.01	5,220.04	13,809.60	0.00	78.58	207.43	0.00	(36.86)	448.45	0.00	64,539.26	
EDF	1,495.57	165.29	0.00	0.00	0.00	0.00	0.00	0.00	0.00	0.00	1,660.86	
BADEA	0.00	0.00	0.00	0.00	0.00	0.00	0.00	0.00	0.00	0.00	0.00	
IDB	593.52	0.00	9.24	0.00	0.00	0.00	615.75	(1.34)	0.00	0.00	1,217.17	
BILATERAL	9,107.39	4,221.80	0.00	0.00	0.00	0.00	0.00	-226.71	1,157.71	0.00	14,260.19	5%
EXIM BANK OF CHINA	0.00	0.00	0.00	0.00	0.00	0.00	0.00	0.00	0.00	0.00	0.00	
Nigeria Communication Sattellite	0.00	0.00	0.00	0.00	0.00	0.00	0.00	0.00	0.00	0.00	0.00	
Nigeria National Public Security Comm. Sys. Project	0.00	0.00	0.00	0.00	0.00	0.00	0.00	0.00	0.00	0.00	0.00	
Nigeria Railway Modernisation Project(Idu Kaduna Section)	0.00	0.00	0.00	0.00	0.00	0.00	0.00	0.00	0.00	0.00	0.00	
Nigeria Railway Modernisation Project(Lagos - Ibadan Section)	0.00	0.00	0.00	0.00	0.00	0.00	0.00	0.00	0.00	0.00	0.00	
Nigeria Abuja Light Rail Project	0.00	0.00	0.00	0.00	0.00	0.00	0.00	0.00	0.00	0.00	0.00	
Nigeria ICT Infrastructure Backbone Project	0.00	0.00	0.00	0.00	0.00	0.00	0.00	0.00	0.00	0.00	0.00	
Nigeria Four Airport Terminals Expansion Project	0.00	0.00	0.00	0.00	0.00	0.00	0.00	0.00	0.00	0.00	0.00	
Nigerian Zungeru Hydroelectric Project	0.00	0.00	0.00	0.00	0.00	0.00	0.00	0.00	0.00	0.00	0.00	
Nigerian Rehabilitation and Upgrading of Abuja-Keffi-Makurdi Road	0.00	0.00	0.00	0.00	0.00	0.00	0.00	0.00	0.00	0.00	0.00	
Project EXIM BANK OF INDIA	0.00	0.00	0.00	0.00	0.00	0.00	0.00	0.00	0.00	0.00	0.00	
FRENCH DEVELOPMENT AGENCY (AFD)	9,107.39	4,177.46	0.00	0.00	0.00	0.00	0.00	(226.71)	1,157.71	0.00	14,215.85	
JICA	0.00	0.00	0.00	0.00	0.00	0.00	0.00	0.00	0.00	0.00	0.00	
KFW	0.00	44.34	0.00	0.00	0.00	0.00	0.00	0.00	0.00	0.00	44.34	
COMMERCIAL	0.00	157,012.17	0.00	0.00	0.00	0.00	0.00	0.00	0.00	0.00	157,012.17	55%
EUROBONDS	0.00	148,574.67	0.00	0.00	0.00	0.00	0.00	0.00	0.00	0.00	148,574.67	
7.625% Eurobond 2025	0.00	42,637.17	0.00	0.00	0.00	0.00	0.00	0.00	0.00	0.00	42,637.17	
6.5% Eurobond 2027	0.00	48,750.00	0.00	0.00	0.00	0.00	0.00	0.00	0.00	0.00	48,750.00	
7.625% Eurobond 2047	0.00	57,187.50	0.00	0.00	0.00	0.00	0.00	0.00	0.00	0.00	57,187.50	
DIASPORA BOND	3.00	21,221100	5.50	2.00	2.50		2,00	2.00	5.00	2.50	2.,227.00	
DIASPORA BOND	0.00	8,437.50	0.00	0.00	0.00	0.00	0.00	0.00	0.00	0.00	8,437.50	
	2.00	,		2.30	2.20		2,30	2.50	2,00			
OTHERS	0.00	20,859.63	0.00	0.00	0.00	0.00	0.00	0.00	0.00	0.00	20,859.63	7%
Agency Fee	0.00	0.00	0.00	0.00	0.00	0.00	0.00	0.00	0.00	0.00	0.00	. 70
OIL WARRANT	0.00	20,859.63	0.00	0.00	0.00	0.00	0.00	0.00	0.00	0.00	20,859.63	
TOTAL	70,270.84	199,815.19	13,818.84	-	78.58	207.43	615.75	(264.91)	2,501.33	0.00	287,043.07	100%
IOIAL	70,270.84	177,013.19	13,010.84		76.38	207.43	015.75	(204.71)	2,301.33		207,043.07	100%

States, FCT and Federal Governments' External Debt Stock as at 30th June, 2020

		Multilateral	Bilateral (AFD)	Bilateral (CHINA EXIM BANK,	Commercial	Total
S/No	States and FGN			JICA, INDIA, KFW		
		USD	USD	USD	Eurobonds & Diaspora Bonds USD	USD
1	Abia	87,154,702.46	-	-	-	87,154,702.46
2	Adamawa	98,976,511.58	6,500,000.00		-	105,476,511.58
3	Akwa Ibom	46,619,779.74	-		-	46,619,779.74
4	Anambra	115,886,392.46	-	-	-	115,886,392.46
5	Bauchi	129,449,049.24	-	-	-	129,449,049.24
6	Bayelsa	51,312,525.84	-	-	-	51,312,525.84
7	Benue	29,069,437.68	-	-	-	29,069,437.68
8	Borno	20,020,197.01	-	-	-	20,020,197.01
9	Cross River	107,281,922.84	43,900,000.00	21,464,442.18	-	172,646,365.02
10	Delta	53,856,648.90	-	-	-	53,856,648.90
11	Ebonyi	59,127,695.49	-			59,127,695.49
12	Edo	245,192,506.17	-	-	-	245,192,506.17
13	Ekiti	90,702,124.75	-	-	-	90,702,124.75
14	Enugu	108,558,813.78	6,500,000.00	-	-	115,058,813.78
15	Gombe	35,200,627.45	-		-	35,200,627.45
16	Imo	23,306,075.58	27,911,517.88	_	_	51,217,593.46
17	Jigawa	29,555,191.42	-	_		29,555,191.42
18	Kaduna	554,543,449.75		15,535,692.17		570,079,141.92
19	Kano	60,485,778.07	3,369,600.00	13,303,072.17	_	63,855,378.07
20	Katsina	74,995,625.44	3,307,000.00	-	-	74,995,625.44
21	Kebbi	42,012,518.94				42,012,518.94
22		28,629,302.18	<u> </u>	-	-	28,629,302.18
23	Kogi	43,426,265.98	-	-	-	
	Kwara		-	-	-	43,426,265.98
24	Lagos	1,117,394,751.98	143,830,000.00	-	-	1,261,224,751.98
25	Nassarawa	55,823,034.28	-	-	-	55,823,034.28
26	Niger	66,003,904.55	12,500,000.00	-	-	78,503,904.55
27	Ogun	89,614,146.87	8,294,600.00	-	-	97,908,746.87
28	Ondo	74,792,475.77	5,000,000.00	-		79,792,475.77
29	Osun	78,140,931.31	12,245,989.00	-	-	90,386,920.31
30	Oyo	82,509,495.08	-		-	82,509,495.08
31	Plateau	28,126,343.15	5,000,000.00	-		33,126,343.15
32	Rivers	69,534,420.77	-	-	-	69,534,420.77
33	Sokoto	34,661,496.13	-	-	-	34,661,496.13
34	Taraba	34,641,916.22	-	-	-	34,641,916.22
35	Yobe	25,669,384.57	-	-	-	25,669,384.57
36	Zamfara	29,638,974.33	-	-	-	29,638,974.33
37	FCT	29,084,778.83	-	-	-	29,084,778.83
	Sub-Total State & FCT	3,950,999,196.60	275,051,706.88	37,000,134.35	-	4,263,051,037.83
	FGN	11,999,630,103.40	134,455,393.12	3,911,643,765.65	11,168,352,000.00	27,214,081,262.17
	Grand Total	15,950,629,300.00	409,507,100.00	3,948,643,900.00	11,168,352,000.00	31,477,132,300.00
Percent	tage of States &FCT to Grand Total					14%
Percent	tage of FGN to Grand Total					86%

ACKNOWLEDGEMENTS/CONTACTS

Acknowledgements

We acknowledge the contributions of our strategic partner Debt Management Office, Nigeria and our technical partner, Proshare in the design, concept and production of this publication.





Contact Us

@nigerianstat

- **F** NBSNigeria
- www.nigerianstat.gov.ng

- Head Office Address
 Plot 762, Independence Avenue, Central
 Business District, FCT, Abuja Nigeria.
- +234 803 386 5388
- feedback@nigerianstat.gov.ng