



Report Date: March 2021

## **CONTENTS**

Executive Summary	1
Nigerian Domestic and Foreign Debt - Q4 2020	
Abia	2
Adamawa	3
Akwa Ibom	4
Anambra	5
Bauchi	6
Bayelsa	7
Benue	8
Borno	9
Cross River·····	10
Delta	11
Ebonyi	12
Edo	13
Ekiti	14
Enugu	15
Gombe	16
Imo	17
Jigawa	18
Kaduna	19
Kano	20
Katsina	21
Kebbi	22
Kogi ·····	23
Kwara	24
Lagos	25
Nassarawa	26
Niger	27
Ogun	28
Ondo	29
Osun	30
Oyo	31
Plateau	32
Rivers	33
Sokoto	34
Taraba	35
Yobe	36
Zamfara	37
FCT	38
Sub-Total State & FCT	39
FGN	40
Grand Total · · · · · · · · · · · · · · · · · · ·	41
Percentage Share · · · · · · · · · · · · · · · · · · ·	42
Federal Government Domestic Debt Stock By Instrument As At December 31, 2020 (provisional)	43
Nigeria's Total Public Debt Portfolio As At December 31, 2020	44
Actual Domestic Debt Service For Q4 2020 · · · · · · · · · · · · · · · · ·	43
Domestic Debt Service For Q4 2020 · · · · · · · · · · · · · · · · ·	47
Actual External Debt Service Payments October - December, 2020 In Thousands Of USD	51
Actual External Debt Service Payments January - December, 2020 In Thousands Of USD	60
External Debt Stock By Type	72
Methodology ·····	74
Appendix ·····	75
Acknowledgements/Contacts ······	83
Acknowledgements/Contacts	os

## **EXECUTIVE SUMMARY**

Nigerian States and Federal Debt Stock data as of 31st December 2020 reflected that the country's total public debt portfolio stood at N32.92trn.

Nigeria's total public debt showed that N12.71trn or 38.60% of the debt was external while N20.21trn or 61.40% of the debt was domestic.

Further disaggregation of Nigeria's foreign debt showed that \$17.93bn of the debt was multilateral; \$4.06bm was bilateral from the AFD, Exim Bank of China, JICA, India, and KFW while \$11.17bn was commercial which are Eurobonds and Diaspora Bonds and \$186.70 as Promissory notes.

The total States and FCT domestic debt was put at N4.19trn with Lagos state accounting for 12.15% of the debt stock while Jigawa State has the least debt stock in this category with a contribution of 0.74%.

- 1. This Domestic Debt Data Report is generated from the signed-off submissions received from the States and the FCT.
- 2. Domestic Debt Stock for Thirty four (34) States: Abia, Adamawa, Akwa Ibom, Anambra, Bauchi, Bayelsa, Benue, Borno, Cross River, Delta, Ebonyi, Edo, Ekiti, Enugu, Gombe, Imo, Jigawa, Kaduna, Kano, Kebbi, Kogi, Kwara, Lagos, Nasarawa, Niger, Ogun, Ondo, Osun, Oyo, Plateau, Sokoto, Taraba, Yobe, Zamafara and the FCT as at December 31, 2020.
- 3. Domestic Debt Stock Figures for Katsina State were as at September 30, 2020.
- 4. Domestic Debt Stock Figures for Rivers State were as at December 30, 2018.

### **ABIA STATE**





Land Area: 2,440 sq mi

Population: 3,616,382

**Total FAAC Allocation 2020** 

Total IGR As At Half Year 2020

N48,369,064,079.91

N6,188,715,712.10

DOMESTIC DEBT DATA FOR THE 36 STATES OF THE FEDERATION AND THE FEDERAL CAPITAL TERRITORY AS AT DECEMBER 31, 2020



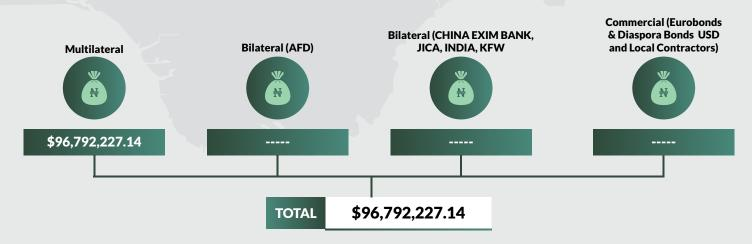
W MI

N89,139,250,722.85

% SHARE
OF EACH STATE
TO TOTAL DEBT
STOCK, Q4 2020



## STATES, FCT AND FEDERAL GOVERNMENTS' EXTERNAL DEBT STOCK AS AT DECEMBER 31, 2020



- 1. This Domestic Debt Data Report is generated from the signed-off submissions received from the States and the FCT.
- Domestic Debt Stock for Thirty four (34) States: Abia, Adamawa, Akwa Ibom, Anambra, Bauchi, Bayelsa, Benue, Borno, Cross River, Delta, Ebonyi, Edo, Ekiti, Enugu,
  Gombe, Imo, Jigawa, Kaduna, Kano, Kebbi, Kogi, Kwara, Lagos, Nasarawa, Niger, Ogun, Ondo, Osun, Oyo, Plateau, Sokoto, Taraba, Yobe, Zamafara and the FCT as at
  December 31, 2020.
- 3. Domestic Debt Stock Figures for Katsina State were as at September 30, 2020.
- Domestic Debt Stock Figures for Rivers State were as at December 30, 2018.

### **ADAMAWA STATE**





Land Area: 14, 254 sq mi

**Population: 4,111,706** 

**Total FAAC Allocation 2020** 

**Total IGR As At Half Year 2020** 

N47,943,888,872.22

N3,750,396,398.58

DOMESTIC DEBT DATA FOR THE 36 STATES OF THE FEDERATION AND THE FEDERAL CAPITAL TERRITORY AS AT DECEMBER 31, 2020

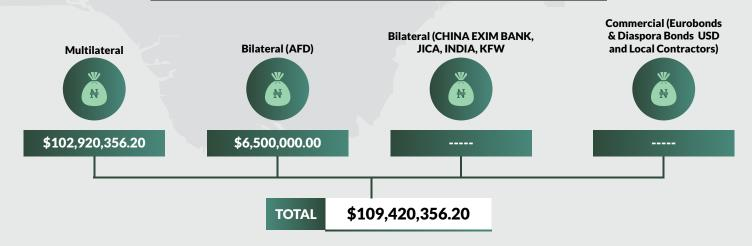


N98,900,403,446.84

% SHARE
OF EACH STATE
TO TOTAL DEBT
STOCK, Q4 2020



## STATES, FCT AND FEDERAL GOVERNMENTS' EXTERNAL DEBT STOCK AS AT DECEMBER 31, 2020



- 1. This Domestic Debt Data Report is generated from the signed-off submissions received from the States and the FCT.
- Domestic Debt Stock for Thirty four (34) States: Abia, Adamawa, Akwa Ibom, Anambra, Bauchi, Bayelsa, Benue, Borno, Cross River, Delta, Ebonyi, Edo, Ekiti, Enugu,
  Gombe, Imo, Jigawa, Kaduna, Kano, Kebbi, Kogi, Kwara, Lagos, Nasarawa, Niger, Ogun, Ondo, Osun, Oyo, Plateau, Sokoto, Taraba, Yobe, Zamafara and the FCT as at
  December 31, 2020.
- 3. Domestic Debt Stock Figures for Katsina State were as at September 30, 2020.
- 4. Domestic Debt Stock Figures for Rivers State were as at December 30, 2018.

### **AKWA IBOM STATE**





Land Area: 2,734 sq mi

**Population: 5,272,029** 

**Total FAAC Allocation 2020** 

Total IGR As At Half Year 2020

N146,265,871,270.09

N16,210,994,308.27

DOMESTIC DEBT DATA FOR THE 36 STATES OF THE FEDERATION AND THE FEDERAL CAPITAL TERRITORY AS AT DECEMBER 31, 2020

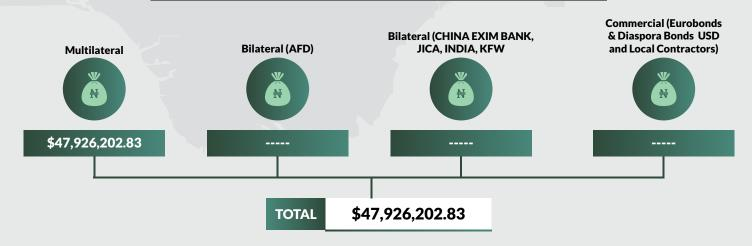


N230,807,337,366.86

% SHARE
OF EACH STATE
TO TOTAL DEBT
STOCK, Q4 2020



## STATES, FCT AND FEDERAL GOVERNMENTS' EXTERNAL DEBT STOCK AS AT DECEMBER 31, 2020



- 1. This Domestic Debt Data Report is generated from the signed-off submissions received from the States and the FCT.
- Domestic Debt Stock for Thirty four (34) States: Abia, Adamawa, Akwa Ibom, Anambra, Bauchi, Bayelsa, Benue, Borno, Cross River, Delta, Ebonyi, Edo, Ekiti, Enugu,
  Gombe, Imo, Jigawa, Kaduna, Kano, Kebbi, Kogi, Kwara, Lagos, Nasarawa, Niger, Ogun, Ondo, Osun, Oyo, Plateau, Sokoto, Taraba, Yobe, Zamafara and the FCT as at
  December 31, 2020.
- 3. Domestic Debt Stock Figures for Katsina State were as at September 30, 2020.
- 4. Domestic Debt Stock Figures for Rivers State were as at December 30, 2018.

### **ANAMBRA STATE**





Land Area: 1,870 sq mi

Population: 5,356,592

**Total FAAC Allocation 2020** 

Total IGR As At Half Year 2020

N50,916,565,330.78

N9,546,712,182.69

DOMESTIC DEBT DATA FOR THE 36 STATES OF THE FEDERATION AND THE FEDERAL CAPITAL TERRITORY AS AT DECEMBER 31, 2020

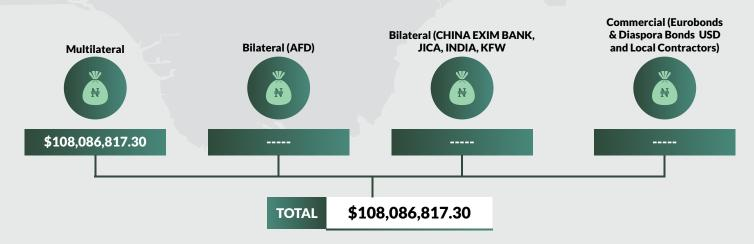


N59,976,318,422.97

% SHARE
OF EACH STATE
TO TOTAL DEBT
STOCK, Q4 2020



## STATES, FCT AND FEDERAL GOVERNMENTS' EXTERNAL DEBT STOCK AS AT DECEMBER 31, 2020



- 1. This Domestic Debt Data Report is generated from the signed-off submissions received from the States and the FCT.
- Domestic Debt Stock for Thirty four (34) States: Abia, Adamawa, Akwa Ibom, Anambra, Bauchi, Bayelsa, Benue, Borno, Cross River, Delta, Ebonyi, Edo, Ekiti, Enugu,
  Gombe, Imo, Jigawa, Kaduna, Kano, Kebbi, Kogi, Kwara, Lagos, Nasarawa, Niger, Ogun, Ondo, Osun, Oyo, Plateau, Sokoto, Taraba, Yobe, Zamafara and the FCT as at
  December 31, 2020.
- 3. Domestic Debt Stock Figures for Katsina State were as at September 30, 2020.
- 4. Domestic Debt Stock Figures for Rivers State were as at December 30, 2018.

### **BAUCHI STATE**





Land Area: 18, 965 sq mi

Population: 6,286,719

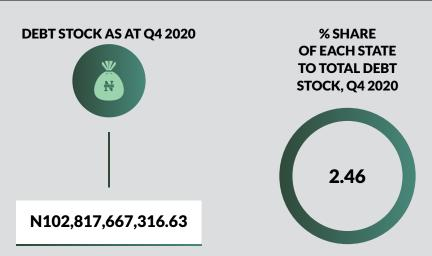
**Total FAAC Allocation 2020** 

**Total IGR As At Half Year 2020** 

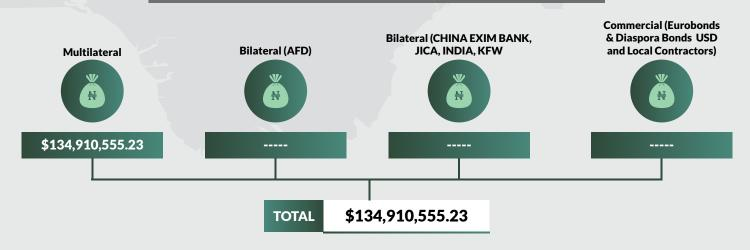
N49,144,349,945.81

N5,752,287,757.72

## DOMESTIC DEBT DATA FOR THE 36 STATES OF THE FEDERATION AND THE FEDERAL CAPITAL TERRITORY AS AT DECEMBER 31, 2020



## STATES, FCT AND FEDERAL GOVERNMENTS' EXTERNAL DEBT STOCK AS AT DECEMBER 31, 2020



- 1. This Domestic Debt Data Report is generated from the signed-off submissions received from the States and the FCT.
- Domestic Debt Stock for Thirty four (34) States: Abia, Adamawa, Akwa Ibom, Anambra, Bauchi, Bayelsa, Benue, Borno, Cross River, Delta, Ebonyi, Edo, Ekiti, Enugu,
  Gombe, Imo, Jigawa, Kaduna, Kano, Kebbi, Kogi, Kwara, Lagos, Nasarawa, Niger, Ogun, Ondo, Osun, Oyo, Plateau, Sokoto, Taraba, Yobe, Zamafara and the FCT as at
  December 31, 2020.
- 3. Domestic Debt Stock Figures for Katsina State were as at September 30, 2020.
- 4. Domestic Debt Stock Figures for Rivers State were as at December 30, 2018.

### **BAYELSA STATE**





Land Area: 8,150 sq mi

Population: 2,204,648

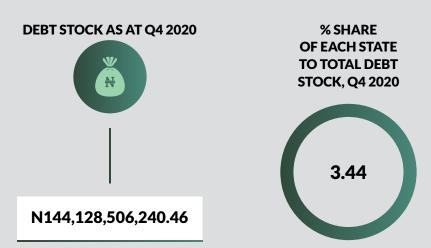
**Total FAAC Allocation 2020** 

**Total IGR As At Half Year 2020** 

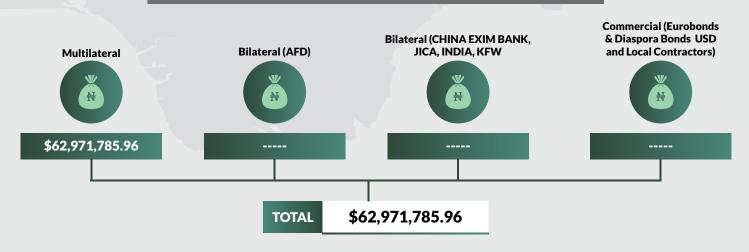
N116,401,465,403.37

N5,386,269,171.00

## DOMESTIC DEBT DATA FOR THE 36 STATES OF THE FEDERATION AND THE FEDERAL CAPITAL TERRITORY AS AT DECEMBER 31, 2020



## STATES, FCT AND FEDERAL GOVERNMENTS' EXTERNAL DEBT STOCK AS AT DECEMBER 31, 2020



- 1. This Domestic Debt Data Report is generated from the signed-off submissions received from the States and the FCT.
- Domestic Debt Stock for Thirty four (34) States: Abia, Adamawa, Akwa Ibom, Anambra, Bauchi, Bayelsa, Benue, Borno, Cross River, Delta, Ebonyi, Edo, Ekiti, Enugu,
  Gombe, Imo, Jigawa, Kaduna, Kano, Kebbi, Kogi, Kwara, Lagos, Nasarawa, Niger, Ogun, Ondo, Osun, Oyo, Plateau, Sokoto, Taraba, Yobe, Zamafara and the FCT as at
  December 31, 2020.
- 3. Domestic Debt Stock Figures for Katsina State were as at September 30, 2020.
- Domestic Debt Stock Figures for Rivers State were as at December 30, 2018.

### **BENUE STATE**





Land Area: 13,150 sq m

Population: 5,553,037

**Total FAAC Allocation 2020** 

**Total IGR As At Half Year 2020** 

N47,213,359,604.04

N5,345,644,932.51

DOMESTIC DEBT DATA FOR THE 36 STATES OF THE FEDERATION AND THE FEDERAL CAPITAL TERRITORY AS AT DECEMBER 31, 2020

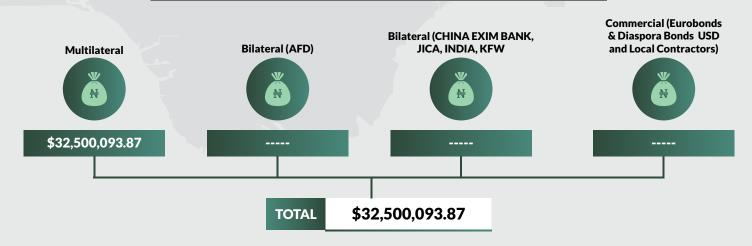


N126,125,643,793.76

% SHARE
OF EACH STATE
TO TOTAL DEBT
STOCK, Q4 2020



## STATES, FCT AND FEDERAL GOVERNMENTS' EXTERNAL DEBT STOCK AS AT DECEMBER 31, 2020



- 1. This Domestic Debt Data Report is generated from the signed-off submissions received from the States and the FCT.
- Domestic Debt Stock for Thirty four (34) States: Abia, Adamawa, Akwa Ibom, Anambra, Bauchi, Bayelsa, Benue, Borno, Cross River, Delta, Ebonyi, Edo, Ekiti, Enugu,
  Gombe, Imo, Jigawa, Kaduna, Kano, Kebbi, Kogi, Kwara, Lagos, Nasarawa, Niger, Ogun, Ondo, Osun, Oyo, Plateau, Sokoto, Taraba, Yobe, Zamafara and the FCT as at
  December 31, 2020.
- 3. Domestic Debt Stock Figures for Katsina State were as at September 30, 2020.
- 4. Domestic Debt Stock Figures for Rivers State were as at December 30, 2018.

### **BORNO STATE**





Land Area: 22, 316 sq mi

Population: 5,635,544

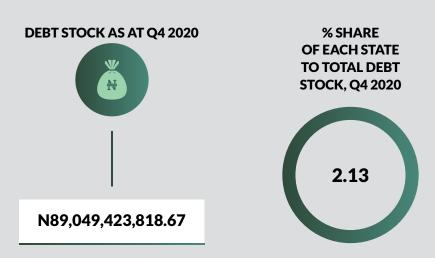
**Total FAAC Allocation 2020** 

**Total IGR As At Half Year 2020** 

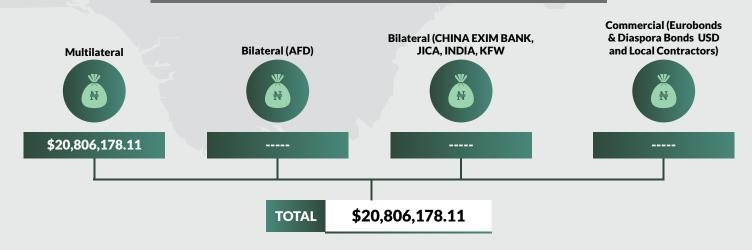
N60,083,280,097.80

N5,379,140,462.67

## DOMESTIC DEBT DATA FOR THE 36 STATES OF THE FEDERATION AND THE FEDERAL CAPITAL TERRITORY AS AT DECEMBER 31, 2020



## STATES, FCT AND FEDERAL GOVERNMENTS' EXTERNAL DEBT STOCK AS AT DECEMBER 31, 2020



- 1. This Domestic Debt Data Report is generated from the signed-off submissions received from the States and the FCT.
- Domestic Debt Stock for Thirty four (34) States: Abia, Adamawa, Akwa Ibom, Anambra, Bauchi, Bayelsa, Benue, Borno, Cross River, Delta, Ebonyi, Edo, Ekiti, Enugu,
  Gombe, Imo, Jigawa, Kaduna, Kano, Kebbi, Kogi, Kwara, Lagos, Nasarawa, Niger, Ogun, Ondo, Osun, Oyo, Plateau, Sokoto, Taraba, Yobe, Zamafara and the FCT as at
  December 31, 2020.
- 3. Domestic Debt Stock Figures for Katsina State were as at September 30, 2020.
- 4. Domestic Debt Stock Figures for Rivers State were as at December 30, 2018.

### **CROSS RIVER STATE**





Land Area: 7,782 sq mi

**Population: 3,741,838** 

**Total FAAC Allocation 2020** 

**Total IGR As At Half Year 2020** 

N32,892,824,373.96

N8,050,686,577.58

DOMESTIC DEBT DATA FOR THE 36 STATES OF THE FEDERATION AND THE FEDERAL CAPITAL TERRITORY AS AT DECEMBER 31, 2020




N163,162,001,533.98

% SHARE
OF EACH STATE
TO TOTAL DEBT
STOCK, Q4 2020



## STATES, FCT AND FEDERAL GOVERNMENTS' EXTERNAL DEBT STOCK AS AT DECEMBER 31, 2020



- 1. This Domestic Debt Data Report is generated from the signed-off submissions received from the States and the FCT.
- Domestic Debt Stock for Thirty four (34) States: Abia, Adamawa, Akwa Ibom, Anambra, Bauchi, Bayelsa, Benue, Borno, Cross River, Delta, Ebonyi, Edo, Ekiti, Enugu,
  Gombe, Imo, Jigawa, Kaduna, Kano, Kebbi, Kogi, Kwara, Lagos, Nasarawa, Niger, Ogun, Ondo, Osun, Oyo, Plateau, Sokoto, Taraba, Yobe, Zamafara and the FCT as at
  December 31, 2020.
- 3. Domestic Debt Stock Figures for Katsina State were as at September 30, 2020.
- 4. Domestic Debt Stock Figures for Rivers State were as at December 30, 2018.

### **DELTA STATE**





Land Area: 6,833 sq mi

**Population: 5,460,311** 

**Total FAAC Allocation 2020** 

Total IGR As At Half Year 2020

N186,828,313,891.51

N30,842,285,439.67

DOMESTIC DEBT DATA FOR THE 36 STATES OF THE FEDERATION AND THE FEDERAL CAPITAL TERRITORY AS AT DECEMBER 31, 2020



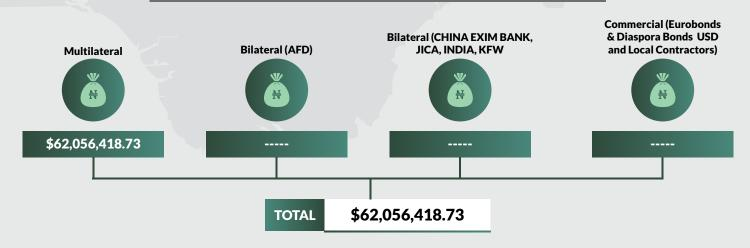
1

N248,450,746,202.26

% SHARE
OF EACH STATE
TO TOTAL DEBT
STOCK, Q4 2020



## STATES, FCT AND FEDERAL GOVERNMENTS' EXTERNAL DEBT STOCK AS AT DECEMBER 31, 2020



- ${\bf 1.} \qquad {\bf This\ Domestic\ Debt\ Data\ Report\ is\ generated\ from\ the\ signed-off\ submissions\ received\ from\ the\ States\ and\ the\ FCT.}$
- 2. Domestic Debt Stock for Thirty four (34) States: Abia, Adamawa, Akwa Ibom, Anambra, Bauchi, Bayelsa, Benue, Borno, Cross River, Delta, Ebonyi, Edo, Ekiti, Enugu, Gombe, Imo, Jigawa, Kaduna, Kano, Kebbi, Kogi, Kwara, Lagos, Nasarawa, Niger, Ogun, Ondo, Osun, Oyo, Plateau, Sokoto, Taraba, Yobe, Zamafara and the FCT as at December 31, 2020.
- 3. Domestic Debt Stock Figures for Katsina State were as at September 30, 2020.
- 4. Domestic Debt Stock Figures for Rivers State were as at December 30, 2018.

### **EBONYI STATE**





Land Area: 2,136 sq mi

Population: 2,791,167

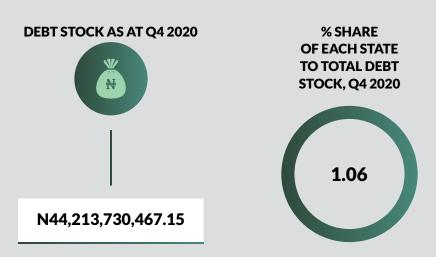
**Total FAAC Allocation 2020** 

Total IGR As At Half Year 2020


N43,963,560,710.14

N6,331,208,837.88

## DOMESTIC DEBT DATA FOR THE 36 STATES OF THE FEDERATION AND THE FEDERAL CAPITAL TERRITORY AS AT DECEMBER 31, 2020



## STATES, FCT AND FEDERAL GOVERNMENTS' EXTERNAL DEBT STOCK AS AT DECEMBER 31, 2020



- 1. This Domestic Debt Data Report is generated from the signed-off submissions received from the States and the FCT.
- Domestic Debt Stock for Thirty four (34) States: Abia, Adamawa, Akwa Ibom, Anambra, Bauchi, Bayelsa, Benue, Borno, Cross River, Delta, Ebonyi, Edo, Ekiti, Enugu,
  Gombe, Imo, Jigawa, Kaduna, Kano, Kebbi, Kogi, Kwara, Lagos, Nasarawa, Niger, Ogun, Ondo, Osun, Oyo, Plateau, Sokoto, Taraba, Yobe, Zamafara and the FCT as at
  December 31, 2020.
- 3. Domestic Debt Stock Figures for Katsina State were as at September 30, 2020.
- Domestic Debt Stock Figures for Rivers State were as at December 30, 2018.

### **EDO STATE**





Land Area: 6,873 sq mi

Population: 4,109,499

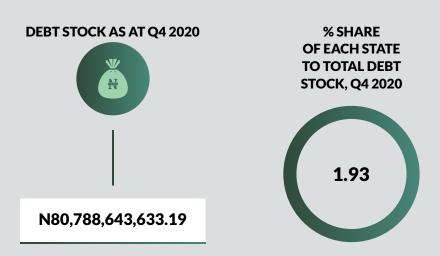
**Total FAAC Allocation 2020** 

**Total IGR As At Half Year 2020** 

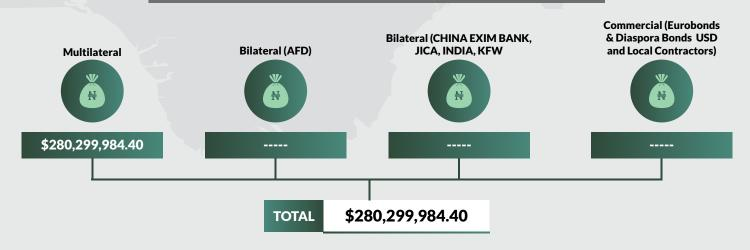
N58,405,582,559.72

N14,013,977,147.06

## DOMESTIC DEBT DATA FOR THE 36 STATES OF THE FEDERATION AND THE FEDERAL CAPITAL TERRITORY AS AT DECEMBER 31, 2020



## STATES, FCT AND FEDERAL GOVERNMENTS' EXTERNAL DEBT STOCK AS AT DECEMBER 31, 2020



- 1. This Domestic Debt Data Report is generated from the signed-off submissions received from the States and the FCT.
- Domestic Debt Stock for Thirty four (34) States: Abia, Adamawa, Akwa Ibom, Anambra, Bauchi, Bayelsa, Benue, Borno, Cross River, Delta, Ebonyi, Edo, Ekiti, Enugu,
  Gombe, Imo, Jigawa, Kaduna, Kano, Kebbi, Kogi, Kwara, Lagos, Nasarawa, Niger, Ogun, Ondo, Osun, Oyo, Plateau, Sokoto, Taraba, Yobe, Zamafara and the FCT as at
  December 31, 2020.
- 3. Domestic Debt Stock Figures for Katsina State were as at September 30, 2020.
- Domestic Debt Stock Figures for Rivers State were as at December 30, 2018.

### **EKITI STATE**





Land Area: 2,453 sq mi

Population: 3,157,552

**Total FAAC Allocation 2020** 

**Total IGR As At Half Year 2020** 

N39,522,983,724.48

N3,205,252,801.26

DOMESTIC DEBT DATA FOR THE 36 STATES OF THE FEDERATION AND THE FEDERAL CAPITAL TERRITORY AS AT DECEMBER 31, 2020




% SHARE
OF EACH STATE
TO TOTAL DEBT
STOCK, Q4 2020



N84,723,128,108.48

## STATES, FCT AND FEDERAL GOVERNMENTS' EXTERNAL DEBT STOCK AS AT DECEMBER 31, 2020



- 1. This Domestic Debt Data Report is generated from the signed-off submissions received from the States and the FCT.
- Domestic Debt Stock for Thirty four (34) States: Abia, Adamawa, Akwa Ibom, Anambra, Bauchi, Bayelsa, Benue, Borno, Cross River, Delta, Ebonyi, Edo, Ekiti, Enugu,
  Gombe, Imo, Jigawa, Kaduna, Kano, Kebbi, Kogi, Kwara, Lagos, Nasarawa, Niger, Ogun, Ondo, Osun, Oyo, Plateau, Sokoto, Taraba, Yobe, Zamafara and the FCT as at
  December 31, 2020.
- 3. Domestic Debt Stock Figures for Katsina State were as at September 30, 2020.
- Domestic Debt Stock Figures for Rivers State were as at December 30, 2018.

### **ENUGU STATE**





Land Area: 2,765 sq mi

**Population: 4,263,786** 

**Total FAAC Allocation 2020** 

Total IGR As At Half Year 2020

N49,887,509,995.29

N12,262,405,134.00

DOMESTIC DEBT DATA FOR THE 36 STATES OF THE FEDERATION AND THE FEDERAL CAPITAL TERRITORY AS AT DECEMBER 31, 2020



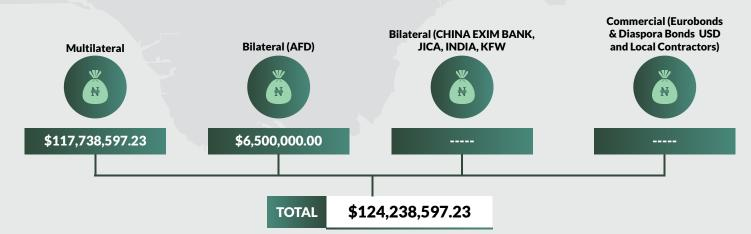
W AN

N68,088,637,239.01

% SHARE
OF EACH STATE
TO TOTAL DEBT
STOCK, Q4 2020



## STATES, FCT AND FEDERAL GOVERNMENTS' EXTERNAL DEBT STOCK AS AT DECEMBER 31, 2020



- 1. This Domestic Debt Data Report is generated from the signed-off submissions received from the States and the FCT.
- Domestic Debt Stock for Thirty four (34) States: Abia, Adamawa, Akwa Ibom, Anambra, Bauchi, Bayelsa, Benue, Borno, Cross River, Delta, Ebonyi, Edo, Ekiti, Enugu,
  Gombe, Imo, Jigawa, Kaduna, Kano, Kebbi, Kogi, Kwara, Lagos, Nasarawa, Niger, Ogun, Ondo, Osun, Oyo, Plateau, Sokoto, Taraba, Yobe, Zamafara and the FCT as at
  December 31, 2020.
- 3. Domestic Debt Stock Figures for Katsina State were as at September 30, 2020.
- Domestic Debt Stock Figures for Rivers State were as at December 30, 2018.

### **GOMBE STATE**





Land Area: 7, 246 sq mi

Population: 3,140,189

**Total IGR As At Half Year 2020** 

N3,787,950,431.82

N39,923,718,418.03

**Total FAAC Allocation 2020** 

DOMESTIC DEBT DATA FOR THE 36 STATES OF THE FEDERATION AND THE FEDERAL CAPITAL TERRITORY AS AT DECEMBER 31, 2020

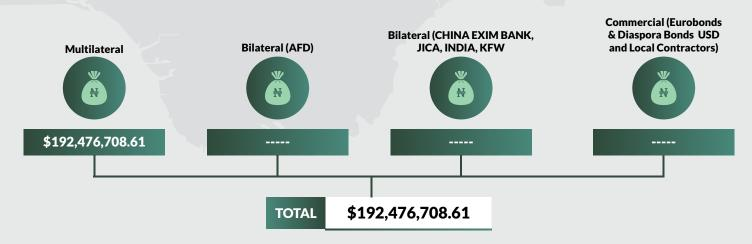


N84,968,849,358.76

% SHARE
OF EACH STATE
TO TOTAL DEBT
STOCK, Q4 2020



## STATES, FCT AND FEDERAL GOVERNMENTS' EXTERNAL DEBT STOCK AS AT DECEMBER 31, 2020



- 1. This Domestic Debt Data Report is generated from the signed-off submissions received from the States and the FCT.
- Domestic Debt Stock for Thirty four (34) States: Abia, Adamawa, Akwa Ibom, Anambra, Bauchi, Bayelsa, Benue, Borno, Cross River, Delta, Ebonyi, Edo, Ekiti, Enugu,
  Gombe, Imo, Jigawa, Kaduna, Kano, Kebbi, Kogi, Kwara, Lagos, Nasarawa, Niger, Ogun, Ondo, Osun, Oyo, Plateau, Sokoto, Taraba, Yobe, Zamafara and the FCT as at
  December 31, 2020.
- 3. Domestic Debt Stock Figures for Katsina State were as at September 30, 2020.
- Domestic Debt Stock Figures for Rivers State were as at December 30, 2018.

### **IMO STATE**





Land Area: 2,140 sq mi

Population: 5,214,833

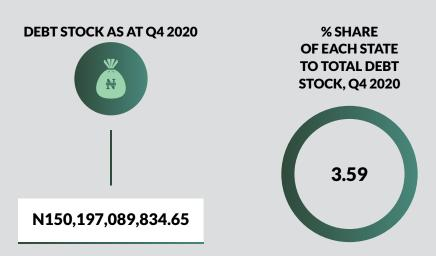
**Total FAAC Allocation 2020** 

Total IGR As At Half Year 2020


N55,724,444,607.35

N7,732,188,730.45

## DOMESTIC DEBT DATA FOR THE 36 STATES OF THE FEDERATION AND THE FEDERAL CAPITAL TERRITORY AS AT DECEMBER 31, 2020



## STATES, FCT AND FEDERAL GOVERNMENTS' EXTERNAL DEBT STOCK AS AT DECEMBER 31, 2020



- 1. This Domestic Debt Data Report is generated from the signed-off submissions received from the States and the FCT.
- Domestic Debt Stock for Thirty four (34) States: Abia, Adamawa, Akwa Ibom, Anambra, Bauchi, Bayelsa, Benue, Borno, Cross River, Delta, Ebonyi, Edo, Ekiti, Enugu,
  Gombe, Imo, Jigawa, Kaduna, Kano, Kebbi, Kogi, Kwara, Lagos, Nasarawa, Niger, Ogun, Ondo, Osun, Oyo, Plateau, Sokoto, Taraba, Yobe, Zamafara and the FCT as at
  December 31, 2020.
- 3. Domestic Debt Stock Figures for Katsina State were as at September 30, 2020.
- Domestic Debt Stock Figures for Rivers State were as at December 30, 2018.

### **JIGAWA STATE**





Land Area: 8,940 sq mi

Population: 5,640,592

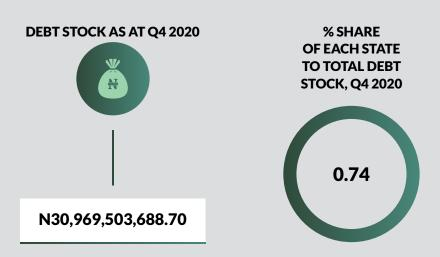
**Total FAAC Allocation 2020** 

Total IGR As At Half Year 2020

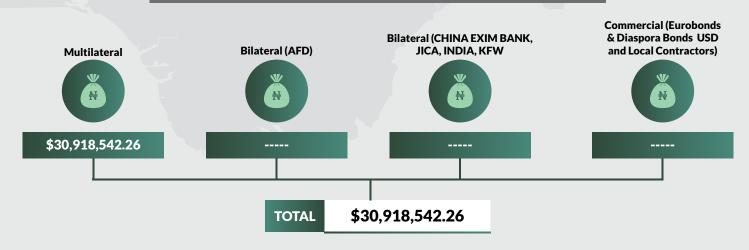
N56,365,310,756.22

N3,005,628,426.75

## DOMESTIC DEBT DATA FOR THE 36 STATES OF THE FEDERATION AND THE FEDERAL CAPITAL TERRITORY AS AT DECEMBER 31, 2020



## STATES, FCT AND FEDERAL GOVERNMENTS' EXTERNAL DEBT STOCK AS AT DECEMBER 31, 2020



- 1. This Domestic Debt Data Report is generated from the signed-off submissions received from the States and the FCT.
- Domestic Debt Stock for Thirty four (34) States: Abia, Adamawa, Akwa Ibom, Anambra, Bauchi, Bayelsa, Benue, Borno, Cross River, Delta, Ebonyi, Edo, Ekiti, Enugu,
  Gombe, Imo, Jigawa, Kaduna, Kano, Kebbi, Kogi, Kwara, Lagos, Nasarawa, Niger, Ogun, Ondo, Osun, Oyo, Plateau, Sokoto, Taraba, Yobe, Zamafara and the FCT as at
  December 31, 2020.
- 3. Domestic Debt Stock Figures for Katsina State were as at September 30, 2020.
- 4. Domestic Debt Stock Figures for Rivers State were as at December 30, 2018.

### **KADUNA STATE**





Land Area: 17,781 sq mi

Population: 7,976,735

**Total FAAC Allocation 2020** 

**Total IGR As At Half Year 2020** 

N63,126,507,768.38

N14,549,787,643.01

DOMESTIC DEBT DATA FOR THE 36 STATES OF THE FEDERATION AND THE FEDERAL CAPITAL TERRITORY AS AT DECEMBER 31, 2020






N68,754,361,083.75

% SHARE
OF EACH STATE
TO TOTAL DEBT
STOCK, Q4 2020



## STATES, FCT AND FEDERAL GOVERNMENTS' EXTERNAL DEBT STOCK AS AT DECEMBER 31, 2020



- 1. This Domestic Debt Data Report is generated from the signed-off submissions received from the States and the FCT.
- Domestic Debt Stock for Thirty four (34) States: Abia, Adamawa, Akwa Ibom, Anambra, Bauchi, Bayelsa, Benue, Borno, Cross River, Delta, Ebonyi, Edo, Ekiti, Enugu,
  Gombe, Imo, Jigawa, Kaduna, Kano, Kebbi, Kogi, Kwara, Lagos, Nasarawa, Niger, Ogun, Ondo, Osun, Oyo, Plateau, Sokoto, Taraba, Yobe, Zamafara and the FCT as at
  December 31, 2020.
- 3. Domestic Debt Stock Figures for Katsina State were as at September 30, 2020.
- 4. Domestic Debt Stock Figures for Rivers State were as at December 30, 2018.

### **KANO STATE**





Land Area: 7,773 sq mi

Population: 12,591,871

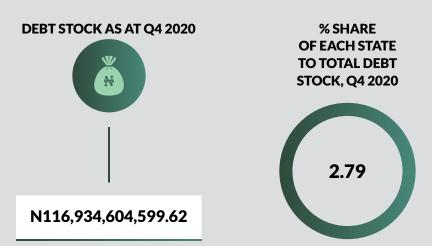
**Total FAAC Allocation 2020** 

Total IGR As At Half Year 2020

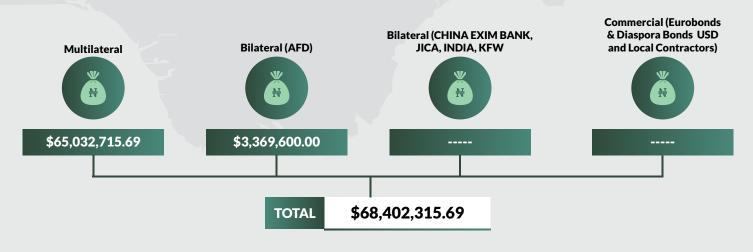
N81,265,346,346.94

N17,509,430,204.93

## DOMESTIC DEBT DATA FOR THE 36 STATES OF THE FEDERATION AND THE FEDERAL CAPITAL TERRITORY AS AT DECEMBER 31, 2020



## STATES, FCT AND FEDERAL GOVERNMENTS' EXTERNAL DEBT STOCK AS AT DECEMBER 31, 2020



- This Domestic Debt Data Report is generated from the signed-off submissions received from the States and the FCT.
- Domestic Debt Stock for Thirty four (34) States: Abia, Adamawa, Akwa Ibom, Anambra, Bauchi, Bayelsa, Benue, Borno, Cross River, Delta, Ebonyi, Edo, Ekiti, Enugu,
  Gombe, Imo, Jigawa, Kaduna, Kano, Kebbi, Kogi, Kwara, Lagos, Nasarawa, Niger, Ogun, Ondo, Osun, Oyo, Plateau, Sokoto, Taraba, Yobe, Zamafara and the FCT as at
  December 31, 2020.
- 3. Domestic Debt Stock Figures for Katsina State were as at September 30, 2020.
- 4. Domestic Debt Stock Figures for Rivers State were as at December 30, 2018.

### **KATSINA STATE**





Land Area: 9,341 sq mi

**Population: 7,569,751** 

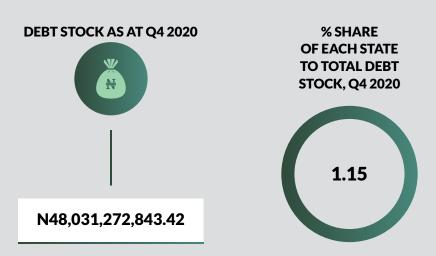
**Total FAAC Allocation 2020** 

Total IGR As At Half Year 2020


N61,394,120,973.64

N5,536,823,328.00

## DOMESTIC DEBT DATA FOR THE 36 STATES OF THE FEDERATION AND THE FEDERAL CAPITAL TERRITORY AS AT DECEMBER 31, 2020



## STATES, FCT AND FEDERAL GOVERNMENTS' EXTERNAL DEBT STOCK AS AT DECEMBER 31, 2020



- 1. This Domestic Debt Data Report is generated from the signed-off submissions received from the States and the FCT.
- Domestic Debt Stock for Thirty four (34) States: Abia, Adamawa, Akwa Ibom, Anambra, Bauchi, Bayelsa, Benue, Borno, Cross River, Delta, Ebonyi, Edo, Ekiti, Enugu,
  Gombe, Imo, Jigawa, Kaduna, Kano, Kebbi, Kogi, Kwara, Lagos, Nasarawa, Niger, Ogun, Ondo, Osun, Oyo, Plateau, Sokoto, Taraba, Yobe, Zamafara and the FCT as at
  December 31, 2020.
- 3. Domestic Debt Stock Figures for Katsina State were as at September 30, 2020.
- Domestic Debt Stock Figures for Rivers State were as at December 30, 2018.

### **KEBBI STATE**





Land Area: 14,200 sq mi

**Population: 4,286,319** 

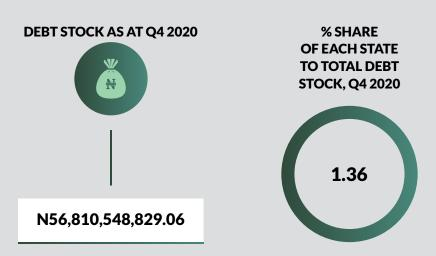
**Total FAAC Allocation 2020** 

**Total IGR As At Half Year 2020** 

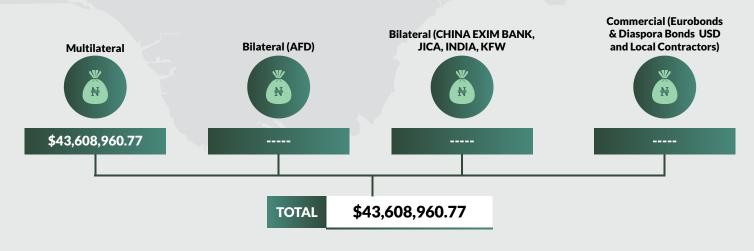
N51,180,577,366.74

N4,387,335,251.69

## DOMESTIC DEBT DATA FOR THE 36 STATES OF THE FEDERATION AND THE FEDERAL CAPITAL TERRITORY AS AT DECEMBER 31, 2020



## STATES, FCT AND FEDERAL GOVERNMENTS' EXTERNAL DEBT STOCK AS AT DECEMBER 31, 2020



- 1. This Domestic Debt Data Report is generated from the signed-off submissions received from the States and the FCT.
- Domestic Debt Stock for Thirty four (34) States: Abia, Adamawa, Akwa Ibom, Anambra, Bauchi, Bayelsa, Benue, Borno, Cross River, Delta, Ebonyi, Edo, Ekiti, Enugu,
  Gombe, Imo, Jigawa, Kaduna, Kano, Kebbi, Kogi, Kwara, Lagos, Nasarawa, Niger, Ogun, Ondo, Osun, Oyo, Plateau, Sokoto, Taraba, Yobe, Zamafara and the FCT as at
  December 31. 2020.
- 3. Domestic Debt Stock Figures for Katsina State were as at September 30, 2020.
- Domestic Debt Stock Figures for Rivers State were as at December 30, 2018.

### **KOGI STATE**





Land Area: 11,519 sq mi

**Population: 4,324,074** 

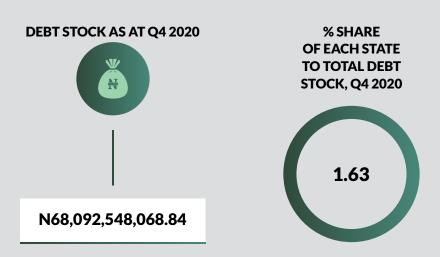
**Total FAAC Allocation 2020** 

Total IGR As At Half Year 2020

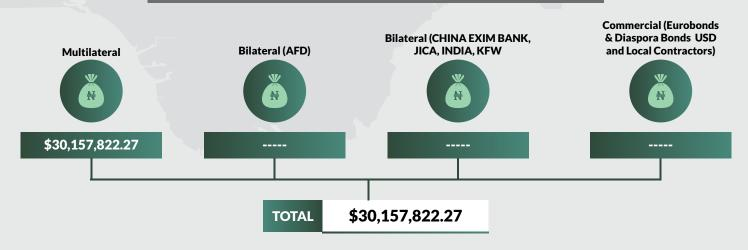
N49,981,491,072.92

N7,434,961,659.22

## DOMESTIC DEBT DATA FOR THE 36 STATES OF THE FEDERATION AND THE FEDERAL CAPITAL TERRITORY AS AT DECEMBER 31, 2020



## STATES, FCT AND FEDERAL GOVERNMENTS' EXTERNAL DEBT STOCK AS AT DECEMBER 31, 2020



- 1. This Domestic Debt Data Report is generated from the signed-off submissions received from the States and the FCT.
- Domestic Debt Stock for Thirty four (34) States: Abia, Adamawa, Akwa Ibom, Anambra, Bauchi, Bayelsa, Benue, Borno, Cross River, Delta, Ebonyi, Edo, Ekiti, Enugu,
  Gombe, Imo, Jigawa, Kaduna, Kano, Kebbi, Kogi, Kwara, Lagos, Nasarawa, Niger, Ogun, Ondo, Osun, Oyo, Plateau, Sokoto, Taraba, Yobe, Zamafara and the FCT as at
  December 31, 2020.
- 3. Domestic Debt Stock Figures for Katsina State were as at September 30, 2020.
- 4. Domestic Debt Stock Figures for Rivers State were as at December 30, 2018.

### **KWARA STATE**





Land Area: 14, 218 sq mi

Population: 3,086,249

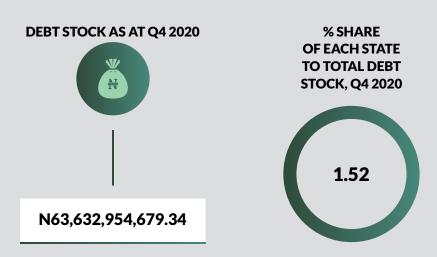
**Total FAAC Allocation 2020** 

**Total IGR As At Half Year 2020** 

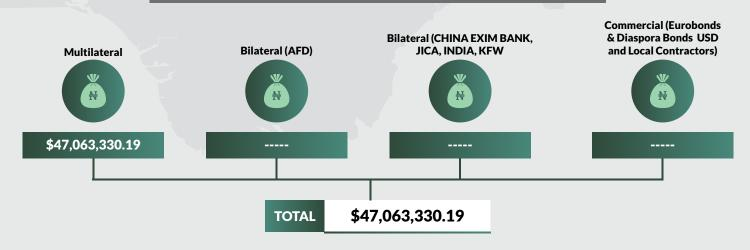
N42,095,648,742.86

N9,360,753,525.60

## DOMESTIC DEBT DATA FOR THE 36 STATES OF THE FEDERATION AND THE FEDERAL CAPITAL TERRITORY AS AT DECEMBER 31, 2020



## STATES, FCT AND FEDERAL GOVERNMENTS' EXTERNAL DEBT STOCK AS AT DECEMBER 31, 2020



- ${\bf 1.} \qquad {\bf This\ Domestic\ Debt\ Data\ Report\ is\ generated\ from\ the\ signed-off\ submissions\ received\ from\ the\ States\ and\ the\ FCT.}$
- Domestic Debt Stock for Thirty four (34) States: Abia, Adamawa, Akwa Ibom, Anambra, Bauchi, Bayelsa, Benue, Borno, Cross River, Delta, Ebonyi, Edo, Ekiti, Enugu,
  Gombe, Imo, Jigawa, Kaduna, Kano, Kebbi, Kogi, Kwara, Lagos, Nasarawa, Niger, Ogun, Ondo, Osun, Oyo, Plateau, Sokoto, Taraba, Yobe, Zamafara and the FCT as at
  December 31, 2020.
- 3. Domestic Debt Stock Figures for Katsina State were as at September 30, 2020.
- bomestic Debt Stock Figures for Rivers State were as at December 30, 2018.

### **LAGOS STATE**





Land Area: 1,381 sq mi

Population: 12,100,616

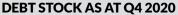
**Total FAAC Allocation 2020** 

Total IGR As At Half Year 2020

N115,932,620,456.70

N204,514,128,940.78

DOMESTIC DEBT DATA FOR THE 36 STATES OF THE FEDERATION AND THE FEDERAL CAPITAL TERRITORY AS AT DECEMBER 31, 2020





N508,778,694,537.59

% SHARE
OF EACH STATE
TO TOTAL DEBT
STOCK, Q4 2020



## STATES, FCT AND FEDERAL GOVERNMENTS' EXTERNAL DEBT STOCK AS AT DECEMBER 31, 2020



Commercial (Eurobonds & Diaspora Bonds USD and Local Contractors)



-----

TOTAL

\$1,406,484,824.30

- 1. This Domestic Debt Data Report is generated from the signed-off submissions received from the States and the FCT.
- Domestic Debt Stock for Thirty four (34) States: Abia, Adamawa, Akwa Ibom, Anambra, Bauchi, Bayelsa, Benue, Borno, Cross River, Delta, Ebonyi, Edo, Ekiti, Enugu,
  Gombe, Imo, Jigawa, Kaduna, Kano, Kebbi, Kogi, Kwara, Lagos, Nasarawa, Niger, Ogun, Ondo, Osun, Oyo, Plateau, Sokoto, Taraba, Yobe, Zamafara and the FCT as at
  December 31, 2020.
- 3. Domestic Debt Stock Figures for Katsina State were as at September 30, 2020.
- 4. Domestic Debt Stock Figures for Rivers State were as at December 30, 2018.

### **NASARAWA STATE**





Land Area: 10, 470 sq mi

**Population: 2,439,113** 


**Total FAAC Allocation 2020** 

**Total IGR As At Half Year 2020** 

N43,104,566,838.28

N5,900,479,381.64

DOMESTIC DEBT DATA FOR THE 36 STATES OF THE FEDERATION AND THE FEDERAL CAPITAL TERRITORY AS AT DECEMBER 31, 2020



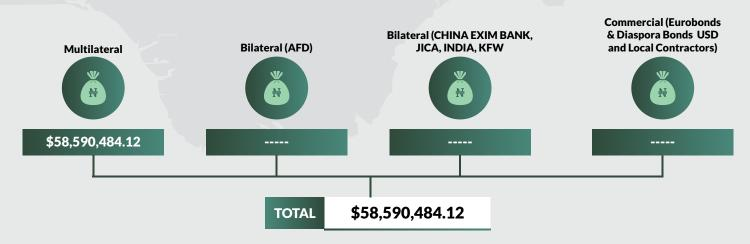


N59,390,353,151.52

% SHARE
OF EACH STATE
TO TOTAL DEBT
STOCK, Q4 2020



## STATES, FCT AND FEDERAL GOVERNMENTS' EXTERNAL DEBT STOCK AS AT DECEMBER 31, 2020



- 1. This Domestic Debt Data Report is generated from the signed-off submissions received from the States and the FCT.
- Domestic Debt Stock for Thirty four (34) States: Abia, Adamawa, Akwa Ibom, Anambra, Bauchi, Bayelsa, Benue, Borno, Cross River, Delta, Ebonyi, Edo, Ekiti, Enugu,
  Gombe, Imo, Jigawa, Kaduna, Kano, Kebbi, Kogi, Kwara, Lagos, Nasarawa, Niger, Ogun, Ondo, Osun, Oyo, Plateau, Sokoto, Taraba, Yobe, Zamafara and the FCT as at
  December 31, 2020.
- 3. Domestic Debt Stock Figures for Katsina State were as at September 30, 2020.
- Domestic Debt Stock Figures for Rivers State were as at December 30, 2018.

### **NIGER STATE**





Land Area: 10, 470 sq mi

Population: 5,343,260

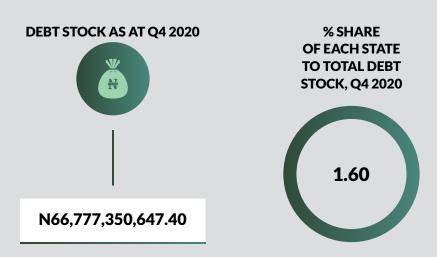
**Total FAAC Allocation 2020** 

**Total IGR As At Half Year 2020** 

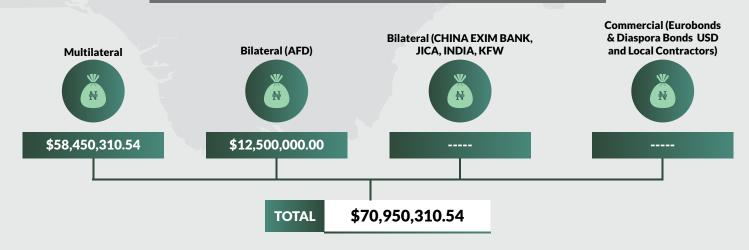
N54,567,994,993.75

N4,017,890,665.85

## DOMESTIC DEBT DATA FOR THE 36 STATES OF THE FEDERATION AND THE FEDERAL CAPITAL TERRITORY AS AT DECEMBER 31, 2020



## STATES, FCT AND FEDERAL GOVERNMENTS' EXTERNAL DEBT STOCK AS AT DECEMBER 31, 2020



- 1. This Domestic Debt Data Report is generated from the signed-off submissions received from the States and the FCT.
- Domestic Debt Stock for Thirty four (34) States: Abia, Adamawa, Akwa Ibom, Anambra, Bauchi, Bayelsa, Benue, Borno, Cross River, Delta, Ebonyi, Edo, Ekiti, Enugu,
  Gombe, Imo, Jigawa, Kaduna, Kano, Kebbi, Kogi, Kwara, Lagos, Nasarawa, Niger, Ogun, Ondo, Osun, Oyo, Plateau, Sokoto, Taraba, Yobe, Zamafara and the FCT as at
  December 31. 2020.
- 3. Domestic Debt Stock Figures for Katsina State were as at September 30, 2020.
- Domestic Debt Stock Figures for Rivers State were as at December 30, 2018.

### **OGUN STATE**





Land Area: 6,556.23 sq mi

Population: 5,024,191

**Total FAAC Allocation 2020** 

Total IGR As At Half Year 2020

N37,679,432,983.66

N23,684,447,524.74

DOMESTIC DEBT DATA FOR THE 36 STATES OF THE FEDERATION AND THE FEDERAL CAPITAL TERRITORY AS AT DECEMBER 31, 2020





N153,490,666,025.15

% SHARE
OF EACH STATE
TO TOTAL DEBT
STOCK, Q4 2020



## STATES, FCT AND FEDERAL GOVERNMENTS' EXTERNAL DEBT STOCK AS AT DECEMBER 31, 2020

# Multilateral

\$95,195,922.67

Bilateral (AFD)

\$8,294,600.00

Bilateral (CHINA EXIM BANK, JICA, INDIA, KFW



-----

Commercial (Eurobonds & Diaspora Bonds USD and Local Contractors)



-----

TOTAL

\$103,490,522.67

- 1. This Domestic Debt Data Report is generated from the signed-off submissions received from the States and the FCT.
- Domestic Debt Stock for Thirty four (34) States: Abia, Adamawa, Akwa Ibom, Anambra, Bauchi, Bayelsa, Benue, Borno, Cross River, Delta, Ebonyi, Edo, Ekiti, Enugu,
  Gombe, Imo, Jigawa, Kaduna, Kano, Kebbi, Kogi, Kwara, Lagos, Nasarawa, Niger, Ogun, Ondo, Osun, Oyo, Plateau, Sokoto, Taraba, Yobe, Zamafara and the FCT as at
  December 31, 2020.
- 3. Domestic Debt Stock Figures for Katsina State were as at September 30, 2020.
- 4. Domestic Debt Stock Figures for Rivers State were as at December 30, 2018.

### **ONDO STATE**





Land Area: 6,000 sq mi

Population: 4,515,660

**Total FAAC Allocation 2020** 

Total IGR As At Half Year 2020

N46,651,761,688.76

N13,582,846,715.83

DOMESTIC DEBT DATA FOR THE 36 STATES OF THE FEDERATION AND THE FEDERAL CAPITAL TERRITORY AS AT DECEMBER 31, 2020

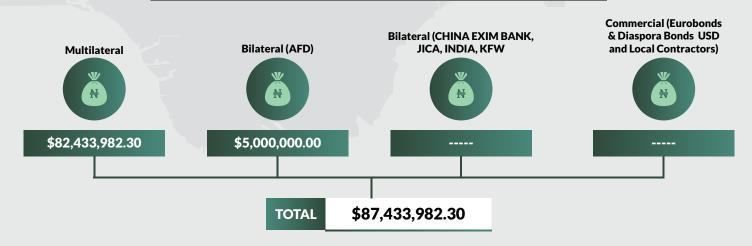


N74,663,201,245.73

1.78

% SHARE
OF EACH STATE
TO TOTAL DEBT

## STATES, FCT AND FEDERAL GOVERNMENTS' EXTERNAL DEBT STOCK AS AT DECEMBER 31, 2020



- 1. This Domestic Debt Data Report is generated from the signed-off submissions received from the States and the FCT.
- Domestic Debt Stock for Thirty four (34) States: Abia, Adamawa, Akwa Ibom, Anambra, Bauchi, Bayelsa, Benue, Borno, Cross River, Delta, Ebonyi, Edo, Ekiti, Enugu,
  Gombe, Imo, Jigawa, Kaduna, Kano, Kebbi, Kogi, Kwara, Lagos, Nasarawa, Niger, Ogun, Ondo, Osun, Oyo, Plateau, Sokoto, Taraba, Yobe, Zamafara and the FCT as at
  December 31, 2020.
- 3. Domestic Debt Stock Figures for Katsina State were as at September 30, 2020.
- Domestic Debt Stock Figures for Rivers State were as at December 30, 2018.

### **OSUN STATE**





Land Area: 3,572 sq mi

Population: 4,536,877

**Total FAAC Allocation 2020** 

Total IGR As At Half Year 2020

N30,627,107,890.14

N8,959,887,133.23

DOMESTIC DEBT DATA FOR THE 36 STATES OF THE FEDERATION AND THE FEDERAL CAPITAL TERRITORY AS AT DECEMBER 31, 2020






N134,110,843,534.87

% SHARE
OF EACH STATE
TO TOTAL DEBT
STOCK, Q4 2020



## STATES, FCT AND FEDERAL GOVERNMENTS' EXTERNAL DEBT STOCK AS AT DECEMBER 31, 2020



- 1. This Domestic Debt Data Report is generated from the signed-off submissions received from the States and the FCT.
- Domestic Debt Stock for Thirty four (34) States: Abia, Adamawa, Akwa Ibom, Anambra, Bauchi, Bayelsa, Benue, Borno, Cross River, Delta, Ebonyi, Edo, Ekiti, Enugu,
  Gombe, Imo, Jigawa, Kaduna, Kano, Kebbi, Kogi, Kwara, Lagos, Nasarawa, Niger, Ogun, Ondo, Osun, Oyo, Plateau, Sokoto, Taraba, Yobe, Zamafara and the FCT as at
  December 31, 2020.
- 3. Domestic Debt Stock Figures for Katsina State were as at September 30, 2020.
- 4. Domestic Debt Stock Figures for Rivers State were as at December 30, 2018.

### **OYO STATE**





Land Area: 10,986 sq mi

Population: 7,540,300

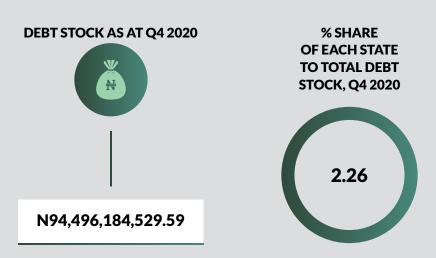
**Total FAAC Allocation 2020** 

Total IGR As At Half Year 2020

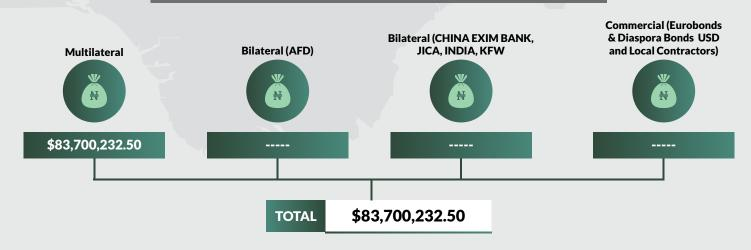
N53,664,588,449.85

N17,773,591,538.99

## DOMESTIC DEBT DATA FOR THE 36 STATES OF THE FEDERATION AND THE FEDERAL CAPITAL TERRITORY AS AT DECEMBER 31, 2020



## STATES, FCT AND FEDERAL GOVERNMENTS' EXTERNAL DEBT STOCK AS AT DECEMBER 31, 2020



- 1. This Domestic Debt Data Report is generated from the signed-off submissions received from the States and the FCT.
- Domestic Debt Stock for Thirty four (34) States: Abia, Adamawa, Akwa Ibom, Anambra, Bauchi, Bayelsa, Benue, Borno, Cross River, Delta, Ebonyi, Edo, Ekiti, Enugu,
  Gombe, Imo, Jigawa, Kaduna, Kano, Kebbi, Kogi, Kwara, Lagos, Nasarawa, Niger, Ogun, Ondo, Osun, Oyo, Plateau, Sokoto, Taraba, Yobe, Zamafara and the FCT as at
  December 31, 2020.
- 3. Domestic Debt Stock Figures for Katsina State were as at September 30, 2020.
- 4. Domestic Debt Stock Figures for Rivers State were as at December 30, 2018.

### **PLATEAU STATE**





Land Area: 11, 936 sq mi

Population: 4,075,392

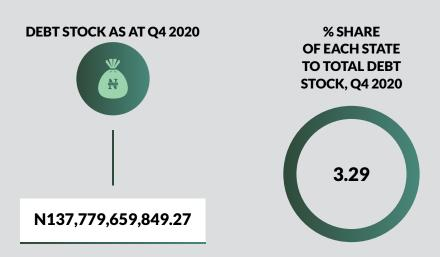
**Total FAAC Allocation 2020** 

**Total IGR As At Half Year 2020** 

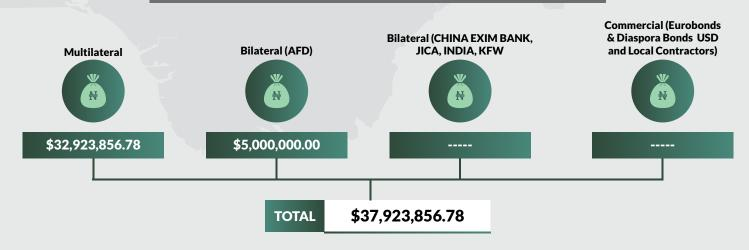
N35,644,412,130.66

N9,400,065,247.72

## DOMESTIC DEBT DATA FOR THE 36 STATES OF THE FEDERATION AND THE FEDERAL CAPITAL TERRITORY AS AT DECEMBER 31, 2020



## STATES, FCT AND FEDERAL GOVERNMENTS' EXTERNAL DEBT STOCK AS AT DECEMBER 31, 2020



- 1. This Domestic Debt Data Report is generated from the signed-off submissions received from the States and the FCT.
- Domestic Debt Stock for Thirty four (34) States: Abia, Adamawa, Akwa Ibom, Anambra, Bauchi, Bayelsa, Benue, Borno, Cross River, Delta, Ebonyi, Edo, Ekiti, Enugu,
  Gombe, Imo, Jigawa, Kaduna, Kano, Kebbi, Kogi, Kwara, Lagos, Nasarawa, Niger, Ogun, Ondo, Osun, Oyo, Plateau, Sokoto, Taraba, Yobe, Zamafara and the FCT as at
  December 31, 2020.
- 3. Domestic Debt Stock Figures for Katsina State were as at September 30, 2020.
- Domestic Debt Stock Figures for Rivers State were as at December 30, 2018.

### **RIVERS STATE**





Land Area: 4,277 sq mi

**Population: 7,023,942** 

**Total FAAC Allocation 2020** 

Total IGR As At Half Year 2020

N141,187,041,344.69

N64,586,983,092.11

DOMESTIC DEBT DATA FOR THE 36 STATES OF THE FEDERATION AND THE FEDERAL CAPITAL TERRITORY AS AT DECEMBER 31, 2020




W N

N266,936,225,793.65

% SHARE
OF EACH STATE
TO TOTAL DEBT
STOCK, Q4 2020



## STATES, FCT AND FEDERAL GOVERNMENTS' EXTERNAL DEBT STOCK AS AT DECEMBER 31, 2020



- 1. This Domestic Debt Data Report is generated from the signed-off submissions received from the States and the FCT.
- 2. Domestic Debt Stock for Thirty four (34) States: Abia, Adamawa, Akwa Ibom, Anambra, Bauchi, Bayelsa, Benue, Borno, Cross River, Delta, Ebonyi, Edo, Ekiti, Enugu, Gombe, Imo, Jigawa, Kaduna, Kano, Kebbi, Kogi, Kwara, Lagos, Nasarawa, Niger, Ogun, Ondo, Osun, Oyo, Plateau, Sokoto, Taraba, Yobe, Zamafara and the FCT as at December 31, 2020.
- 3. Domestic Debt Stock Figures for Katsina State were as at September 30, 2020.
- Domestic Debt Stock Figures for Rivers State were as at December 30, 2018.





**SOKOTO STATE** 

Land Area: 10,028 sq mi

Population: 4,831,152

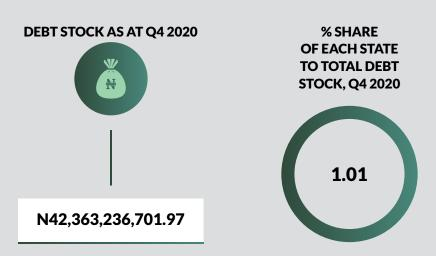
**Total FAAC Allocation 2020** 

Total IGR As At Half Year 2020

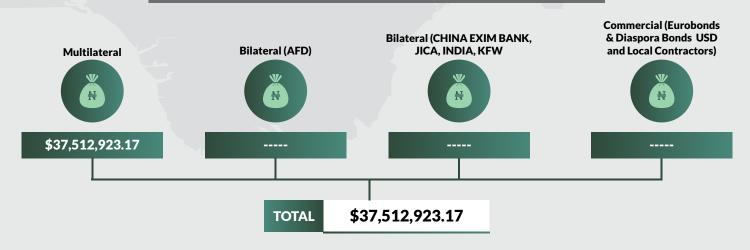
N54,118,448,840.43

N4,597,736,763.84

DOMESTIC DEBT DATA FOR THE 36 STATES OF THE FEDERATION AND THE FEDERAL CAPITAL TERRITORY AS AT DECEMBER 31, 2020



## STATES, FCT AND FEDERAL GOVERNMENTS' EXTERNAL DEBT STOCK AS AT DECEMBER 31, 2020



- 1. This Domestic Debt Data Report is generated from the signed-off submissions received from the States and the FCT.
- Domestic Debt Stock for Thirty four (34) States: Abia, Adamawa, Akwa Ibom, Anambra, Bauchi, Bayelsa, Benue, Borno, Cross River, Delta, Ebonyi, Edo, Ekiti, Enugu,
  Gombe, Imo, Jigawa, Kaduna, Kano, Kebbi, Kogi, Kwara, Lagos, Nasarawa, Niger, Ogun, Ondo, Osun, Oyo, Plateau, Sokoto, Taraba, Yobe, Zamafara and the FCT as at
  December 31, 2020.
- 3. Domestic Debt Stock Figures for Katsina State were as at September 30, 2020.
- Domestic Debt Stock Figures for Rivers State were as at December 30, 2018.

### **TARABA STATE**





Land Area: 21, 032 sq mi

Population: 2,968,132

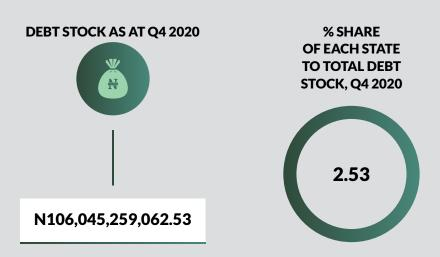
**Total FAAC Allocation 2020** 

Total IGR As At Half Year 2020

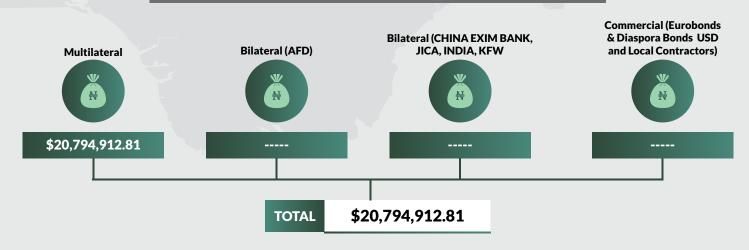
N43,826,280,935.45

N4,060,980,279.97

## DOMESTIC DEBT DATA FOR THE 36 STATES OF THE FEDERATION AND THE FEDERAL CAPITAL TERRITORY AS AT DECEMBER 31, 2020



## STATES, FCT AND FEDERAL GOVERNMENTS' EXTERNAL DEBT STOCK AS AT DECEMBER 31, 2020



- 1. This Domestic Debt Data Report is generated from the signed-off submissions received from the States and the FCT.
- Domestic Debt Stock for Thirty four (34) States: Abia, Adamawa, Akwa Ibom, Anambra, Bauchi, Bayelsa, Benue, Borno, Cross River, Delta, Ebonyi, Edo, Ekiti, Enugu,
  Gombe, Imo, Jigawa, Kaduna, Kano, Kebbi, Kogi, Kwara, Lagos, Nasarawa, Niger, Ogun, Ondo, Osun, Oyo, Plateau, Sokoto, Taraba, Yobe, Zamafara and the FCT as at
  December 31, 2020.
- 3. Domestic Debt Stock Figures for Katsina State were as at September 30, 2020.
- Domestic Debt Stock Figures for Rivers State were as at December 30, 2018.

### **YOBE STATE**





Land Area: 17, 568 sq mi

**Population: 3,163,747** 

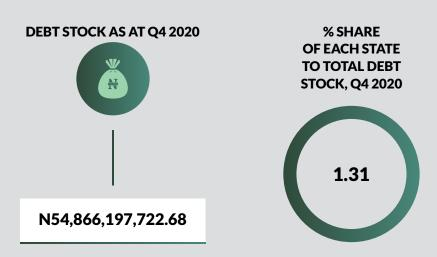
**Total FAAC Allocation 2020** 

Total IGR As At Half Year 2020

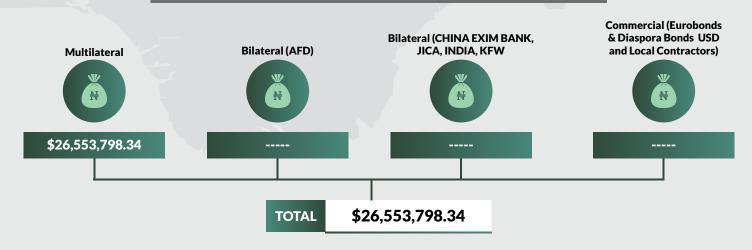
N49,439,411,823.37

N3,923,500,731.84

## DOMESTIC DEBT DATA FOR THE 36 STATES OF THE FEDERATION AND THE FEDERAL CAPITAL TERRITORY AS AT DECEMBER 31, 2020



## STATES, FCT AND FEDERAL GOVERNMENTS' EXTERNAL DEBT STOCK AS AT DECEMBER 31, 2020



- 1. This Domestic Debt Data Report is generated from the signed-off submissions received from the States and the FCT.
- Domestic Debt Stock for Thirty four (34) States: Abia, Adamawa, Akwa Ibom, Anambra, Bauchi, Bayelsa, Benue, Borno, Cross River, Delta, Ebonyi, Edo, Ekiti, Enugu,
  Gombe, Imo, Jigawa, Kaduna, Kano, Kebbi, Kogi, Kwara, Lagos, Nasarawa, Niger, Ogun, Ondo, Osun, Oyo, Plateau, Sokoto, Taraba, Yobe, Zamafara and the FCT as at
  December 31, 2020.
- 3. Domestic Debt Stock Figures for Katsina State were as at September 30, 2020.
- 4. Domestic Debt Stock Figures for Rivers State were as at December 30, 2018.

### **ZAMFARA STATE**





Land Area: 15,352 sq mi

Population: 4,353,533

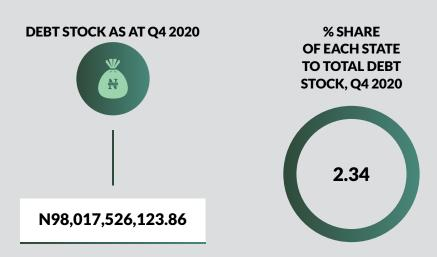
**Total FAAC Allocation 2020** 

**Total IGR As At Half Year 2020** 

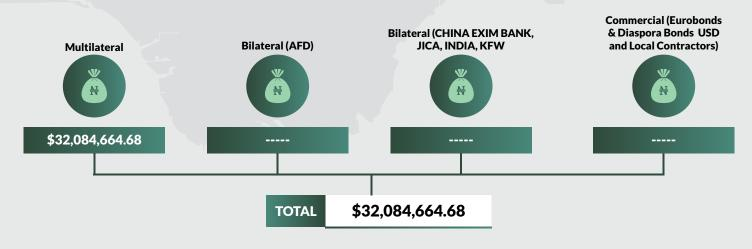
N41,446,503,230.12

N7,088,990,526.80

## DOMESTIC DEBT DATA FOR THE 36 STATES OF THE FEDERATION AND THE FEDERAL CAPITAL TERRITORY AS AT DECEMBER 31, 2020



## STATES, FCT AND FEDERAL GOVERNMENTS' EXTERNAL DEBT STOCK AS AT DECEMBER 31, 2020



- 1. This Domestic Debt Data Report is generated from the signed-off submissions received from the States and the FCT.
- Domestic Debt Stock for Thirty four (34) States: Abia, Adamawa, Akwa Ibom, Anambra, Bauchi, Bayelsa, Benue, Borno, Cross River, Delta, Ebonyi, Edo, Ekiti, Enugu,
  Gombe, Imo, Jigawa, Kaduna, Kano, Kebbi, Kogi, Kwara, Lagos, Nasarawa, Niger, Ogun, Ondo, Osun, Oyo, Plateau, Sokoto, Taraba, Yobe, Zamafara and the FCT as at
  December 31, 2020.
- 3. Domestic Debt Stock Figures for Katsina State were as at September 30, 2020.
- Domestic Debt Stock Figures for Rivers State were as at December 30, 2018.

### **FCT- ABUJA**





Land Area: 15,352 sq mi

**Population: 4,353,533** 

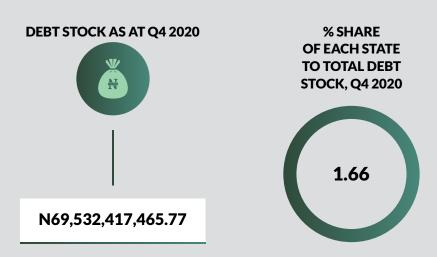
**Total FAAC Allocation 2020** 

Total IGR As At Half Year 2020

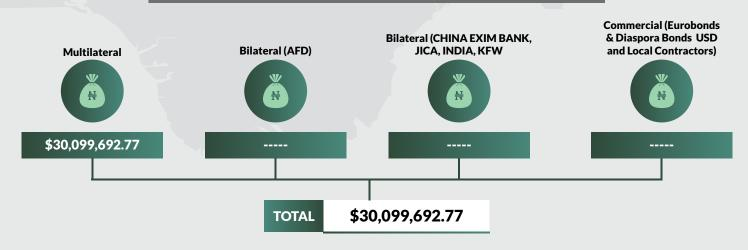
N67,064,632,994.32

N35,206,070,219.24

## DOMESTIC DEBT DATA FOR THE 36 STATES OF THE FEDERATION AND THE FEDERAL CAPITAL TERRITORY AS AT DECEMBER 31, 2020



## STATES, FCT AND FEDERAL GOVERNMENTS' EXTERNAL DEBT STOCK AS AT DECEMBER 31, 2020

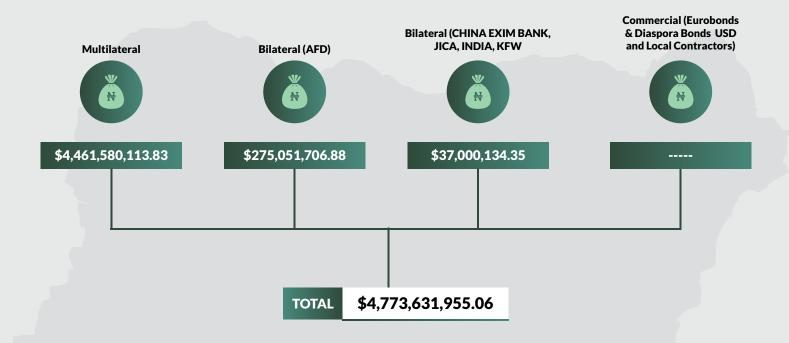


- 1. This Domestic Debt Data Report is generated from the signed-off submissions received from the States and the FCT.
- Domestic Debt Stock for Thirty four (34) States: Abia, Adamawa, Akwa Ibom, Anambra, Bauchi, Bayelsa, Benue, Borno, Cross River, Delta, Ebonyi, Edo, Ekiti, Enugu,
  Gombe, Imo, Jigawa, Kaduna, Kano, Kebbi, Kogi, Kwara, Lagos, Nasarawa, Niger, Ogun, Ondo, Osun, Oyo, Plateau, Sokoto, Taraba, Yobe, Zamafara and the FCT as at
  December 31, 2020.
- 3. Domestic Debt Stock Figures for Katsina State were as at September 30, 2020.
- Domestic Debt Stock Figures for Rivers State were as at December 30, 2018.

# NIGERIAN DOMESTIC AND FOREIGN DEBT - Q4 2020 SUB-TOTAL STATE & FCT



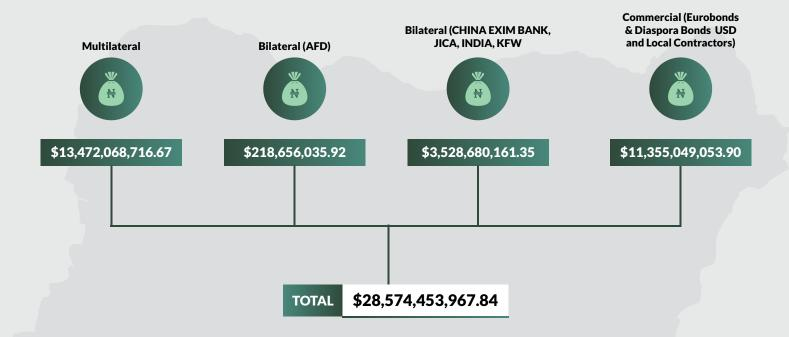
# STATES, FCT AND FEDERAL GOVERNMENTS' EXTERNAL DEBT STOCK AS AT DECEMBER 31, 2020



- This Domestic Debt Data Report is generated from the signed-off submissions received from the States and the FCT.
- Domestic Debt Stock for Thirty four (34) States: Abia, Adamawa, Akwa Ibom, Anambra, Bauchi, Bayelsa, Benue, Borno, Cross River, Delta, Ebonyi, Edo, Ekiti, Enugu,
  Gombe, Imo, Jigawa, Kaduna, Kano, Kebbi, Kogi, Kwara, Lagos, Nasarawa, Niger, Ogun, Ondo, Osun, Oyo, Plateau, Sokoto, Taraba, Yobe, Zamafara and the FCT as at
  December 31, 2020.
- 3. Domestic Debt Stock Figures for Katsina State were as at September 30, 2020.
- 4. Domestic Debt Stock Figures for Rivers State were as at December 30, 2018.



# STATES, FCT AND FEDERAL GOVERNMENTS' EXTERNAL DEBT STOCK AS AT DECEMBER 31, 2020



- This Domestic Debt Data Report is generated from the signed-off submissions received from the States and the FCT.
- 2. Domestic Debt Stock for Thirty four (34) States: Abia, Adamawa, Akwa Ibom, Anambra, Bauchi, Bayelsa, Benue, Borno, Cross River, Delta, Ebonyi, Edo, Ekiti, Enugu, Gombe, Imo, Jigawa, Kaduna, Kano, Kebbi, Kogi, Kwara, Lagos, Nasarawa, Niger, Ogun, Ondo, Osun, Oyo, Plateau, Sokoto, Taraba, Yobe, Zamafara and the FCT as at December 31, 2020.
- Domestic Debt Stock Figures for Katsina State were as at September 30, 2020.
- 4. Domestic Debt Stock Figures for Rivers State were as at December 30, 2018.

## **NIGERIAN DOMESTIC AND FOREIGN DEBT - Q4 2020 GRAND TOTAL**



**Total FAAC Allocation 2020** 

N2,295,879,535,222.53


**Total IGR As At Half Year 2020** 

N612,868,434,827.04


% SHARE **OF EACH STATE** TO TOTAL DEBT

100.00

### DOMESTIC DEBT DATA FOR THE 36 STATES OF THE FEDERATION AND THE FEDERAL CAPITAL TERRITORY AS AT DECEMBER 31, 2020



### STATES, FCT AND FEDERAL GOVERNMENTS' **EXTERNAL DEBT STOCK AS AT DECEMBER 31, 2020**

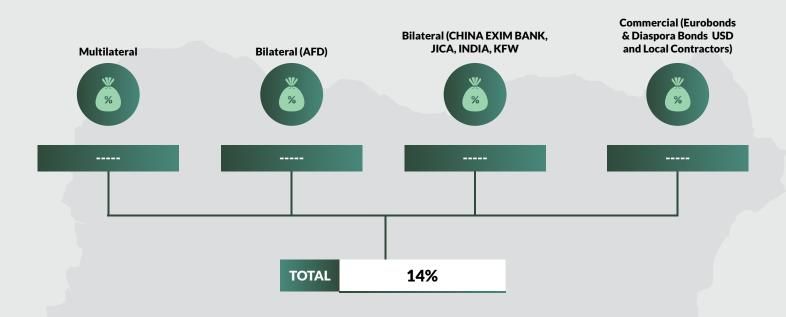


- This Domestic Debt Data Report is generated from the signed-off submissions received from the States and the FCT.
- Domestic Debt Stock for Thirty four (34) States: Abia, Adamawa, Akwa Ibom, Anambra, Bauchi, Bayelsa, Benue, Borno, Cross River, Delta, Ebonyi, Edo, Ekiti, Enugu, Gombe, Imo, Jigawa, Kaduna, Kano, Kebbi, Kogi, Kwara, Lagos, Nasarawa, Niger, Ogun, Ondo, Osun, Oyo, Plateau, Sokoto, Taraba, Yobe, Zamafara and the FCT as at December 31, 2020.
- Domestic Debt Stock Figures for Katsina State were as at September 30, 2020.
- Domestic Debt Stock Figures for Rivers State were as at December 30, 2018.

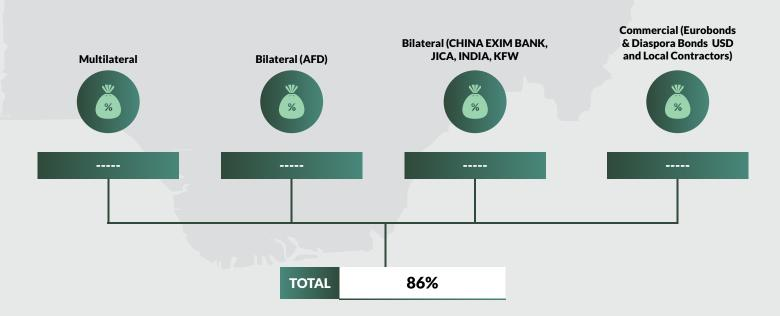
### **PERCENTAGE SHARE**



### PERCENTAGE OF STATES & FCT STOCK TO THE GRAND TOTAL



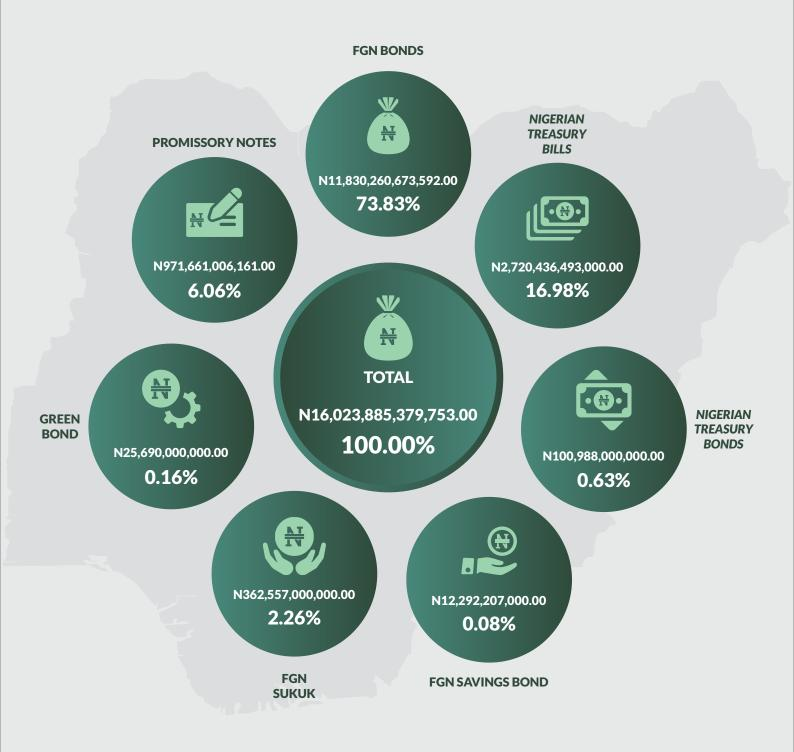
### PERCENTAGE OF FGN STOCK TO THE GRAND TOTAL



- This Domestic Debt Data Report is generated from the signed-off submissions received from the States and the FCT.
- Domestic Debt Stock for Thirty four (34) States: Abia, Adamawa, Akwa Ibom, Anambra, Bauchi, Bayelsa, Benue, Borno, Cross River, Delta, Ebonyi, Edo, Ekiti, Enugu,
  Gombe, Imo, Jigawa, Kaduna, Kano, Kebbi, Kogi, Kwara, Lagos, Nasarawa, Niger, Ogun, Ondo, Osun, Oyo, Plateau, Sokoto, Taraba, Yobe, Zamafara and the FCT as at
  December 31, 2020.
- Domestic Debt Stock Figures for Katsina State were as at September 30, 2020.
- 4. Domestic Debt Stock Figures for Rivers State were as at December 30, 2018.

# FEDERAL GOVERNMENT DOMESTIC DEBT STOCK BY INSTRUMENT AS AT DECEMBER 31, 2020 (PROVISIONAL)





### NIGERIA'S TOTAL PUBLIC DEBT PORTFOLIO AS AT DECEMBER 31, 2020



## PUBLIC DEBT STOCK - EXTERNAL AND DOMESTIC DEBT OF THE FGN, STATES AND FCT AS AT DECEMBER 31, 2020

Α	FGN ONLY		STATES & FCT		TOTAL EXTERNAL DEBT
	AMOUNT OUTSTANDING (US\$'M)		AMOUNT OUTSTANDING (US\$'M)		AMOUNT OUTSTANDING (US\$'M)
	\$28,574.45		\$4,773.63		\$33,348.08
	AMOUNT OUTSTANDING (N'M)	•	AMOUNT OUTSTANDING (N'M)		AMOUNT OUTSTANDING (N'M)
	N10,886,865.45	·	N1,818,753.03	·	N12,705,618.48
	% OF TOTAL 85.69		% OF TOTAL 14.31		% OF TOTAL 38.60
В	FGN ONLY		STATES & FCT		TOTAL DOMESTIC DEBT
	AMOUNT OUTSTANDING (US\$'M)		AMOUNT OUTSTANDING (US\$'M)		AMOUNT OUTSTANDING (US\$'M)
	\$42,057.55		\$10,986.91		\$53,044.46
	AMOUNT OUTSTANDING (N'M)		AMOUNT OUTSTANDING (N'M)		AMOUNT OUTSTANDING (N'M)
	N16,023,885.38	·	N4,186,010.99		N20,209,896.37
	% OF TOTAL 79.29		% OF TOTAL <b>20.71</b>		% OF TOTAL 61.40
С					Percentage of Total
	TOTAL PUBLIC DEBT(A+B)		TOTAL PUBLIC DEBT(A+B)		
	AMOUNT OUTSTANDING (US\$'M)		AMOUNT OUTSTANDING (N'M)		100%
	\$86,392.54		N32,915,514.85		

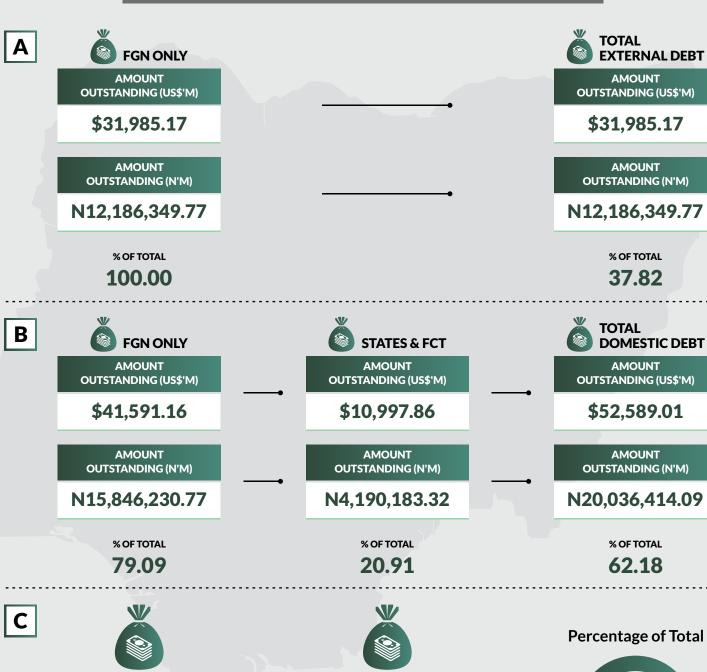
- 1. Domestic Debt Stock for Thirty-four (34) States, (Abia, Adamawa, Akwa-Ibom, Anambra, Bauchi, Bayelsa, Benue, Borno, Cross-River, Delta, Ebonyi, Edo, Ekiti, Enugu, Gombe, Imo, Jigawa, Kaduna, Kebbi, Kogi, Kwara, Lagos, Nasarawa, Niger, Ogun, Ondo, Osun Plateau, Sokoto, Taraba, Yobe, Zamfara and the FCT) were as at December 31, 2020.
- Domestic Debt Stock figures for Katsina State was as at September 30, 2020, while Domestic Debt Stock for Rivers State was as at December 31, 2018.

  CBN Official Exchange Rate of US\$1 to NGN381 as at December 31, 2020 was used for conversion.

### **NIGERIA'S TOTAL PUBLIC DEBT PORTFOLIO AS AT DECEMBER 31, 2020**



### PUBLIC DEBT STOCK - EXTERNAL AND DOMESTIC DEBT OF THE FGN, STATES AND FCT AS AT SEPTEMBER 30, 2020





**TOTAL PUBLIC DEBT(A+B)** 

**AMOUNT OUTSTANDING (US\$'M)** 

\$84,574.18

**TOTAL PUBLIC DEBT(A+B)** 

**AMOUNT OUTSTANDING (N'M)** 

N32,222,763.86



- Domestic Debt Stock for Thirty-four (34) States, (Abia, Adamawa, Akwa-Ibom, Anambra, Bauchi, Bayelsa, Benue, Borno, Cross-River, Delta, Ebonyi, Edo, Ekiti, Enugu, Gombe, Imo, Jigawa, Kaduna, Kebbi, Kogi, Kwara, Lagos, Nasarawa, Niger, Ogun, Ondo, Osun Plateau, Sokoto, Taraba, Yobe, Zamfara and the FCT) were as at December
- Domestic Debt Stock figures for Katsina State was as at September 30, 2020, while Domestic Debt Stock for Rivers State was as at December 31, 2018. CBN Official Exchange Rate of US\$1 to NGN381 as at December 31, 2020 was used for conversion.

## **ACTUAL DOMESTIC DEBT SERVICE FOR Q4 2020**



## FEDERAL GOVERNMENT ACTUAL DOMESTIC DEBT SERVICE FOR OCTOBER - DECEMBER, 2020 (PROVISIONAL)

NTBs	ОСТ	NOV	DEC	TOTAL
	N39,614,663,056.68	N20,302,026,693.05	N5,254,733,994.73	N65,171,423,744.46
FGN BONDS	ОСТ	NOV	DEC	TOTAL
N N	N206,634,793,298.38	N32,820,874,392.35		N239,455,667,690.73
FGN SAVINGS				
BOND	ОСТ	NOV	DEC	TOTAL
	N121,176,286.71	N101,756,491.36	N108,496,088.43	N331,428,866.50
FGN SUKUK				
RENTALS	ОСТ	NOV	DEC	TOTAL
			N16,974,692,000.00	N16,974,692,000.00
GREEN BONDS	ОСТ	NOV	DEC	TOTAL
			N1,808,006,000.00	N1,808,006,000.00
TREASURY BONDS	ОСТ	NOV	DEC	TOTAL
	N3,248,500,000.00			N3,248,500,000.00
	110,2 10,500,000.00			
TOTAL INTEREST	ОСТ	NOV	DEC	TOTAL
H	N249,619,132,641.77	N53,224,657,576.76	N24,145,928,083.16	N326,989,718,301.69
TOTAL PRIN.				
(TREAS. BONDS)	ост	NOV	DEC	TOTAL
			N25,000,000,000.00	N25,000,000,000.00

NOV

N53,224,657,576.76

DEC

N49,145,928,083.16

TOTAL N351,989,718,301.69

ОСТ

N249,619,132,641.77

TOTAL DOM. DEBT SERVICE

### **DOMESTIC DEBT SERVICE FOR Q4 2020**



### FEDERAL GOVERNMENT OF NIGERIA DOMESTIC DEBT SERVICE FROM JANUARY - DECEMBER, 2020





Jan

**Total Charges** N65,766,681,347.53



**Total Charges** N31,027,886,690.24 mi) March

**Total Charges** N14,810,464,448.69 曲) April

**Total Charges** N25,970,431,060.35

#### **FGN Bonds**



Jan

**Total Interest** N185,445,736,195.36



**Total Interest** N126,970,834,067.52



**Total Interest** N176.518.570.365.64



**Total Interest** N202,191,929,521.11

### **FGN Savings**



Jan

**Total Interest** N140,256,361.85



**Total Interest** N124,617,072.62



**Total Interest** N127,920,585.84



**Total Interest** N162,049,612.61

#### **FGN SUKUK**



Jan

**Total Rentals** 



Feb

**Total Rentals** 



**Total Rentals** N8,201,958,904.11



**Total Rentals** 

#### **FGN Green Bond**



Jan **Total Interest** 





**Total Interest** 



**Total Interest** 





Jan

Interest

Principal



Interest

Principal



Interest

**Principal** 



Interest

Principal

**TOTAL CHARGES** W

拼

Jan

N251,352,673,904.74

Feb

Interest N158,123,337,830.38 m) March

Interest

N199,658,914,304.28



N228,324,410,194.07

### **DOMESTIC DEBT SERVICE FOR Q4 2020**



## FEDERAL GOVERNMENT OF NIGERIA DOMESTIC DEBT SERVICE FROM JANUARY - DECEMBER, 2020





May

Total Charges N5,856,405,366.18



Total Charges N11,799,416,906.39 July

Total Charges N35,048,965,373.54 Augt

Total Charges N22,818,747,868.08

#### **FGN Bonds**



May

Total Interest N31.886.342.240.96



Total Interest

-----



Total Interest

N182.983.805.696.74



Total Interest

N78,341,725,187.16

### FGN Savings



May

Total Interest N131,339,036.76



Total Interest N131,907,561.69



Total Interest N130,521,291.74

al Interest



Total Interest N11<u>6,512,838.12</u>

#### **FGN SUKUK**



May

Total Rentals

-----



Total Rentals N7,871,971,382.59



Total Rentals

-----



**Total Rentals** 

-----

#### **FGN Green Bond**



May
Total Interest



June

Total Interest N1.808.423.210.29



Total Interest

-----



Total Interest

-----

#### **Treasury Bonds**



May

Interest

Principal

June

Interest N3,125,000,000.00

Principal N25,000,000,000.00



Interest N3,125,000,000.00

Principal



Interest N3,125,000,000.00

Principal

----

TOTAL

拼



) May

N37,874,086,643.90



Interest

N49,736,719,060.96



Interest

N221,288,292,362.02



Interest

Augt

N104,401,985,893.36

#### NOTES:

### **DOMESTIC DEBT SERVICE FOR Q4 2020**



### FEDERAL GOVERNMENT OF NIGERIA DOMESTIC DEBT SERVICE FROM JANUARY - DECEMBER, 2020





Sept

**Total Charges** N39,770,712,669.62



Oct

**Total Charges** N39,614,663,056.68



Nov

**Total Charges** N20,302,026,693.05



**Total Charges** N5,254,733,994.73





Sept

**Total Interest** N225,648,608,143.80



Oct

**Total Interest** N206,634,793,298.38



Nov

**Total Interest** N32.820.874.392.35



Dec

**Total Interest** 

#### **FGN Savings**



Sept

**Total Interest** N118,614,843.86



Oct

**Total Interest** N121,176,286.71



**Total Interest** 

N101,756,491.36



**Total Interest** N108,496,088.43

#### **FGN SUKUK**



Sept

**Total Rentals** N8,280,000,000.00



Oct

**Total Rentals** 



**Total Rentals** 



**Total Rentals** 

N16,974,692,000.00

#### **FGN Green Bond**



Sept

**Total Interest** 



Oct

Total Interest



**Total Interest** 



**Total Interest** 

N1,808,006,000.00

#### **Treasury Bonds**



Sept (

Interest N3,125,000,000.00

Principal



Oct

Interest N3,248,500,000.00

Principal



Interest

**Principal** 



Interest

Principal

**TOTAL CHARGES** W

拼



N276,942,935,657.27

Oct

N249,619,132,641.77



Interest

N53,224,657,576.76



Interest

N24,145,928,083.16





## FEDERAL GOVERNMENT OF NIGERIA DOMESTIC DEBT SERVICE FROM JANUARY - DECEMBER, 2020















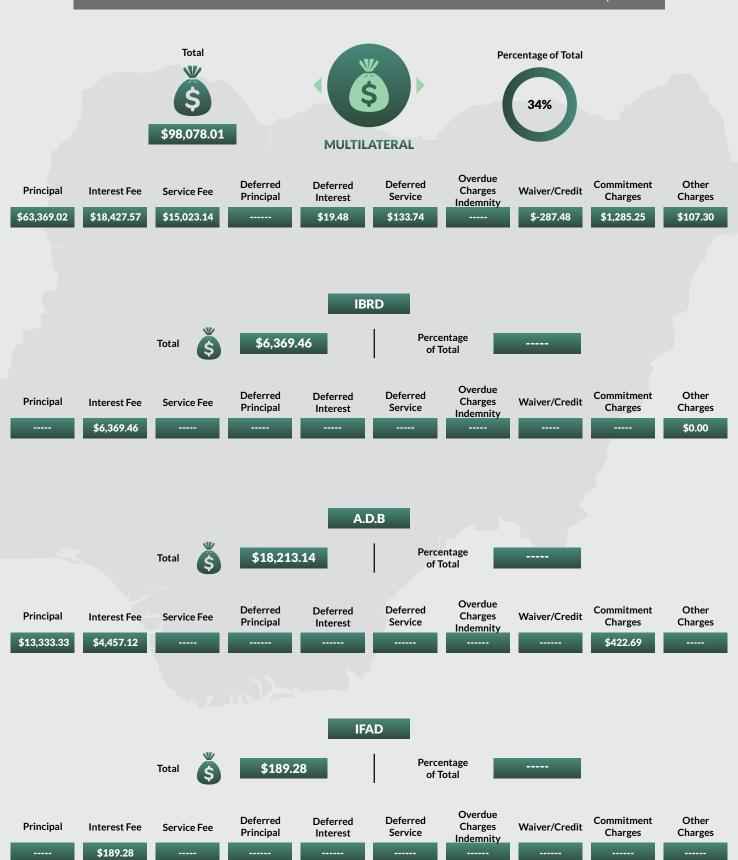
N1,854,693,074,152.66

#### NOTES

# ACTUAL EXTERNAL DEBT SERVICE PAYMENTS OCTOBER - DECEMBER, 2020 IN THOUSANDS OF USD

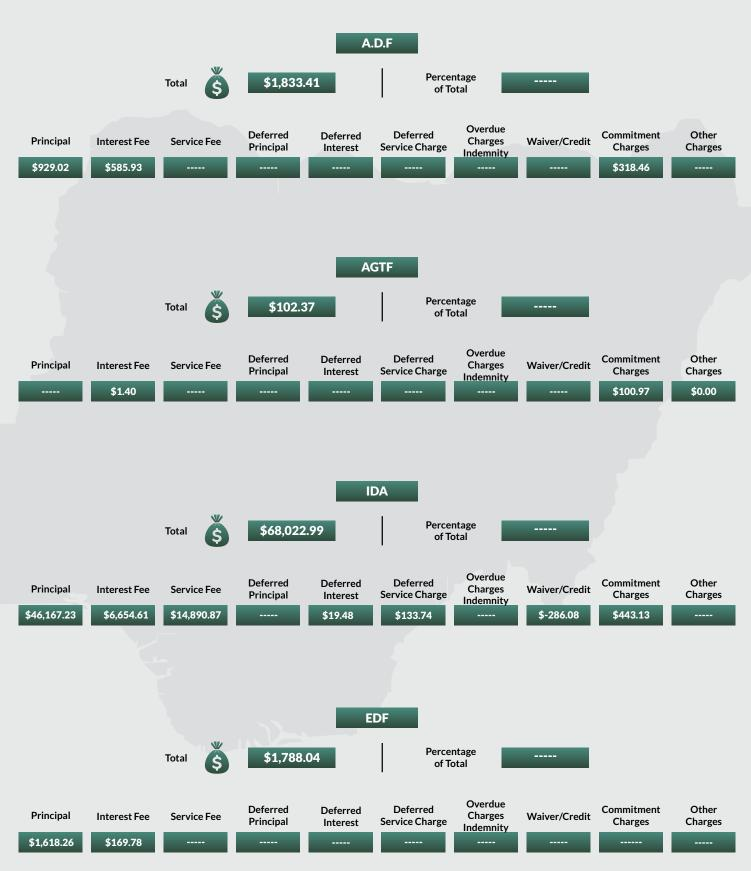


### ACTUAL EXTERNAL DEBT SERVICE PAYMENTS OCTOBER - DECEMBER, 2020



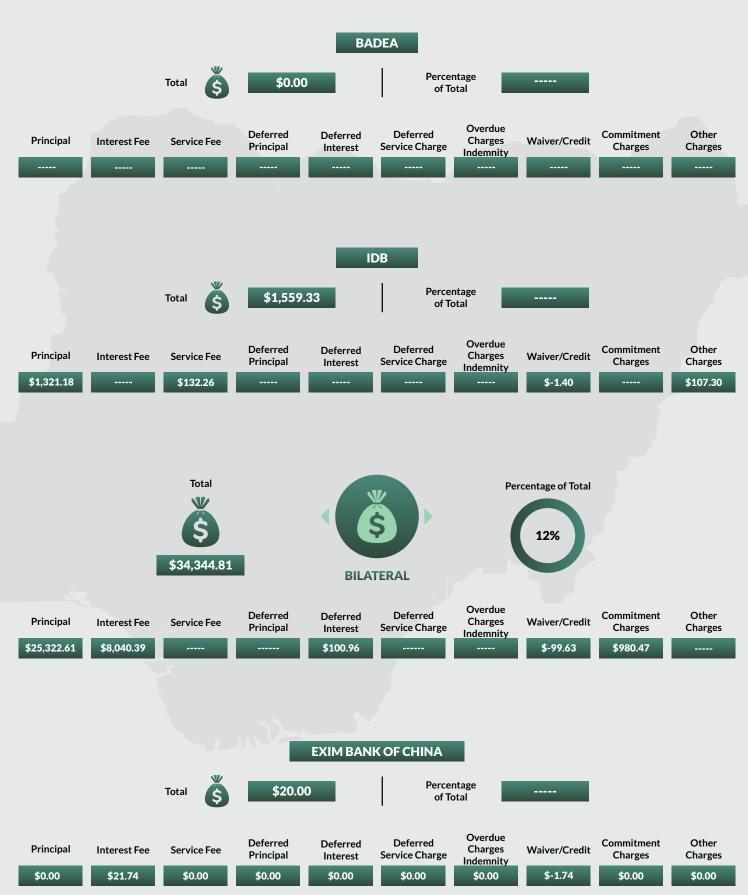
# ACTUAL EXTERNAL DEBT SERVICE PAYMENTS OCTOBER - DECEMBER, 2020 IN THOUSANDS OF USD





# ACTUAL EXTERNAL DEBT SERVICE PAYMENTS OCTOBER - DECEMBER, 2020 IN THOUSANDS OF USD





# ACTUAL EXTERNAL DEBT SERVICE PAYMENTS OCTOBER - DECEMBER, 2020 IN THOUSANDS OF USD





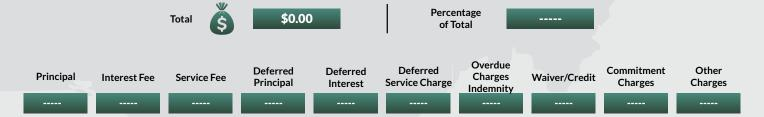


Principal Interest Fee Service Fee Deferred Principal Interest Service Charge Indemnity Service Charges Indemnity Service

#### NIGERIA NATIONAL PUBLIC SECURITY COMM. SYS. PROJECT



### NIGERIA RAILWAY MODERNISATION PROJECT (IDU KADUNA SECTION)

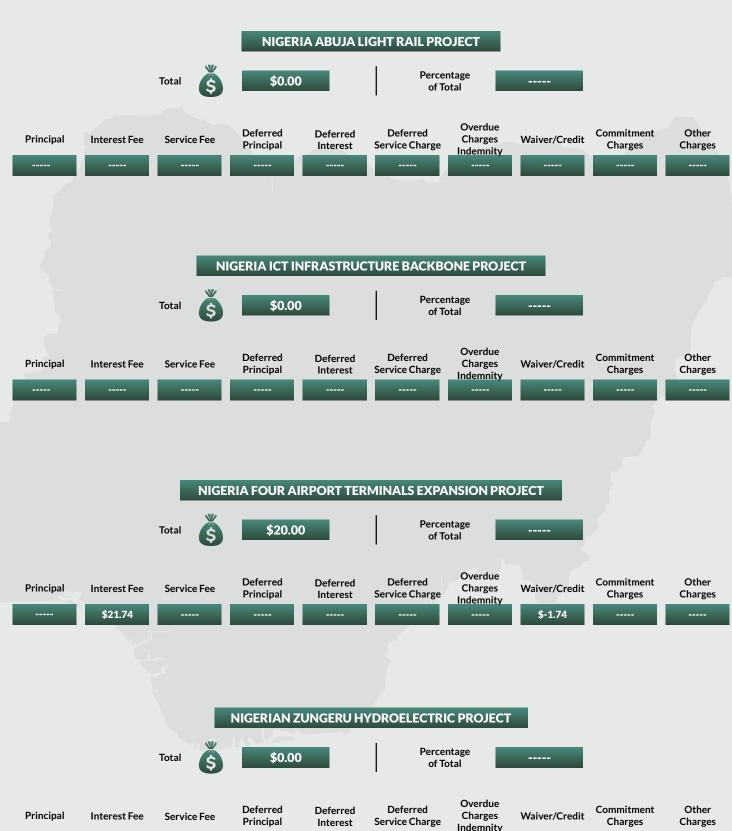


#### NIGERIA RAILWAY MODERNISATION PROJECT (LAGOS - IBADAN SECTION)



# ACTUAL EXTERNAL DEBT SERVICE PAYMENTS OCTOBER - DECEMBER, 2020 IN THOUSANDS OF USD





# ACTUAL EXTERNAL DEBT SERVICE PAYMENTS OCTOBER - DECEMBER, 2020 IN THOUSANDS OF USD

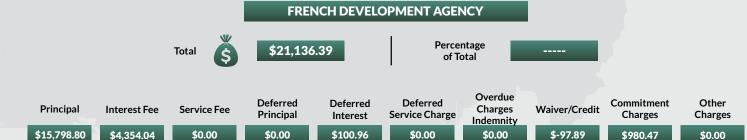



### NIGERIAN REHABILITATION AND UPGRADING OF ABUJA-KEFFI-MAKURDI ROAD PROJECT



### **EXIM BANK OF INDIA**

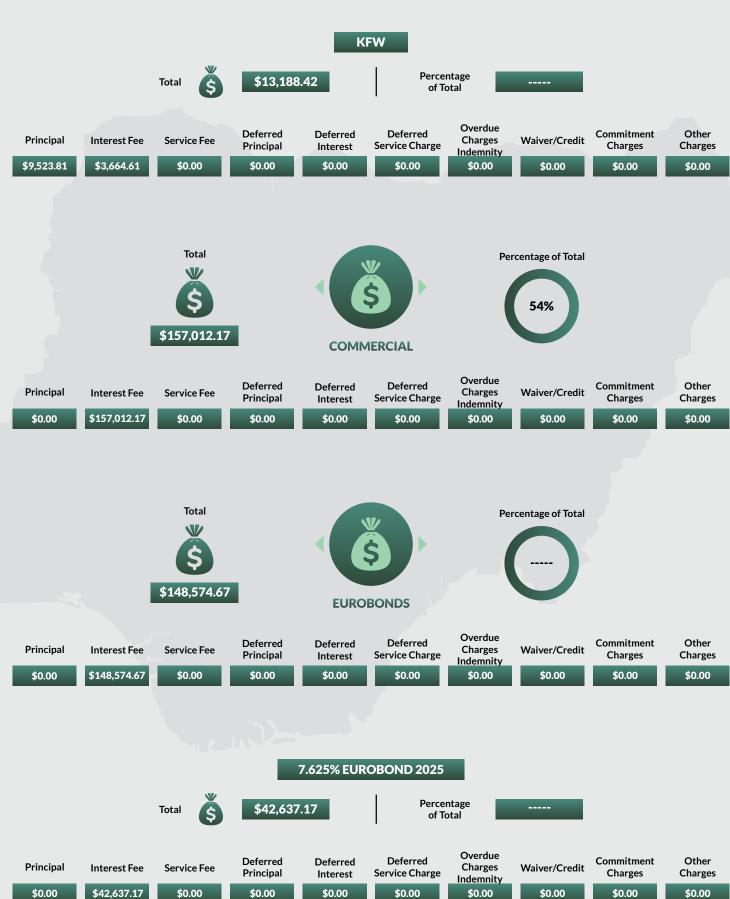






# ACTUAL EXTERNAL DEBT SERVICE PAYMENTS OCTOBER - DECEMBER, 2020 IN THOUSANDS OF USD





# ACTUAL EXTERNAL DEBT SERVICE PAYMENTS OCTOBER - DECEMBER, 2020 IN THOUSANDS OF USD







Principal	Interest Fee	Service Fee	Deferred Principal	Deferred Interest	Deferred Service Charge	Overdue Charges Indemnity	Waiver/Credit	Commitment Charges	Other Charges
\$0.00	\$48,750.00	\$0.00	\$0.00	\$0.00	\$0.00	\$0.00	\$0.00	\$0.00	\$0.00

### 7.625% EUROBOND 2022



### **DIASPORA BOND 50625 2022**



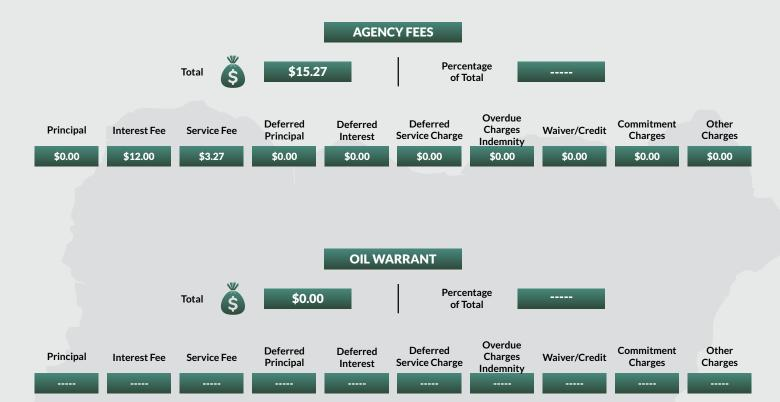




# ACTUAL EXTERNAL DEBT SERVICE PAYMENTS OCTOBER - DECEMBER, 2020 IN THOUSANDS OF USD



Percentage of Total



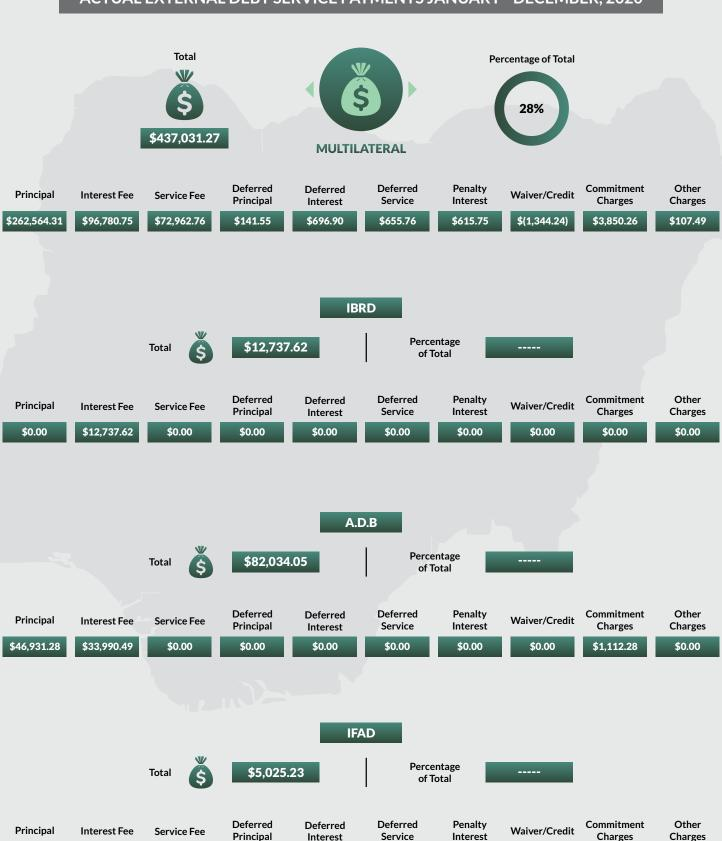


**Total** 

# ACTUAL EXTERNAL DEBT SERVICE PAYMENTS JANUARY - DECEMBER, 2020 IN THOUSANDS OF USD



### ACTUAL EXTERNAL DEBT SERVICE PAYMENTS JANUARY - DECEMBER, 2020



\$0.00

\$1,628.41

\$0.00

\$0.00

\$0.00

\$0.00

\$0.00

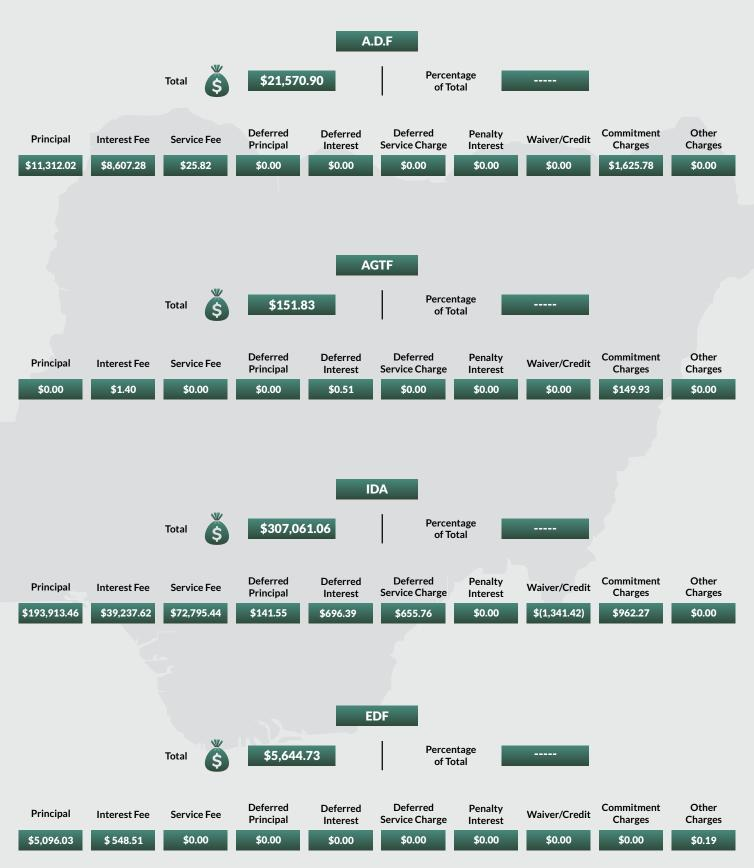
\$0.00

\$0.00

\$3,396.82

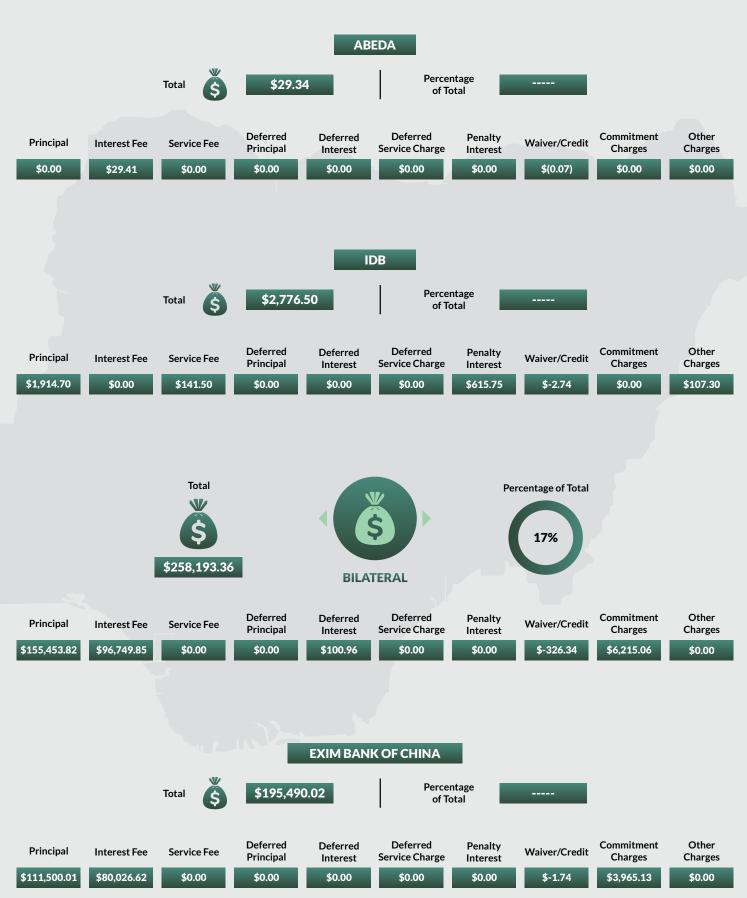
# ACTUAL EXTERNAL DEBT SERVICE PAYMENTS JANUARY - DECEMBER, 2020 IN THOUSANDS OF USD





# ACTUAL EXTERNAL DEBT SERVICE PAYMENTS JANUARY - DECEMBER, 2020 IN THOUSANDS OF USD





# ACTUAL EXTERNAL DEBT SERVICE PAYMENTS JANUARY - DECEMBER, 2020 IN THOUSANDS OF USD







Principal	Interest Fee	Service Fee	Deferred Principal	Deferred Interest	Deferred Service Charge	Penalty Interest	Waiver/Credit	Commitment Charges	Other Charges
\$0.00	\$0.00	\$0.00	\$0.00	\$0.00	\$0.00	\$0.00	\$0.00	\$0.00	\$0.00

#### NIGERIA NATIONAL PUBLIC SECURITY COMM. SYS. PROJECT

Percentage

\$39,126.25 Total of Total Deferred Deferred Deferred Penalty Commitment Other Principal Interest Fee Service Fee Waiver/Credit **Principal** Service Charge Charges Charges Interest Interest \$30,730.77 \$0.00 \$0.00 \$0.00 \$0.00 \$0.00 \$0.00 \$0.00 \$0.00 \$8,395.47

### NIGERIA RAILWAY MODERNISATION PROJECT (IDU KADUNA SECTION)



#### NIGERIA RAILWAY MODERNISATION PROJECT (LAGOS - IBADAN SECTION)



## **ACTUAL EXTERNAL DEBT SERVICE PAYMENTS** JANUARY - DECEMBER, 2020 IN THOUSANDS OF USD







\$50,750.21

Percentage of Total

**Principal** 

Interest Fee

Service Fee \$0.00

Deferred Principal \$0.00

Deferred Interest \$0.00

Deferred Service Charge \$0.00

Penalty Interest

Waiver/Credit

Commitment Charges

Other Charges

\$38,461.54

\$12,273.55

\$0.00

\$0.00

\$15.12

\$0.00

#### NIGERIA ICT INFRASTRUCTURE BACKBONE PROJECT

Total



\$6,387.91

Percentage of Total

Principal

Interest Fee

Service Fee

Deferred Principal

Deferred Interest

Deferred Service Charge

Penalty Interest

Waiver/Credit

Commitment Charges

Other Charges

\$3,846.15

\$2,541.67

\$0.00

\$0.00

\$0.00

\$0.00

\$0.00

\$0.00

\$0.00

\$0.00

NIGERIA FOUR AIRPORT TERMINALS EXPANSION PROJECT

Total



\$11,398.89

Percentage of Total

Principal

Interest Fee

Service Fee

Deferred Principal

Deferred Interest

Deferred Service Charge

Penalty Interest

Waiver/Credit

Commitment Charges

Other Charges

\$0.00

\$11,285.03

\$0.00

\$0.00

\$0.00

\$0.00

\$0.00 \$-1.74 \$115.60

\$0.00

NIGERIAN ZUNGERU HYDROELECTRIC PROJECT

Total



\$14,403.94

Percentage of Total

Principal \$0.00

Interest Fee \$13,224.58 Service Fee \$0.00

Deferred Principal \$0.00

Deferred Interest \$0.00

Deferred Service Charge \$0.00

Penalty Interest \$0.00

Waiver/Credit \$0.00

Commitment Charges \$1,179.36

Other Charges \$0.00

# ACTUAL EXTERNAL DEBT SERVICE PAYMENTS JANUARY - DECEMBER, 2020 IN THOUSANDS OF USD



#### NIGERIAN REHABILITATION AND UPGRADING OF ABUJA-KEFFI-MAKURDI ROAD PROJECT



#### **EXIM BANK OF INDIA**



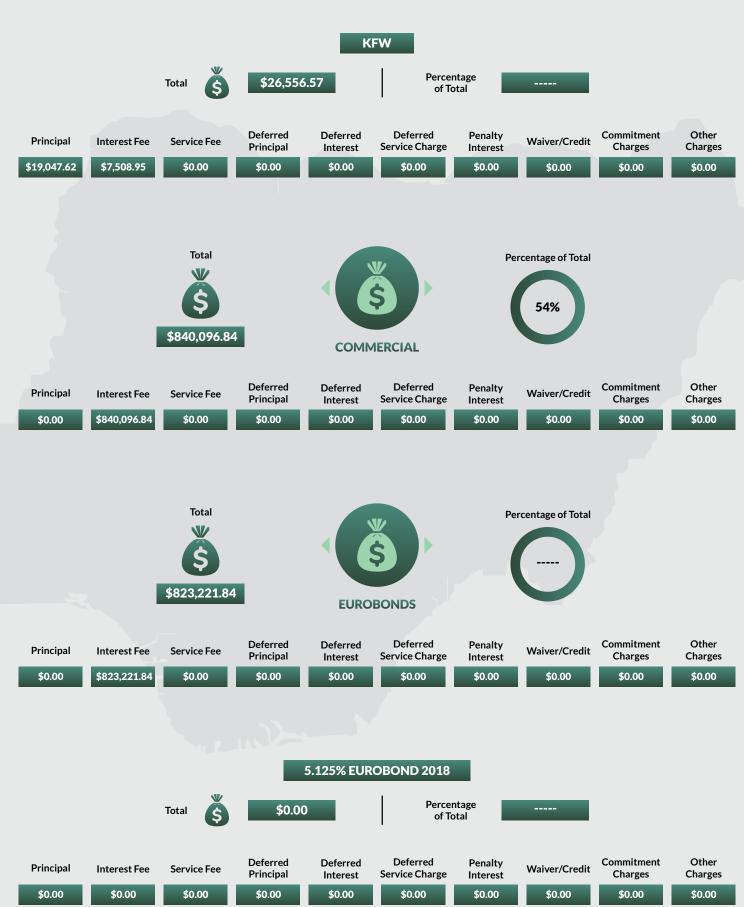
### AGENCE FRANCAISE DE DEVELLOPEMENT





# ACTUAL EXTERNAL DEBT SERVICE PAYMENTS JANUARY - DECEMBER, 2020 IN THOUSANDS OF USD





# ACTUAL EXTERNAL DEBT SERVICE PAYMENTS JANUARY - DECEMBER, 2020 IN THOUSANDS OF USD







Principal	Interest Fee	Service Fee	Deferred Principal	Deferred Interest	Deferred Service Charge	Penalty Interest	Waiver/Credit	Commitment Charges	Other Charges
\$0.00	\$33,750.00	\$0.00	\$0.00	\$0.00	\$0.00	\$0.00	\$0.00	\$0.00	\$0.00

### 6.375% EUROBOND 2023



### 7.875% EUROBOND 2032

\$118,125.00

\$85,274.34

Percentage

of Total

Percentage

of Total



### 7.625% EUROBOND 2025

Principal	Interest Fee	Service Fee	Deferred Principal	Deferred Interest	Deferred Service Charge	Penalty Interest	Waiver/Credit	Commitment Charges	Other Charges
\$0.00	\$85,274.34	\$0.00	\$0.00	\$0.00	\$0.00	\$0.00	\$0.00	\$0.00	\$0.00

Total

# ACTUAL EXTERNAL DEBT SERVICE PAYMENTS JANUARY - DECEMBER, 2020 IN THOUSANDS OF USD





Total \$105,937.50 Percentage of Total

Deferred Deferred Commitment Other Deferred Penalty Waiver/Credit **Principal** Interest Fee Service Fee Principal Service Charge Charges Charges Interest Interest \$0.00 \$0.00 \$105,937.50 \$0.00 \$0.00 \$0.00 \$0.00 \$0.00 \$0.00 \$0.00

#### 6.5% EUROBOND 2027

Total \$105,937.50 Percentage of Total

Deferred Deferred Commitment Other Deferred Penalty Principal Interest Fee Service Fee Waiver/Credit Charges Principal Service Charge Charges Interest Interest \$0.00 \$105,937.50 \$0.00 \$0.00 \$0.00 \$0.00 \$0.00 \$0.00 \$0.00 \$0.00

### 9.248% EUROBOND 2049

Total \$69,360.00 Percentage of Total

Deferred Deferred Deferred Penalty Commitment Other Principal Waiver/Credit Interest Fee Service Fee Principal Service Charge Charges Charges Interest Interest \$0.00 \$69,360.00 \$0.00 \$0.00 \$0.00 \$0.00 \$0.00 \$0.00 \$0.00 \$0.00

### 7.696% EUROBOND 2038

Total \$96,200.00 Percentage of Total

Other Deferred Deferred Deferred Penalty Commitment Principal Waiver/Credit Interest Fee Service Fee Principal Interest Service Charge Interest Charges Charges \$0.00 \$96,200.00 \$0.00 \$0.00 \$0.00 \$0.00 \$0.00 \$0.00 \$0.00 \$0.00

# ACTUAL EXTERNAL DEBT SERVICE PAYMENTS JANUARY - DECEMBER, 2020 IN THOUSANDS OF USD







Percentage of Total

-----

Principal	Interest Fee	Service Fee	Deferred Principal	Deferred Interest	Deferred Service Charge	Penalty Interest	Waiver/Credit	Commitment Charges	Other Charges
\$0.00	\$89,287.50	\$0.00	\$0.00	\$0.00	\$0.00	\$0.00	\$0.00	\$0.00	\$0.00

### 8.747% EUROBOND 2031



\$43,735.00

Percentage of Total

-----

Principal	Interest Fee	Service Fee	Deferred Principal	Deferred Interest	Deferred Service Charge	Penalty Interest	Waiver/Credit	Commitment Charges	Other Charges
\$0.00	\$43,735.00	\$0.00	\$0.00	\$0.00	\$0.00	\$0.00	\$0.00	\$0.00	\$0.00

#### 8.747% EUROBOND 2049

Total



\$43,735.00

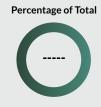
Percentage of Total

-----

Principal	Interest Fee	Service Fee	Deferred Principal	Deferred Interest	Deferred Service Charge	Penalty Interest	Waiver/Credit	Commitment Charges	Other Charges
\$0.00	\$43,735.00	\$0.00	\$0.00	\$0.00	\$0.00	\$0.00	\$0.00	\$0.00	\$0.00



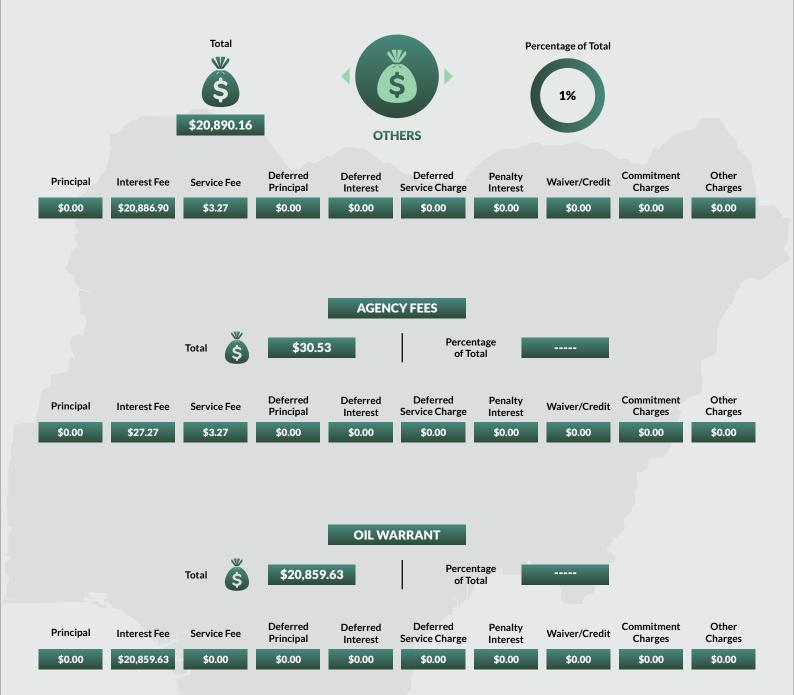




Principal	Interest Fee	Service Fee	Deferred Principal	Deferred Interest	Deferred Service Charge	Penalty Interest	Waiver/Credit	Commitment Charges	Other Charges
\$0.00	\$16,875.00	\$0.00	\$0.00	\$0.00	\$0.00	\$0.00	\$0.00	\$0.00	\$0.00

# ACTUAL EXTERNAL DEBT SERVICE PAYMENTS JANUARY - DECEMBER, 2020 IN THOUSANDS OF USD





### NIGERIAN DOMESTIC AND FOREIGN DEBT - Q4 2020

# ACTUAL EXTERNAL DEBT SERVICE PAYMENTS JANUARY - DECEMBER, 2020 IN THOUSANDS OF USD



Total



\$1,556,211.63

**TOTAL** 

Percentage of Total



Principal

**Interest Fee** 

Service Fee

Deferred Principal Deferred Interest

\$418,018.13

\$1,054,514.33

\$72,966.02

\$141.55

\$797.86

Deferred Service Penalty Interest

Waiver/Credit

Commitment Charges

Other Charges

\$655.76

\$615.75

\$(1,670.58)

\$10,065.32

\$107.49

### **NIGERIAN DOMESTIC AND FOREIGN DEBT - Q4 2020**

### **EXTERNAL DEBT STOCK BY TYPE**



#### NIGERIA'S EXTERNAL DEBT STOCK AS AT DECEMBER 31, 2020

#### ('million)



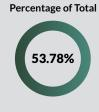
IMF \$3,535.23













China (Exim Bank of China) \$3,264.16

France (AFD)
\$493.71







\$4,059.39



Percentage of Total

#### NOTES:

<sup>\*</sup> These are non-interest Notes issued to settle the arrears of the Federal Government to Local Contractors.

# NIGERIAN DOMESTIC AND FOREIGN DEBT - Q4 2020 EXTERNAL DEBT STOCK BY TYPE







**EUROBONDS** 

\$10,868.35

**DIASPORA BOND** 

\$300.00

Sub-Total



58.35

Pero



**SUB-TOTAL** 

Percentage of Total





PROMISSORY NOTES

\$186.70 ----- Sub-Total



\$186.70

**SUB-TOTAL** 

Percentage of Total



**GRAND TOTAL** 



Percentage of Total



#### NOTES:

\* These are non-interest Notes issued to settle the arrears of the Federal Government to Local Contractors.

## **METHODOLOGY**

Data is supplied administratively by the Debt Management Office, Nigeria and verified and validated by the National Bureau of Statistics, Nigeria.

	NIGERIA'S TOTAL PUBLIC DEBT PORTFOLIO AS AT DECEMBER 31, 2020							
	Debt Category  Amount Outstanding (US\$'M)  Amount Outstanding (N'M)  % of							
A.	Total External Debt	33,348.08	12,705,618.48	38.60%				
	FGN Only	28,574.45	10,886,865.45	85.69%				
	States & FCT	4,773.63	1,818,753.03	14.31%				
B.	Total Domestic Debt	53,044.46	20,209,896.37	61.40%				
	FGN Only	42,057.55	16,023,885.38	79.29%				
	States & FCT	10,986.91	4,186,010.99	20.71%				
C.	Total Public Debt(A+B)	86,392.54	32,915,514.85	100%				

	Public Debt Stock - External and Domestic Debt of the FGN, States and FCT as at September 30, 2020							
	Debt Category	Amount Outstanding (US\$'M)	Amount Outstanding ( N'M)	% of Total				
A.	Total External Debt	31,985.17	12,186,349.77	37.82%				
	FGN Only	31,985.17	12,186,349.77	100.00%				
B.	Total Domestic Debt	52,589.01	20,036,414.09	62.18%				
	FGN Only	41,591.16	15,846,230.77	79.09%				
	States & FCT	10,997.86	4,190,183.32	20.91%				
C.	Total Public Debt(A+B)	84,574.18	32,222,763.86	100%				

#### Notes:

I. Domestic Debt Stock for Thirty-four (34) States, (Abia, Adamawa, Akwa-Ibom, Anambra, Bauchi, Bayelsa, Benue, Borno, Cross-River, Delta, Ebonyi, Edo, Ekiti, Enugu, Gombe, Imo, Jigawa, Kaduna, Kebbi, Kogi, Kwara, Lagos, Nasarawa, Niger, Ogun, Ondo, Osun Plateau, Sokoto, Taraba, Yobe, Zamfara and the FCT) were as at December 31, 2020.

 $Domestic\ Debt\ Stock\ figures\ for\ Katsina\ State\ was\ as\ at\ September\ 30,2020, while\ Domestic\ Debt\ Stock\ for\ Rivers\ State\ was\ as\ at\ December\ 31,2018.$ 

 $ii. CBN\,Official\,Exchange\,Rate\,of\,US\$1 to\,NGN381\,as\,at\,December\,31,2020\,was\,used\,for\,conversion.$ 

Nigeria's External Debt Stock as at December 31, 2020							
	in Millions of USD						
Category	Outstanding Debt	Percentage of Total					
MULTILATERAL							
International Monetary Fund	3,535.23						
World Bank Group							
International Development Association	11,123.04						
Int'l Bank for Reconstruction and Devpt.	409.74						
African Development Bank Group							
African Development Bank	1,600.53						
Africa Growing Together Fund	0.17						
African Development Fund	949.34						
Arab Bank for Economic Development in Africa	5.88						
European Development Fund	54.83						
Islamic Development Bank	30.08						
Int'l Fund For Agricultural Development	224.80						
SUB-TOTAL	17,933.64	53.78%					
BILATERAL							
China (Exim Bank of China)	3,264.16						
France (Agence Francaise Development)	493.71						
Japan (Japan International Cooperation Agency	9) 80.20						
India (Exim Bank of India)	37.00						
Germany (Kreditanstalt Fur Wiederaufbua)	184.32						
SUB-TOTAL	4,059.39	12.17%					
COMMERCIAL							
Eurobonds	10,868.35						
Diaspora Bond	300.00						
SUB-TOTAL	11,168.35	33.49%					
PROMISSORY NOTES*							
Promissory Notes	186.70						
SUB-TOTAL	186.70	0.56%					
GRAND TOTAL	33,348.08	100.00%					

#### Notes:

 $<sup>{}^*</sup> These are non-interest\,Notes is sued to settle the arrears of the Federal Government to Local Contractors$ 

# ACTUAL EXTERNAL DEBT SERVICE PAYMENTS OCTOBER - DECEMBER, 2020 IN THOUSANDS OF USD

CATEGORY		Interest	Service	Deferred	Deferred	Deferred	Overdue Charges	Waiver/	Commitment	Other		Percentage
	Principal	Fee	Fee	Principal	Interest	Sevice	Indemnity	Credit	Charges	Charges	Total	of Total
				·								
MULTILATERAL	63,369.02	18,427.57	15,023.14	-	19.48	133.74		287.48	1,285.25	107.30	98,078.01	34%
IBRD	-	6,369.46	-	-	-	-	-	-	ı	i	6,369.46	
A.D.B	13,333.33	4,457.12	-	-	ı	-	-	-	422.69	1	18,213.14	
IFAD	-	189.28	-	-	-	-	-	-	ı	i	189.28	
A.D.F	929.02	585.93	-	-	-	-	-	-	318.46	1	1,833.41	
AGTF	-	1.40	-	-	-	-	-	-	100.97	-	102.37	
IDA	46,167.23	6,654.61	14,890.87	-	19.48	133.74		286.08	443.13	-	68,022.99	
EDF	1,618.26	169.78	-	-	-	-	-	-	-	-	1,788.04	
BADEA	-	-	-	-	-	-	-	-	-	-	0.00	
IDB	1,321.18	-	132.26	-	-	-		1.40	-	107.30	1,559.33	
BILATERAL	25,322.61	8,040.39	0.00	0.00	100.96	0.00	0.00	-99.63	980.47	0.00	34,344.81	12%
EXIM BANK OF CHINA	0.00	21.74	0.00	0.00	0.00	0.00	0.00	-1.74	0.00	0.00	20.00	
Nigeria Communication Sattellite	-	-	-	-	-	-	-	-	-	-	-	
Nigeria National Public Security Comm. Sys. Project	-	-	-	-	-	-	-	-	-	-	-	
Nigeria Railway Modernisation Project( Idu Kaduna Section)	-	-	-	-	-	-	-	-	-	-	-	
Nigeria Railway Modernisation Project( Lagos - Ibadan Section)	-	-	-	-	-	-	-	-	-	-	-	
Nigeria Abuja Light Rail Project	-	-	-	-	-	-	-	-	-	-	-	
Nigeria ICT Infrastructure Backbone Project	-	-	-	-	-	-	-	-	-	-	-	
Nigeria Four Airport Terminals Expansion Project	-	21.74	-	-	-	-		1.74	-	-	20.00	
Nigerian Zungeru Hydroelectric Project	-	-	-	-	-	-	-	-	-	-	-	
Nigerian Rehabilitation and Upgrading of Abuja-Keffi-Makurdi Road Project	-	-	-	-	-	-	-	-	-	-	-	
Exim Bank of India	-	-	-	-	-	-	-	-	-	-	-	
French Development Agency	15,798.80	4,354.04	0.00	0.00	100.96	0.00	0.00 -	97.89	980.47	0.00	21,136.39	
Japan International Cooperation Agency	-	-	-	-	-	-	-	-	-	-	-	
Kreditanstalt Fur Wiederaufbua	9,523.81	3,664.61	-	-	-	-	-	-	-	-	13,188.42	
COMMERCIAL	0.00	157,012.17	0.00	0.00	0.00	0.00	0.00	0.00	0.00	0.00	157,012.17	54%
EUROBONDS	0.00	148,574.67	0.00	0.00	0.00	0.00	0.00	0.00	0.00	0.00	148,574.67	
7.625% Eurobond 2025	-	42,637.17	-	-	-	-	-	-	-	-	42,637.17	
6.50% Eurobond 2027	-	48,750.00	-	-	-	-	-	-	-	-	48,750.00	
7.625% Eurobond 2022	-	57,187.50	-	-	-	-	-	-	-	-	57,187.50	
	-	-	-	-	1	-	-	-	1	1		
Diaspora Bond 50625 2022		8,437.50									8,437.50	
OTHERS	0.00	12.00	3.27	0.00	0.00	0.00	0.00	0.00	0.00	0.00	15.27	0%
Agency Fee	-	12.00	3.27	-	-	-	-	-	•	•	15.27	
OIL WARRANT	-	-	-	-	-	-	-	-	•	•	0.00	
TOTAL	88,691.63	183,492.12	15,026.40	-	120.45	133.74	-	(387.11)	2,265.72	107.30	289,450.25	100%

# ACTUAL EXTERNAL DEBT SERVICE PAYMENTS JANUARY - DECEMBER, 2020 IN THOUSANDS OF USD

CATEGORY		Interest	Service	Deferred	Deferred	Deferred	Penalty	Waiver/	Commitment	Other		Percentage
	Principal	Fee	Fee	Principal	Interest	Service	Interest	Credit	Charges	Charges	Total	of Total
									_	-		
MULTILATERAL	262,564.31	96,780.75	72,962.76	141.55	696.90	655.76	615.75	(1,344.24)	3,850.26	107.49	437,031.27	28%
Int'l Bank for Reconstruction and Devpt.	0.00	12,737.62	0.00	0.00	0.00	0.00	0.00	0.00	0.00	0.00	12,737.62	
African Development Bank	46,931.28	33,990.49	0.00	0.00	0.00	0.00	0.00	0.00	1,112.28	0.00	82,034.05	
Int'l Fund For Agricultural Development	3,396.82	1,628.41	0.00	0.00	0.00	0.00	0.00	0.00	0.00	0.00	5,025.23	
African Development Fund	11,312.02	8,607.28	25.82	0.00	0.00	0.00	0.00	0.00	1,625.78	0.00	21,570.90	
Africa Growing Together Fund	0.00	1.40	0.00	0.00	0.51	0.00	0.00	0.00	149.93	0.00	151.83	
International Development Association	193,913.46	39,237.62	72,795.44	141.55	696.39	655.76	0.00	(1,341.42)	962.27	0.00	307,061.06	
European Development Fund	5,096.03	548.51	0.00	0.00	0.00	0.00	0.00	0.00	0.00	0.19	5,644.73	
Arab Bank for Economic Development in Africa	0.00	29.41	0.00	0.00	0.00	0.00	0.00	(0.07)	0.00	0.00	29.34	
Islamic Development Bank	1,914.70	0.00	141.50	0.00	0.00	0.00	615.75	-2.74	0.00	107.30	2,776.50	
BILATERAL	155,453.82	96,749.85	0.00	0.00	100.96	0.00	0.00	-326.34	6,215.06	0.00	258,193.36	17%
EXIM BANK OF CHINA	111,500.01	80,026.62	0.00	0.00	0.00	0.00	0.00	-1.74	3,965.13	0.00	195,490.02	
Nigeria Communication Sattellite	0.00	0.00	0.00	0.00	0.00	0.00	0.00	0.00	0.00	0.00	0.00	
Nigeria National Public Security Comm. Sys. Project	30,730.77	8,395.47	0.00	0.00	0.00	0.00	0.00	0.00	0.00	0.00	39,126.25	
Nigeria Railway Modernisation Project (Idu- Kaduna)	38,461.54	10,507.48	0.00	0.00	0.00	0.00	0.00	0.00	0.00	0.00	48,969.01	
Nigeria Railway Modernisation Project (Lagos-Ibadan)	0.00	19,794.08	0.00	0.00	0.00	0.00	0.00	0.00	1,490.03	0.00	21,284.11	
Nigeria Abuja Light Rail Project	38,461.54	12,273.55	0.00	0.00	0.00	0.00	0.00	0.00	15.12	0.00	50,750.21	
Nigeria ICT Infrastructure Backbone Project	3,846.15	2,541.67	0.00	0.00	0.00	0.00	0.00	0.00	0.09	0.00	6,387.91	
Nigeria Four Airport Terminals Expansion Proj	0.00	11.285.03	0.00	0.00	0.00	0.00	0.00	-1.74	115.60	0.00	11.398.89	
Nigerian Zungeru Hydroelectric Project	0.00	13,224.58	0.00	0.00	0.00	0.00	0.00	0.00	1,179.36	0.00	14,403.94	
Nigerian Zungeru Hydroeiectric Project  Nigerian Rehabilitation and Upgrading of Abuja-Keffi-Makurdi Road	0.00	2,004.76	0.00	0.00	0.00	0.00	0.00	0.00	1,179.36	0.00	3,169,69	
Project  Exim Bank of India	0.00	682.78	0.00	0.00	0.00	0.00	0.00	0.00	1,164.94	0.00	794.53	
Agence Francaise De Devellopement	24,906.19	8,531.50	0.00	0.00	100.96	0.00	0.00	-324.60	2,138.18	0.00	35,352.24	
Japan International Cooperation Agency	0.00	0.00	0.00	0.00	0.00	0.00	0.00	0.00	0.00	0.00	0.00	
Japan international Cooperation Agency  Kreditanstalt Fur Wiederaufbua	19,047.62	7.508.95	0.00	0.00	0.00	0.00	0.00	0.00	0.00	0.00	26,556.57	
Kreditanstatt Fur Wiederautoud	17,047.62	7,306.73	0.00	0.00	0.00	0.00	0.00	0.00	0.00	0.00	20,330.37	
COMMERCIAL	0.00	840,096.84	0.00	0.00	0.00	0.00	0.00	0.00	0.00	0.00	840,096.84	54%
FUROBONDS	0.00	823,221.84	0.00	0.00	0.00	0.00	0.00	0.00	0.00	0.00	823,221.84	34%
5.125% Eurobond 2018	0.00	0.00	0.00	0.00	0.00	0.00	0.00	0.00	0.00	0.00	0.00	
6.75% Eurobond 2021	0.00	33,750.00	0.00	0.00	0.00	0.00	0.00	0.00	0.00	0.00	33,750.00	
6.375% Eurobond 2023	0.00	31.880.00	0.00	0.00	0.00	0.00	0.00	0.00	0.00	0.00	31,880.00	
7.875% Eurobond 2022	0.00	118,125.00	0.00	0.00	0.00	0.00	0.00	0.00	0.00	0.00	118,125.00	
7.625% Eurobond 2025	0.00	85,274.34	0.00	0.00	0.00	0.00	0.00	0.00	0.00	0.00	85,274.34	
7.625% Eurobond 2047	0.00	105,937.50	0.00	0.00	0.00	0.00	0.00	0.00	0.00	0.00	105,937.50	
6.5% Eurobond 2027	0.00	105,937.50	0.00	0.00	0.00	0.00	0.00	0.00	0.00	0.00	105,937.50	
9.248% Eurobond 2049	0.00	69,360.00	0.00	0.00	0.00	0.00	0.00	0.00	0.00	0.00	69,360.00	
7.696% Eurobond 2038	0.00	96,200.00	0.00	0.00	0.00	0.00	0.00	0.00	0.00	0.00	96,200.00	
7.143% Eurobond 2030	0.00	89.287.50	0.00	0.00	0.00	0.00	0.00	0.00	0.00	0.00	89,287,50	
8.747% Eurobond 2031	0.00	43,735.00	0.00	0.00	0.00	0.00	0.00	0.00	0.00	0.00	57,267.30	
8.747% Eurobond 2049	0.00	43,735.00	0.00	0.00	0.00	0.00	0.00	0.00	0.00	0.00	43,735.00	
DIASPORA BOND	0.00	43,733.00	0.00	0.00	0.00	5.00	0.00	0.00	0.00	0.00	-10,733.00	
5.625% Eurobond 2022	0.00	16,875.00	0.00	0.00	0.00	0.00	0.00	0.00	0.00	0.00	16,875.00	
	0.00	10,07 3.00	0.00	0.00	0.00	0.00	5.00	0.00	0.00	5.00	10,07 3.00	
OTHERS	0.00	20,886.90	3.27	0.00	0.00	0.00	0.00	0.00	0.00	0.00	20.890.16	1%
Agency Fees	0.00	27.27	3.27	0.00	0.00	0.00	0.00	0.00	0.00	0.00	30.53	1%
Oil Warrant	0.00	20,859.63	0.00	0.00	0.00	0.00	0.00	0.00	0.00	0.00	20,859.63	
TOTAL	418,018.13	1,054,514.33	72,966.02	141.55	797.86	655.76	615.75	(1,670.58)	10.065.32	107.49	1.556.211.63	100%
IOIAL	418,018.13	1,034,514.33	72,900.02	141.55	/7/.86	655./6	615./5	(1,670.58)	10,065.32	107.49	1,556,211.63	100%

	States, FCT a	and Federal G	overnments	' External Debt Stoo	ck as at December	31, 2020
S/No	States and FGN	Multilateral	Bilateral (AFD)	Bilateral (CHINA EXIM BANK,	Commercial	Total
				JICA, INDIA, KFW		
		USD	USD	USD	Eurobonds & Diaspora Bonds USD and Local Contractors	USD
1	Abia	96,792,227.14	-	-	-	96,792,227.14
2	Adamawa	102,920,356.20	6,500,000.00		-	109,420,356.20
3	Akwa Ibom	47,926,202.83	-		-	47,926,202.83
4	Anambra	108,086,817.30	-	-	-	108,086,817.30
5	Bauchi	134,910,555.23	-	-	-	134,910,555.23
6	Bayelsa	62,971,785.96	-	-	-	62,971,785.96
7	Benue	32,500,093.87	-	-	-	32,500,093.87
8	Borno	20,806,178.11	-	-	-	20,806,178.11
9	Cross River	127,112,266.43	43,900,000.00	21,464,442.18	-	192,476,708.61
10	Delta	62,056,418.73	-	-	-	62,056,418.73
11	Ebonyi	65,949,828.67	-			65,949,828.67
12	Edo	280,299,984.40	-	-	-	280,299,984.40
13	Ekiti	103,033,894.97	-	-	-	103,033,894.97
14	Enugu	117,738,597.23	6,500,000.00	-		124,238,597.23
15	Gombe	192,476,708.61	-	-	-	192,476,708.61
16	Imo	68,205,020.87	27,911,517.88	-	-	96,116,538.75
17	Jigawa	30,918,542.26	-	-	-	30,918,542.26
18	Kaduna	551,949,178.01	-	15,535,692.17		567,484,870.18
19	Kano	65,032,715.69	3,369,600.00	-	-	68,402,315.69
20	Katsina	56,176,014.33	-	-	-	56,176,014.33
21	Kebbi	43,608,960.77	-	-	-	43,608,960.77
22	Kogi	30,157,822.27	-	-	-	30,157,822.27
23	Kwara	47,063,330.19	-	-	-	47,063,330.19
24	Lagos	1,262,654,824.30	143,830,000.00	-		1,406,484,824.30
25	Nassarawa	58,590,484.12	-	-	-	58,590,484.12
26	Niger	58,450,310.54	12,500,000.00	-	-	70,950,310.54
27	Ogun	95,195,922.67	8,294,600.00	-		103,490,522.67
28	Ondo	82,433,982.30	5,000,000.00	-		87,433,982.30
29	Osun	95,194,080.62	12,245,989.00	-		107,440,069.62
30	Oyo	83,700,232.50	-		-	83,700,232.50
31	Plateau	32,923,856.78	5,000,000.00	-	-	37,923,856.78
32	Rivers	96,696,928.15	-	-	-	96,696,928.15
33	Sokoto	37,512,923.17	-	-	-	37,512,923.17
34	Taraba	20,794,912.81	-	-	-	20,794,912.81
35	Yobe	26,553,798.34	-	-	-	26,553,798.34
36	Zamfara	32,084,664.68	-	-	-	32,084,664.68
37	FCT	30,099,692.77	-	-	-	30,099,692.77
	Sub-Total State & FCT	4,461,580,113.83	275,051,706.88	37,000,134.35	-	4,773,631,955.06
	FGN	13,472,068,716.67	218,656,035.92	3,528,680,161.35	11,355,049,053.90	28,574,453,967.84
	Grand Total	17,933,648,830.50	493,707,742.80	3,565,680,295.70	11,355,049,053.90	33,348,085,922.90
Perce	entage of States &FCT Stoc	k to the Grand Total				14%
Perce	entage of FGN Stock to the	Grand Total				86%

# ACTUAL DOMESTIC DEBT SERVICE, OCTOBER - DECEMBER, 2020 (PROVISIONAL) (Amounts in Naira)

INSTRUMENTS	ост	NOV	DEC	TOTAL
NTBs	39,614,663,056.68	20,302,026,693.05	5,254,733,994.73	65,171,423,744.46
FEDERAL GOVT. BONDS	206,634,793,298.38	32,820,874,392.35	-	239,455,667,690.73
FGN SAVINGS BOND	121,176,286.71	101,756,491.36	108,496,088.43	331,428,866.50
FGN SUKUK RENTALS	-	-	16,974,692,000.00	16,974,692,000.00
			4 000 004 000 00	4 000 004 000 00
GREEN BONDS	-	-	1,808,006,000.00	1,808,006,000.00
TREASURY BONDS	3,248,500,000.00	_	_	3,248,500,000.00
TREASORT BONDS	0,240,300,000.00			3,240,300,000.00
TOTAL INTEREST	249,619,132,641.77	53,224,657,576.76	24,145,928,083.16	326,989,718,301.69
TOTAL PRINCIPAL (TREASURY BONDS)			25,000,000,000.00	25,000,000,000.00
TOTAL DOMESTIC DEBT SERVICE	249,619,132,641.77	53,224,657,576.76	49,145,928,083.16	351,989,718,301.69

# FEDERAL GOVERNMENT DOMESTIC DEBT STOCK BY INSTRUMENT AS AT DECEMBER 31, 2020 (PROVISIONAL)

INSTRUMENT	AMOUNTS IN NAIRA	% PROPORTION
FGN Bonds	11,830,260,673,592.00	73.83
Nigerian Treasury Bills	2,720,436,493,000.00	16.98
Nigerian Treasury Bonds	100,988,000,000.00	0.63
FGN Savings Bond	•	
FGN Sukuk	362,557,000,000.00	2.26
Green Bond	25,690,000,000.00	0.16
Promissory Notes		
TOTAL	16,023,885,379,753.00	100.00

# DOMESTIC DEBT DATA FOR THE 36 STATES OF THE FEDERATION AND THE FEDERAL CAPITAL TERRITORY AS AT DECEMBER 31, 2020 AMOUNT IN NAIRA

SN	STATE	DEBT STOCK AS AT Q4 2020(N)	% Share of each State to Total Debt Stock, Q4 2020
1	ABIA	89,139,250,722.85	2.13
2	ADAMAWA	98,900,403,446.84	2.36
3	AKWA IBOM	230,807,337,366.86	5.51
4	ANAMBRA	59,976,318,422.97	1.43
5	BAUCHI	102,817,667,316.63	2.46
6	BAYELSA	144,128,506,240.46	3.44
7	BENUE	126,125,643,793.76	3.01
8	BORNO	89,049,423,818.67	2.13
9	CROSS-RIVER	163,162,001,533.98	3.90
10	DELTA	248,450,746,202.26	5.94
11	EBONYI	44,213,730,467.15	1.06
12	EDO	80,788,643,633.19	1.93
13	EKITI	84,723,128,108.48	2.02
14	ENUGU	68,088,637,239.01	1.63
15	GOMBE	84,968,849,358.76	2.03
16	IMO	150,197,089,834.65	3.59
17	JIGAWA	30,969,503,688.70	0.74
18	KADUNA	68,754,361,083.75	1.64
19	KANO	116,934,604,599.62	2.79
20	KATSINA *	48,031,272,843.42	1.15
21	KEBBI	56,810,548,829.06	1.36
22	KOGI	68,092,548,068.84	1.63
23	KWARA	63,632,954,679.34	1.52
24	LAGOS	508,778,694,537.59	12.15
25	NASARAWA	59,390,353,151.52	1.42
26	NIGER	66,777,350,647.40	1.60
27	OGUN	153,490,666,025.15	3.67
28	ONDO	74,663,201,245.73	1.78
29	OSUN	134,110,843,534.87	3.20
30	OYO	94,496,184,529.59	2.26
31	PLATEAU	137,779,659,849.27	3.29
32	RIVERS**	266,936,225,793.65	6.38
33	SOKOTO	42,363,236,701.97	1.01
34	TARABA	106,045,259,062.53	2.53
35	YOBE	54,866,197,722.68	1.31
36	ZAMFARA	98,017,526,123.86	2.34
37	FCT	69,532,417,465.77	1.66
		4,186,010,987,690.82	100.00
Total			

#### **Important Notes**

- 1 This Domestic Debt Data Report is generated from the signed-off submissions received from the States and the FCT
- Domestic Debt Stock for Thirty four (34) States: Abia, Adamawa, Akwa Ibom, Anambra, Bauchi, Bayelsa, Benue, Borno, Cross River, Delta, Ebonyi, Edo, Ekiti, Enugu, Gombe, Imo, Jigawa, Kaduna, Kano, Kebbi, Kogi, Kwara, Lagos, Nasarawa, Niger, Ogun, Ondo, Osun, Oyo, Plateau, Sokoto, Taraba, Yobe, Zamafara and the FCT as at December 31, 2020.
- ${\bf 3} \quad {\sf Domestic\,Debt\,Stock\,Figures\,for\,Katsina\,State\,were\,as\,at\,September\,30,2020}$
- 4 Domestic Debt Stock Figures for Rivers State were as at December 30, 2018

### **ACKNOWLEDGEMENTS/CONTACTS**

### Acknowledgements

We acknowledge the contributions of our strategic partner Debt Management Office, Nigeria and our technical partner, Proshare in the design, concept and production of this publication.





### **Contact Us**

@nigerianstat

- **F** NBSNigeria
- www.nigerianstat.gov.ng

- Head Office Address
  Plot 762,Independence Avenue, Central Business District, FCT, Abuja Nigeria.
- +234 803 386 5388
- feedback@nigerianstat.gov.ng