

Rail Transportation Data

(Q2 2022)

Report Date: October 2022

Data Source: National Bureau of Statistics (NBS)

CONTENT

Executive Summary	3
Quantity of Passengers (Number)	4
Volume of Goods/Cargos (Tons)	5
Revenue Generated from Passengers (N)	6
Revenue Generated from Goods/Cargos (N)	7
Other Income Receipts (N)	8
Methodology	9
Appendix	10
Contact	-11


EXECUTIVE SUMMARY

The rail transportation statistics in the first quarter of 2022 revealed that 953,099 passengers travelled via train relative to 424,460 reported in the corresponding quarter of 2021, representing a growth rate of 124.54%. In addition, 32,139 tons of goods were transported in the first quarter of 2022, compared to 9,071 tons reported in the first quarter of 2021, showing a growth rate of 254.30%. In terms of revenue generation, N2.07 billion was received from passengers over the period, higher by 132.82% relative to N892.46 million in the first quarter of 2022 as revenue from goods/cargos, compared to N18.89 million in the first quarter of 2021. Other receipts grew by 619.34% in the first quarter of 2022, recorded at N57.92 million from N8.05 million in the first quarter of 2021.

In the second quarter of 2022, passengers declined by 25.29%, reported at 422,393 relative to passengers in the second quarter of 2021 which stood at 565,385. Revenue generated from passengers was N598.73 million, a decrease of 44.76% from N1.08 billion in the same period last year. Moreso, revenue generated from goods in the second quarter of 2022 amounted to N86.00 million, higher by 14.34% compared to N75.21 million reported in the second quarter of 2021. Other income receipts stood at N49.72 million, an increase of 988.92% from the N4.56 million recorded in the same period of the preceding year.

Quantity of Passengers (Number)








RAIL TRANSPORTATION DATA Q2 2022

Volume of Goods/Cargos (Tons)








Revenue Generated from Passengers (=N=)












NATIONAL BUREAU OF STATISTICS

RAIL TRANSPORTATION DATA Q2 2022

Other Income Receipts (=N=)





NATIONAL BUREAU OF STATISTICS

METHODOLOGY

Data is provided by the Nigerian Railway Corporation (NRC) and verified and validated by the National Bureau of Statistics (NBS) .

Note: Data for Q1 & Q2 2021 are revised.

APPENDIX

	2021					2022	
Item Description	01	03	03	04	Annual	01	03
Item Description	Q1	Q2	Q3	Q4	Annual	Q1	Q2
Quantity of Passengers (Number)	424,460	565,385	696,841	1,027,772	2,714,458	953,099	422,393
(number)	12 1,100	303,303	000,011		2,721,130		122,000
Volume of Goods/Cargos				53,946			
(Tons)	9,071	27,695	61,062		151,774	32,139	-
Revenue Generated from				1,909,711,127.00			
Passengers (=N=)	892,467,526.00	1,083,851,021.00	1,811,482,421.00		5,697,512,095.00	2,077,836,686.00	598,736,300.00
Revenue Generated from Goods/Cargos (=N=)	18,895,032.00	75,218,590.00	123,687,970.00	96,129,767.00	313,931,359.00	71,769,967.00	86,007,680.00
	18,895,052.00	73,218,390.00	123,087,970.00	11,187,000.00	313,331,333.00	71,709,907.00	80,007,080.00
Other Income Receipts (=N=)	8,052,183.00	4,566,800.00	14,614,200.00		38,420,183.00	57,922,411.00	49,728,630.00
NB: Revised Q1 & Q2 2021 figures							



National Bureau of Statistics Head Office

Plot 762 Independence Avenue, Central Business District, Garki Abuja.

Sunday J. Ichedi Information Desk

Head, Communication & Public Relations Department (C&PRD) Phone: +2348037051701 sjichedi@nigerianstat.gov.ng Moses Mathew Statistical Information Officer

Phone: +2347069071157 matmoses@nigerianstat.gov.ng Nuhu Joseph Waney II Chief of Protocol

Phone: +2348037020063 jwnuhu@nigerianstat.gov.ng



@nbsnigeria



NBSNigeria



nbs_nigeria

