



Report Date: July 2023

Data Source: National Bureau of Statistics (NBS)

CONTENT

Executive Summary ————————————————————————————————————	3
Average PMS Prices Across States ————————————————————————————————————	4
Average PMS Prices Across Zones	5
12-Months Average Prices	6
Methodology —	7
Appendix ————————————————————————————————————	8
Contact —	9

EXECUTIVE SUMMARY


The average retail price paid by consumers for Premium Motor Spirit (Petrol) in June 2023 was N545.83, indicating an increase of 210.31% relative to the value recorded in June 2022 (N175.89). Likewise, comparing the average price value with the previous month (i.e. May 2023), the average retail price increased by 129.23% from N238.11.

On state profile analysis, Taraba state had the highest average retail price for Premium Motor Spirit (Petrol) with N562.86, followed by Yobe with N562.31 and Kano with N561.82. On the other hand, Anambra recorded the lowest average retail price for Premium Motor Spirit (Petrol) with N534.44, followed by Ebonyi with N535.00 and Oyo with N537.43. In addition, analysis by zone showed that the North-East recorded the highest average retail price in June 2023 with N557.03, while the South-West had the lowest with N539.36.

PREMIUM MOTOR SPIRIT (PETROL) PRICE WATCH - JUNE 2023

Average PMS Prices Across States





TARABA

N562.86 ANAMBRA

N534.44

YOBE

N562.31 EBONYI

N535.00

KANO

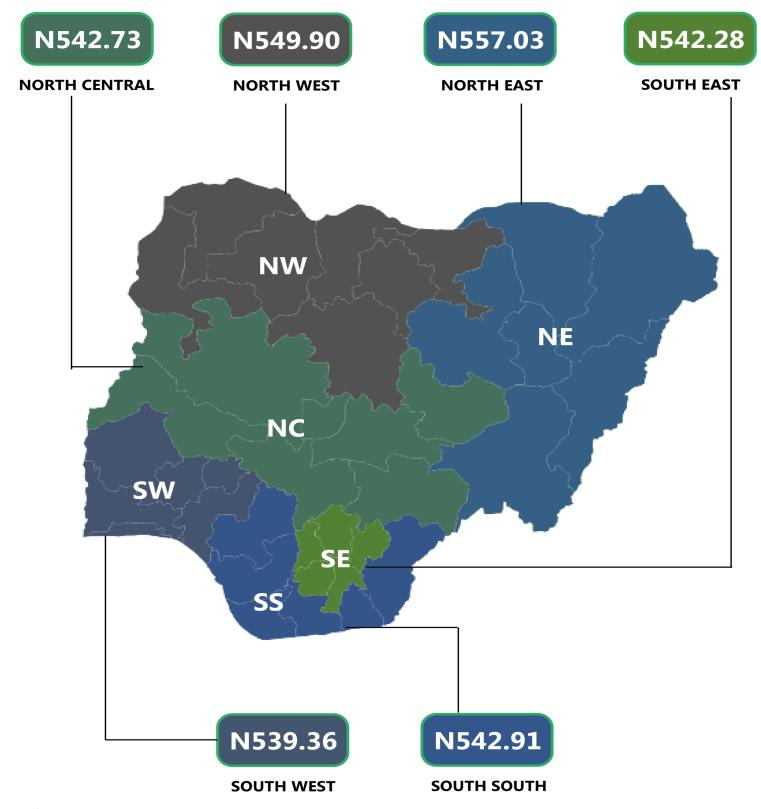
N561.82 OYO

N537.43

PREMIUM MOTOR SPIRIT (PETROL) PRICE WATCH - JUNE 2023

Average PMS Prices Across Zones






PREMIUM MOTOR SPIRIT (PETROL) PRICE WATCH

- JUNE 2023

12 Months Average Prices





METHODOLOGY

Fieldwork is done solely by over 700 NBS Staff in all the States of the federation, supported by supervisors whom internal and external observers monitor.

Fuel Prices are collected across all the 774 local governments across all States and the FCT from over 10,000 respondents and outlets and the estimates reflect the weights derived from estimates of household expenditures on fuel and the actual prices households bought those fuels.

The average prices are reported for each state and the country. The NBS audit team subsequently conducts randomly selected verification of prices recorded.

APPENDIX

PMS JUNE 2023						
	Average of Jun-22 Average	ge of May-23 Avera	ge of Jun-23 MoM	YoY		
NORTH CENTRAL	167.36	208.74	542.73	160.01	224.28	
Abuja	170.00	195.00	539.14	176.48	217.14	
Benue	165.00	208.13	540.00	159.46	227.27	
Kogi	168.30	220.38	550.83	149.94	227.29	
Kwara	166.25	212.50	540.00	154.12	224.81	
Nasarawa	167.00	220.00	540.58	145.72	223.70	
Niger	168.00	201.82	545.56	170.32	224.74	
Plateau	167.00	203.33	543.00	167.05	225.15	
NORTH EAST	182.67	250.63	557.03	122.25	204.94	
Adamawa	190.67	238.89	551.25	130.76	189.12	
Bauchi	180.33	205.56	547.78	166.49	203.76	
Borno	190.33	248.18	557.14	124.49	192.72	
Gombe	185.00	299.77	560.83	87.09	203.15	
Taraba	169.33	295.00	562.86	90.80	232.40	
Yobe	180.33	216.36	562.31	159.89	211.82	
NORTH WEST	180.95	256.35	549.90	114.51	203.89	
Jigawa	170.00	297.50	556.67	87.11	227.45	
Kaduna	190.80	280.00	549.53	96.26	188.01	
Kano	183.57	229.32	561.82	145.00	206.05	
Katsina	180.70	254.29	546.67	114.98	202.53	
Kebbi	165.33	286.40	545.56	90.49	229.97	
Sokoto	195.55	203.67	540.00	165.14	176.15	
Zamfara	180.73	243.27	549.09	125.71	203.82	
SOUTH EAST	180.24	256.64	542.28	111.30	200.86	
Abia	179.67	236.25	552.73	133.96	207.64	
Anambra	177.14	224.29	534.44	138.29	201.70	
Ebonyi	186.67	235.00	535.00	127.66	186.61	
Enugu	178.00	287.67	542.78	88.68	204.93	
Imo	179.74	300.00	546.43	82.14	204.02	
SOUTH SOUTH	171.19	237.64	542.91	128.46	217.15	
Akwa Ibom	176.00	239.00	541.00	126.36	207.39	
Bayelsa	168.29	250.00	540.50	116.20	221.18	
Cross River	178.89	230.00	549.00	138.70	206.89	
Delta	166.58	225.00	542.75	141.22	225.81	
Edo	168.75	231.43	546.60	136.19	223.91	
Rivers	168.61	250.42	537.64	114.70	218.86	
SOUTH WEST	174.26	223.63	539.36	141.18	209.51	
Ekiti	172.00	240.88	539.33	123.90	213.57	
Lagos	171.75	213.89	538.13	151.59	213.32	
Ogun	165.20	212.69	540.91	154.32	227.43	
Ondo	180.21	232.75	540.20	132.09	199.75	
Osun	177.00	226.18	540.13	138.80	205.16	
Оуо	179.39	215.38	537.43	149.52	199.59	
Average	175.89	238.11	545.83	129.23	210.31	



National Bureau of Statistics

Head Office

Plot 762 Independence Avenue, Central Business District, Garki Abuja.

Mr. Wakili I.N.D.

Information Desk

Head, Communication & Public Relations Department (C&PRD) Phone: +2348059170806 idwakili@nigerianstat.gov.ng

Moses Mathew

Statistical Information Officer

Phone: +2347069071157 matmoses@nigerianstat.gov.ng

Nuhu Joseph Waney II

Chief of Protocol

Phone: +2348037020063 jwnuhu@nigerianstat.gov.ng



@nbs_nigeria



NBSNigeria



Nbs_nigeria

