



Report Date: June 2023

Data Source: National Bureau of Statistics (NBS)

CONTENT

Executive Summary ————————————————————————————————————	3
Average PMS Prices Across States ————————————————————————————————————	4
Average PMS Prices Across Zones	5
12-Months Average Prices	6
Methodology ——————	7
Appendix ————————————————————————————————————	8
Contact —	9

EXECUTIVE SUMMARY


The average retail price paid by consumers for Premium Motor Spirit (Petrol) in May 2023 was N238.11, indicating an increase of 37.57% relative to the value recorded in May 2022 (N173.08). Likewise, comparing the average price value with the previous month (i.e. April 2023), the average retail price decreased by 6.28% from N254.06.

On state profile analysis, Imo state had the highest average retail price for Premium Motor Spirit (Petrol) with N300.00, followed by Gombe with N299.77 and Jigawa with N297.50. On the other hand, Abuja recorded the lowest average retail price for Premium Motor Spirit (Petrol) with N195.00, followed by Niger with N201.82 and Plateau with N203.33. In addition, analysis by zone showed that the South-East recorded the highest average retail price in May 2023 with N256.64, while the North-Central had the lowest with N208.74.

PREMIUM MOTOR SPIRIT (PETROL) PRICE WATCH - MAY 2023

Average PMS Prices Across States





STATES WITH THE HIGHEST AVERAGE STATES WITH THE LOWEST AVERAGE **PRICES PRICES** N300.00 N195.00 **ABUJA** IMO N201.82 N299.77 **NIGER GOMBE** N297.50 N203.33



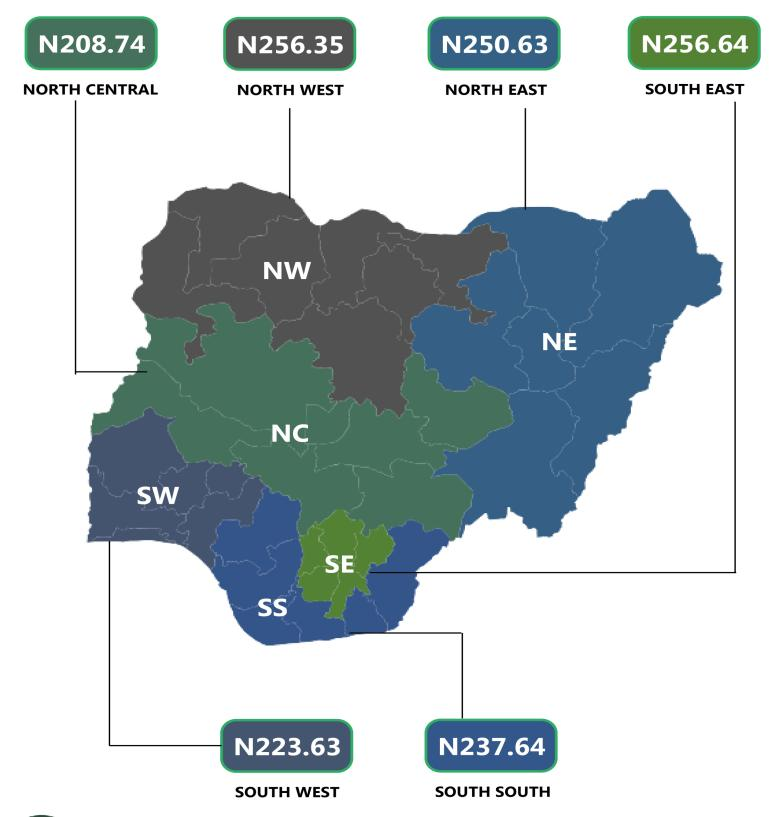
JIGAWA

PLATEAU →

PREMIUM MOTOR SPIRIT (PETROL) PRICE WATCH - MAY 2023

Average PMS Prices Across Zones



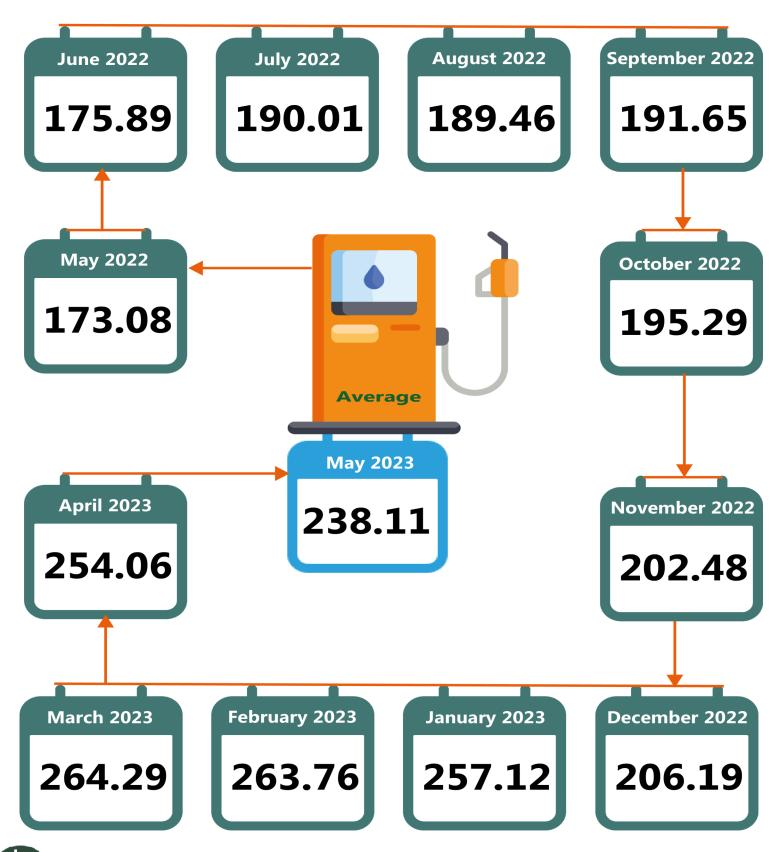


PREMIUM MOTOR SPIRIT (PETROL) PRICE WATCH

- MAY 2023

12 Months Average Prices





METHODOLOGY

Fieldwork is done solely by over 700 NBS Staff in all the States of the federation, supported by supervisors whom internal and external observers monitor.

Fuel Prices are collected across all the 774 local governments across all States and the FCT from over 10,000 respondents and outlets and the estimates reflect the weights derived from estimates of household expenditures on fuel and the actual prices households bought those fuels.

The average prices are reported for each state and the country. The NBS audit team subsequently conducts randomly selected verification of prices recorded.

APPENDIX

PETROL/PREMIUM MOTOR SPIRIT AVERAGE PRICES PER LITRE

	Average of May-22	Average of Apr-23 A	verage of May-23	MoM	YoY
NORTH CENTRAL	168.20	208.88	208.74	-0.07	24.10
Abuja	172.60	220.45	195.00	-11.54	12.98
Benue	165.50	198.13	208.13	5.05	25.76
Kogi	168.00	206.11	220.38	6.93	31.18
Kwara	169.29	212.00	212.50	0.24	25.53
Nasarawa	168.18	207.50	220.00	6.02	30.81
Niger	166.36	208.00	201.82	-2.97	21.31
Plateau	167.50	210.00	203.33	-3.17	21.39
NORTH EAST	168.29	277.85	250.63	-9.80	48.92
Adamawa	166.40	291.25	238.89	-17.98	43.56
Bauchi	165.71	256.25	205.56	-19.78	24.04
Borno	167.42	289.09	248.18	-14.15	48.24
Gombe	166.50	300.51	299.77	-0.25	80.04
Taraba	178.36	320.00	295.00	-7.81	65.39
Yobe	165.36	210.00	216.36	3.03	30.85
NORTH WEST	174.04	263.72	256.35	-2.79	47.29
Jigawa	176.43	305.00	297.50	-2.46	68.62
Kaduna	183.25	262.31	280.00	6.74	52.80
Kano	175.00	273.33	229.32	-16.10	31.04
Katsina	178.08	295.44	254.29	-13.93	42.80
Kebbi	170.00	247.20	286.40	15.86	68.47
Sokoto	168.55	195.00	203.67	4.44	20.83
Zamfara	167.00	267.73	243.27	-9.13	45.67
SOUTH EAST	186.24	291.15	256.64	-11.85	37.80
Abia	193.20	284.29	236.25	-16.90	22.28
Anambra	181.33	271.82	224.29	-17.49	23.69
Ebonyi	185.63	291.43	235.00	-19.36	26.60
Enugu	182.79	297.65	287.67	-3.35	57.38
Imo	188.24	310.55	300.00	-3.40	59.38
SOUTH SOUTH	176.07	270.23	237.64	-12.06	34.97
Akwa Ibom	180.75	295.88	239.00	-19.22	32.23
Bayelsa	167.08	282.50	250.00	-11.50	49.63
Cross River	187.65	267.22	230.00	-13.93	22.57
Delta	169.91	241.67	225.00	-6.90	32.42
Edo	176.83	251.88	231.43	-8.12	30.87
Rivers	174.19	282.22	250.42	-11.27	43.76
SOUTH WEST	168.48	224.62	223.63	-0.44	32.74
Ekiti	171.54	232.50	240.88	3.61	40.42
Lagos	168.24	207.71	213.89	2.97	27.14
Ogun	165.00	227.69	212.69	-6.59	28.90
Ondo	167.36	231.06	232.75	0.73	39.07
Osun	167.86	231.67	226.18	-2.37	34.75
Oyo	170.88	217.06	215.38	-0.77	26.04
Average	173.08	254.06	238.11	-6.28	37.57



National Bureau of Statistics

Head Office

Plot 762 Independence Avenue, Central Business District, Garki Abuja.

Mr. Wakili I.N.D.

Information Desk

Head, Communication & Public Relations Department (C&PRD) Phone: +2348059170806 idwakili@nigerianstat.gov.ng

Moses Mathew

Statistical Information Officer

Phone: +2347069071157 matmoses@nigerianstat.gov.ng

Nuhu Joseph Waney II

Chief of Protocol

Phone: +2348037020063 jwnuhu@nigerianstat.gov.ng



@nbs_nigeria



NBSNigeria



Nbs_nigeria

