

Premium Motor Spirit (Petrol) Price Watch

(MARCH 2021)

Report Date: April 2021

Data Source: National Bureau of Statistics (NBS)

CONTENTS

Executive Summary	1
Average PMS Prices Across States	2
Average PMS Prices Across Zones	3
12 Months Average Prices	4
Appendix - Tables	5
Methodology ·····	6
Acknowledgment and Contact	7

EXECUTIVE SUMMARY

Average price paid by consumers for premium motor spirit (petrol) increased by 18.76% year-on-year and month-on-month by 3.87% to N172.68 in March 2021 from N166.24 in February 2021.


States with the highest average price of premium motor spirit (petrol) were Lagos (N200.87), Ebonyi (N184.17) and Niger (N183.50).

States with the lowest average price of premium motor spirit (petrol) were Adamawa (N162.91), Taraba (N162.67) and Bauchi (N164.00).

PREMIUM MOTOR SPIRIT (PETROL) PRICE WATCH - MARCH 2021







STATES WITH THE HIGHEST AVERAGE PRICES IN MARCH 2021

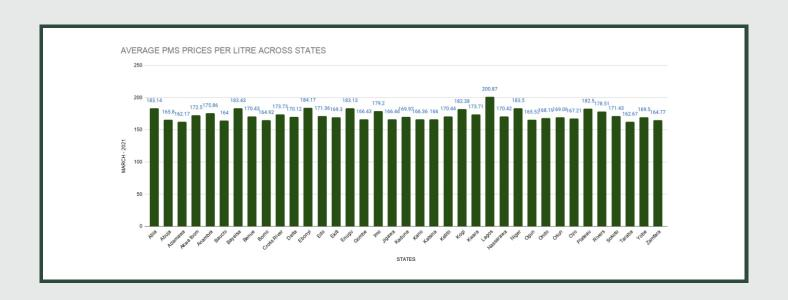


	Mar-21	YoY%	MoM%
LAGOS	200.87	38.66	22.48
EBONYI	184.17	26.58	10.66
NIGER	183.50	25.47	11.09

STATES WITH THE LOWEST AVERAGE PRICES IN MARCH 2021




	Mar-21	YoY%	MoM%
ADAMAWA	162.17	11.07	-1.72
TARABA	162.67	11.67	-0.38
BAUCHI	164.00	12.88	0.31

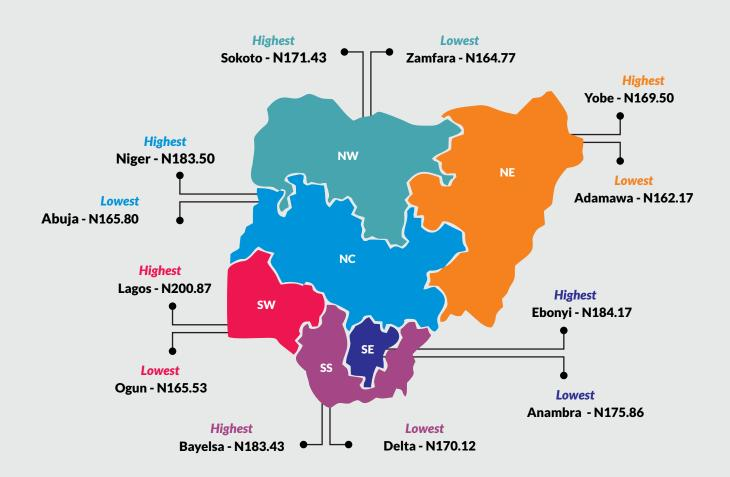


PREMIUM MOTOR SPIRIT (PETROL) PRICE WATCH - MARCH 2021









PREMIUM MOTOR SPIRIT (PETROL) PRICE WATCH - MARCH 2021

12 Months Average Prices



0 Apri	il 2020
Average	130.84
YoY	-10.34
MoM	-10.01

() May	2020
Average	129.67
YoY	-10.59
МоМ	-0.89

June	e 2020
Average	128.88
YoY	-11.33
МоМ	-0.61

July	2020
Average	143.63
YoY	-0.97
MoM	11.44

March 2020	
Average	145.40
YoY	0.05
МоМ	-0.01



August 2020	
Average	148.78
YoY	2.26
MoM	3.59

February 2021	
Average	166.24
YoY	14.32
МоМ	1.31

Marc	h 2021
Average	172.68
YoY	18.76
МоМ	3.87

0 Septem	ober 2020
Average	161.06
YoY	10.67
МоМ	8.26

Janua	ry 2021
Average	164.09
YoY	12.88
МоМ	-0.97

0 Decem	ber 2020
Average	165.70
YoY	14.00
МоМ	-0.94

Novem	ber 2020
Average	167.27
YoY	14.62
МоМ	3.79

Octob	er 2020
Average	161.17
YoY	10.79
МоМ	0.07

AVERAGE PETROL/PREMIUM MOTOR SPIRIT

																																								_						
PRICES PER L																																													on Year %. M	ionth on Month %.
State	Jan-16																														Oct-19 Nov											Dec-20 Ja				
Abia	129.3			151.9 14																											147.09 150															
Abuja	99.6	145.0			5.0 14				4.00 144.0			0.00 145.0			-	144.50			44.00			144.95		14.50 1		144.00					- 10101			3.67 145.00					147.20 160.2					3.50 13.81		.31
Adamawa	93.5	153.3				0.0 144			6.67 145.0			0.00 150.0			3 150.11					150.83 1		145.00 14				145.44					144.70 149			5.67 146.00		130.67		45.00 1		.3 161.00				5.00 12.50		0.75
Akwa Ibom	120			149.4 14					6.00 150.3			1.25 183.8			0 159.44																144.82 143					125.67			149.09 162.6			166.62 16		7.11 14.64		.58
Anambra	119.8	148.0				7.1 14			5.71 145.8			1.67 183.6			150.87																146.15 145											164.33 16		6.80 15.20	_	.92
Bauchi	117.3	147.8				5.4 145																									144.00 148												_	3.50 12.21		.08
Bayelsa	96.1		159.1	20010		5.0 144			7.08 150.5	41.61		7.14 206.8										150.00 14									146.69 146											166.07 16	0100 10	B.55 15.90		.81
Benue	121.7		155.0			9.1 143			0.83 145.5			3.33 155.0			5 160.31																146.75 144													3.29 11.63		.24
Borno	96.4	151.0		160.0 15					5.23 147.0			5.48 200.2													46.27 146.82						145.56 141											164.82 16		5.82 13.38		.36
Cross River	115.2	148.1				5.0 143			8.40 145.0			5.38 187.6			0 151.58										46.50 147.41						146.94 150									162.88		20000		B.06 14.71		.03
Delta	98.5	145.0			5.8 14				5.00 145.8			2.65 170.7																			146.58 147											166.35 16		3.50 12.57).77
Ebonyi	132.1	152.1				7.9 144			8.57 148.5			0.65 178.3			6 146.14																145.43 146											168.56 16		6.43 14.29		.17
Edo	100.3	149.6				15.0 144			5.06 145.7																						144.46 144													3.54 12.79		.52
Ekiti	106.1	2 1010	145.0	2 1010		5.0 144			3.73 146.1																						145.60 144											200011 20		4.31 13.31		.29
Enugu	128.3								7.17 145.0			3.12 163.8		.3 148.9		153.05				146.52 1		145.24 14				143.55					145.94 148			1.50 145.38		125.00		44.80 1		.7 160.95				3.94 13.45		1.08
Gombe	99.9	145.0		172.5 16	7.5 15	2.7 144	4.0 14		4.80 145.0		00 157	7.73 153.5	50 154.1	.3 154.4	153.67							150.20 14		14.63 1		141.08					144.40 145					133.17		42.57 1	146.43 160.6	7 161.67	170.00	165.29 16	5.83 16	5.33 13.69		0.30
Imo	131	149.5				7.4 143			7.75 144.4			2.92 200.8		6 149.4		149.77				145.43 1											146.31 148							45.00 1		8 161.61				8.64 16.30		.00
Jigawa	104.7	148.3				5.7 143			3.80 145.5			0.26 150.3			6 154.00																145.45 144								143.41 159.4			165.00 16		3.57 12.81		.07
Kaduna	95.7	153.0			-	5.0 144			4.83 145.0			5.91 165.8								150.75 1											144.69 145											155.00 16		5.00 13.63		.98
Kano	99.1	145.0				15.0 144																									145.35 145													B.77 15.71	. 2	.97
Katsina	95.5		145.8		0.3 14	5.0 144	4.4 14		3.73 144.0		.00 209	9.32 160.3	15 156.6	7 147.8	3 144.82	144.95	144.00					144.31 14									145.00 144								156.4	160.25	166.20	160.25 16	3.25 16	3.25 12.56	. 0	.00
Kebbi	117.1		160.5			5.0 145			8.55 145.0			1.33 200.2		5 163.7		158.24				155.24 1											146.21 148									5 166.50				3.07 18.76		.76
Kogi	127.1	154.0	146.5	148.9 14	8.9 14	6.7 144	4.6 14		6.67 145.0			2.83 194.8		160.7	9 159.17	150.91		150.13 1							46.09 147.88						145.44 145					133.07	135.38 14	43.22 1	146.38 165.7	1 162.86	165.15	167.21 16	4.50 17	5.82 21.10) 6	.88
Kwara	112.6		100	153.0 14	5.5 14	5.9 145	5.0 14		5.75 145.0		.00 206	5.18 156.2	25 160.0	0 145.0	0 145.73	145.83				150.89 1		146.11 14									146.14 146					124.88	123.86	40.50 1	149.50 164.8	162.50	172.33	172.43 16	4.00 16	6.14 14.72	1	.31
Lagos	91.1	147.5			-	5.3 143			4.33 144.3			1.43 145.0													45.00 145.00						145.00 145					125.29		43.00 1		159.88		163.25 16		4.00 13.32	! 2	.02
Nassarawa	120.5		149.7			9.4 143			5.67 144.0									146.23 1													145.50 145													3.08 12.40		0.71
Niger	112.3	149.4		2 1010		18.4			5.00 145.5																						145.60 146											166.38 16	2.75 16	5.18 12.70) 1	.49
Ogun	92.5	144.9	145.0	145.0 14	5.0 14	5.0 143	3.5 14	2.9 14	4.56 144.7	3 168.	.00 203	3.25 147.0	06 169.4	145.3	146.94	147.19	147.19	146.13 1	48.05	144.87 1											145.00 145			5.08 144.82	126.67	125.00	124.38	40.30 1	149.40 160.9	1 160.75	167.55	163.73 16	3.78 16	4.85 13.63	0	.65
Ondo	120.1	146.3				15.0 143			5.59 144.9			7.38 187.0			5 145.33					145.32 1											145.05 145								149.43 161.0					3.94 12.29	0	.50
Osun	100.5	145.0				5.0 145			4.47 144.3			3.89 154.3			145.00																145.00 144					126.78		43.87 1		7 159.69	167.73	166.07 16	2.63 16	2.91 12.26		.17
Оур	91.5	145.7				6.1 143			4.31 145.1			7.17 165.0			.1 145.00							145.56 15									145.21 144					126.25		43.50 1		.2 159.80				6.90 15.04		.28
Plateau	147.5	149.6			-	5.8 146			5.11 143.6			1.23 174.5																			146.00 145								150.38 159.4			167.60 16		3.00 18.67		.76
Rivers	102.5	151.3				6.0 145			5.35 147.0									145.00 1													145.26 145													6.53 14.85	_	.03
Sokoto	110.5	152.9				5.0 145			6.00 145.8			5.83 180.3													45.83 145.71						145.71 145											165.00 16		5.00 13.30		0.24
Taraba	120.7			162.0 15					5.00 146.6			1.44 201.2			0 153.89				52.86			150.27 15									145.50 145							43.70 1	153.67 166.4	3 162.86	166.88	165.25 16	3.75 16	3.29 12.61		0.28
Yobe	96.8		158.3			0.0 145			2.50 145.7						.7 153.33		_			146.25 1											146.20 145							43.09 1		163.58	166.22			4.27 13.13		.69
Zamfara	91.6	147.0	2 1010	2 1010			O11		4.94 144.7			9.12 155.0			.4 154.12	147.72	147.72					(10100 X			44.39 144.43				211100	144.94	211100 210	72 144.56	144.85 14	5.48 145.35	134.88	130.64	131.03 14	43.46 1	147.90 157.9	0 159.55	161.73	AOEIOX X	0100 10	5.00 13.42		.00
AVERAGE	109.60	149.39	149.87	150.69 15	0.28 14	8.21 144	4.43 14	4.52 14	5.99 145.6	0 171.	.79 190.	0.87 172.4	163.3	9 151.4	0 150.17	148.09	146.82	146.90 1	47.33	147.23 1					45.32 145.92				145.48	145.53	145.48 145.	94 145.35	145.37 14	.41 145.40	130.84	129.67	28.88 14	43.63 1	48.78 161.0	6 161.17	167.27	165.70 16	4.09 16	5.24 14.32	! 1	.31
Year on Year	5.70												9.37	1.02	-0.35	-1.46	-0.94	1.71 1	.95	0.85 1	27	15.14 -2	3.67 -1	5.75 -:	11.06 -3.61	-3.42	-1.84	-1.22	-0.96	-1.22	-1.19 -1.0	-0.29	-0.23 0.0	8 0.05	-10.34	-10.59 -	11.33 -0).97 2	2.26 10.67	10.79	14.62	14.00 12	.88 14	.32		
Month on Month	-8.40		0.32	0.55 -0	.27 -1	.38 -2.5	.55 0.0	06 1.0	02 -0.27	17.9	98 11.1	11 -9.65	-5.26	-7.34	-0.81	-1.38	-0.86	0.06	.29 -	0.07 0	.16	1.14 -0	.05 -0	.28 0	.02 0.41	-0.61	0.22	-0.23	0.31	0.03	-0.04 0.32	-0.41	0.01 0.0	3 -0.01	-10.01	-0.89 -	0.61 11	1.44 3	8.59 8.26	0.07	3.79	-0.94 -0	.97 1.3	1		
	-	+					_			_			_	-	_	+								-+		-	+	+		-		_	-			-					-	+	_		_	
STATES WITH THE H	IIGHEST AVER	AGE PRICES		-			-							_	_	1 -		 	\rightarrow	- +		- +		_			1	+							+	1 1	-	\rightarrow		\dashv	+	+	-		-	
Abia	180	00																																												
Kogi	175.	82																									1																			
Kebbi	173.	07																						\Box																						
STATES WITH THE D	OWEST AVERA	GE PRICES						-		+			-		_	+		-	-	-			-	-		+	+-	+	-	-	+ +	-	_	_	+	1				-	+	+ +				
Katsina	163.	25																																												
Nasarawa	163.	00											-1-			+		-	-1		-		_				_						+			+		— [+	+			-	
Osun	162.	91															ь		!				L																							

METHODOLOGY

Field work is done solely by over 700 NBS Staff in all States of the federation supported by supervisors who are monitored by internal and external observers.

Fuel Prices are collected across all the 774 local governments across all States and the FCT from over 10,000 respondents and locations and reflect actual prices households state they actually bought those fuels together with the prices reportedly sold by the fuel suppliers.

The average of all these prices is then reported for each state and the average for the country is the average for the state.

NBS audit team subsequently conducts randomly selected verification of prices recorded.

ACKNOWLEDGEMENTS/CONTACTS

Acknowledgements

We acknowledge our technical partners, Proshare in the design, concept and production of this publication.



Contact Us

@nigerianstat

- **f** NBSNigeria
- www.nigerianstat.gov.ng

- Head Office Address

 Plot 762, Independence Avenue, Central Business District, FCT, Abuja Nigeria.
- +234 803 386 5388
- feedback@nigerianstat.gov.ng