Pension Asset and Membership Data

(Q1 – Q3 2017)

Report Date: November 2017

Data Source: National Bureau of Statistics / National Pension Commission



Contents

Executive Summary	
Pension Asset and Membership Data Q1 – Q3 2017	
RSA Membership – Q3 2017	
Public	
Private	
Total	
Summary of Pension Fund Assets - Q1 2017	
Approved Existing Scheme	е
Closed Pension Fund Administrators	
RSA Active Fund	
RSA Retiree Fund	
Total Pension Fund Assets	
Summary of Pension Fund Assets – Q2 2017	
Approved Existing Scheme	е
Closed Pension Fund Administrators	
RSA Active Fund	
RSA Retiree Fund	
Total Pension Fund Assets	
Weight	
Summary of Pension Fund Assets – Q3 2017	
Approved Existing Scheme	е
Closed Pension Fund Administrators	
RSA Active Fund	
RSA Retiree Fund	
Total Pension Fund Assets	

·····Weight·····

Appendix

Methodology

Acknowledgment and Contact

Executive Summary

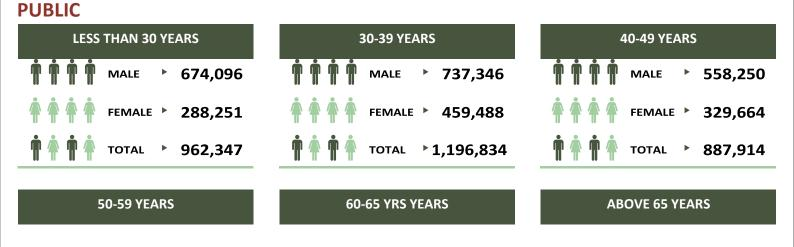
The Pension Asset and RSA Membership Data Q1 – Q3 2017 reflected that 7,710,564 workers are registered under the pension scheme compared to 7,589,936 590 registered workers in Q2 2017 while the Pension Fund Asset under Management as at Q3 2017 stood at N7,164mln as against N6,832mln in Q2 2017.

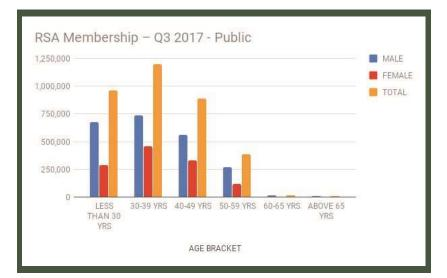
FGN Bonds has the highest weight percentage of 54.09% of the total pension fund assets and closely followed by treasury bills with 17.73% weight and domestic ordinary Shares with 8.66% weight while infrastructure funds has the least with 0.07% weight.

Participants within the age distribution below 40years have the highest percentage composition closely followed by participants less than 30 years and within the age bracket of 40-49 years while participants above 60years has the least percentage composition.

RSA Membership – Q3 2017





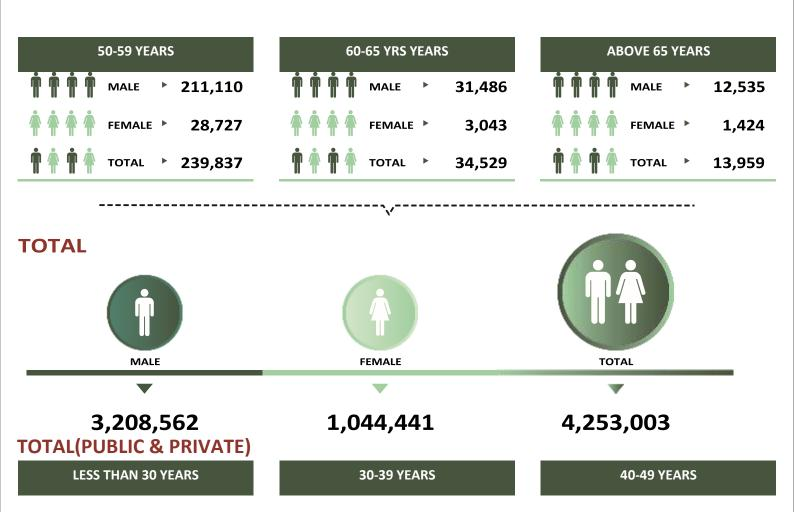


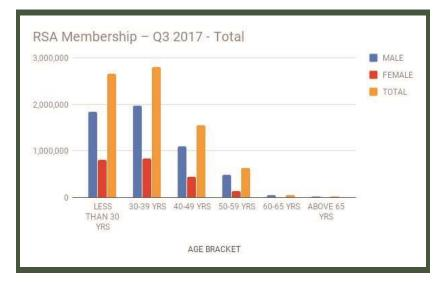
Pension Asset and Membership Data Q1 – Q3 2017					
RSA Membership – Q3 2017					
• • • • • • • • • • • • • • • • • • •	• • • • • 14,158	₩ ₩ ₩ MALE ► 5,942			
* * * * FEMALE ► 115,682	• • • • • FEMALE ► 2,244				
🛉 🛉 🛉 тотаl 🕨 386,924	🛉 🛉 🛉 тотаl 🕨 16,402	¶ 🛉 🛉 тотаl ► 7,140			
TOTAL	·				
		M A			
MALE	FEMALE	TOTAL			
•					
2,261,034	1,196,527	3 ,457,561			
	1,196,527 30-39 YEARS	3,457,561 40-49 YEARS			
2,261,034 PRIVATE					
2,261,034 PRIVATE LESS THAN 30 YEARS	30-39 YEARS	40-49 YEARS			
2,261,034 PRIVATE LESS THAN 30 YEARS MALE > 1,169,631	30-39 YEARS	40-49 YEARS			
2,261,034 PRIVATE LESS THAN 30 YEARS MALE 1,169,631 FEMALE 522,514	30-39 YEARS MALE ► 1,236,665 FEMALE ► 372,775	40-49 YEARS			
Less than 30 years Male 1,169,631 Male 522,514 Male 522,514 Male 1,692,145	30-39 YEARS	40-49 YEARS 40-49 YEARS 40-49 YEARS MALE > 547,135 FEMALE > 115,958			
Less than 30 years Male 1,169,631 Male 522,514 Male 522,514 Male 1,692,145	30-39 YEARS MALE ► 1,236,665 FEMALE ► 372,775	40-49 YEARS • • • • 547,135 • • • • • 547,135 • • • • • 115,958 • • • • • • 663,093 • • • • • • • • • • • • • • • • • • •			
LESS THAN 30 YEARS IESS THAN 30 YEARS IESS THAN 20 YEARS	30-39 YEARS	40-49 YEARS • • • • • 547,135 • • • • • • 547,135 • • • • • • 115,958 • • • • • • 663,093			
LESS THAN 30 YEARS IESS THAN 30 YEARS Image: Image	30-39 YEARS	40-49 YEARS • • • • 547,135 • • • • • • 547,135 • • • • • • 115,958 • • • • • • 663,093 • • • • • • • • • • • • • • • • • • •			
Less than 30 years Imale 1,169,631 Imale 522,514 Imale 1,692,145	30-39 YEARS	40-49 YEARS • • • • 547,135 • • • • • • 547,135 • • • • • • 115,958 • • • • • • 663,093 • • • • • • • • • • • • • • • • • • •			
Less than so years Iss than years Iss than years	30-39 YEARS	40-49 YEARS • • • • 547,135 • • • • • • 547,135 • • • • • • 115,958 • • • • • • 663,093 • • • • • • • • • • • • • • • • • • •			

AGE BRACKET

RSA Membership – Q3 2017



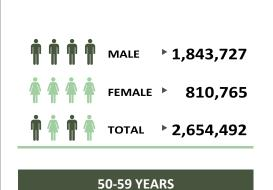




RSA Membership – Q3 2017

482,352

144,409



MALE

FEMALE 🕨

TOTAL • 626,761

† † † †	MALE	▶ 1,974,011
* * * *	FEMALE	▶ 832,263
† † † †	TOTAL	▶ 2,806,274

60-65 YRS YEARS

MALE 🕨

FEMALE 🕨

TOTAL

45,644

5,287

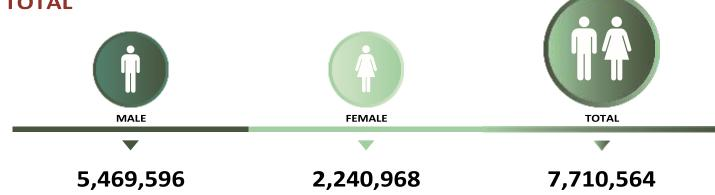
50,931

İ	İ	İ	İ	MALE	▶ 1,105,385
Ť	Ť	Ť	ŧ	FEMALE	▶ 445,622
İ	Å	İ	†	TOTAL	▶ 1,551,007

H

ABOVE 65 YEARS						
Ť	İ	İ	İ	MALE	•	18,477
Ť	Ť	Ť	Ť	FEMALE	•	2,622
İ	Ť	İ	†	TOTAL	•	21,099

TOTAL



Summary of Pension Fund Assets - Q1 2017



AES - Approved Existing Scheme

Pension Asset and Membership Data Q1 – Q3 2017 Summary of Pension Fund Assets - Q1 2017





ASSET CLASS (N' MILLION)



DOMESTIC ORDINARY SHARES



_ _ _ _ _ _

FOREIGN ORDINARY SHARES

_ _ _ _ _ _

N87 998 05

Pension Asset and Membership Data Q1 – Q3 2017


NO 00

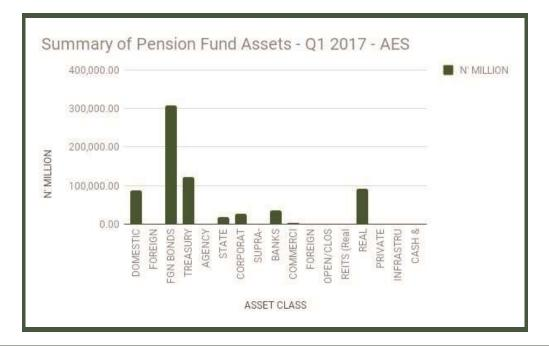
7

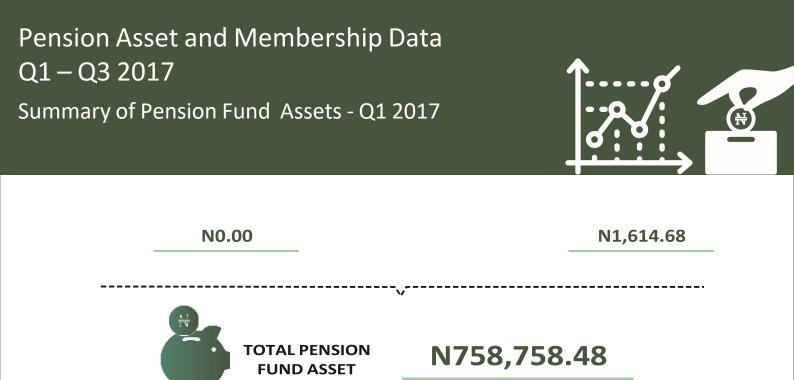
Summary of Pension Fund Assets - Q1 2017



AES - Approved Existing Scheme









Summary of Pension Fund Assets - Q1 2017



CPFA -Closed Pension Fund Administrators

Summary of Pension Fund Assets - Q1 2017





ASSET CLASS (N' MILLION)



DOMESTIC ORDINARY SHARES



_ _ _ _ _ _

FOREIGN ORDINARY SHARES

1

_ _ _ _ _ _

N56 653 78

Pension Asset and Membership Data Q1 – Q3 2017

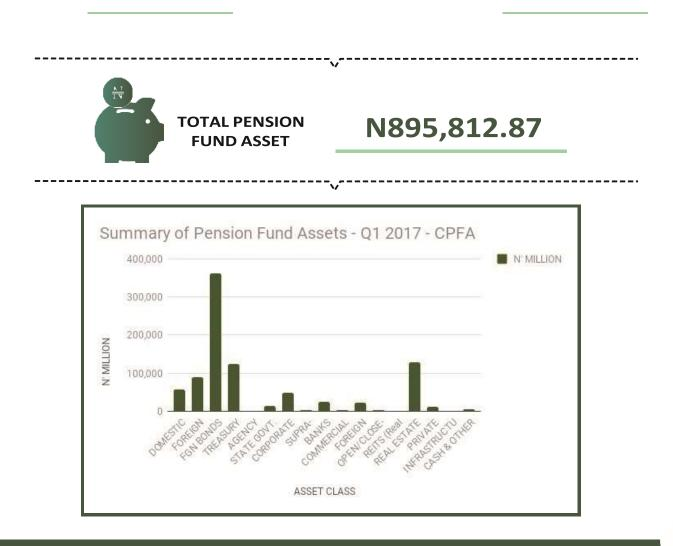
N90 289 68

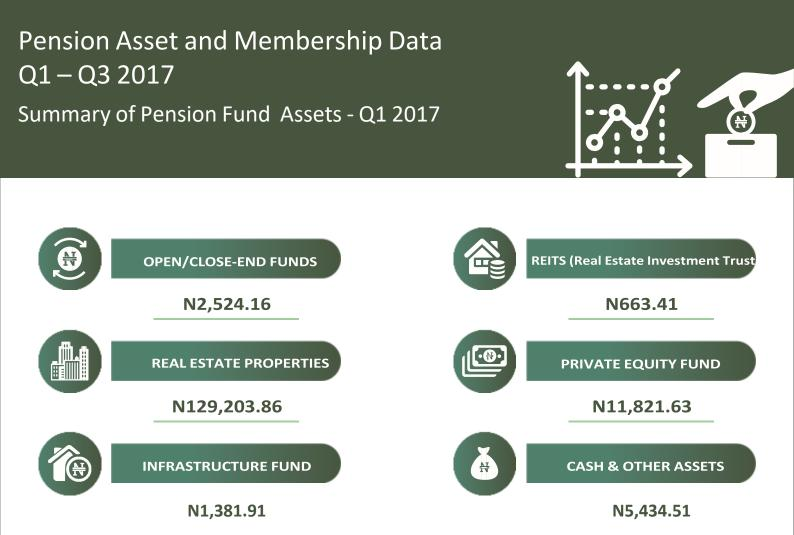
Summary of Pension Fund Assets - Q1 2017



CPFA -Closed Pension Fund Administrators

OTHER FUNDS







Summary of Pension Fund Assets - Q1 2017



RSA Active Fund

Pension Asset and Membership Data Q1 – Q3 2017 Summary of Pension Fund Assets - Q1 2017





ASSET CLASS (N' MILLION)



DOMESTIC ORDINARY SHARES



_ _ _ _ _ _

FOREIGN ORDINARY SHARES

_ _ _ _ _ _

N329 132 06

Pension Asset and Membership Data Q1 – Q3 2017

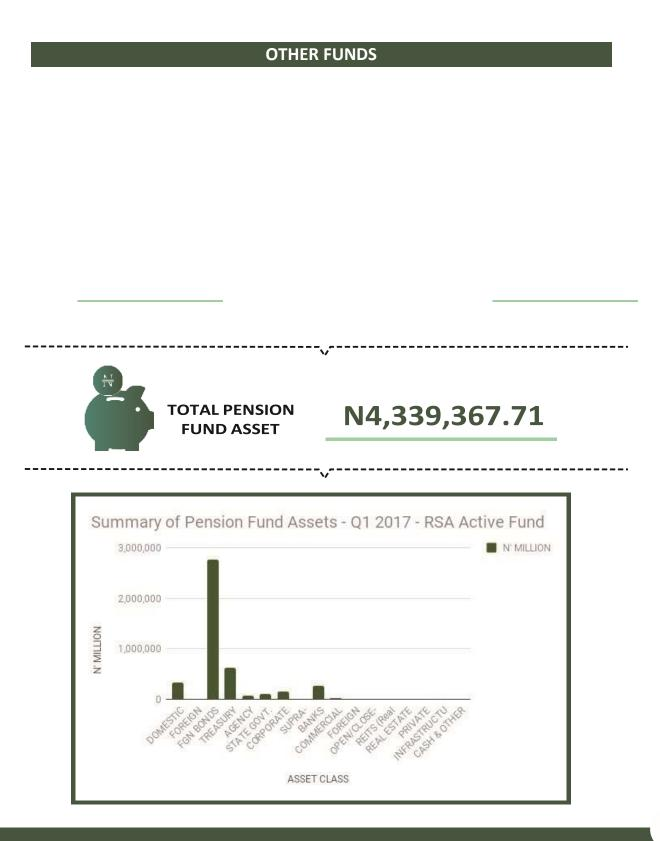
NO 00

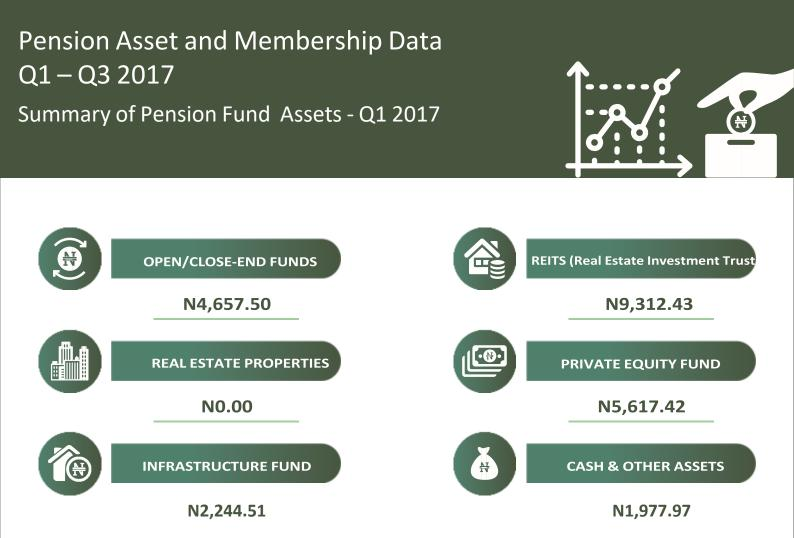
1

Summary of Pension Fund Assets - Q1 2017



RSA Active Fund







Summary of Pension Fund Assets - Q1 2017



RSA Retiree Fund

Pension Asset and Membership Data Q1 – Q3 2017 Summary of Pension Fund Assets - Q1 2017





ASSET CLASS (N' MILLION)



DOMESTIC ORDINARY SHARES



_ _ _ _ _ _

FOREIGN ORDINARY SHARES

_ _ _ _ _ _

N2 354 45

Pension Asset and Membership Data Q1 – Q3 2017

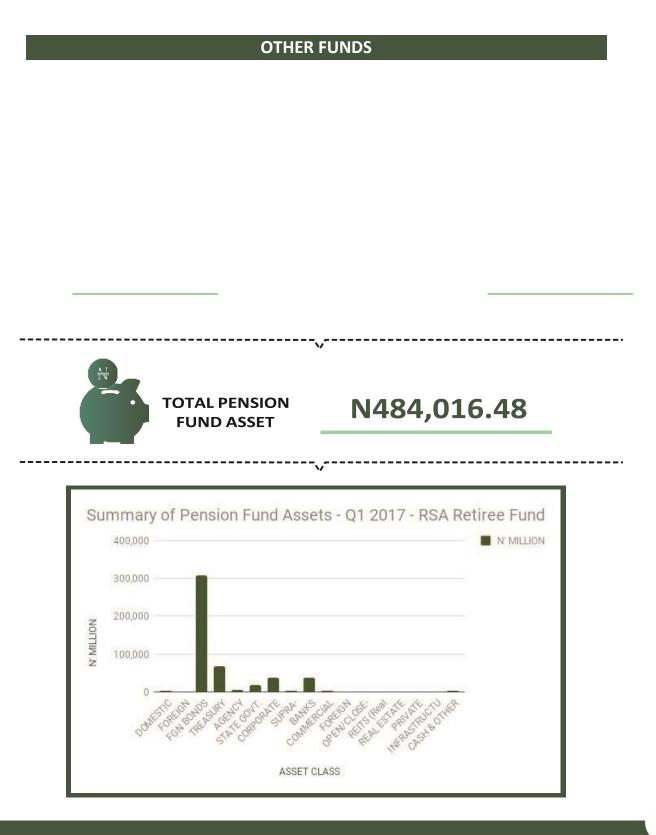
NO 00

1

Summary of Pension Fund Assets - Q1 2017



RSA Retiree Fund







Summary of Pension Fund Assets - Q1 2017



For Pension Fund Assets

Pension Asset and Membership Data Q1 – Q3 2017 Summary of Pension Fund Assets - Q1 2017





ASSET CLASS (N' MILLION)



DOMESTIC ORDINARY SHARES



_ _ _ _ _ _

FOREIGN ORDINARY SHARES

N90 289 68

_ _ _ _ _ _

N476 138 34

Pension Asset and Membership Data Q1 – Q3 2017

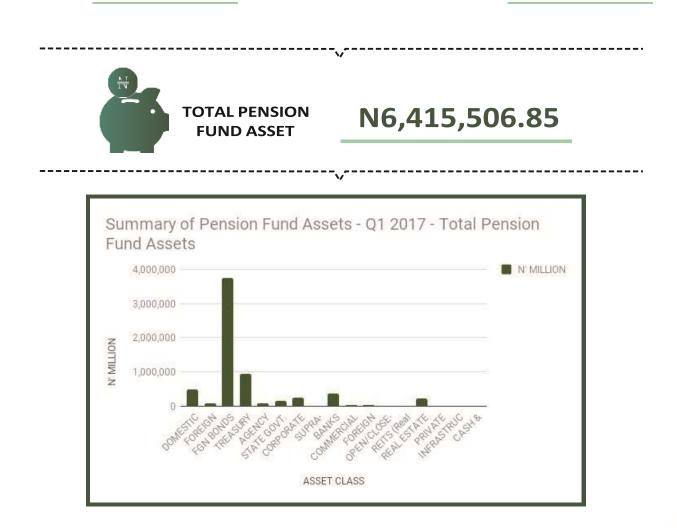
2

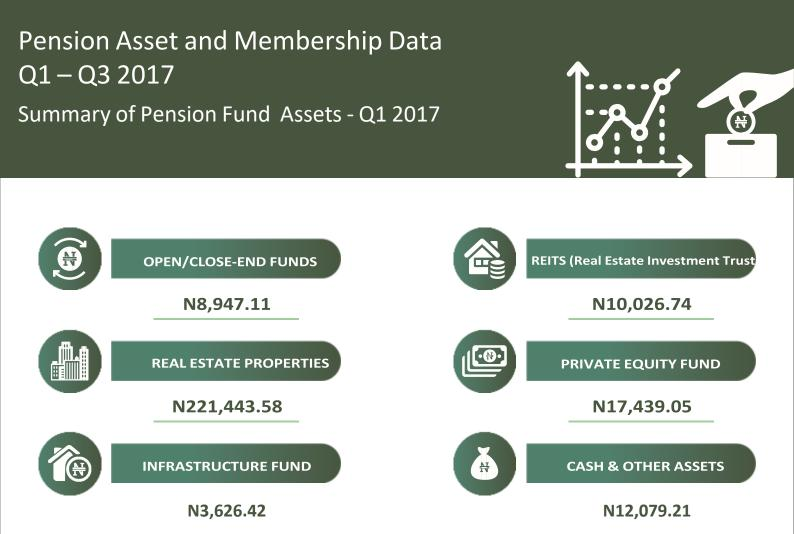
Summary of Pension Fund Assets - Q1 2017



Total Pension Fund Assets

OTHER FUNDS







Summary of Pension Fund Assets - Q1 2017



Weight

Summary of Pension Fund Assets - Q1 2017





_ _ _ _ _ _



FOREIGN ORDINARY SHARES

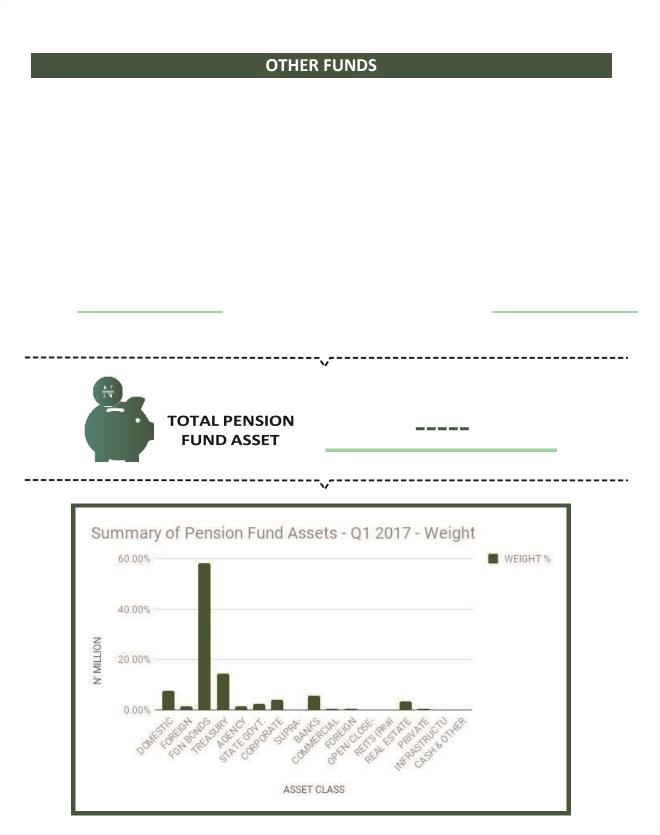
_ _ _ _ _ _

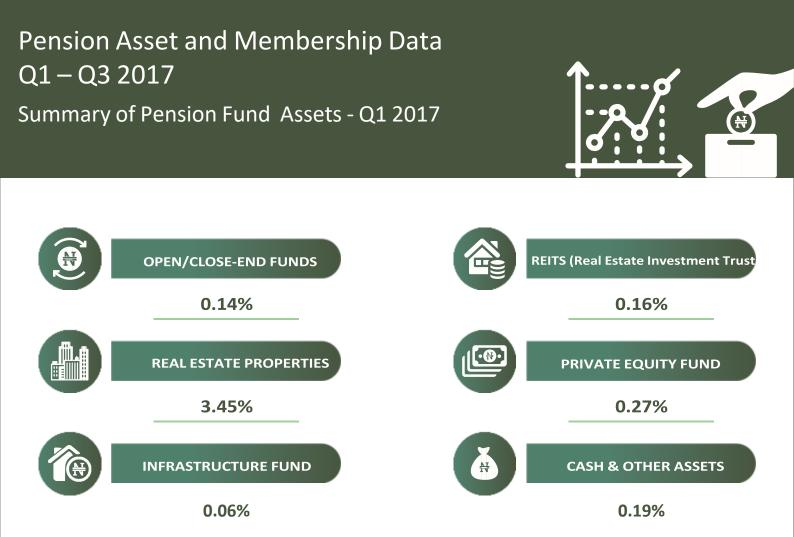
Pension Asset and Membership Data Q1 – Q3 2017

Summary of Pension Fund Assets - Q1 2017



Weight





174

Summary of Pension Fund Assets - Q2 2017



AES - Approved Existing Scheme

Summary of Pension Fund Assets - Q2 2017





ASSET CLASS (N' MILLION)



DOMESTIC ORDINARY SHARES



_ _ _ _ _ _

FOREIGN ORDINARY SHARES

_ _ _ _ _ _

N90 976 79

Pension Asset and Membership Data Q1 – Q3 2017

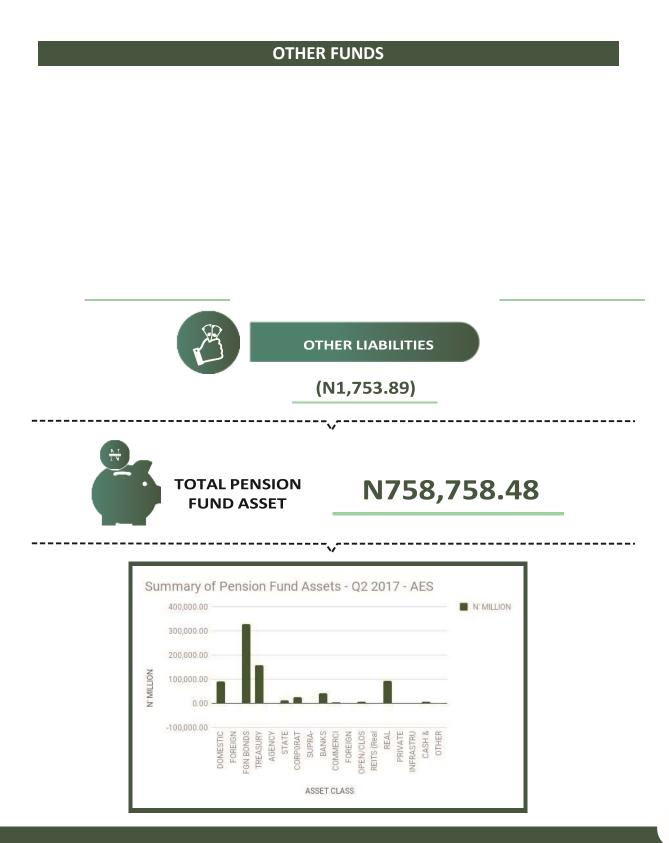
NO.00

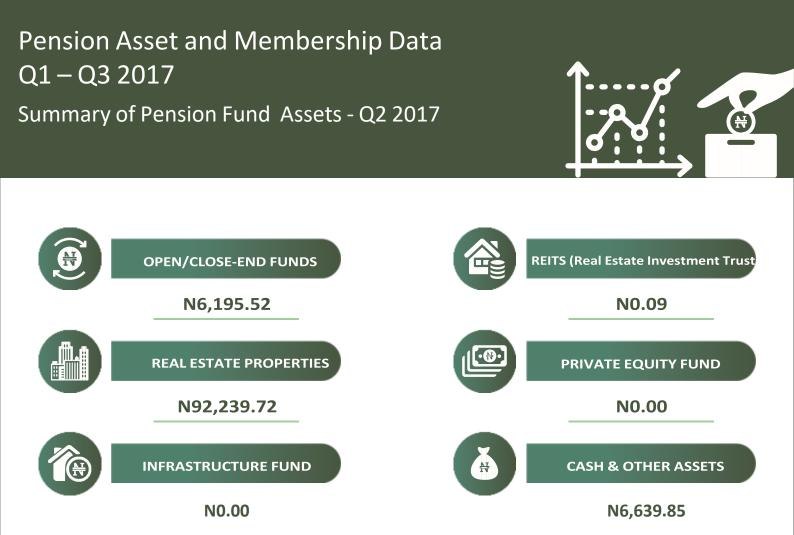
3

Summary of Pension Fund Assets - Q2 2017



AES - Approved Existing Scheme







Summary of Pension Fund Assets - Q2 2017



CPFA -Closed Pension Fund Administrators

Summary of Pension Fund Assets - Q2 2017





ASSET CLASS (N' MILLION)



DOMESTIC ORDINARY SHARES



_ _ _ _ _ _

FOREIGN ORDINARY SHARES

3

_ _ _ _ _ _

N70 853 10

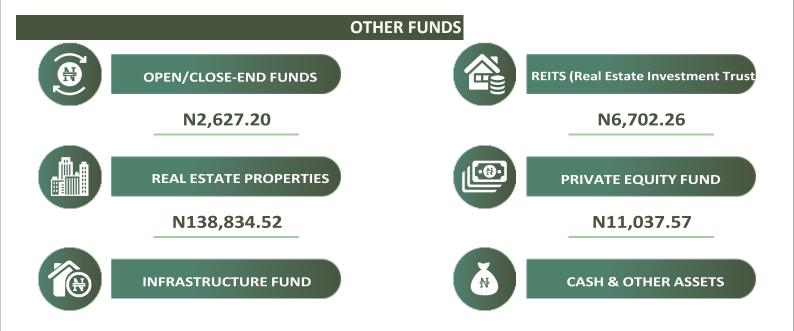
Pension Asset and Membership Data Q1 – Q3 2017

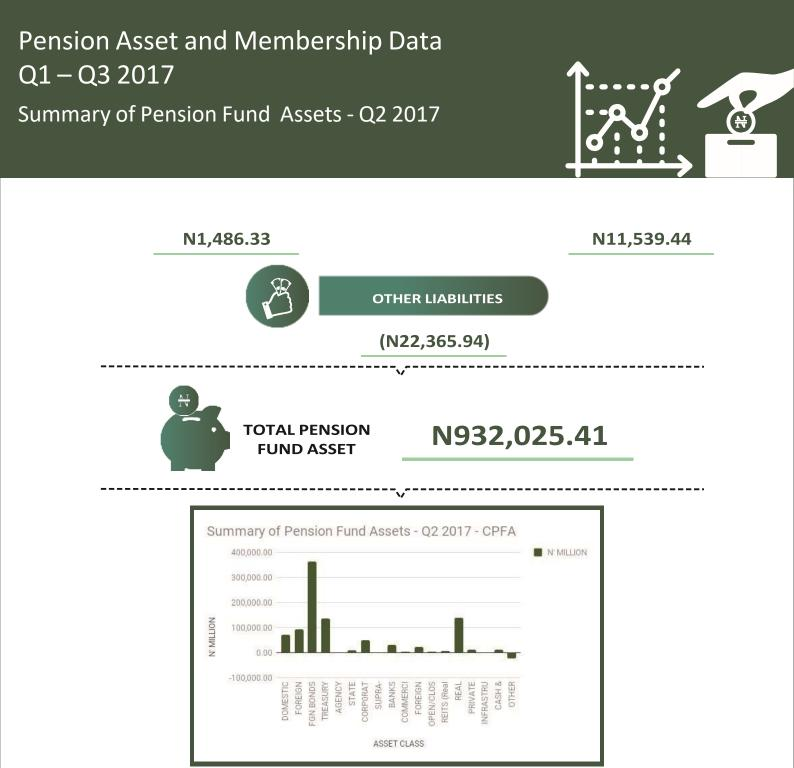
N94.031.31

Summary of Pension Fund Assets - Q2 2017



CPFA -Closed Pension Fund Administrators





_ _ _ _ _ _



Pension Asset and Membership Data Q1 – Q3 2017

_ _ _ _ _ _

Summary of Pension Fund Assets - Q2 2017



RSA Active Fund

Summary of Pension Fund Assets - Q2 2017





ASSET CLASS (N' MILLION)



DOMESTIC ORDINARY SHARES



_ _ _ _ _ _

FOREIGN ORDINARY SHARES

_ _ _ _ _ _

N418 686 06

Pension Asset and Membership Data Q1 – Q3 2017

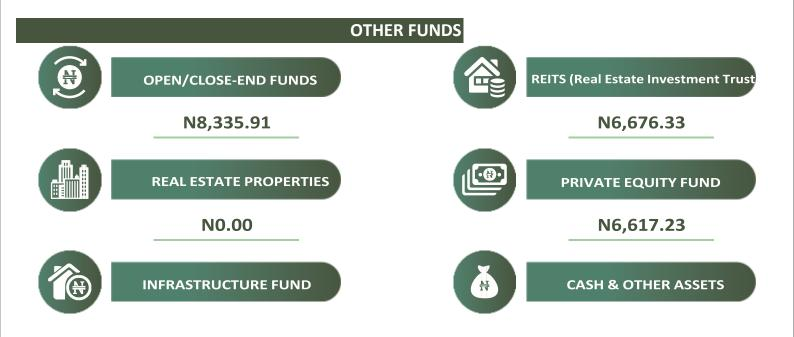
NO.00

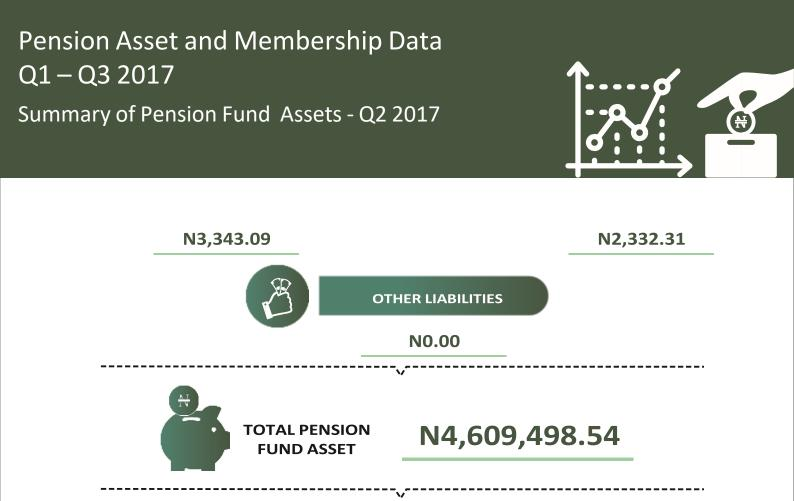
_____3

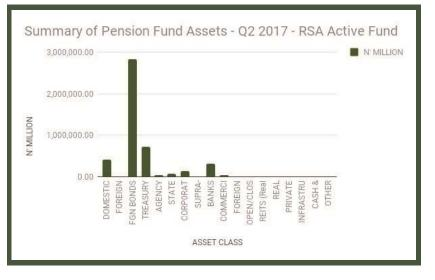
Summary of Pension Fund Assets - Q2 2017



RSA Active Fund







_ _ _ _ _ _

- ⁻⁻ -

_ _ _ _ _ _

Summary of Pension Fund Assets - Q2 2017



RSA Retiree Fund

Summary of Pension Fund Assets - Q2 2017





ASSET CLASS (N' MILLION)



DOMESTIC ORDINARY SHARES



_ _ _ _ _ _

FOREIGN ORDINARY SHARES

_ _ _ _ _ _

N3 017 37

Pension Asset and Membership Data Q1 – Q3 2017

NO 00

4

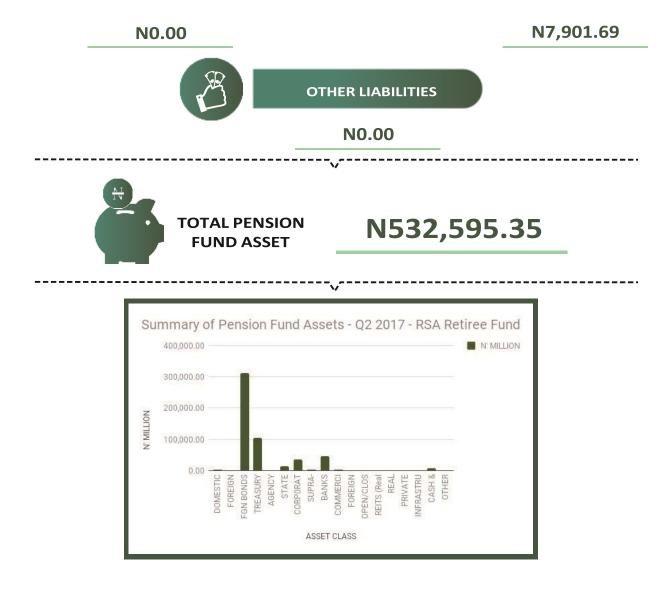
Summary of Pension Fund Assets - Q2 2017



RSA Retiree Fund







_ _ _ _ _ _

1

_ _ _ _ _ _

Summary of Pension Fund Assets - Q2 2017



Pension Fund Assets

Summary of Pension Fund Assets - Q2 2017





ASSET CLASS (N' MILLION)



DOMESTIC ORDINARY SHARES



_ _ _ _ _ _

FOREIGN ORDINARY SHARES

N94 031 31

4

_ _ _ _ _ _

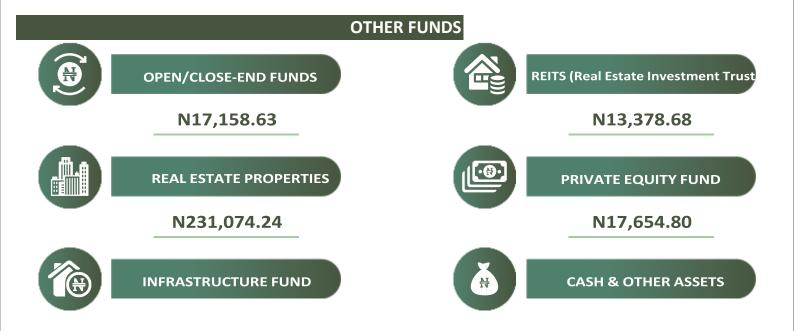
N583 533 32

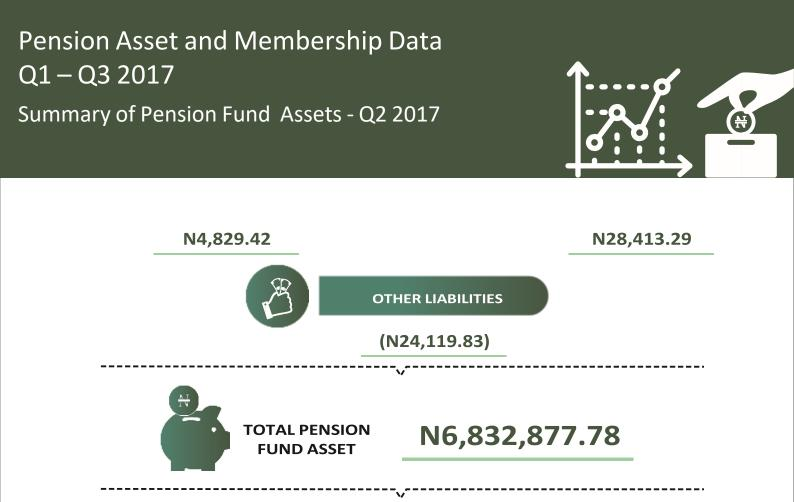
Pension Asset and Membership Data Q1 – Q3 2017

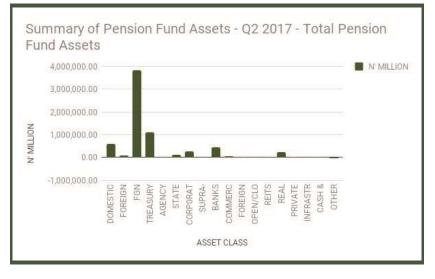
Summary of Pension Fund Assets - Q2 2017



Fotal Pension Fund Assets







_ _ _ _ _ _

174

Pension Asset and Membership Data Q1 - Q3 2017

_ _ _ _ _ _

Summary of Pension Fund Assets - Q2 2017



Weight

Summary of Pension Fund Assets - Q2 2017





ASSET CLASS (96)



DOMESTIC ORDINARY SHARES



_ _ _ _ _ _

FOREIGN ORDINARY SHARES

1 38%

_ _ _ _ _ _


8 54%

5

Summary of Pension Fund Assets - Q2 2017

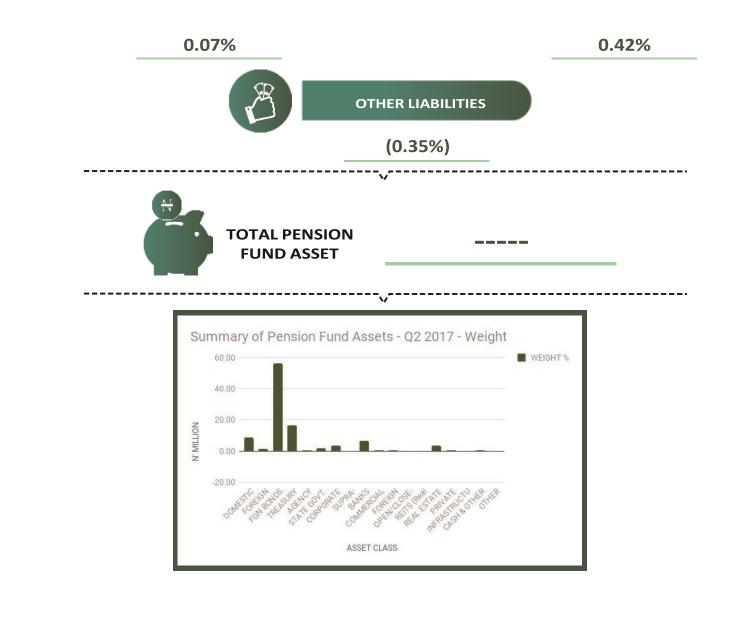


Weight



Summary of Pension Fund Assets - Q2 2017





_ _ _ _ _ _



_ _ _ _ _ _

Summary of Pension Fund Assets - Q3 2017



AES - Approved Existing Scheme

Summary of Pension Fund Assets - Q3 2017





ASSET CLASS (N' MILLION)



DOMESTIC ORDINARY SHARES



_ _ _ _ _ _

FOREIGN ORDINARY SHARES

_ _ _ _ _ _

N91 416 65

Pension Asset and Membership Data Q1 – Q3 2017

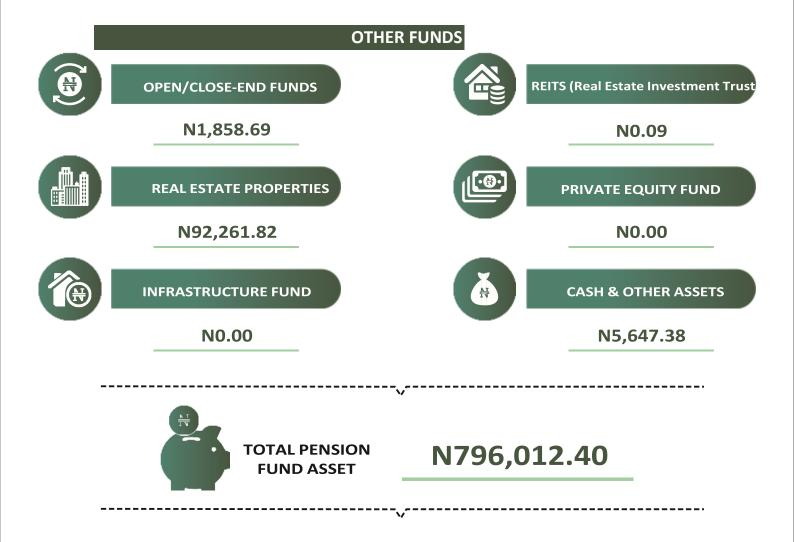
NO 00

5

Summary of Pension Fund Assets - Q3 2017

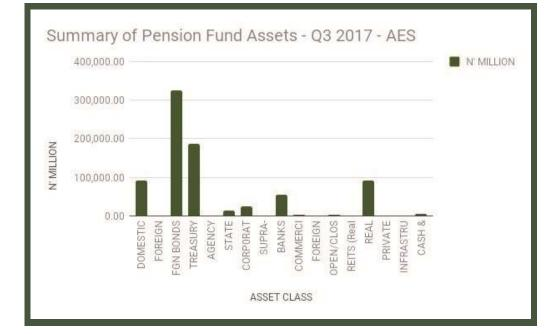


AES - Approved Existing Scheme



Summary of Pension Fund Assets - Q3 2017







Summary of Pension Fund Assets - Q3 2017



CPFA -Closed Pension Fund Administrators

Summary of Pension Fund Assets - Q3 2017





ASSET CLASS (N' MILLION)



DOMESTIC ORDINARY SHARES



_ _ _ _ _ _

FOREIGN ORDINARY SHARES

N98 814 12

_ _ _ _ _ _

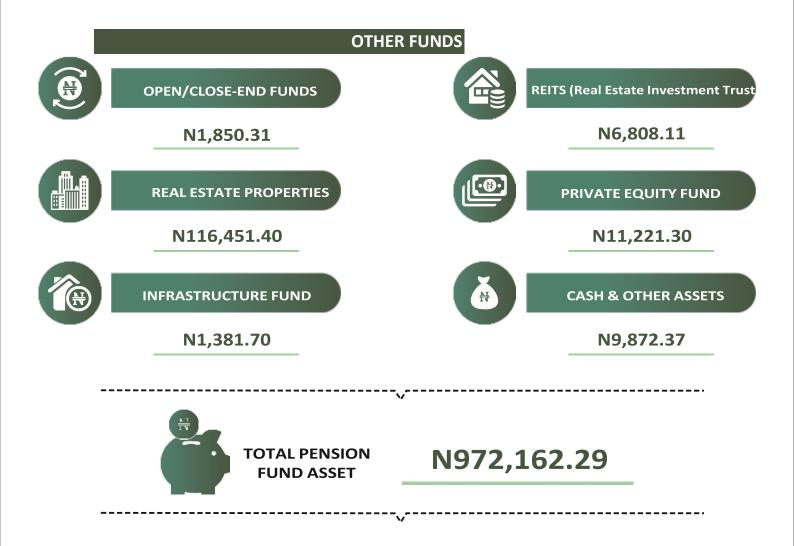
N76 818 94

Pension Asset and Membership Data Q1 – Q3 2017

Summary of Pension Fund Assets - Q3 2017

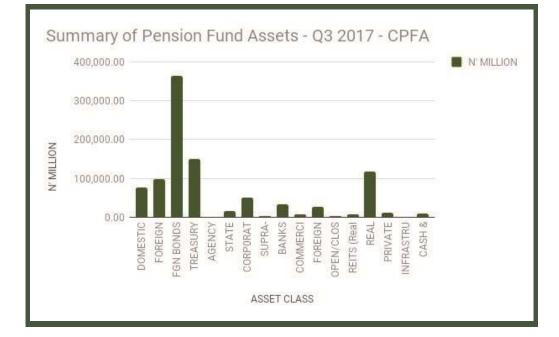


Closed Pension Fund Administrators



Summary of Pension Fund Assets - Q3 2017







Summary of Pension Fund Assets - Q3 2017



RSA Active Fund

Summary of Pension Fund Assets - Q3 2017





ASSET CLASS (N' MILLION)



DOMESTIC ORDINARY SHARES



_ _ _ _ _ _

FOREIGN ORDINARY SHARES

NO 00

_ _ _ _ _ _

N448 562 17

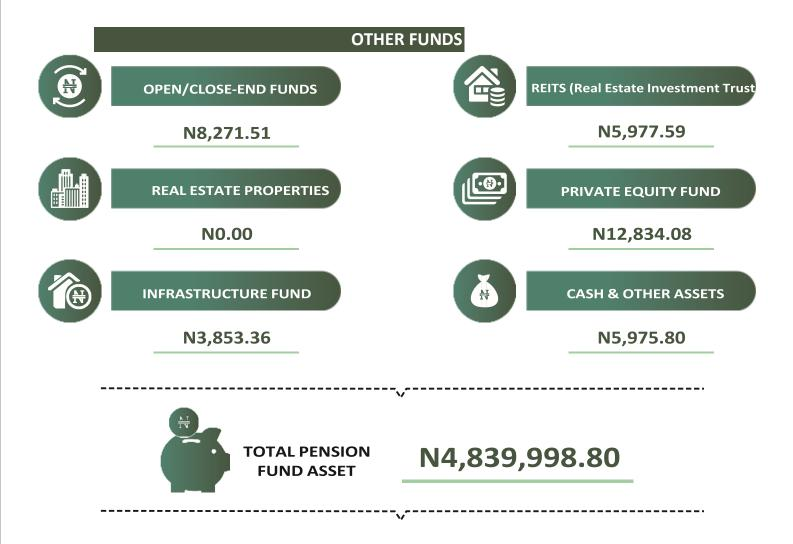
Pension Asset and Membership Data Q1 – Q3 2017

6

Pension Asset and Membership Data Q1 – Q3 2017 Summary of Pension Fund Assets - Q3 2017

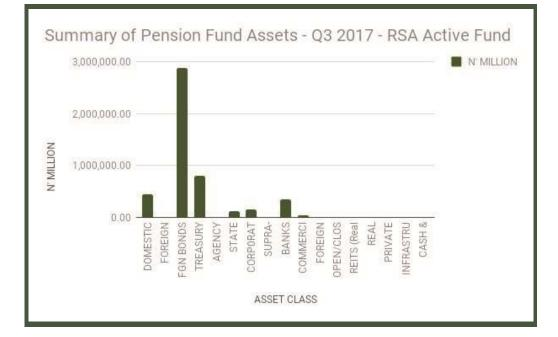


RSA Active Fund



Summary of Pension Fund Assets - Q3 2017







Summary of Pension Fund Assets - Q3 2017



RSA Retiree Fund

Summary of Pension Fund Assets - Q3 2017





ASSET CLASS (N' MILLION)



DOMESTIC ORDINARY SHARES



_ _ _ _ _ _

FOREIGN ORDINARY SHARES

_ _ _ _ _ _

N3 804 12

Pension Asset and Membership Data Q1 – Q3 2017

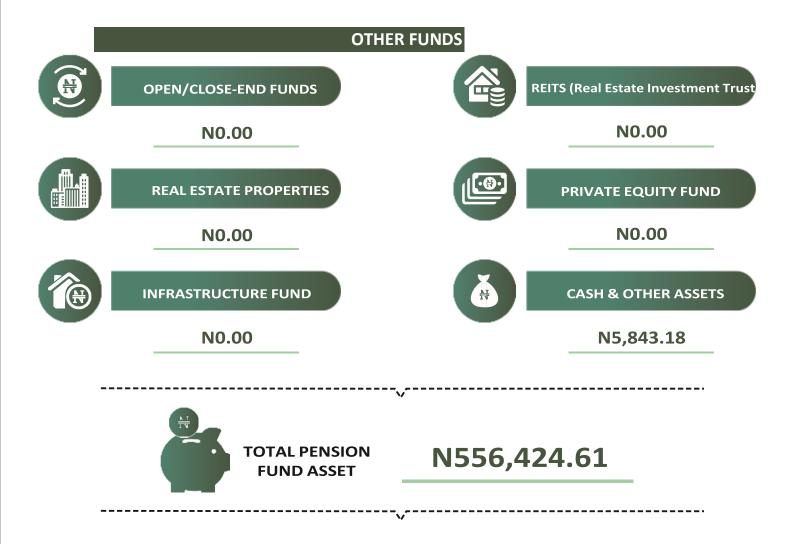
NO 00

6

Summary of Pension Fund Assets - Q3 2017

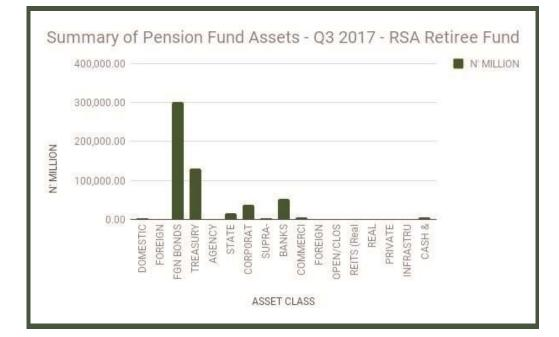


RSA Retiree Fund



Summary of Pension Fund Assets - Q3 2017







Summary of Pension Fund Assets - Q3 2017



Total Pension Fund Assets

Summary of Pension Fund Assets - Q3 2017





ASSET CLASS (N' MILLION)



DOMESTIC ORDINARY SHARES



_ _ _ _ _ _

FOREIGN ORDINARY SHARES

7

_ _ _ _ _ _

N620 601 88

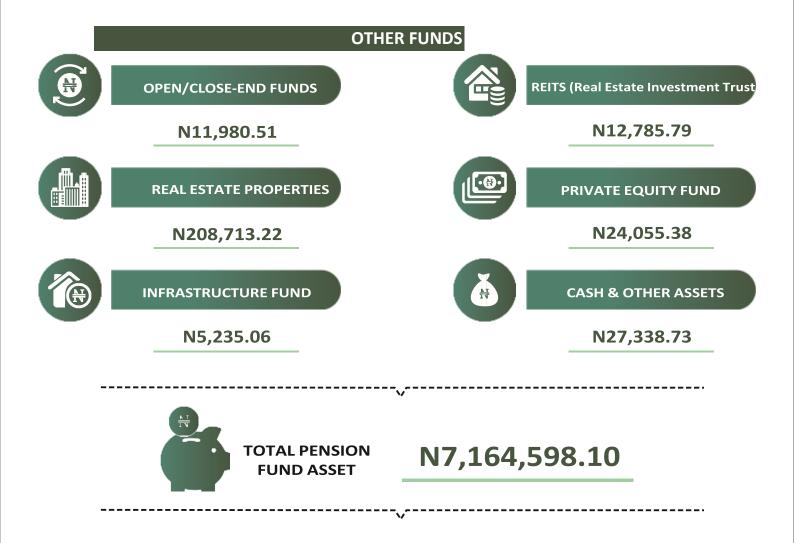
Pension Asset and Membership Data Q1 – Q3 2017

N98 814 12

Summary of Pension Fund Assets - Q3 2017

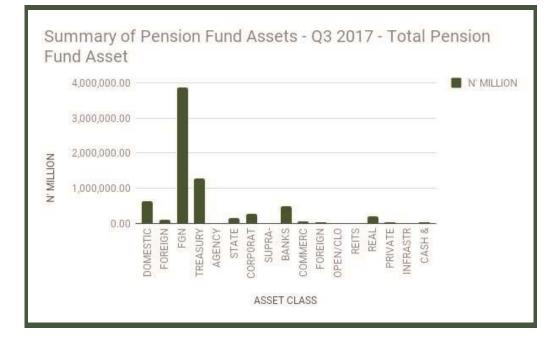


Pension Fund Assets



Summary of Pension Fund Assets - Q3 2017







Summary of Pension Fund Assets - Q3 2017



Weight

Summary of Pension Fund Assets - Q3 2017





A3SET CLASS (95)



DOMESTIC ORDINARY SHARES

9 66%



_ _ _ _ _ _

FOREIGN ORDINARY SHARES

1 29%

_ _ _ _ _ _

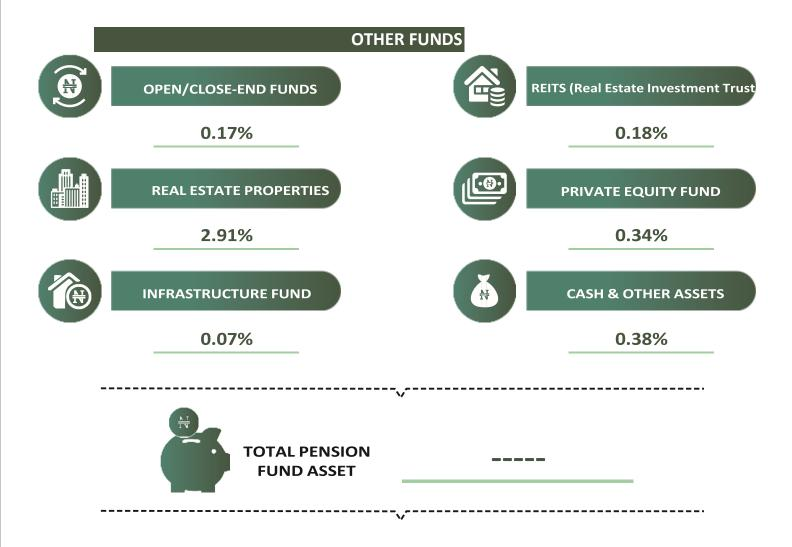
Pension Asset and Membership Data Q1 – Q3 2017

7

Summary of Pension Fund Assets - Q3 2017

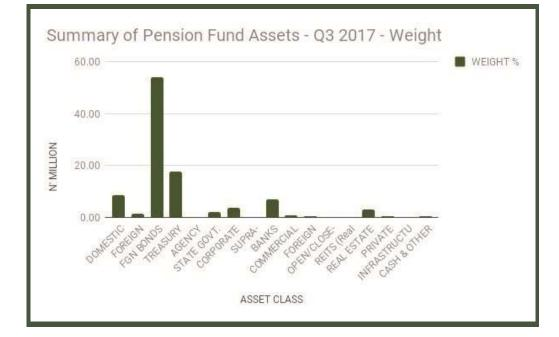


Weight



Summary of Pension Fund Assets - Q3 2017





_ _ _ _ _ _



Pension Asset and Membership Data Q1 - Q3 2017

_ _ _ _ _ _

Appendix

RSA MEMBERSHIP AS AT THIRD QUARTER, 2017

			SECTOR			TOTAL	(11 9.5)	TOTAL	
AGE BRACKET	PUBLIC			PRIVATE			TOTAL (M & F)		TOTAL
	MALE	FEMALE	TOTAL	MALE	FEMALE	TOTAL	MALE	FEMALE	
BALANCE B/F									
LESS THAN 30 YRS	674,096	288,251	962,347	1,169,631	522,514	1,692,145	1,843,727	810,765	2,654,492
30-39 YRS	737,346	459,488	1,196,834	1,236,665	372,775	1,609,440	1,974,011	832,263	2,806,274
40-49 YRS	558,250	329,664	887,914	547,135	115,958	663,093	1,105,385	445,622	1,551,007
50-59 YRS	271,242	115,682	386,924	211,110	28,727	239,837	482,352	144,409	626,761
60-65 YRS	14,158	2,244	16,402	31,486	3,043	34,529	45,644	5,287	50,931
ABOVE 65 YRS	5,942	1,198	7,140	12,535	1,424	13,959	18,477	2,622	21,099
TOTAL	2,261,034	1,196,527	3,457,561	3,208,562	1,044,441	4,253,003	5,469,596	2,240,968	7,710,564

ASSET CLASS	AES	CPFAs	RSA ACTIVE FUND	RSA RETIREE FUND	TOTAL PENSION FUND ASSETS	
	N' MILLION	Nº MILLION	N' MILLION	N' MILLION	N' MILLION	WEIGHT %
DOMESTIC ORDINARY SHARES	87,998.05	56,653.78	329,132.06	2,354.45	476,138.34	7.42%
FOREIGN ORDINARY SHARES	1	90,789 68	120		90,289 68	1+41%
FGN SECURITIES:	430,107.55	485,305.62	3,457,599.89	379,686.55		0%
FGN BONDS	307,595.17	361,256.07	2,761,857.31	307,479.01	3,738,188,56	58.27%
TREASURY BILLS	122,511 39	123.766 13	618,002.60	66,872.13	931.152.25	14-51%
AGENCY BONDS (NMRC & FMBN)	1	283.43	77,739.98	5,335.42	83,358.83	1.30%
STATE GOVT. SECURITIES	17,996 88	12,902.92	98,264.47	17,565.85	146,730.12	2.29%
CORPORATE DEBT SECURITIES	25,749-23	47,916.05	144,108.45	37,244.74	255,018.48	3.98%
SUPRA-NATIONAL BONDS		2,461.39	5,612 Bi	3,410.91	12,465.12	0.19%
LOCAL MONEY MARKET SECURITIES:	38,787-33	27,518.94	279,840.39	40,701.93		0%
BANKS	36, 276.69	24,145.09	159,142.99	36,908.63	355,473 40	5.56%
COMMERCIAL PAPERS	2,520 64	3,373 85	20,697 21	3,793.19	30,375.00	0.47%
FOREIGN MONEY MARKET SECURITIES	-	21,755.03	=		21,755 01	0.34%
Other Funds						
OPEN/CLOSE-END FUNDS	1,765.45	2,524.16	4,657 50	1.00	8,947.11	0.14%
REITS (Real Estate Investment Trust)	50.90	663.41	9,312 43		10,026.74	0.16%
REAL ESTATE PROPERTIES	92,239.72	129,203.85			221,44358	3.45%
PRIVATE EQUITY FUND		11,821.63	5,617.42		17,439.05	0.27%
INFRASTRUCTURE FUND		1,381.91	2,244.51		3,626.42	0.06%
CASH & OTHER ASSETS	1,614,68	5.434 51	1,977 97	3,052.05	12,079.21	0.19%
TOTAL PENSION ASSET	696,309.79	895,812.87	4,339,367.71	484,016.48	6,415,506.85	100%
AES - Approved Existing Scheme						
CPFA -Closed Pension Fund Administrators						
RSA - Retirement Savings Account						

ACCETTONES	AFC	CPFAs	RSA ACTIVE FUND	RSA RETIREE FUND	TOTAL PENSION FUND ASSETS	-
ASSET CLASS	AES		and the second se			Last Long Trans
	N' MILLION	N' MILLION	N' MILLION	N' MILLION	N' MILLION	WEIGHT %
DOMESTIC ORDINARY SHARES	90,975.79	70,853.10	418,686.06	3,017.37	583,533.32	8.54
FOREIGN ORDINARY SHARES	-	94,03131			94,033.31	138
FGN SECURITIES:	484,382.94	500,263.22	3,580,643.13	419,187.30		
FGN BONDS	327,292.07	364,123.05	2,828,464 80	312,509.32	3,832,289 24	56.09
TREASURY BILLS	157,190 87	134,812.62	716,942.43	105,202.72	3,114,148.64	16.31
AGENCY BONDS (NMRC & FMBN)		1,327.54	35,235 89	1,475.26	38,038.69	0.55
STATE GOVT. SECURITIES	12,182.74	9,752.35	77,019.56	14,147.29	112,201.94	1.64
CORPORATE DEBT SECURITIES	25,625.16	48,974 17	142,365.74	36,169.29	253,134-36	370
SUPRA-NATIONAL BONDS		1,461.17	6,791 98	3.504.88	11,758.03	0.17
LOCAL MONEY MARKET SECURITIES:	43,269.56	33-341-55	355,687.22	48,667.54	1	
BANKS	40,392.90	29,88372	320,706 89	45,079 03	435,062.54	6 3B
COMMERCIAL PAPERS	1,876.66	3.457 83	35,980 33	3.588.51	45.903.33	0.67
FOREIGN MONEY MARKET SECURITIES	-	23,487.16		6	23,487.16	0.34
Other Funds						
OPEN/CLOSE-END FUNDS	6,195.52	2,627.20	8,335.91		17,158.63	0.25
REITS (Real Estate Investment Trust)	0.09	6,702.26	6,676.33	÷	13,378.68	0.20
REAL ESTATE PROPERTIES	92,239.72	138,834.52	-	4	231,074 24	3 3B
PRIVATE EQUITY FUND		11,037 57	6,617.23	(ii)	17,654 80	0.25
INFRASTRUCTURE FUND		1,486.33	3.343.09	10 A	4,829.42	0.07
CASH & OTHER ASSETS	6,639.85	11,539-44	2,332.31	7,901.69	28,413 29	0.42
OTHER LIABILITIES	(1,753.89)	(22,365.94)	-		(24,119.83)	(0.35
TOTAL PENSION FUND ASSET	758,758.48	932,025-61	4,609,498.54	532/595-35	6,832,877.78	100 00
AES - Approved Existing Scheme						
CPFA -Closed Pension Fund Administ	rators					
RSA - Retirement Savings Account						

ASSET CLASS	AES	CPFAs	R5A ACTIVE FUND	RSA RETIREE FUND	TOTAL PENSION FUND ASSETS	
	Nº MILLION	Nº MILLION	N' MILLION	N' MILLION	N' MILLION	WEIGHT%
DOMESTIC ORDINARY SHARES	91,416.65	76,818.94	448,552 17	3,804 12	620,601.88	8,66
FOREIGN ORDINARY SHARES		98,814.12		-	98,814.12	1.38
FGN SECURITIES:	511,267.35	513,345.67	3,693,290.33	433,337.68		1
FGN BONDS	325,208.82	363.106.04	2,884,444.43	302,227.08	3,874,986.37	54.09
TREASURY BILLS	186,058.53	149.958.95	803,669.71	130,716.88	1,270,404 07	17.73
AGENCY BONDS (NMRC & FMBN)		280.68	£176.29	393-73	5,850.60	0.08
STATE GOVT. SECURITIES	12,736.94	15,316.89	111,169.96	16,478.55	155.702.35	2.17
CORPORATE DEBT SECURITIES	23,610.44	\$0,137.52	154, 118.36	36,841.27	264,707 59	3.69
SUPRA-NATIONAL BONDS	1	2,809.43	5,942.38	2,985.48	11,738.29	0.16
LOCAL MONEY MARKET SECURITIES:	57,213-04	40,646.73	390,233.46	57,333-33		
BANKS	53,888.98	33,174.41	350,233.46	52,382.42	489.579 27	6.83
COMMERCIAL PAPERS	3.324.06	7.472.32	39,769.79	4,850 91	55,417.08	0.77
FOREIGN MONEY MARKET SECURITIES		26,687 Bo			26,687.8a	0.37
Other Funds						
OPEN/CLOSE-END FUNDS	1,858.69	1,850.31	8,271.51	1	11,980 51	0.17
REITS (Real Estate Investment Trust)	0.09	6,808.11	5.977.59		12,785.79	o 18
REAL ESTATE PROPERTIES	92,261 82	115,451.40			208,713.22	2 91
PRIVATE EQUITY FUND		11, 321.30	12,834.08	(e)	24,055.38	a 34
INFRASTRUCTURE FUND	-	1,381.70	3,853.36	283	5,235.06	0.07
CASH & OTHER ASSETS	5.647 38	9,872.37	5.975 80	5,843.18	27,338.73	0.38
TOTAL PENSION FUND ASSET	796,012.40	972,162.29	4,839,998.80	555,424.61	7,164,598.10	100.00
AES - Approved Existing Scheme						
CPFA -Closed Pension Fund Administrators						
RSA - Retirement Savings Account						

WEIGHTED AVERAG	E RATE OF RETURN (ANNUALIZED)
RSA FUND	Q1(%)	Q2(%)
RSA ACTIVE FUND	10.21	22.4
RSA RETIREE FUND	13.68	15.51



Data is supplied administratively by National Pension Commission and verified and validated by the National Bureau of Statistics, Nigeria. Please note that data revisions by National Statistics Offices are normal in every country in the world. Accordingly the data in this report may be revised. The most recent version is therefore the most accurate.



Contacts/C

Acknowledgements

We acknowledge the contributions of our strategic partner National Pension Commission and our technical partner, Proshare in the design, concept and production of this publication.

