

Report Date: July 2017

Data Source: National Bureau of Statistics / Nigerian Electricity Regulatory Commission



## Contents

Executive Summary	1
Power Generation Statistics – Q2 2017	
Power Generation by Power Stations - GWH	2
Daily Energy Generated and Sent Out – April 2017.	4
Daily Energy Generated and Sent Out – May 2017.	5
Daily Energy Generated and Sent Out – June 2017.	6
Daily Energy Generated MW and Sent Out MW - April 2017	7
Daily Energy Generated MWh and Sent Out MWh - April 2017	8
Daily Energy Generated MW and Sent Out MW - May 2017	9
Daily Energy Generated MWh and Sent Out MWh - May 2017	10
Daily Energy Generated MW and Sent Out MW – June 2017.	11
Daily Energy Generated MWh and Sent Out MWh - June 2017	12
Methodology	13
Appendix	14
Acknowledgements and Contacts	16

#### **Executive Summary**

The power generation statistics for Q2 2017 reflected that a total average of 2,503 GWh of energy was generated by power stations as Egbin Power Plant contributed about 11.22% share of the average energy generated which represents the highest generation among the twenty-fivee (25) power plants within the period under review.

Daily energy generation attained a peak of 4,079 MW on the 29th May, 2017 and daily energy sent out on same date was 4,014 MW. Similarly, the highest daily energy generated per hour attained a peak of 97,891 MWh on the 29th May, 2017 and daily energy sent out per hour on same date was 96,334 MWh. This represents the highest level of energy generated and sent out in the month of May 2017 and in Q2 2017.

However, the lowest daily energy generation, 2,679 MW, in Q2 2017 was attained on 9th April, 2017 and daily energy sent out on that date was 2,638 MW. The lowest daily energy generation per hour was also attained on same date. 64,299 MWh was generated and 63,304 MWh was sent out.

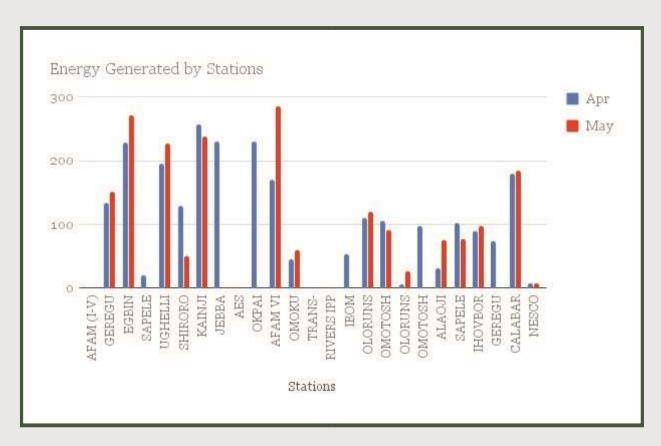
#### **Power Generation by Stations - GWH**

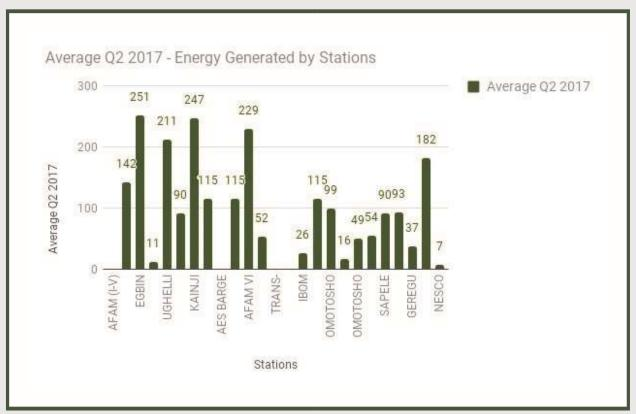


Stations		Apr	May	Average Q2 2017	% Share of Q2 Average Energy Generated
AFAM (I-V)	Successor Thermal	5			
GEREGU	Successor Thermal	134	151	142	6.38%
EGBIN	Successor Thermal	229	272	251	11.22%
SAPELE	Successor Thermal	21	-	11	0.48%
UGHELLI	Successor Thermal	196	227	211	9.46%
SHIRORO	Successor Hydro	130	51	90	4.05%
KAINJI	Successor Hydro	257	238	247	11.07%
JEBBA	Successor Hydro	231	-	115	5.16%
AES BARGE	Legacy IPP (IPP-A)	5		\$ <del>=</del> \$	0.00%
OKPAI	Legacy IPP (IPP-A)	230	-	115	5.15%
AFAM VI	Legacy IPP (IPP-A)	171	286	229	10.25%
омоки	Legacy IPP (IPP-A)	45	60	52	2.35%
TRANS-AMADI	Legacy IPP (IPP-A)	=	-		0.00%
RIVERS IPP	Legacy IPP (IPP-A)		-		0.00%
IBOM POWER	Legacy IPP (IPP-A)	53		26	1.18%
OLORUNSOGO	Successor Thermal	111	120	115	5.16%
OMOTOSHO	Successor Thermal	106	92	99	4.45%
OLORUNSOGO NIPP	NIPP	6	26	16	0.72%
OMOTOSHO NIPP	NIPP	98	-	49	2.20%
ALAOJI NIPP	NIPP	32	75	54	2.40%
SAPELE NIPP	NIPP	103	77	90	4.03%
IHOVBOR NIPP	NIPP	89	97	93	4.16%
GEREGU NIPP	NIPP	74		37	1.65%
CALABAR NIPP	NIPP	180	185	182	8.16%
NESCO	Other	7	7	7	0.31%
Total		2,503	1,963	2,233	100.00%

#### **Power Generation by Stations - GWH**







## **April 2017**



Dete	Installed Available	Actual Canability Bally	Consulted Mark	Sant Out Mush	Compared MAN	Comb Cont MIN
Date	Capacity MW	Actual Capability MW	Generated MWh	Sent Out MWh	Generated MW	Sent Out MW
30-Apr	6,890	22-Jan	81,572	80,468	3,399	3,353
29-Apr	6,883	21-Jan	85,064	83,997	3,544	3,500
28-Apr	6,918	20-Jan	92,864	91,688	3,869	3,820
27-Apr	6,700	19-Jan	89,668	88,448	3,736	3,685
26-Apr	6,414	18-Jan	68,501	67,255	2,854	2,802
25-Apr	6,776	17-Jan	90,495	89,286	3,771	3,720
24-Apr	6,776	16-Jan	97,153	95,737	4,048	3,989
23-Apr	6,498	15-Jan	96,804	95,242	4,034	3,968
22-Apr	6,428	14-Jan	91,879	90,458	3,828	3,769
21-Apr	6,211	13-Jan	92,706	91,154	3,863	3,798
20-Apr	6,333	12-Jan	85,464	84,077	3,561	3,503
19-Apr	6,491	11-Jan	91,643	90,411	3,818	3,767
18-Apr	6,811	10-Jan	90,400	89,082	3,767	3,712
17-Apr	6,566	09-Jan	91,420	90,057	3,809	3,752
16-Apr	6,789	08-Jan	85,692	84,494	3,570	3,521
15-Apr	6,475	07-Jan	94,370	93,150	3,932	3,881
14-Apr	6,927	06-Jan	75,345	73,864	3,139	3,078
13-Apr	6,872	05-Jan	82,122	80,755	3,422	3,365
12-Apr	6,782	04-Jan	83,349	82,183	3,473	3,424
11-Apr	6,705	03-Jan	72,074	70,791	3,003	2,950
10-Apr	6,783	02-Jan	77,541	76,885	3,231	3,204
09-Apr	7,002	01-Jan	64,299	63,304	2,679	2,638
08-Apr	6,908	31-Dec	81,235	80,047	3,385	3,335
07-Apr	6,755	30-Dec	85,970	84,547	3,582	3,523
06-Apr	7,151	29-Dec	83,776	82,470	3,491	3,436
05-Apr	7,025	28-Dec	83,871	82,579	3,495	3,441
04-Apr	7,113	27-Dec	87,245	85,997	3,635	3,583
03-Apr	7,138	26-Dec	89,553	88,208	3,731	3,675
02-Apr	7,113	25-Dec	90,438	89,206	3,768	3,717
01-Apr	6,663	24-Dec	90,529	89,408	3,772	3,725

## May 2017



Date	Installed Available	Actual Capability MW	Generated MWh	Sent Out MWh	Generated MW	Sent Out MW
Date	Capacity MW	Actual Capability MVV	Generated WWn	Sent Out MWn	Generated WW	Sent Out MW
31-May	7,087	3,839	85,823	84,442	3,576	3,518
30-May	6,936	4,244	91,069	89,564	3,795	3,732
29-May	7,415	3,894	97,891	96,334	4,079	4,014
28-May	7,294	4,308	97,610	96,121	4,067	4,005
27-May	7,414	4,124	91,797	90,444	3,825	3,769
26-May	7,219	3,921	88,757	87,554	3,698	3,648
25-May	7,444	4,133	81,962	80,840	3,415	3,368
24-May	7,208	3,951	92,457	91,228	3,852	3,801
23-May	7,208	4,312	88,902	87,751	3,704	3,656
22-May	7,111	3,792	79,470	78,400	3,311	3,267
21-May	7,087	3,274	77,714	76,718	3,238	3,197
20-May	7,199	3,429	81,001	79,941	3,375	3,331
19-May	7,199	3,766	90,913	89,668	3,788	3,736
18-May	6,944	3,804	89,184	87,991	3,716	3,666
17-May	7,064	3,994	92,700	91,139	3,862	3,797
16-May	6,917	3,953	89,985	88,501	3,749	3,688
15-May	6,853	3,865	92,081	90,572	3,837	3,774
14-May	6,931	4,032	96,170	94,746	4,007	3,948
13-May	7,036	4,031	92,703	91,467	3,863	3,811
12-May	7,008	3,853	90,500	89,230	3,771	3,718
11-May	7,011	3,855	89,436	88,033	3,727	3,668
10-May	6,892	3,995	92,477	91,043	3,853	3,793
09-May	7,033	3,954	83,665	82,204	3,486	3,425
08-May	6,911	3,217	72,183	70,962	3,008	2,957
07-May	7,151	3,961	78,301	77,054	3,263	3,211
06-May	7,160	2,586	87,142	85,865	3,631	3,578
05-May	7,159	27-Jan	77,350	75,862	3,223	3,161
04-May	7,151	26-Jan	81,517	79,923	3,397	3,330
03-May	7,276	25-Jan	84,674	83,084	3,528	3,462
02-May	7,045	24-Jan	90,668	89,321	3,778	3,722
01-May	6,964	23-Jan	84,267	82,970	3,511	3,457

### **June 2017**



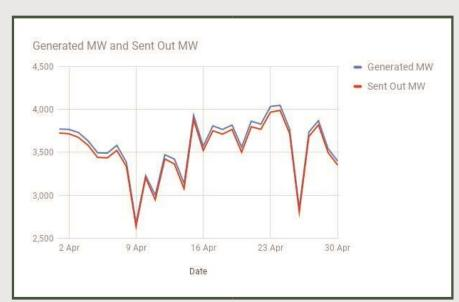
Date	Installed Available	Actual Capability MW	Generated MWh	Sent Out MWh	Generated MW	Sent Out MW
Date	Capacity MW	Actual Capability IVIVV	Generated WWWII	Sellt Out WWII	Generated IVIVV	Sent Out WW
30-Jun	7,128	3,899	85,702	84,458	3,571	3,519
29-Jun	7,263	4,139	85,952	83,784	3,581	3,491
28-Jun	7,013	4,002	79,201	78,071	3,300	3,253
27-Jun	7,263	3,270	70,221	69,144	2,926	2,881
26-Jun	7,103	3,767	81,300	80,000	3,387	3,333
25-Jun	7,078	3,321	83,060	81,558	3,461	3,398
24-Jun	7,103	4,402	85,365	84,214	3,557	3,509
23-Jun	6,983	4,190	90,544	89,170	3,773	3,715
22-Jun	6,898	4,295	77,951	76,669	3,248	3,195
21-Jun	6,848	3,552	80,756	79,373	3,365	3,307
20-Jun	6,978	3,990	80,728	79,360	3,364	3,307
19-Jun	7,125	3,431	81,967	80,665	3,415	3,361
18-Jun	7,232	3,914	84,114	82,638	3,505	3,443
17-Jun	6,912	3,579	68,325	66,868	2,847	2,786
16-Jun	6,692	2,588	84,798	83,364	3,533	3,474
15-Jun	6,894	4,052	89,930	88,358	3,747	3,682
14-Jun	6,717	4,192	86,002	84,580	3,583	3,524
13-Jun	6,725	3,968	79,708	78,337	3,321	3,264
12-Jun	6,725	3,464	77,796	76,604	3,242	3,192
11-Jun	6,480	3,169	85,699	84,389	3,571	3,516
10-Jun	6,423	4,124	89,908	88,100	3,746	3,671
09-Jun	7,012	4,207	95,060	93,566	3,961	3,899
08-Jun	6,887	4,540	92,213	90,632	3,842	3,776
07-Jun	7,062	4,216	86,042	84,438	3,585	3,518
06-Jun	7,331	3,773	89,331	87,875	3,722	3,661
05-Jun	7,111	4,202	89,726	88,302	3,739	3,679
04-Jun	6,941	3,866	81,746	80,270	3,406	3,345
03-Jun	7,081	3,600	88,755	87,207	3,698	3,634
02-Jun	7,081	3,553	94,934	91,427	3,956	3,809
01-Jun	7,207	4,020	90,937	89,439	3,789	3,727

(Generated MW and Sent Out MW)

## **April 2017**



Date	Generated MW	Sent Out MW	
30-Apr	3,399	3,353	
29-Apr	3,544	3,500	
28-Apr	3,869	3,820	
27-Apr	3,736	3,685	
26-Apr	2,854	2,802	
25-Apr	3,771	3,720	
24-Apr	4,048	3,989	
23-Apr	4,034	3,968	
22-Apr	3,828	3,769	
21-Apr	3,863	3,798	
20-Apr	3,561	3,503	
19-Apr	3,818	3,767	
18-Apr	3,767	3,712	
17-Apr	3,809	3,752	
16-Apr	3,570	3,521	
15-Apr	3,932	3,881	
14-Apr	3,139	3,078	
13-Apr	3,422	3,365	
12-Apr	3,473	3,424	
11-Apr	3,003	2,950	
10-Apr	3,231	3,204	
09-Apr	2,679	2,638	
08-Apr	3,385	3,335	
07-Apr	3,582	3,523	
06-Apr	3,491	3,436	
05-Apr	3,495	3,441	
04-Apr	3,635	3,583	
03-Apr	3,731	3,675	
02-Apr	3,768	3,717	
01-Apr	3,772	3,725	



(Generated MWh and Sent Out Mwh)

#### **April 2017**



Date	Generated MWh	Sent Out MWh
30-Apr	81,572	80,468
29-Apr	85,064	83,997
28-Apr	92,864	91,688
27-Apr	89,668	88,448
26-Apr	68,501	67,255
25-Apr	90,495	89,286
24-Apr	97,153	95,737
23-Apr	96,804	95,242
22-Apr	91,879	90,458
21-Apr	92,706	91,154
20-Apr	85,464	84,077
19-Apr	91,643	90,411
18-Apr	90,400	89,082
17-Apr	91,420	90,057
16-Apr	85,692	84,494
15-Apr	94,370	93,150
14-Apr	75,345	73,864
13-Apr	82,122	80,755
12-Apr	83,349	82,183
11-Apr	72,074	70,791
10-Apr	77,541	76,885
09-Apr	64,299	63,304
08-Apr	81,235	80,047
07-Apr	85,970	84,547
06-Apr	83,776	82,470
05-Apr	83,871	82,579
04-Apr	87,245	85,997
03-Apr	89,553	88,208
02-Apr	90,438	89,206
01-Apr	90,529	89,408

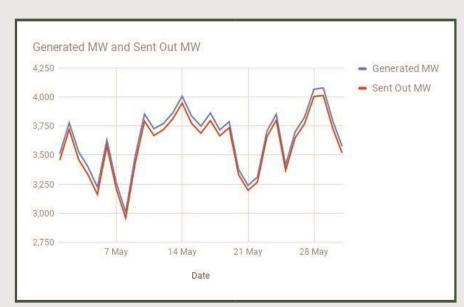


(Generated MW and Sent Out MW)

### **May 2017**



Date	Generated MW	Sent Out MW	
31-May	3,576	3,518	
30-May	3,795	3,732	
29-May	4,079	4,014	
28-May	4,067	4,005	
27-May	3,825	3,769	
26-May	3,698	3,648	
25-May	3,415	3,368	
24-May	3,852	3,801	
23-May	3,704	3,656	
22-May	3,311	3,267	
21-May	3,238	3,197	
20-May	3,375	3,331	
19-May	3,788	3,736	
18-May	3,716	3,666	
17-May	3,862	3,797	
16-May	3,749	3,688	
15-May	3,837	3,774	
14-May	4,007	3,948	
13-May	3,863	3,811	
12-May	3,771	3,718	
11-May	3,727	3,668	
10-May	3,853	3,793	
09-May	3,486	3,425	
08-May	3,008	2,957	
07-May	3,263	3,211	
06-May	3,631	3,578	
05-May	3,223	3,161	
04-May	3,397	3,330	
03-May	3,528	3,462	
02-May	3,778	3,722	
01-May	3,511	3,457	

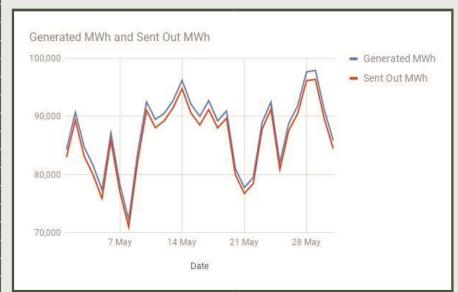


(Generated MWh and Sent Out Mwh)

### **May 2017**



Date	Generated MWh	Sent Out MWh
31-May	85,823	84,442
30-May	91,069	89,564
29-May	97,891	96,334
28-May	97,610	96,121
27-May	91,797	90,444
26-May	88,757	87,554
25-May	81,962	80,840
24-May	92,457	91,228
23-May	88,902	87,751
22-May	79,470	78,400
21-May	77,714	76,718
20-May	81,001	79,941
19-May	90,913	89,668
18-May	89,184	87,991
17-May	92,700	91,139
16-May	89,985	88,501
15-May	92,081	90,572
14-May	96,170	94,746
13-May	92,703	91,467
12-May	90,500	89,230
11-May	89,436	88,033
10-May	92,477	91,043
09-May	83,665	82,204
08-May	72,183	70,962
07-May	78,301	77,054
06-May	87,142	85,865
05-May	77,350	75,862
04-May	81,517	79,923
03-May	84,674	83,084
02-May	90,668	89,321
01-May	84,267	82,970

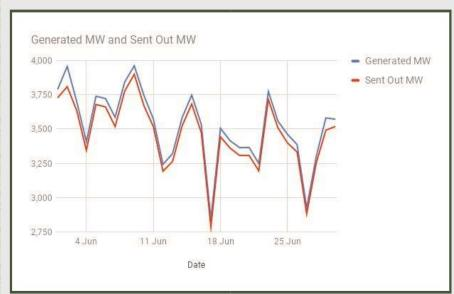


(Generated MW and Sent Out MW)

#### **June 2017**



Date	Generated MW	Sent Out MW
30-Jun	3,571	3,519
29-Jun	3,581	3,491
28-Jun	3,300	3,253
27-Jun	2,926	2,881
26-Jun	3,387	3,333
25-Jun	3,461	3,398
24-Jun	3,557	3,509
23-Jun	3,773	3,715
22-Jun	3,248	3,195
21-Jun	3,365	3,307
20-Jun	3,364	3,307
19-Jun	3,415	3,361
18-Jun	3,505	3,443
17-Jun	2,847	2,786
16-Jun	3,533	3,474
15-Jun	3,747	3,682
14-Jun	3,583	3,524
13-Jun	3,321	3,264
12-Jun	3,242	3,192
11-Jun	3,571	3,516
10-Jun	3,746	3,671
09-Jun	3,961	3,899
08-Jun	3,842	3,776
07-Jun	3,585	3,518
06-Jun	3,722	3,661
05-Jun	3,739	3,679
04-Jun	3,406	3,345
03-Jun	3,698	3,634
02-Jun	3,956	3,809
01-Jun	3,789	3,727



(Generated MWh and Sent Out Mwh)

#### **June 2017**



Date	Generated MWh	Sent Out MWh
30-Jun	85,702	84,458
29-Jun	85,952	83,784
28-Jun	79,201	78,071
27-Jun	70,221	69,144
26-Jun	81,300	80,000
25-Jun	83,060	81,558
24-Jun	85,365	84,214
23-Jun	90,544	89,170
22-Jun	77,951	76,669
21-Jun	80,756	79,373
20-Jun	80,728	79,360
19-Jun	81,967	80,665
18-Jun	84,114	82,638
17-Jun	68,325	66,868
16-Jun	84,798	83,364
15-Jun	89,930	88,358
14-Jun	86,002	84,580
13-Jun	79,708	78,337
12-Jun	77,796	76,604
11-Jun	85,699	84,389
10-Jun	89,908	88,100
09-Jun	95,060	93,566
08-Jun	92,213	90,632
07-Jun	86,042	84,438
06-Jun	89,331	87,875
05-Jun	89,726	88,302
04-Jun	81,746	80,270
03-Jun	88,755	87,207
02-Jun	94,934	91,427
01-Jun	90,937	89,439



## Methodology

Data is supplied administratively by Nigerian Electricity Regulatory Commission (NERC) and verified and validated by the National Bureau of Statistics, Nigeria (NBS).

# Appendix

DAILY	ENERGY	GENER	ATED FO	R SECONE	QUARTE	R 2017
Date	Year	Month	Installed Available Capacity MW	Actual Capability MW	Generated MWh	Sent Out MWh
30 Jun	2017	Jun	7,128	3,899	85,702	84,458
29 Jun	2017	Jun	7,263	4,139	85,952	83,784
28 Jun	2017	Jun	7,013	4,002	79,201	78,071
27 Jun	2017	Jun	7,263	3,270	70,221	69,144
26 Jun	2017	Jun	7,103	3,767	81,300	80,000
25 Jun	2017	Jun	7,078	3,321	83,060	81,558
24 Jun	2017	Jun	7,103	4,402	85,365	84,214
23 Jun	2017	Jun	6,983	4,190	90,544	89,170
22 Jun	2017	Jun	6,898	4,295	77,951	76,669
21 Jun	2017	Jun	6,848	3,552	80,756	79,373
20 Jun	2017	Jun	6,978	3,990	80,728	79,360
19 Jun	2017	Jun	7,125	3,431	81,967	80,665
18 Jun	2017	Jun	7,232	3,914	84,114	82,638
17 Jun	2017	Jun	6,912	3,579	68,325	66,868
16 Jun	2017	Jun	6,692	2,588	84,798	83,364
15 Jun	2017	Jun	6,894	4,052	89,930	88,358
14 Jun	2017	Jun	6,717	4,192	86,002	84,580
13 Jun	2017	Jun	6,725	3,968	79,708	78,337
12 Jun	2017	Jun	6,725	3,464	77,796	76,604
11 Jun	2017	Jun	6,480	3,169	85,699	84,389
10 Jun	2017	Jun	6,423	4,124	89,908	88,100
09 Jun	2017	Jun	7,012	4,207	95,060	93,566
08 Jun	2017	Jun	6,887	4,540	92,213	90,632
07 Jun	2017	Jun	7,062	4,216	86,042	84,438
06 Jun	2017	Jun	7,331	3,773	89,331	87,875
05 Jun	2017	Jun	7,111	4,202	89,726	88,302
04 Jun	2017	Jun	6,941	3,866	81,746	80,270
03 Jun	2017	Jun	7,081	3,600	88,755	87,207
02 Jun	2017	Jun	7,081	3,553	94,934	91,427
01 Jun	2017	Jun	7,207	4,020	90,937	89,439
31 May	2017	May	7,087	3,839	85,823	84,442
30 May	2017	May	6,936	4,244	91,069	89,564
29 May	2017	May	7,415	3,894	97,891	96,334
28 May	2017	May	7,294	4,308	97,610	96,121
27 May	2017	May	7,414	4,124	91,797	90,444
26 May	2017	May	7,219	3,921	88,757	87,554
25 May	2017	May	7,444	4,133	81,962	80,840
24 May	2017	May	7,208	3,951	92,457	91,228
23 May	2017	May	7,208	4,312	88,902	87,751
22 May	2017	May	7,208	3,792	79,470	78,400
21 May	2017	May	7,111	3,274	77,714	76,718
20 May	2017	May	7,199	3,429	81,001	79,941
19 May	2017	May	7,199	3,766	90,913	89,668
18 May	2017	May	6,944	3,804	89,184	87,991
17 May	2017		7,064	3,994	92,700	91,139
16 May	2017	May	6,917	3,953	89,985	88,501
Starte New York	1050125903	May	6,853	2012/2017/2	92,081	0X:5017-3431915
15 May	2017	May	The second section is	3,865	Temporary Concess	90,572
14 May	2017	May	6,931	4,032	96,170	94,746
13 May	2017	May	7,036	4,031	92,703	91,467
12 May	2017	May	7,008	3,853	90,500	89,230

10 May	2017	May	6,892	3,995	92,477	91,043
09 May	2017	May	7,033	3,954 83,665		82,204
08 May	2017	May	6,911	3,217	72,183	70,962
07 May	2017	May	7,151	3,961	78,301	77,054
06 May	2017	May	7,160	2,586 87,142		85,865
05 May	2017	May	7,159	27 Jan 77,350		75,862
04 May	2017	May	7,151	26 Jan 81,517		79,923
03 May	2017	May	7,276	25 Jan	84,674	83,084
02 May	2017	May	7,045	24 Jan 90,668		89,321
01 May	2017	May	6,964	23 Jan 84,267		82,970
30 Apr	2017	Apr	6,890	22 Jan	A DANK HAROWS	
29 Apr	2017	Apr	6,883	21 Jan 85,064		80,468
28 Apr	2017	Apr	6,918	20 Jan	92,864	91,688
27 Apr	2017	Apr	6,700	19 Jan	89,668	88,448
26 Apr	2017	Apr	6,414	18 Jan	68,501	67,255
25 Apr	2017	Apr	6,776	17 Jan	90,495	89,286
24 Apr	2017	Apr	6,776	16 Jan	97,153	95,737
23 Apr	2017	Apr	6,498	15 Jan	96,804	95,242
22 Apr	2017	Apr	6,428	14 Jan	91,879	90,458
21 Apr	2017	Apr	6,211	13 Jan	92,706	91,154
20 Apr	2017	Apr	6,333	12 Jan	85,464	84,077
19 Apr	2017	Apr	6,491	11 Jan 91,643		90,411
18 Apr	2017	Apr	6,811	10 Jan	90,400	89,082
17 Apr	2017	Apr	6,566	09 Jan	91,420	90,057
16 Apr	2017	Apr	6,789	08 Jan	85,692	84,494
15 Apr	2017	Apr	6,475	07 Jan	94,370	93,150
14 Apr	2017	Apr	6,927	06 Jan	75,345	73,864
13 Apr	2017	Apr	6,872	05 Jan	82,122	80,755
12 Apr	2017	Apr	6,782	04 Jan	83,349	82,183
11 Apr	2017	Apr	6,705	03 Jan	72,074	70,791
10 Apr	2017	Apr	6,783	02 Jan	77,541	76,885
09 Apr	2017	Apr	7,002	01 Jan	64,299	63,304
08 Apr	2017	Apr	6,908	31 Dec	81,235	80,047
07 Apr	2017	Apr	6,755	30 Dec	85,970	84,547
06 Apr	2017	Apr	7,151	29 Dec	83,776	82,470
05 Apr	2017	Apr	7,025	28 Dec	83,871	82,579
04 Apr	2017	Apr	7,113	27 Dec	87,245	85,997
03 Apr	2017	Apr	7,138	26 Dec 89,553		88,208
02 Apr	2017	Apr	7,113	25 Dec	90,438	89,206
01 Apr	2017	Apr	6,663	24 Dec	90,529	89,408

- 77	ENERGY GENERATED (GV	Vh)	Jan 17	Feb 17	Mar 17	Apr 17	May 17
1	AFAM (I-V)	Successor Thermal		100	1.40	130	
2	GEREGU	Successor Thermal	95	104	101	134	151
3	The state of the s	Successor Thermal	211	212	261	229	272
4	SAPELE	Successor Thermal	35	32	6	21	
5		Successor Thermal	159	214	221	196	227
6	SHIRORO	Successor Hydro	210	177	189	130	51
7	KAINJI	Successor Hydro	251	237	277	257	238
8	JEBBA	Successor Hydro	249	228	248	231	
9	AES BARGE	Legacy IPP (IPP-A)	-	1940	-	:=:	:-
10	OKPAI	Legacy IPP (IPP-A)	182	174	267	230	65
11	AFAM VI	Legacy IPP (IPP-A)	307	300	260	171	286
12	омоки	Legacy IPP (IPP-A)	48	29	40	45	60
13	TRANS-AMADI	Legacy IPP (IPP-A)	-	596	130	5-61	-
14	RIVERS IPP	Legacy IPP (IPP-A)	(2)	(T)	(E)	(T)	8
15	IBOM POWER	Legacy IPP (IPP-A)	132	32	61	53	125
16	OLORUNSOGO	Successor Thermal	57	74	97	111	120
17	омотоѕно	Successor Thermal	68	95	130	106	92
18	OLORUNSOGO NIPP	NIPP	10	7	9	6	26
19	OMOTOSHO NIPP	NIPP	53	90	111	98	67
20	ALAOJI NIPP	NIPP	31	57	79	32	75
21	SAPELE NIPP	NIPP	44	69	128	103	77
22	IHOVBOR NIPP	NIPP	48	103	76	89	97
23	GEREGU NIPP	NIPP	42	66	65	74	2.5
24	CALABAR NIPP	NIPP	75	89	126	180	185
25	NESCO	Other	8	7	7	7	7
	Total energy generated	(GWh)	2,182	2,396	2,758	2,503	1,963

## Acknowledgements/Contacts

#### Acknowledgements

We acknowledge the contributions of our strategic partner Nigerian Electricity Regulatory Commission and our technical partner, Proshare in the design, concept and production of this publication.





#### **Contact Us**

@nigerianstat

**M**BSNigeria

www.nigerianstat.gov.ng

- Head Office Address
  Plot 762,IndependenceAvenue,Central
  Business District,FCT, Abuja Nigeria.
- +234 803 386 5388
- feedback@nigerianstat.gov.ng