

# **Rail Transportation Data**

(Q2 2023)

**Report Date: September 2023** 

Data Source: National Bureau of Statistics (NBS)

## CONTENT

Methodology	3
Executive Summary	4
Quantity of Passengers (Number)	5
Volume of Goods/Cargos (Tons)	6
Revenue Generated from Passengers (N)	7
Revenue Generated from Goods/Cargos (N)	8
Other Income Receipts (N)	9
Appendix	10
Contact	11

### METHODOLOGY

Data is provided by the Nigerian Railway Corporation (NRC ) and verified and validated by the National Bureau of Statistics (NBS) .

#### **EXECUTIVE SUMMARY**

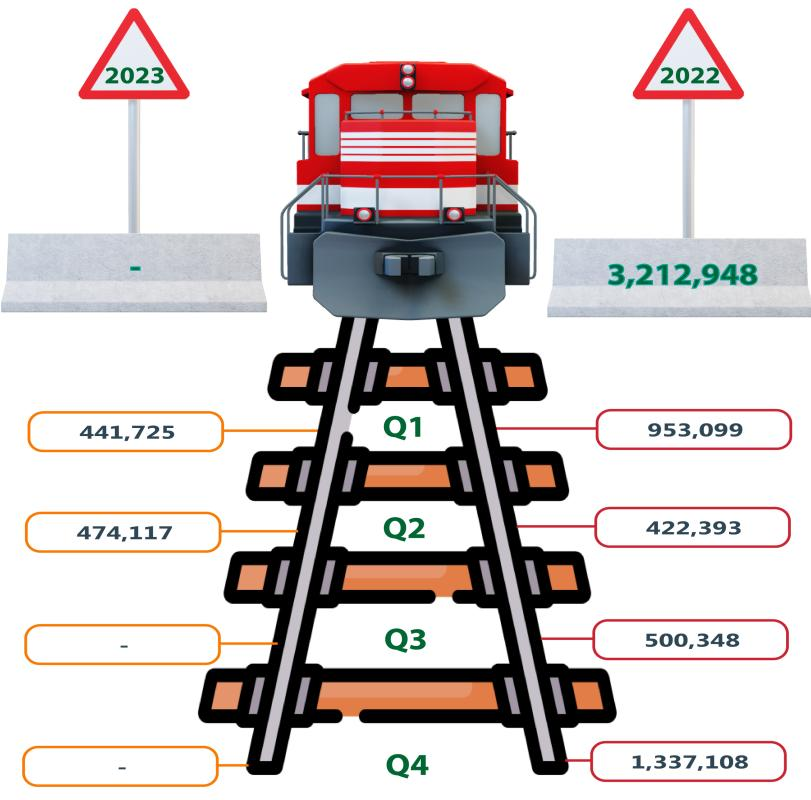
In Q2 2023, a total of 474,117 passengers travelled via rail system, relative to 422,393 reported in the corresponding quarter of 2022, indicating a growth rate of 12.25%. The volume of goods/cargos transported in Q2 2023 stood at 56,029 tons, compared to 31,197 tons recorded in Q2 2022.

In terms of revenue generation, N1.10 billion was received from passengers during the reference period, showing an increase of 83.88% from the N598.74 million recorded in the same quarter of the previous year.

Similarly, N188.03 million was collected from goods/cargos conveyed in Q2 2023, up by 105.04% from N91.70 million received in Q2 2022. In addition, other receipts amounted to N18.74 million, indicating a decline of 62.31% in Q2 2023 from the N49.73 million collected in Q2 2022.

Quantity of Passengers (Number)








# **RAIL TRANSPORTATION DATA Q2 2023**

Volume of Goods/Cargos (Tons)









Revenue Generated from Passengers (=N=)














# **RAIL TRANSPORTATION DATA Q2 2023**

Other Income Receipts (=N=)





NATIONAL BUREAU OF STATISTICS

### APPENDIX

	2022					2023
Item Description	Q2	Q3	Q4	Annual	Q1	Q2
Quantity of Passengers (Number)	422,393	500,348	1,337,108	3,212,948	441,725	474,117
Volume of Goods/Cargos (Tons)	31,197	33,312	53,136	157,024	59,966	56,029
Revenue Generated from Passen-						
gers (=N=)	598,736,300	715,091,714	1,154,677,356	4,546,342,056	768,438,658	1,100,941,295
Revenue Generated from Goods/ Cargos (=N=)	91,704,896	101,844,743	157,233,800	441,744,994	181,270,800	188,028,350
Other Income Receipts (=N=)	49,728,630	117,981,711	382,167,910	607,800,662	34,165,347	18,743,939

### CONTACT



National Bureau of Statistics Head Office

Plot 762 Independence Avenue, Central Business District, Garki Abuja. Sunday J. Ichedi Information Desk

Head, Communication & Public Relations Department (C&PRD) Phone: +2348037051701 sjichedi@nigerianstat.gov.ng Moses Mathew Statistical Information Officer

Phone: +2347069071157 matmoses@nigerianstat.gov.ng



#### @nbsnigeria



NBSNigeria



nbs\_nigeria

