

# **Rail Transportation Data**

(Q3 & Q4 2022)

Report Date: March 2023

Data Source: National Bureau of Statistics (NBS)

### CONTENT


Executive Summary	3	
Quantity of Passengers (Number)	4	
Volume of Goods/Cargos (Tons)	5	
Revenue Generated from Passengers (N)	6	
Revenue Generated from Goods/Cargos (N)	7	
Other Income Receipts (N)	8	
Methodology	9	
Appendix	10	
Contact	-11	

#### **EXECUTIVE SUMMARY**

The number of rail transport passengers in Q3 2022 was 500,348, lower than the 696,841 reported in the corresponding quarter of 2021, representing a growth rate of -28.20%. In addition, 33,312 tons of goods were transported in Q3 2022, compared to 51,726 tons reported in Q3 2021. In terms of revenue generation, N715.09 million was received from passengers over the period, lower by 60.52% relative to N1.81 billion in the same quarter of the previous year. Similarly, N101.84 million was collected in Q3 2022 as revenue from goods/ cargos, down by 7.04% from N109.56 million received in Q3 2021. Also, other receipts grew by 707.31% in Q3 2022 from the N14.61 million collected in Q3 2021.

In Q4 2022, the number of passengers rose by 30.10% to 1.34 million persons from 1.03 million persons in Q4 2021, while the volume of goods transported decreased by 1.50%. Revenue generated from passengers stood at N1.15 billion, a decrease of 39.54% from the same period last year when N1.91 billion was reported. Moreso, revenue generated from goods in Q4 2022 was N157.23 million, higher by 63.56% compared to N96.13 million reported in Q4 2021. Other income receipts stood at N382.17 million, an increase of 3,316.18% from the N11.19 million recorded in the same period of the preceding year. However, on annual basis, the number of passengers increased by 18.36%.


Quantity of Passengers (Number)



NATIONAL BUREAU OF STATISTICS


## RAIL TRANSPORTATION DATA Q3 & Q4 2022


Volume of Goods/Cargos (Tons)





### Revenue Generated from Passengers (=N=)






NATIONAL BUREAU OF STATISTICS

## **RAIL TRANSPORTATION DATA Q3 & Q4 2022**

Other Income Receipts (=N=)



NATIONAL BUREAU OF STATISTICS

#### METHODOLOGY

Data is provided by the Nigerian Railway Corporation (NRC ) and verified and validated by the National Bureau of Statistics (NBS) .

### APPENDIX

## Nigerian Railway Corporation

	2022				
	2022				
Item Description	Q1	Q2	Q3	Q4	Annual
Quantity of Passengers (Number)	953,099	422,393	500,348	1,337,108	3,212,948
Volume of Goods/Cargos (Tons)	32,139	-	33,312	53,136	118,587
Revenue Generated from Passen- gers (=N=)	2,077,836,686.00	598,736,300.00	715,091,714	1,154,677,356	4,546,342,056
Revenue Generated from Goods/ Cargos (=N=)	71,769,967.00	86,007,680.00	101,844,743	157,233,800	416,856,190
Other Income Receipts (=N=)	57,922,411.00	49,728,630.00	117,981,711	382,167,910	607,800,662



#### National Bureau of Statistics Head Office

Plot 762 Independence Avenue, Central Business District, Garki Abuja.

#### Sunday J. Ichedi Information Desk

Head, Communication & Public Relations Department (C&PRD) Phone: +2348037051701 sjichedi@nigerianstat.gov.ng Moses Mathew Statistical Information Officer

Phone: +2347069071157 matmoses@nigerianstat.gov.ng Nuhu Joseph Waney II Chief of Protocol

Phone: +2348037020063 jwnuhu@nigerianstat.gov.ng



#### @nbsnigeria



NBSNigeria



nbs\_nigeria

