



Report Date: September 2018

Data Source: National Bureau of Statistics (NBS)

Contents

Executive Summary 1
Number of Passengers 2
Volume of Goods/Cargo (Tons)
Revenue Generated from Passenger (N) 4
Revenue Generated from Goods/Cargo (N) 5
Other Income Receipt (N) 6
Methodology 7
Definition of Terms 8
Appendix 9
Acknowledgment and Contact 10

Executive Summary

The rail transportation data for Q2 2018 reflected that a total of 730,289 passengers travelled via the rail system in Q2 2018 as against 748,345 passenger recorded in Q1 2018 and 596,792 in Q2 2017 respectively, representing 22.37% growth YoY and -2.41% growth QoQ. Similarly, a total of 85,816 tons of volume of goods/cargo travelled via the rail system in Q2 2018 as against 79,750 recorded in Q1 2018 and 18,212 in Q2 2017 respectively, representing 371.21% growth YoY and 7.61% growth QoQ.

Revenue generated from passengers in Q2 2018 was put at N435,965,777 as against N413,057,019 in Q1 2018. Similarly, revenue generated from goods/cargo in Q2 2018 was put at N159,079,963 as against N151,279,394 in Q1 2018

Number of Passengers



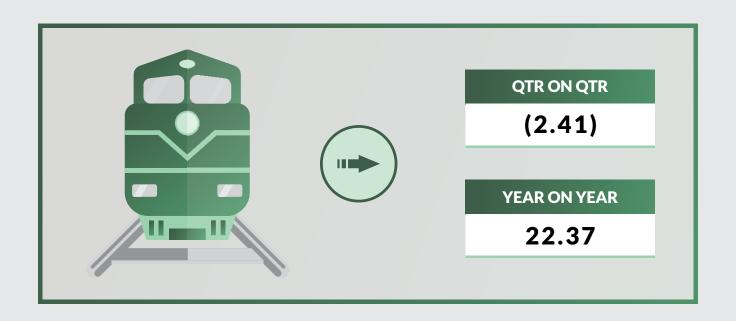


QRT 1 768,093 QRT 2 596,792 QRT 3 602,520 QRT 4 626,339





QRT 1 748,345 QRT 2 730,289



Volume of Goods/Cargo (Tons)





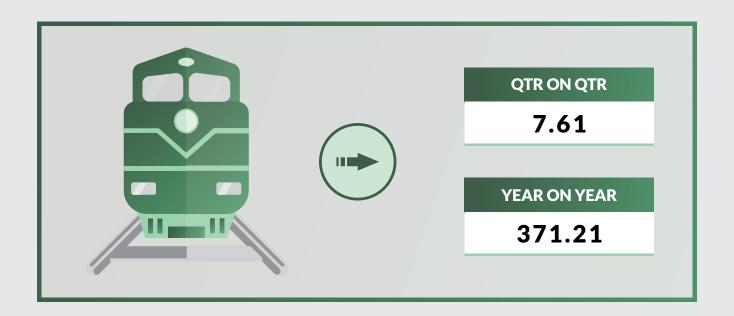
 QRT 1
 QRT 2
 QRT 3
 QRT 4

 34,843
 18,212
 19,200
 68,931

TOTAL 141,186

2018

QRT 1 QRT 2 79,750 85,816



Revenue Generated from Passenger (N)



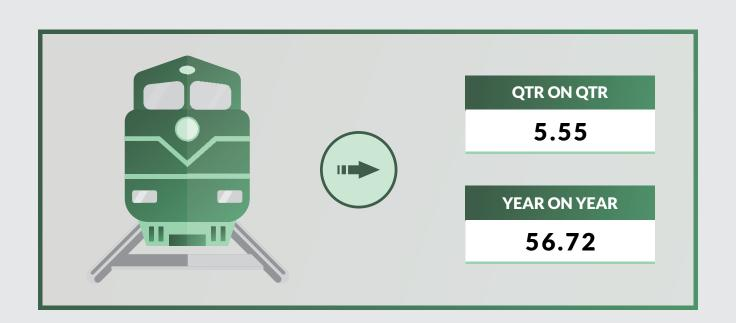


QRT 1 N343,054,442 QRT 2 N278,188,316 QRT 3 N270,615,738 QRT 4 N295,158,406





QRT 1 N413,057,019 QRT 2 N435,965,777




Revenue Generated from Goods/Cargo (N)



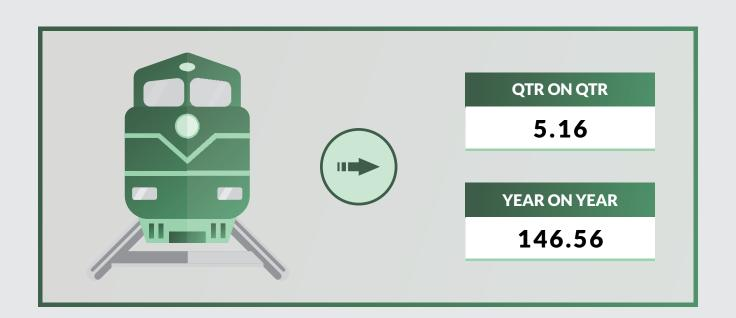


QRT 1 N131,510,703 QRT 2 N 6 4 , 5 1 8 , 8 4 4 QRT 3 N47,707,657 QRT 4 N130,214,388





QRT 1 N151,279,394 QRT 2 N 1 5 9, 0 7 9, 9 6 3



Other Income Receipt (N)



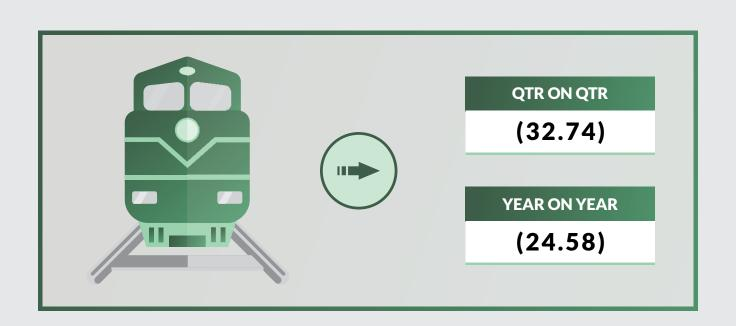


QRT 1 N45,849,312 QRT 2 N29,377,090 QRT 3 N24,179,447 QRT4 N48526950





QRT 1 N32,940,207 QRT 2 N22,155,572



Methodology

Data is provided by the Nigerian Railway Corporation (NRC) and verified and validated by the National Bureau of Statistics (NBS)

Please note that data revisions by National Statistics Offices are normal in every country in the world. Accordingly the data in this report may be revised. The most recent version is therefore the most accurate.

Definition of Terms

LAGOS MTT - Lagos Mass Transit Train from Iddo/Apapa to Ijoko

KDJ-ABV-EXP - Kaduna(Rigasa) to Abuja (Idu) Train Service

DD-IA-DD - Iddo(Lagos) to Ilorin Train Service

DD-KC-DD - Iddo(Lagos) to Kano Train Service

OA-KC-OA - Offa to Kano Train Service

KC-NRU-KC - Kano to Nguru Train Service

MX-KDJ-MX - Minna to Kaduna Train Service

PH-KC-PH - Port Harcourt to Kano Train Service

ABA-PH-ABA - Aba to Port Harcourt Train Service

ZRX-KRN-ZRX - Zaria to Kaura Namoda Train Service

OSSG/EXCURSION - Special Train eg Chartered train to move people to Oshogbo paid for by Osun State Government.

CEMENT - Cement traffic for Lafarge from Ewekoro (Ogun) to Ilorin, Minna and Kano. Also, Asaka Cement from Gombe to Kaduna.

CONT/UP/APMT - Bonded Container from Apapa Terminal port of AP Molla to Kano

CONT/UP/ICNL - Bonded Container from Apapa Terminal port for ICNL to Kaduna Inland Container Depots.

RETURN EMPTY/CONT - Return of empty Containers from Kano to Apapa

RETURN/LD/CONT - Return of empty Containers from Kaduna to Apapa

GRAINS - From up North down to Lagos.

FLOUR/ WHEAT - From Apapa Lagos to Kano

FERTILIZER - From Lagos to Kaduna

PETROLEUM - From Lagos to Kano for Nig Railway Corporation use

CATTLE - From Gusau to Lagos and from Gombe to Port Harcourt

CGGC - Track materials

ITEM DESCRIPTION	2017					2018			
	QRT 1	QRT 2	QRT 3	QRT 4	TOTAL	QRT 1	QRT 2	QTR ON QTR	YEAR ON YEAR
NUMBER OF PASSENGERS	768,093	596,792	602,520	626,339	2,593,744	748,345	730,289	(2.41)	22.37
VOLUME OF GOODS/CARGO (TONS)	34,843	18,212	19,200	68,931	141,186	79,750	85,816	7.61	371.21
REVENUE GENERATED FROM PASSENGER (N)	343,054,442	278,188,316	270,615,738	295,158,406	1,187,016,902	413,057,019	435,965,777	5.55	56.72
REVENUE GENERATED FROM GOODS/ CARGO (N)	131,510,703	64,518,844	47,707,657	130,214,388	373,951,592	151,279,394	159,079,963	5.16	146.56
OTHER INCOME RECEIPT (N)	45,849,312	29,377,090	24,179,447	48526950	147,932,799	32,940,207	22,155,572	(32.74)	(24.58)

Acknowledgements/Contacts

Acknowledgements

We acknowledge the contributions of our strategic partner the Nigerian Railway Corporation (NRC) and our technical partner, Proshare in the design, concept and production of this publication.





Contact Us

@nigerianstat

f NBSNigeria

www.nigerianstat.gov.ng

Head Office Address

Plot 762,IndependenceAvenue,Central Business District,FCT, Abuja Nigeria.

- +234 803 386 5388
- feedback@nigerianstat.gov.ng