

Road Transport Data (Q2 2020)

Report Date: September 2020

Data Source: National Bureau of Statistics / Federal Road Safety Corps (FRSC)

CONTENTS

Executive Summary	1
All States Data	
Abia ·····	2
FCT, Abuja · · · · · · · · · · · · · · · · · · ·	3
Adamawa Akwa ibom	4 5
Anambra · · · · · · · · · · · · · · · · · · ·	_
Bauchi	6
	7
Bayelsa · · · · · · · · · · · · · · · · · · ·	8
Benue · · · · · · · · · · · · · · · · · · ·	9
Borno ·····	10
Cross river	11
Delta · · · · · · · · · · · · · · · · · · ·	12
Ebonyi · · · · · · · · · · · · · · · · · · ·	13
Edo	14
Ekiti · · · · · · · · · · · · · · · · · ·	15
Enugu ·····	16
Gombe	17
Imo · · · · · · · · · · · · · · · · · · ·	18
Jigawa ·····	19
Kaduna ····	20
Kano ····	21
Katsina · · · · · · · · · · · · · · · · · · ·	22
Kebbi ····	23
Kogi ·····	24
Kwara ·····	25
Lagos ····	26
Nassarawa ·····	27
Niger · · · · · · · · · · · · · · · · · · ·	28
Ogun	29
Ondo	30
Osun · · · · · · · · · · · · · · · · · · ·	31
Оуо	32
Plateau · · · · · · · · · · · · · · · · · · ·	33
Rivers	34
Sokoto · · · · · · · · · · · · · · · · · ·	35
Taraba	36
Yobe · · · · · · · · · · · · · · · · · · ·	37
Zamfara · · · · · · · · · · · · · · · · · ·	38
Total · · · · · · · · · · · · · · · · · · ·	39
Sex Distribution of Persons Killed In Road Traffic Crashes	40
Adult/Child Distribution of Persons Killed In Road Traffic Crashes	41
Sex Distribution of Persons Injured In Road Traffic Crashes	42
Adult/Child Distribution of Persons Injured In Road Traffic Crashes	43
Number of Vehicles Involved In Road Traffic Crashes	44
Category of Vehicles Involved In Road Traffic Crashes	
	45
Number Plate and License Produced	46
Methodology	47
Appendix ·····	48
Acknowledgements/Contacts	55

EXECUTIVE SUMMARY

The Q2 2020 road transport data reflected that 2,080 road crashes occurred in Q2 2020. Speed violation is reported as the major cause of road crashes in Q2 2020 and it accounted for 47% of the total road crashes reported, Wrongful overtaking followed closely as it accounted for 10% of the total road crashes recorded while Dangerous Overtaking recorded the least of the total road crashes reported.

A total of 5,535 Nigerians got injured in the road traffic crashes recorded. Out of the total Nigerians that got injured, 5,166 are adults representing 93% while the remaining 369 Nigerians are children representing 7%. 4,393 male Nigerians, representing 79%, got injured in road crashes in Q2 2020 while 1,142 female Nigerians, representing 21% got injured.

Similarly, a total of 855 Nigerians got killed in the road traffic crashes recorded in Q2 2020. Out of the total Nigerians that got killed, 788 are adults representing 92% of the figure while the remaining 67 Nigerians are children representing 8%. 694 male Nigerians, representing 81%, got killed in road crashes in Q2 2020 while 161 female Nigerians, representing 19% got killed.

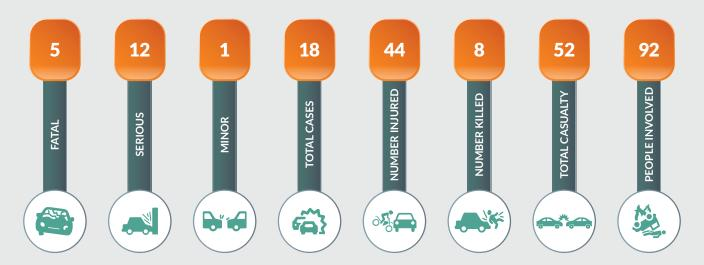
A total of 3,334 vehicles were involved in road traffic crashes in Q2 2020. Car is reported to be the major type of vehicle involved in road crashes and it accounted for 28% of the vehicles involved in road crashes reported followed by Motorcycle and Minibus as they both accounted for 24% and 15% respectively. Data on the category of vehicles involved in road crashes in Q2 2020 reflected that 64% of vehicles are commercial (2,124), 35% are private (1,166) and 1% are government with 44 vehicles involved.

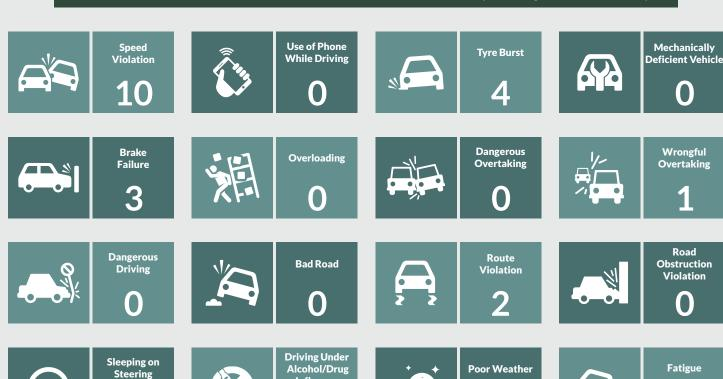
A total of 54,672 national drivers licenses were produced in Q2 2020 while a total of 155,552 vehicle number plates were produced in the same period.

ABIA STATE



ROAD TRAFFIC CRASHES ON STATE BASIS (2ND QUARTER 2020)








ABUJA FCT



ROAD TRAFFIC CRASHES ON STATE BASIS (2ND QUARTER 2020)



CAUSATIVE FACTORS OF ROAD TRAFFIC CRASHES (2ND QUARTER 2020)



0.

N

Influence






3

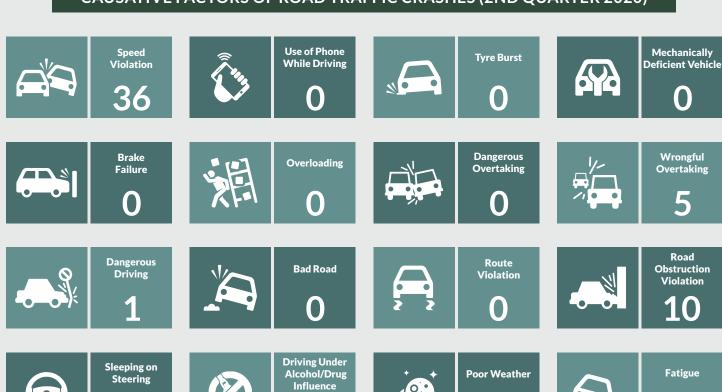
ADAMAWA



ROAD TRAFFIC CRASHES ON STATE BASIS (2ND QUARTER 2020)



CAUSATIVE FACTORS OF ROAD TRAFFIC CRASHES (2ND QUARTER 2020)






0.

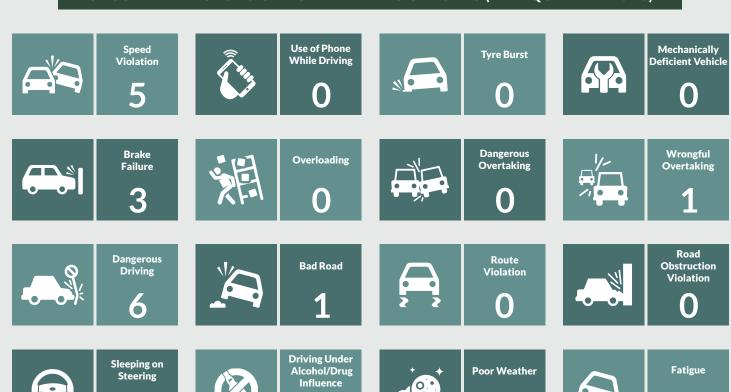
AKWA IBOM STATE



ROAD TRAFFIC CRASHES ON STATE BASIS (2ND QUARTER 2020)



CAUSATIVE FACTORS OF ROAD TRAFFIC CRASHES (2ND QUARTER 2020)

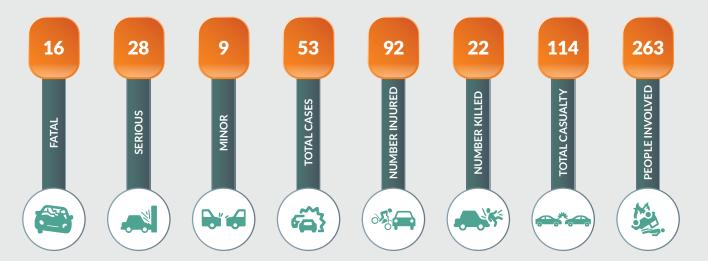




ANAMBRA STATE



ROAD TRAFFIC CRASHES ON STATE BASIS (2ND QUARTER 2020)



CAUSATIVE FACTORS OF ROAD TRAFFIC CRASHES (2ND QUARTER 2020)



0.

N




Influence

BAUCHI STATE



ROAD TRAFFIC CRASHES ON STATE BASIS (2ND QUARTER 2020)



CAUSATIVE FACTORS OF ROAD TRAFFIC CRASHES (2ND QUARTER 2020)



0.

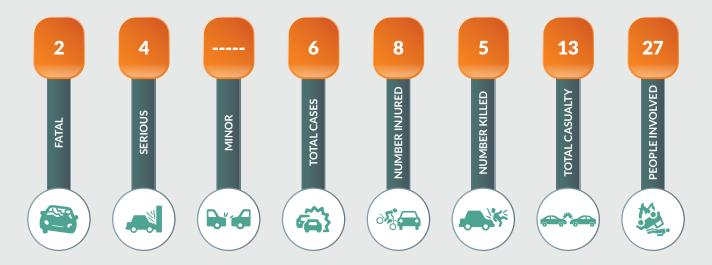


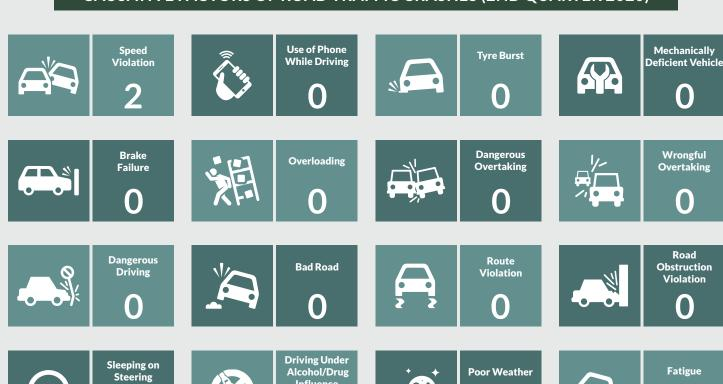
Influence

BAYELSA STATE



ROAD TRAFFIC CRASHES ON STATE BASIS (2ND QUARTER 2020)



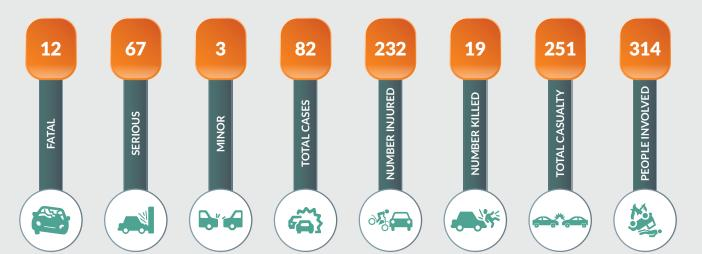




BENUE STATE



ROAD TRAFFIC CRASHES ON STATE BASIS (2ND QUARTER 2020)



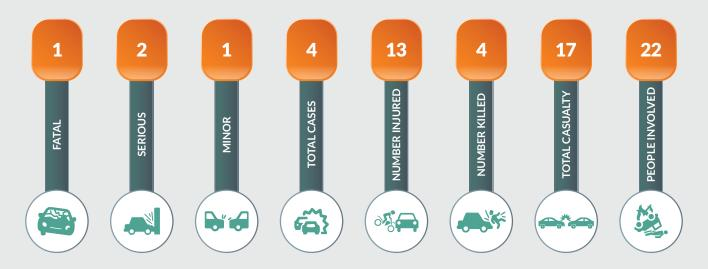


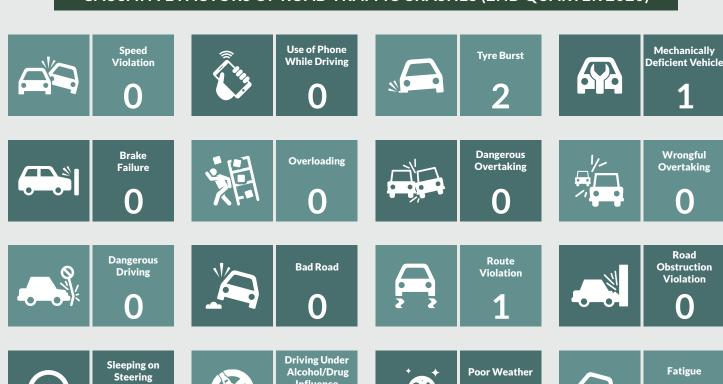


BORNO STATE



ROAD TRAFFIC CRASHES ON STATE BASIS (2ND QUARTER 2020)






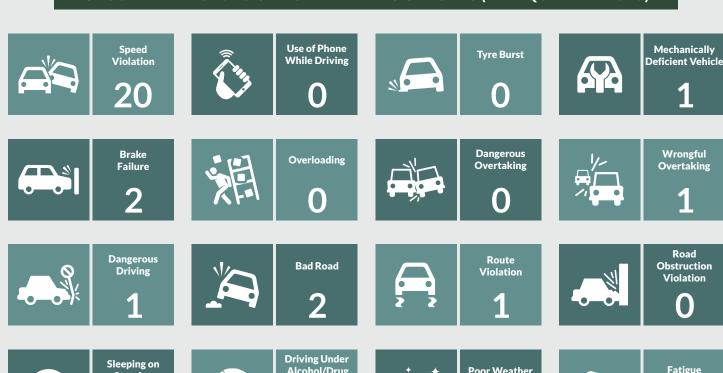


CROSS RIVER STATE



ROAD TRAFFIC CRASHES ON STATE BASIS (2ND QUARTER 2020)



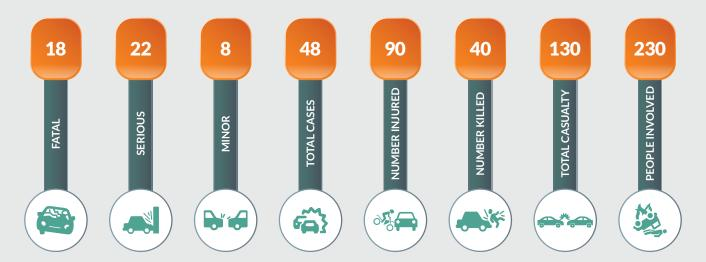




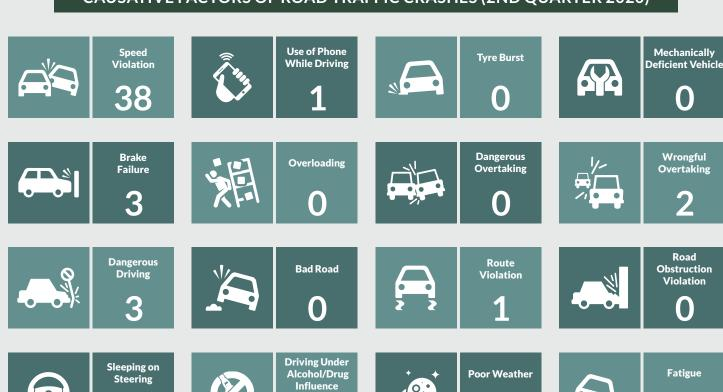
DELTA STATE



ROAD TRAFFIC CRASHES ON STATE BASIS (2ND QUARTER 2020)



CAUSATIVE FACTORS OF ROAD TRAFFIC CRASHES (2ND QUARTER 2020)



0.

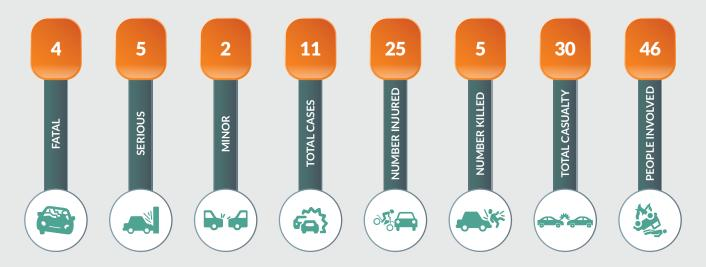
N

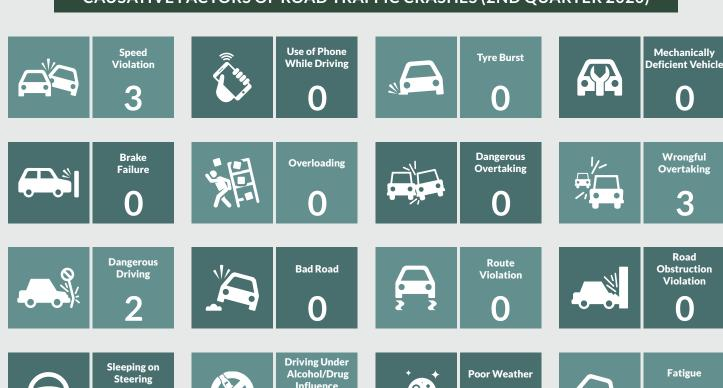


EBONYI STATE



ROAD TRAFFIC CRASHES ON STATE BASIS (2ND QUARTER 2020)








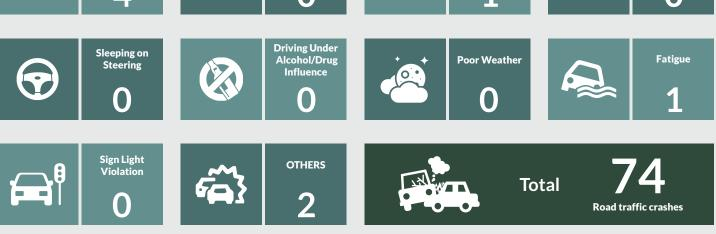
EDO STATE



ROAD TRAFFIC CRASHES ON STATE BASIS (2ND QUARTER 2020)



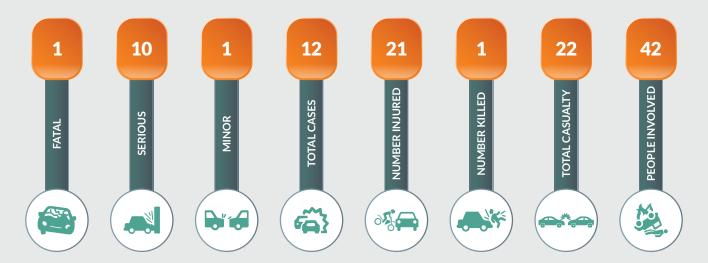




EKITI STATE




ROAD TRAFFIC CRASHES ON STATE BASIS (2ND QUARTER 2020)



CAUSATIVE FACTORS OF ROAD TRAFFIC CRASHES (2ND QUARTER 2020)



0

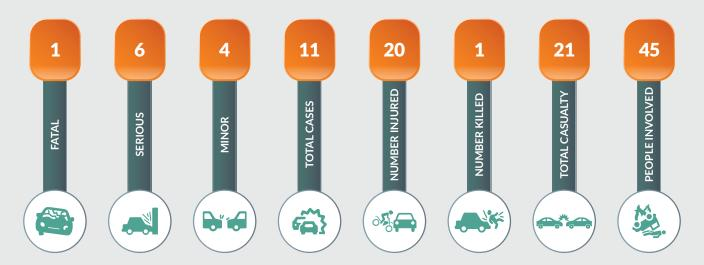


Influence

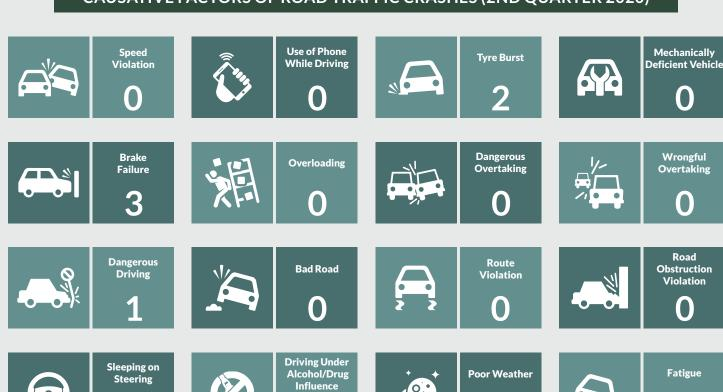
ENUGU STATE



ROAD TRAFFIC CRASHES ON STATE BASIS (2ND QUARTER 2020)



CAUSATIVE FACTORS OF ROAD TRAFFIC CRASHES (2ND QUARTER 2020)



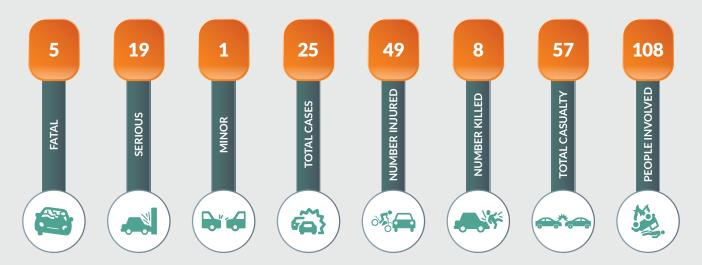
0.



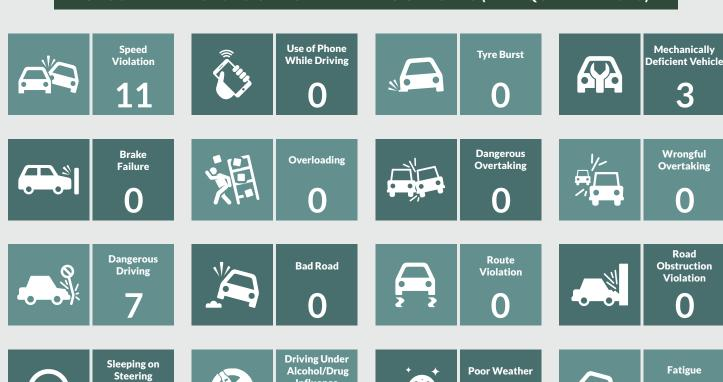
GOMBE STATE



ROAD TRAFFIC CRASHES ON STATE BASIS (2ND QUARTER 2020)



CAUSATIVE FACTORS OF ROAD TRAFFIC CRASHES (2ND QUARTER 2020)



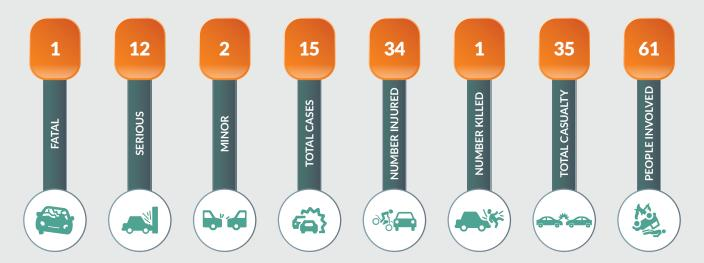


Road traffic crashes

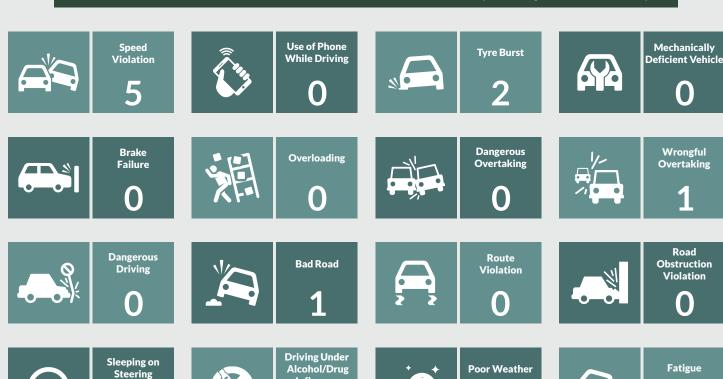
IMO STATE



ROAD TRAFFIC CRASHES ON STATE BASIS (2ND QUARTER 2020)



CAUSATIVE FACTORS OF ROAD TRAFFIC CRASHES (2ND QUARTER 2020)






Road traffic crashes

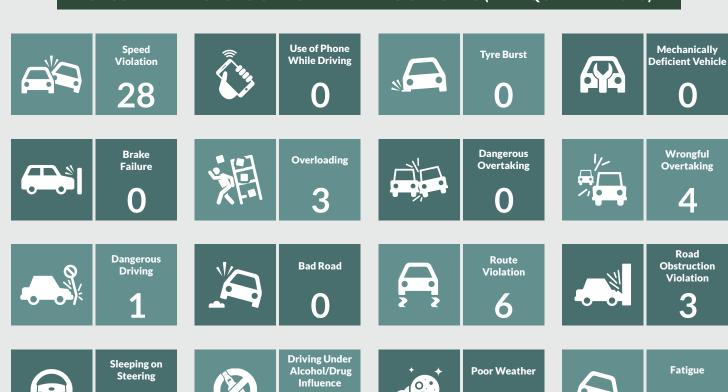
JIGAWA STATE



ROAD TRAFFIC CRASHES ON STATE BASIS (2ND QUARTER 2020)



CAUSATIVE FACTORS OF ROAD TRAFFIC CRASHES (2ND QUARTER 2020)

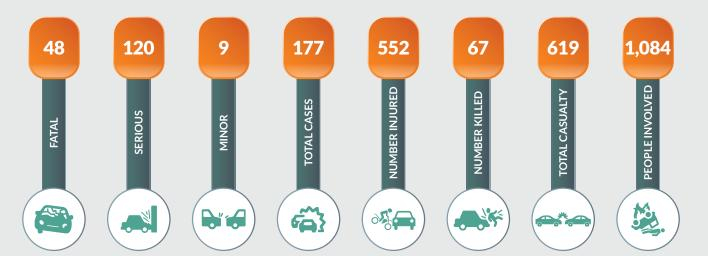


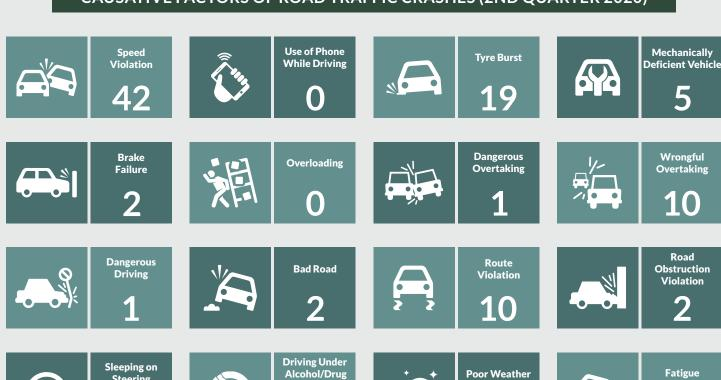


KADUNA STATE



ROAD TRAFFIC CRASHES ON STATE BASIS (2ND QUARTER 2020)








KANO STATE



ROAD TRAFFIC CRASHES ON STATE BASIS (2ND QUARTER 2020)



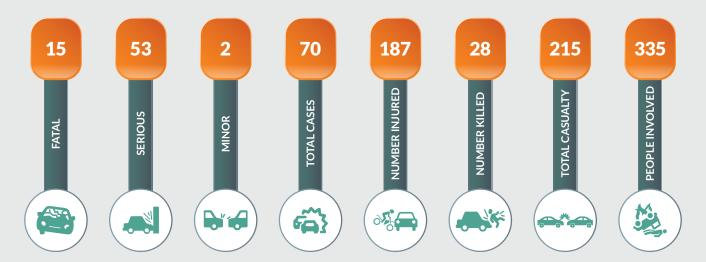




KATSINA STATE



ROAD TRAFFIC CRASHES ON STATE BASIS (2ND QUARTER 2020)



CAUSATIVE FACTORS OF ROAD TRAFFIC CRASHES (2ND QUARTER 2020)



0.





Influence




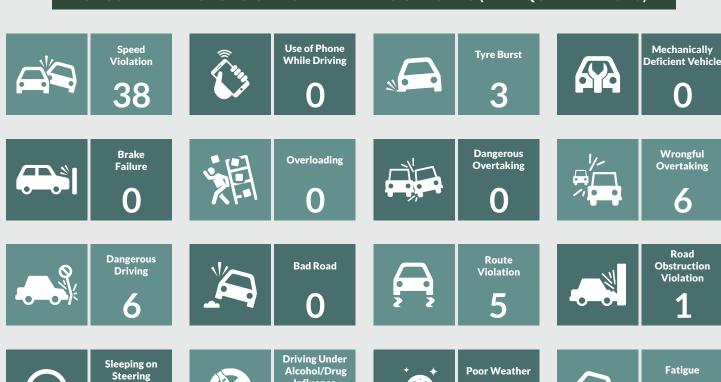
4

KEBBI STATE



ROAD TRAFFIC CRASHES ON STATE BASIS (2ND QUARTER 2020)






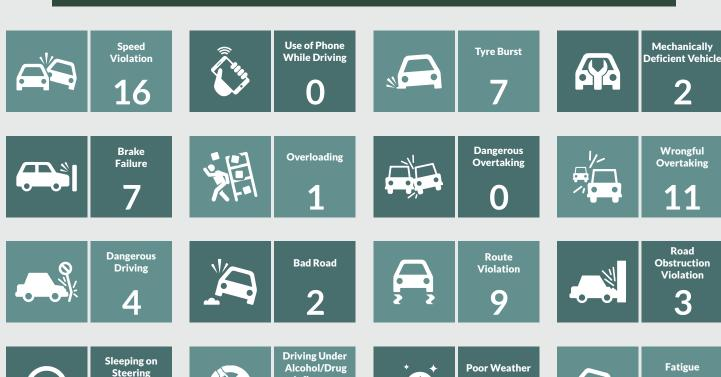


KOGI STATE



ROAD TRAFFIC CRASHES ON STATE BASIS (2ND QUARTER 2020)



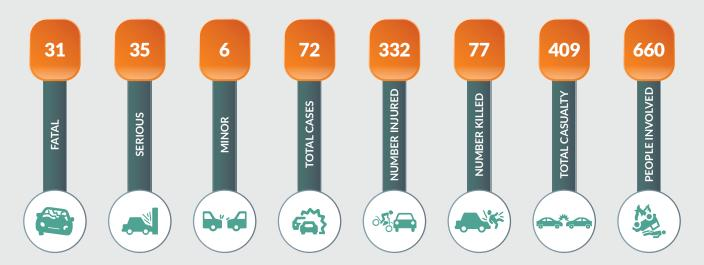




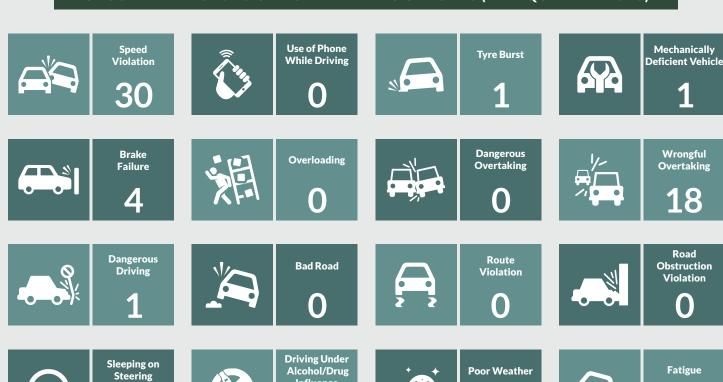
KWARA STATE



ROAD TRAFFIC CRASHES ON STATE BASIS (2ND QUARTER 2020)



CAUSATIVE FACTORS OF ROAD TRAFFIC CRASHES (2ND QUARTER 2020)



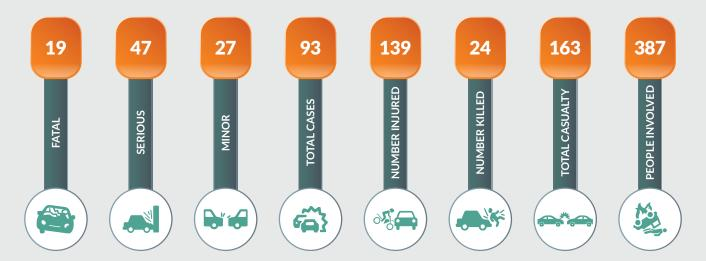


Road traffic crashes

LAGOS STATE



ROAD TRAFFIC CRASHES ON STATE BASIS (2ND QUARTER 2020)



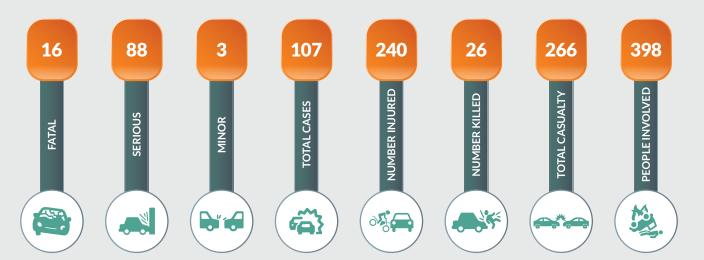




NASARAWA STATE



ROAD TRAFFIC CRASHES ON STATE BASIS (2ND QUARTER 2020)








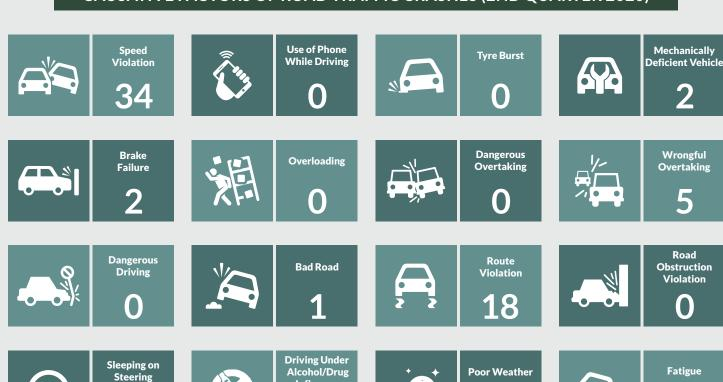
NIGER STATE



ROAD TRAFFIC CRASHES ON STATE BASIS (2ND QUARTER 2020)



CAUSATIVE FACTORS OF ROAD TRAFFIC CRASHES (2ND QUARTER 2020)

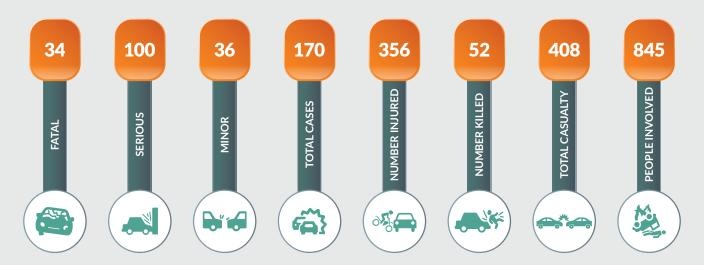




OGUN STATE



ROAD TRAFFIC CRASHES ON STATE BASIS (2ND QUARTER 2020)



CAUSATIVE FACTORS OF ROAD TRAFFIC CRASHES (2ND QUARTER 2020)



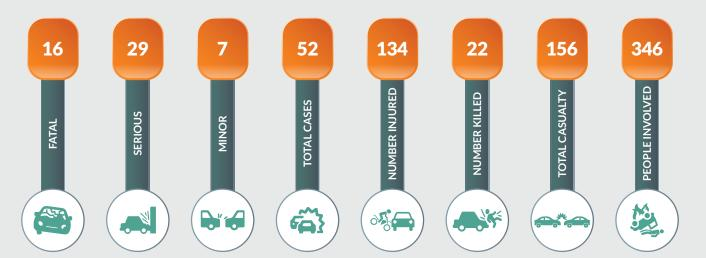


Road traffic crashes

ONDO STATE



ROAD TRAFFIC CRASHES ON STATE BASIS (2ND QUARTER 2020)



CAUSATIVE FACTORS OF ROAD TRAFFIC CRASHES (2ND QUARTER 2020)



0.

N




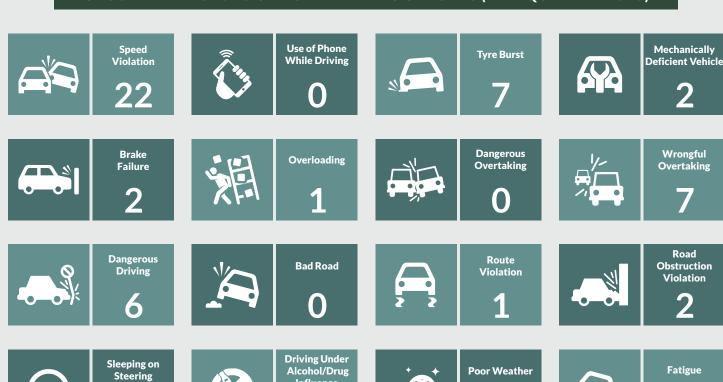
Influence

OSUN STATE



ROAD TRAFFIC CRASHES ON STATE BASIS (2ND QUARTER 2020)








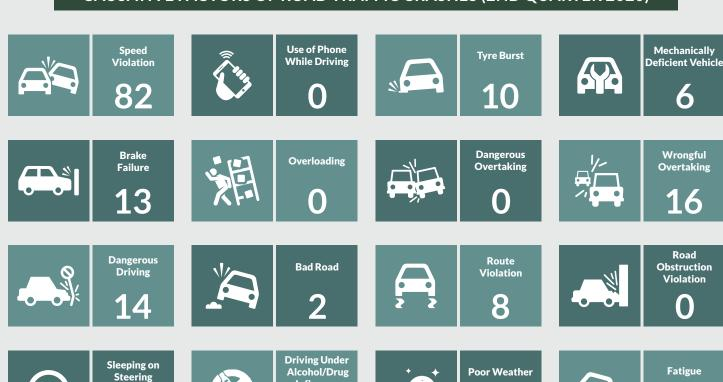
OYO STATE



ROAD TRAFFIC CRASHES ON STATE BASIS (2ND QUARTER 2020)



CAUSATIVE FACTORS OF ROAD TRAFFIC CRASHES (2ND QUARTER 2020)



0.




Influence

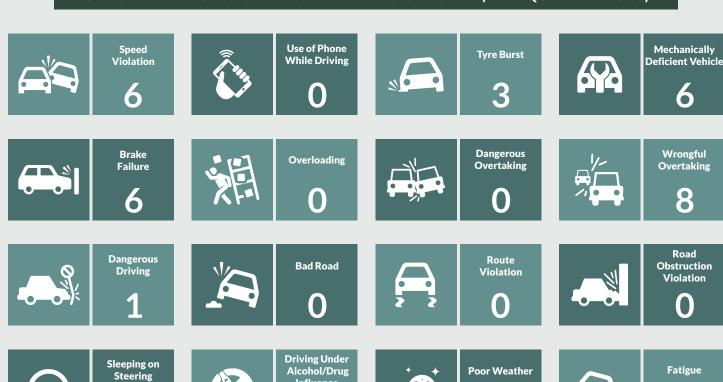
PLATEAU STATE



ROAD TRAFFIC CRASHES ON STATE BASIS (2ND QUARTER 2020)



CAUSATIVE FACTORS OF ROAD TRAFFIC CRASHES (2ND QUARTER 2020)






Road traffic crashes

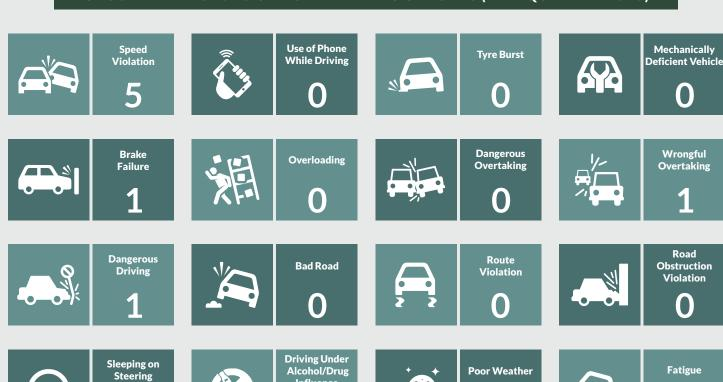
RIVERS STATE



ROAD TRAFFIC CRASHES ON STATE BASIS (2ND QUARTER 2020)



CAUSATIVE FACTORS OF ROAD TRAFFIC CRASHES (2ND QUARTER 2020)



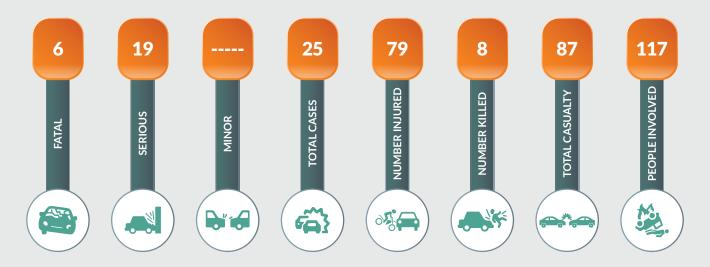


Road traffic crashes

SOKOTO STATE



ROAD TRAFFIC CRASHES ON STATE BASIS (2ND QUARTER 2020)



CAUSATIVE FACTORS OF ROAD TRAFFIC CRASHES (2ND QUARTER 2020)



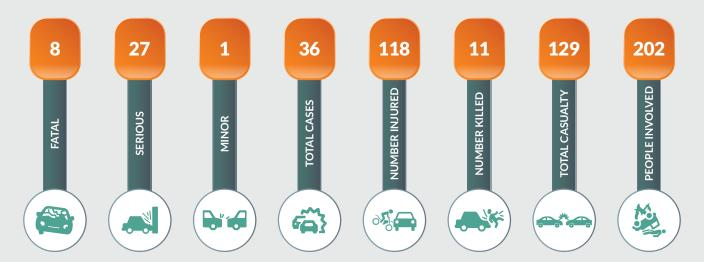


Road traffic crashes

TARABA STATE



ROAD TRAFFIC CRASHES ON STATE BASIS (2ND QUARTER 2020)



CAUSATIVE FACTORS OF ROAD TRAFFIC CRASHES (2ND QUARTER 2020)



0.



10



Influence



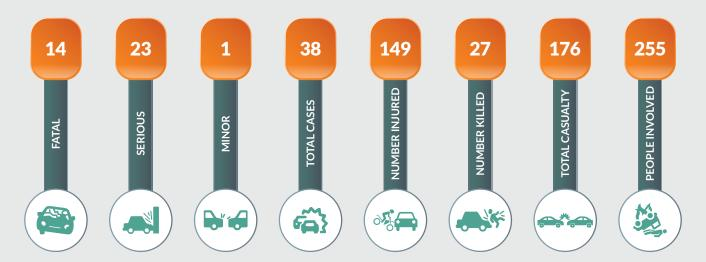
N

N

YOBE STATE



ROAD TRAFFIC CRASHES ON STATE BASIS (2ND QUARTER 2020)



CAUSATIVE FACTORS OF ROAD TRAFFIC CRASHES (2ND QUARTER 2020)

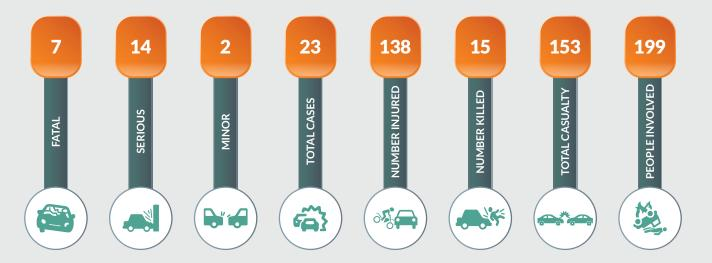




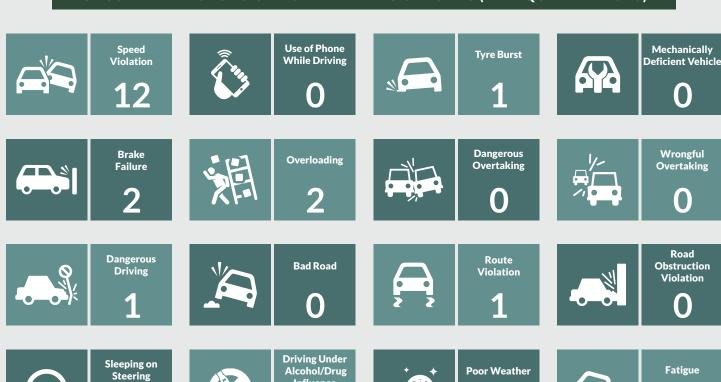
ZAMFARA STATE



ROAD TRAFFIC CRASHES ON STATE BASIS (2ND QUARTER 2020)



CAUSATIVE FACTORS OF ROAD TRAFFIC CRASHES (2ND QUARTER 2020)

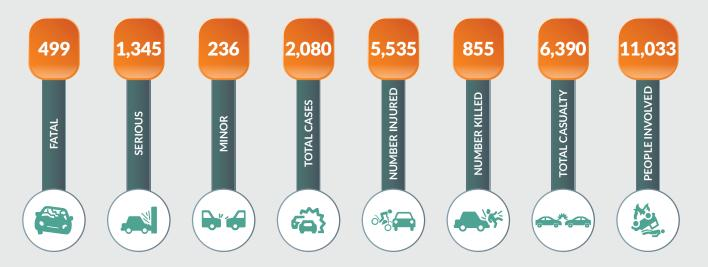




TOTAL STATE



ROAD TRAFFIC CRASHES ON STATE BASIS (2ND QUARTER 2020)



CAUSATIVE FACTORS OF ROAD TRAFFIC CRASHES (2ND QUARTER 2020)





0.

Influence

Steering

Sex Distribution of Persons Killed In Road Traffic Crashes



MALE FEMALE FREQUENCY FREQUENCY 694 161 **MALE FEMALE** PERCENTAGE **PERCENTAGE** 81% 19%



Adult/Child Distribution of Persons Killed In Road Traffic Crashes



ADULT CHILD FREQUENCY FREQUENCY 788 67 ADULT CHILD PERCENTAGE **PERCENTAGE** 92% 8%



Sex Distribution of Persons Injured In Road Traffic Crashes



MALE
THE THE TENTE THE TEN

FEMALE ***

FREQUENCY

1,142

MALE **TÜÜÜÜ**ÜÜ

PERCENTAGE

79%

FEMALE



PERCENTAGE

21%

Total 5,535

Adult/Child Distribution of Persons Injured In Road Traffic Crashes



ADULT CHILD FREQUENCY FREQUENCY 5,166 369 **ADULT CHILD PERCENTAGE PERCENTAGE** 93% 7%



Number of Vehicles Involved In Road Traffic Crashes



VEHICLES INVOLVED

Bicycle

9

3-6

Motorcycle

813

Tricycle

136

Car

958

المراكات

SUV(Jeep)

79

Van

15

0 0

Minibus

491



Luxury Bus

3



Pick-up

85

Truck

462



Tanker

89



Trailer

173



Others

21




Total

3,334

Category of Vehicles Involved In Road Traffic Crashes

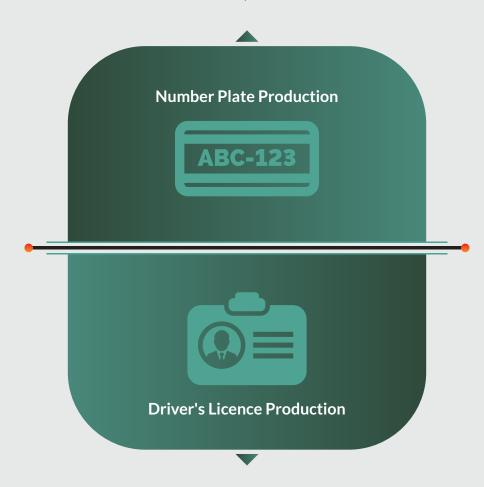




Number Plate and License Produced



155,552



54,672

METHODOLOGY

Data is supplied administratively by the Federal Road Safety Corps (FRSC) and verified and validated by the National Bureau of Statistics, Nigeria (NBS).

APPENDIX

ROAD TRAFFIC CRASHES ON STATE BASIS (2 ND QUARTER 2020)

STATE	FATAL	SERIOUS	MINOR	TOTAL CASES	NUMBER INJURED	NUMBER KILLED	TOTAL CASUALTY	PEOPLE INVOLVED	
Abia	5	12	1	18	44	8	52	92	
Adamawa	9	37	2	48	115	17	132	226	
Akwa Ibom	1	11	6	18	20	1	21	67	
Anambra	16	28	9	53	92	22	114	263	
Bauchi	32	46	-	78	313	55	368	501	
Bayelsa	2	4	-	6	8	5	13	27	
Benue	12	67	3	82	232	19	251	314	
Borno	1	2	1	4	13	4	17	22	
Cross River	10	11	6	27	47	15	62	143	
Delta	18	22	8	48	90	40	130	230	
Ebonyi	4	5	2	11	25	5	30	46	
Edo	20	30	11	61	163	51	214	363	
Ekiti	1	10	1	12	21	1	22	42	
Enugu	1	6	4	11	20	1	21	45	
FCT	22	108	35	165	303	25	328	723	
Gombe	5	19	1	25	49	8	57	108	
Imo	1	12	2	15	34	1	35	61	
Jigawa	9	34	1	44	146	13	159	262	
Kaduna	48	120	9	177	552	67	619	1,084	
Kano	11	25	-	36	162	43	205	245	
Katsina	15	53	2	70	187	28	215	335	
Kebbi	16	55	3	74	254	29	283	353	
Kogi	12	53	15	80	189	13	202	483	
Kwara	31	35	6	72	332	77	409	660	
Lagos	19	47	27	93	139	24	163	387	
Nasarawa	16	88	3	107	240	26	266	398	
Niger	11	55	5	71	245	34	279	376	
Ogun	34	100	36	170	356	52	408	845	
Ondo	16	29	7	52	134	22	156	346	
Osun	18	23	4	45	112	15	127	256	
Оуо	40	79	19	138	296	53	349	718	
Plateau	5	33	1	39	93	13	106	189	
Rivers	3	3	2	8	25	7	32	50	
Sokoto	6	19	-	25	79	8	87	117	
Taraba	8	27	1	36	118 11		129	202	
Yobe	14	23	1	38	149	27	176	255	
Zamfara	7	14	2	23	138	15	153	199	
TOTAL	499	1,345	236	2,080	5,535	855	6,390	11,033	

SEX DISTRIBUTION OF PERSONS INJURED IN RTC (2 ND QUARTER 2020) **Persons Injured** SEX Frequency Percentage (%) 79 **MALE** 4,393 1,142 21 **FEMALE** 5,535 **TOTAL** 100 SEX DISTRIBUTION OF PERSONS INJURED IN RTC (2 ND QUARTER 2020) **Persons Injured** SEX Percentage (%) Frequency

5,166

5,535

369

93

100

ADULT

CHILD

TOTAL

SEX DISTRIBUTION OF PERSONS KILLED IN RTC (2 ND QUARTER 2020)

SEX	Persons Killed							
SEA	Frequency	Percentage						
MALE	694	81						
FEMALE	161	19						
TOTAL	855	100						

SEX DISTRIBUTION OF PERSONS KILLED IN RTC (2 ND QUARTER 2020)

SEX	Persons Killed						
SEA	Frequency	Percentage					
ADULT	788	92					
CHILD	67	8					
TOTAL	855	100					

NUMBER OF VEHICLES INVOLVED IN ROAD TRAFFIC CRASHES (2 ND QUARTER 2020) VEHICLE INVOLVED MOTORCYCLE **LUXURY BUS** 2ND QUARTER 2020 TRICYCLE MINIBUS SUV(JEEP) BICYCLE PICK-UP OTHERS TANKER TRAILER TRUCK TOTAL CAR TOTAL 813 136 958 79 15 491 3 85 462 89 173 21 3,334

CATEGORY OF VEHICLES INVOLVED IN ROAD TRAFFIC CRASHES (2 ND QUARTER 2020)

	Vehicle Categor	Vehicle Category						
	Frequency		Percentage					
PRIVATE		1,166		35.0				
COMMERCIAL		2,124		63.7				
GOVERNMENT	44			1.3				
DIPLOMAT	0			-				
TOTAL		3,334		100.00				

CAUSATIVE FACTORS OF ROAD TRAFFIC CRASHES (2 ND QUARTER 2020)																			
STATE	SPV	UPD	TBT	MDV	BFL	OVL	DOT	WOT	DGD	BRD	RTV	OBS	sos	DAD	PWR	FTQ	SLV	OTHERS	TOTAL
Abia	10	0	4	0	3	0	0	1	0	0	2	0	0	0	0	0	0	0	20
Adamawa	36	0	0	0	0	0	0	5	1	0	0	10	0	0	0	0	0	0	52
Akwa Ibom	5	0	0	0	3	0	0	1	6	1	0	0	0	0	0	0	0	0	16
Anambra	20	0	2	1	9	0	0	3	2	0	2	0	0	0	0	0	2	0	41
Bauchi	28	1	10	1	0	1	1	20	13	3	7	2	0	0	0	0	1	0	88
Bayelsa	2	0	0	0	0	0	0	0	0	0	0	0	0	0	0	0	0	0	2
Benue	81	0	0	1	0	0	0	1	1	0	0	0	0	0	0	0	0	0	84
Borno	0	0	2	1	0	0	0	0	0	0	1	0	0	0	0	0	1	0	5
Cross River	20	0	0	1	2	0	0	1	1	2	1	0	0	0	0	0	0	2	30
Delta	38	1	0	0	3	0	0	2	3	0	1	0	0	0	0	0	1	0	49
Ebonyi	3	0	0	0	0	0	0	3	2	0	0	0	0	0	0	0	0	0	8
Edo	43	0	0	1	17	0	0	5	4	0	1	0	0	0	0	1	0	2	74
Ekiti	4	0	0	1	2	0	0	0	0	1	0	0	1	0	0	0	4	3	16
Enugu	0	0	2	0	3	0	0	0	1	0	0	0	0	0	0	0	6	0	12
FCT	71	0	3	1	2	0	0	6	5	0	3	1	0	0	0	3	60	0	155
Gombe	11	0	0	3	0	0	0	0	7	0	0	0	0	0	0	0	3	0	24
Imo	5	0	2	0	0	0	0	1	0	1	0	0	0	0	0	0	0	0	9
Jigawa	28	0	0	0	0	3	0	4	1	0	6	3	0	0	0	0	1	0	46
Kaduna	42	0	19	5	2	0	1	10	1	2	10	2	2	0	1	3	31	1	132
Kano	11	0	1	0	1	4	0	1	13	0	1	0	0	0	0	0	1	0	33
Katsina	43	5	0	2	2	0	0	3	16	1	1	0	0	0	4	0	0	0	77
Kebbi	38	0	3	0	0	0	0	6	6	0	5	1	1	0	0	0	1	2	63
Kogi	16	0	7	2	7	1	0	11	4	2	9	3	1	0	0	0	27	0	90
Kwara	30	0	1	1	4	0	0	18	1	0	0	0	0	0	0	0	23	0	78
Lagos	43	0	2	1	19	1	0	3	4	5	7	0	0	2	0	0	0	5	92
Nasarawa	41	0	1	3	1	1	0	36	21	0	11	0	0	3	0	5	17	20	160
Niger	34	0	0	2	2	0	0	5	0	1	18	0	0	0	0	0	1	0	63
Ogun	104	1	13	5	13	0	0	13	12	0	11	3	0	2	0	0	1	0	178
Ondo	32	0	2	3	2	1	0	10	5	0	2	1	0	0	0	0	0	0	58
Osun	22	0	7	2	2	1	0	7	6	0	1	2	0	0	0	0	0	0	50
Оуо	82	0	10	6	13	0	0	16	14	2	8	0	1	0	0	0	0	0	152
Plateau	6	0	3	6	6	0	0	8	1	0	0	0	0	0	0	1	4	2	37
Rivers	5	0	0	0	1	0	0	1	1	0	0	0	0	0	0	0	0	0	8
Sokoto	8	0	0	0	0	0	0	0	5	0	3	0	0	0	0	0	1	0	17
Taraba	4	0	3	0	1	0	0	1	12	0	2	0	10	0	0	0	14	0	47
Yobe	10	0	11	0	0	1	0	1	3	0	0	0	1	0	0	0	0	0	27
Zamfara	12	0	1	0	2	2	0	0	1	0	1	0	0	0	0	0	0	1	20
Total	988	8	109	49	122	16	2	203	173	21	114	28	17	7	5	13	200	38	2,113

LEGEND OF CAUSATIVE FACTORS CODE						
CAUSATIVE FACTORS	CODE					
Speed Violation (SPV)	SPV					
Use of Phone While Driving (UPWD)	UPWD					
Tyre Burst (TBT)	TBT					
Mechanically Deficient Vehicle (MDV)	MDV					
Brake Failure (BFL)	BFL					
Overloading (OVL)	OVL					
Dangerous Overtaking (DOT)	DOT					
Wrongful Overtaking (WOT)	WOT					
Dangerous Driving (DGD)	DGD					
Bad Road (BRD)	BRD					
Route Violation (RTV)	RTV					
Road Obstruction Violation (OBS)	OBS					
Sleeping on Steering (SOS)	SOS					
Driving Under Alcohol/Drug Influence (DAD)	DAD					
Poor Weather (PWR)	PWR					
Fatigue (FTQ)	FTQ					
Sign Light Violation (SLV)	SLV					
Others	ОТН					

NUMBER PLATE AND LICENSE PRODUCED IN 2ND QUARTER 2020 S/N 2ND QUARTER, 2020 1 NUMBER PLATE PRODUCTION 155,552 2 DRIVER'S LICENCE PRODUCTION 54,672

ACKNOWLEDGEMENTS/CONTACTS

Acknowledgements

We acknowledge the contributions of our strategic partner Federal Road Safety Corps (FRSC) and our technical partner, Proshare in the design, concept and production of this publication.





Contact Us

@nigerianstat

- **F** NBSNigeria
- www.nigerianstat.gov.ng

- Head Office Address
 Plot 762,Independence Avenue, Central
 Business District, FCT, Abuja Nigeria.
- +234 803 386 5388
- feedback@nigerianstat.gov.ng