

Report Date: March 2019

Data Source: National Bureau of Statistics / Federal Road Safety Corps (FRSC)

Contents

Executive Summary	1
Estimated Vehicle Population in Nigeria · · · · · · · · · · · · · · · · · · ·	2
All States Data	_
Abia·····FCT, Abuja	3
FCI, Abuja Adamawa:	5
Adamawa: Akwa ibom:	7 9
Anambra	11
Bauchi	13
Bayelsa·····	15
Benue	17
Borno	19
Cross river·····	
Delta	21
Ebonyi · · · · · · · · · · · · · · · · · · ·	23
Edo	25
	27
Ekiti	29
Enugu	31
Gombe·	33
lmo	35
Jigawa · · · · · · · · · · · · · · · · · ·	37
Kaduna	39
Kano	41
Katsina	43
Kebbi · · · · · · · · · · · · · · · · · ·	45
Kogi·····	47
Kwara	49
Lagos····	51 53
Nassarawa·····	
Niger	55
Ogun · · · · · · · · · · · · · · · · · · ·	57
Ondo	59
Osun	61
Oyo	63
Plateau	65
Rivers	67
Sokoto	69
Taraba · · · · · · · · · · · · · · · · · ·	71
Yobe· · · · · · · · · · · · · · · · · · ·	73
Zamfara·····	75
Total · · · · · · · · · · · · · · · · · · ·	77
Sex Distribution of Persons Injured In Road Traffic Crashes	79
Sex Distribution of Persons Killed In Road Traffic Crashes	80
Number of Vehicles Involved In Road Traffic Crashes	81
Category of Vehicle Involved In Road Traffic Crashes	82
National Drivers Licence Production By Month Number Plate Production	83
Number Plate Production	84
Methodology	85
Appendix	86
Acknowledgements/Contacts	97

Executive Summary

The Q4 2018 road transport data reflected that 2,532 road crashes occurred in Q4 2018. Speed violation is reported as the major cause of road crashes in Q4 and it accounted for 52% of the total road crashes reported. Dangerous driving and wrongful overtaking followed closely as they both accounted for 9% and 8% of the total road crashes recorded respectively.

A total of 8,406 Nigerians got injured in the road traffic crashes recorded. 7,815 of the 8,406 Nigerians that got injured, representing 93% of the figure, are adults while the remaining 591 Nigerians, representing 7% of the figure are children. 6,194 male Nigerians, representing 74%, got injured in road crashes in Q4 while 2,212 female Nigerians, representing 26% got injured.

Similarly, a total of 1,538 Nigerians got killed in the road traffic crashes recorded in Q4 2018. 1,422 of the 1,538 Nigerians that got killed, representing 92% of the figure, are adults while the remaining 116 Nigerians, representing 8% of the figure are children. 1,209 male Nigerians, representing 79%, got killed in road crashes in Q4 while 329 female Nigerians, representing 21% got killed.

Estimated vehicle population in Nigeria as at Q4 2018 was put at 11,826,033 with the total population estimate of the country puts at 198,000,000 as at 2018. Nigeria's vehicle per population ratio is put 0.06. Data on the category of vehicles involved in road crashes in Q4 2018 reflected that 60.18% of vehicles are commercial (2,407), 38.30% are private (1,532), 1.50% are government (60) and the diplomat with one (1) vehicle involved.

A total of 185,883 national drivers licenses were produced in Q4 2018. Lagos and FCT produced the highest number of drivers' licenses while Zamfara and Kebbi States produced the least numbers of national drivers' license.

Road Transport Data - Q4 2018

Estimated Vehicle Population in Nigeria





Estimated Population

198,000,000

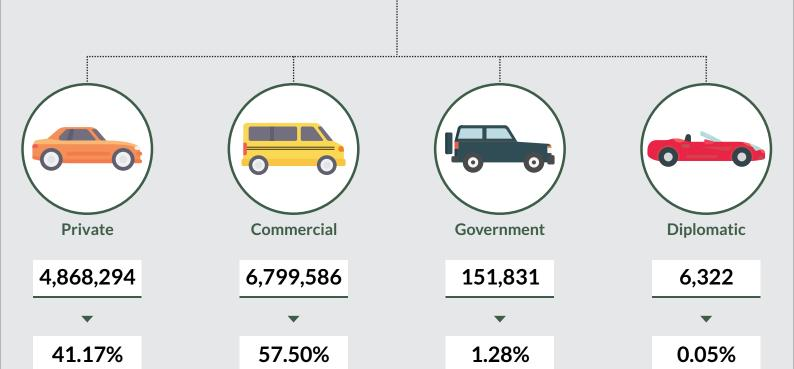


Vehicle per Population

0.06

Vehicle **Population**

11,826,033



Road Transport Data - Q4 2018

ABIA STATE



NATIONAL DRIVER'S LICENSE PRODUCTION





3,225 | 1.7%

NATIONAL DRIVER'S LICENSE PRODUCTION BY CATEGORIES



3,214



COMM

11



M/C

0



0



TOTAL

3.225

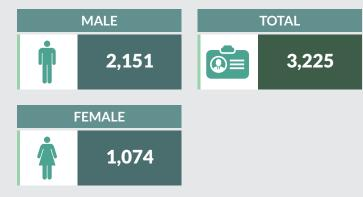
NDL PRODUCTION BY STATUS

FRESH	RENEWAL	RE-ISSUE	DIPLOMAT	TOTAL
1,178 1.6%	1,710 1.8%	337	0	3,225

NDL PRODUCED BY AGE / SEX

AGE GROUP

Group 3 : 66 above Group 1:18 - 25 1,114 401 Group 2: 26 - 65 TOTAL 3,225 1,710



ABIA STATE

ROAD TRAFFIC CRASHES BY STATE



Fatal

6



Serious

15



Minor

1



Total Cases

22



Number Injured

101



Number Killed

8



Total Casualty

109



People Involved

231

CAUSATIVE FACTORS OF ROAD TRAFFIC CRASHES



Speed Violation

14



Use of Phone While Driving

1



Tyre Burst

1



Mechanically Deficient Vehicle

0



Brake Failure

3



Overloading

O



Dangerous Overtaking

0



Wrongful Overtaking

3



Dangerous Driving

4



Bad Road

 \mathbf{O}



Route Violation

3



Road Obstruction Violation

0



Sleeping on Steering

U



Driving Under Alcohol/Drug Influence

U



Poor Weather



Fatigue

0



Sign Light Violation

0



OTHERS

0



Total

Road Transport Data - Q4 2018 **ABUJA FCT**



NATIONAL DRIVER'S LICENSE PRODUCTION





20,573

11.1%

NATIONAL DRIVER'S LICENSE PRODUCTION BY CATEGORIES



20,550



COMM

23



M/C

0



0



TOTAL

20,573

NDL PRODUCTION BY STATUS

FRESH	RENEWAL RE-ISSUE		DIPLOMAT	TOTAL
9,557 12.7%	9,725 10.2%	1,291	0	20,573

NDL PRODUCED BY AGE / SEX

AGE GROUP

Group 1:18 - 25 Group 3:66 above 8,557 2,291 Group 2: 26 - 65 TOTAL

9,725

20,573

SEX

MALE TOTAL 12,450 20,573

FEMALE 8,123

ABUJA FCT

ROAD TRAFFIC CRASHES BY STATE



Fatal

46



Serious

151



Minor

37



Total Cases

234



526



Number Killed

77



Total Casualty

603



People Involved

1,349

CAUSATIVE FACTORS OF ROAD TRAFFIC CRASHES



Speed Violation

150



Use of Phone While Driving

0



Tyre Burst

18



Mechanically Deficient Vehicle

7



Brake Failure

5



Overloading

O



Dangerous Overtaking

1



Wrongful Overtaking

12



Driving

51



Bad Road

0



Violation

12



Road Obstruction Violation

3



Sleeping on Steering

0



Driving Under Alcohol/Drug Influence

U



Poor Weather



Fatigue

9



Sign Light Violation

8



OTHERS

0



Total

Road Transport Data - Q4 2018

ADAMAWA STATE



NATIONAL DRIVER'S LICENSE PRODUCTION





1,093 0.6%

NATIONAL DRIVER'S LICENSE PRODUCTION BY CATEGORIES



1,091



COMM

2



M/C

0



0



TOTAL

1,093

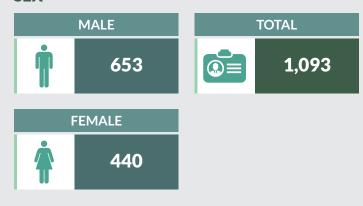
NDL PRODUCTION BY STATUS

FRESH	RENEWAL	RE-ISSUE	DIPLOMAT	TOTAL
295 0.4%	603 0.6%	195	0	1,093

NDL PRODUCED BY AGE / SEX

AGE GROUP

Group 3 : 66 above Group 1:18 - 25 295 295 Group 2: 26 - 65 TOTAL 503 1,093



ADAMAWA STATE

ROAD TRAFFIC CRASHES BY STATE



Fatal

8



Serious

27



Minor

2



Total Cases

37



Number Injured

106



Number Killed

12



Total Casualty

118



People Involved

188

CAUSATIVE FACTORS OF ROAD TRAFFIC CRASHES



Speed Violation

17



Use of Phone While Driving

0



Tyre Burst

1



Mechanically Deficient Vehicle

0



Brake Failure

O



Overloading

O



Dangerous Overtaking

 \mathbb{O}



Wrongful Overtaking

3



Driving

2



Bad Road

 \mathbf{O}



Violation

3



Road Obstruction Violation

7



Sleeping on Steering

U



Driving Under Alcohol/Drug Influence

U



Poor Weather



Fatigue

0



Sign Light Violation

8



OTHERS

0



Total

Road Transport Data - Q4 2018 **AKWA IBOM STATE**



NATIONAL DRIVER'S LICENSE PRODUCTION





2,944 | 1.6%

NATIONAL DRIVER'S LICENSE PRODUCTION BY CATEGORIES



2,930



COMM

14



M/C

0



0



TOTAL

2.944

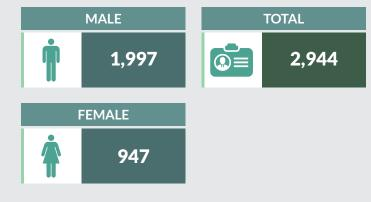
NDL PRODUCTION BY STATUS

FRESH	RENEV	NEWAL RE-ISSUE		DIPLOMAT	TOTAL
975 1.3%	1,787	1.9%	182	0	2,944

NDL PRODUCED BY AGE / SEX

AGE GROUP

Group 3:66 above Group 1:18 - 25 975 264 Group 2: 26 - 65 TOTAL 2,944 1,705



AKWA IBOM STATE

ROAD TRAFFIC CRASHES BY STATE



Fatal

7



Serious

9



Minor

4



Total Cases

20



Number Injured

49



Number Killed

27



Total Casualty

73



People Involved

109

CAUSATIVE FACTORS OF ROAD TRAFFIC CRASHES



Speed Violation

8



Use of Phone While Driving

0



Tyre Burst

2



Mechanically Deficient Vehicle

1



Brake Failure

1



Overloading

O



Dangerous Overtaking

 $\mathbf{0}$



Wrongful Overtaking

0



Dangerous Driving

3



Bad Road

 \mathbf{O}



Route Violation

0



Road Obstruction Violation

0



Sleeping on Steering

U



Driving Under Alcohol/Drug Influence

U



Poor Weather



Fatigue

0



Sign Light Violation

3



OTHERS

1



Total

Road Transport Data - Q4 2018

ANAMBRA STATE



NATIONAL DRIVER'S LICENSE PRODUCTION





5,903 3.2%

NATIONAL DRIVER'S LICENSE PRODUCTION BY CATEGORIES



5,898



COMM

5



M/C

0



0



TOTAL

5,903

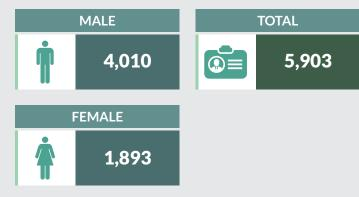
NDL PRODUCTION BY STATUS

FRESH		RENEWAL		RE-ISSUE	DIPLOMAT		TOTAL
2,360 3.	1%	3,252	3.4%	291	0		5,903

NDL PRODUCED BY AGE / SEX

AGE GROUP

Group 3:66 above Group 1:18 - 25 2,260 391 Group 2: 26 - 65 TOTAL 3,252 5,903



ANAMBRA STATE

ROAD TRAFFIC CRASHES BY STATE



Fatal

6



Serious

25



Minor

1



Total Cases

35



Number Injured

140



Number Killed

14



Total Casualty

154



People Involved

338

CAUSATIVE FACTORS OF ROAD TRAFFIC CRASHES



Speed Violation

18



Use of Phone While Driving

0



Tyre Burst

0



Mechanically Deficient Vehicle

1



Brake Failure

6



Overloading

O



Dangerous Overtaking

 $\mathbf{0}$



Wrongful Overtaking

1



Dangerous Driving

7



Bad Road

 \mathbf{O}



Route Violation

1



Road Obstruction Violation

1



Sleeping on Steering

0



Driving Under Alcohol/Drug Influence

U



Poor Weather



Fatigue

0



Sign Light Violation

0



OTHERS

0



Total

Road Transport Data - Q4 2018 **BAUCHI STATE**



NATIONAL DRIVER'S LICENSE PRODUCTION





1,531 0.8%

NATIONAL DRIVER'S LICENSE PRODUCTION BY CATEGORIES



1,527



COMM

4



M/C

0



0



TOTAL

1.531

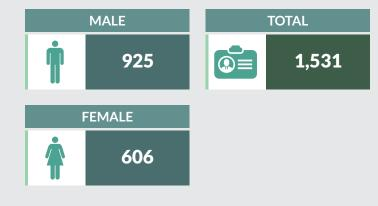
NDL PRODUCTION BY STATUS

FRESH	RENEWAL	RE-ISSUE	DIPLOMAT	TOTAL
512 0.7%	912 1.0%	107	0	1,531

NDL PRODUCED BY AGE / SEX

AGE GROUP

Group 3:66 above Group 1:18 - 25 512 119 Group 2: 26 - 65 TOTAL 1,531 900



BAUCHI STATE

ROAD TRAFFIC CRASHES BY STATE



Fatal

35



Serious

51





Total Cases

84



419



71



Total Casualty

490



People Involved

706

CAUSATIVE FACTORS OF ROAD TRAFFIC CRASHES



Speed Violation

29



Use of Phone While Driving

0



Tyre Burst

10



Mechanically Deficient Vehicle

2



Brake Failure

3



Overloading

1



Dangerous Overtaking

2



Wrongful Overtaking

11



Driving

8



Bad Road

6



Violation

1



Road Obstruction Violation

8



Sleeping on Steering

1



Driving Under Alcohol/Drug Influence

U



Poor Weather



Fatigue

1



Sign Light Violation

1



OTHERS

0



Total

Road Transport Data - Q4 2018 **BAYELSA STATE**



NATIONAL DRIVER'S LICENSE PRODUCTION





1,504 0.8%

NATIONAL DRIVER'S LICENSE PRODUCTION BY CATEGORIES



1,498



COMM

6



M/C

0



0



TOTAL

1.504

NDL PRODUCTION BY STATUS

FRESH	RENEWAL RE-ISSUE		DIPLOMAT	TOTAL
571 0.8%	799 0.8%	134	0	1,504

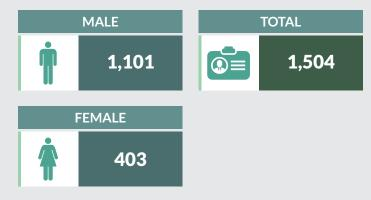
NDL PRODUCED BY AGE / SEX

AGE GROUP

Group 3:66 above Group 1:18 - 25 **521** 184 Group 2: 26 - 65 TOTAL

1,504

SEX



799

BAYELSA STATE

ROAD TRAFFIC CRASHES BY STATE



Fatal

2



Serious

7



Minor

4



Total Cases

13



Number Injured

17



Number Killed

2



Total Casualty

19



People Involved

77

CAUSATIVE FACTORS OF ROAD TRAFFIC CRASHES



Speed Violation

4



Use of Phone While Driving

0



Tyre Burst

0



Mechanically Deficient Vehicle

0



Brake Failure

3



Overloading

O



Dangerous Overtaking

 \mathbb{O}



Wrongful Overtaking

1



Dangerous Driving

U



Bad Road

 \mathbf{O}



Route Violation

1



Road Obstruction Violation

0



Sleeping on Steering

U



Driving Under Alcohol/Drug Influence

U



Poor Weather



Fatigue

0



Sign Light Violation

4



OTHERS

0



Total

Road Transport Data - Q4 2018 **BENUE STATE**



NATIONAL DRIVER'S LICENSE PRODUCTION





2,134 | 1.1%

NATIONAL DRIVER'S LICENSE PRODUCTION BY CATEGORIES



2,127



COMM

7



M/C

0



0



TOTAL

2.134

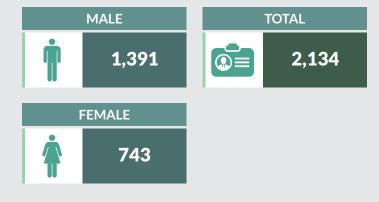
NDL PRODUCTION BY STATUS

FRESH		RENEWAL		RE-ISSUE	DIPLOMAT	TOTAL
886	1.2%	1,113	1.2%	135	0	2,134

NDL PRODUCED BY AGE / SEX

AGE GROUP

Group 3:66 above Group 1:18 - 25 800 221 Group 2: 26 - 65 TOTAL 2,134 1,113



BENUE STATE

ROAD TRAFFIC CRASHES BY STATE



Fatal

17



Serious

24



Minor

16



Total Cases

57



Number Injured

165



Number Killed

35



Total Casualty

200



People Involved

360

CAUSATIVE FACTORS OF ROAD TRAFFIC CRASHES



Speed Violation

57



Use of Phone While Driving

0



Tyre Burst

0



Mechanically Deficient Vehicle

0



Brake Failure

0



Overloading

O



Dangerous Overtaking

 $\mathbf{0}$



Wrongful Overtaking

0



Dangerous Driving

U



Bad Road

 \mathbf{O}



Route Violation

0



Road Obstruction Violation

0



Sleeping on Steering

U



Driving Under Alcohol/Drug Influence

U



Poor Weather

0



Fatigue

0



Sign Light Violation

0



OTHERS

0



Total

Road Transport Data - Q4 2018 **BORNO STATE**



NATIONAL DRIVER'S LICENSE PRODUCTION





1,725 0.9%

NATIONAL DRIVER'S LICENSE PRODUCTION BY CATEGORIES



1,725



COMM

0



M/C

0



0



TOTAL

1,725

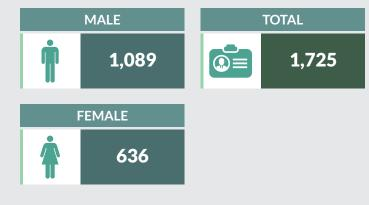
NDL PRODUCTION BY STATUS

FRESH	RENEWAL		VAL RE-ISSUE		DIPLOMAT	TOTAL
489 0.6%	1,108	1.2%	128		0	1,725

NDL PRODUCED BY AGE / SEX

AGE GROUP

Group 3:66 above Group 1:18 - 25 489 228 Group 2: 26 - 65 TOTAL 1,008 1,725



BORNO STATE

ROAD TRAFFIC CRASHES BY STATE



Fatal



Serious

8





Total Cases

15



56



28



84



People Involved

115

CAUSATIVE FACTORS OF ROAD TRAFFIC CRASHES



Speed Violation



Use of Phone While Driving



Tyre Burst



Mechanically Deficient Vehicle



Brake Failure



Overloading



Dangerous Overtaking



Wrongful Overtaking



Dangerous Driving



Bad Road



Violation



Road Obstruction Violation



Sleeping on Steering



Driving Under Alcohol/Drug Influence



Poor Weather



Fatigue



Sign Light **Violation**



OTHERS



Total

Road Transport Data - Q4 2018 **CROSS RIVER STATE**



NATIONAL DRIVER'S LICENSE PRODUCTION





1,570 0.8%

NATIONAL DRIVER'S LICENSE PRODUCTION BY CATEGORIES



1,561



COMM



M/C

0



0



TOTAL

1,570

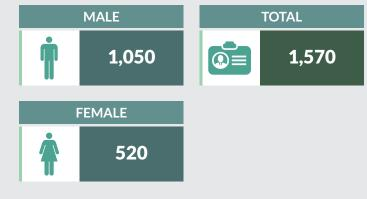
NDL PRODUCTION BY STATUS

FRESH		RENEWAL		RE-ISSUE	DIPLON	MAT TOTAL	
629 0	0.8%	849	0.9%	92	0	1,570	

NDL PRODUCED BY AGE / SEX

AGE GROUP

Group 3:66 above Group 1:18 - 25 629 137 Group 2: 26 - 65 TOTAL 804 1,570



CROSS RIVER STATE

ROAD TRAFFIC CRASHES BY STATE



Fatal

11



Serious

12





Total Cases

23



65



18



Total Casualty

83



People Involved

131

CAUSATIVE FACTORS OF ROAD TRAFFIC CRASHES



Speed Violation

11



Use of Phone While Driving

0



Tyre Burst

2



Mechanically Deficient Vehicle

0



Brake Failure

0



Overloading

O



Dangerous Overtaking

2



Wrongful Overtaking

1



Driving

3



Bad Road

U



Route Violation

O



Road Obstruction Violation

0



Sleeping on Steering

U



Driving Under Alcohol/Drug Influence

1



Poor Weather

U



Fatigue

0



Sign Light Violation

4



OTHERS

0



Total

Road Transport Data - Q4 2018 **DELTA STATE**



NATIONAL DRIVER'S LICENSE PRODUCTION





8,481 4.6%

NATIONAL DRIVER'S LICENSE PRODUCTION BY CATEGORIES



8,470



COMM

11



M/C

0



0



TOTAL

8,481

NDL PRODUCTION BY STATUS

FRESH	RENEWAL	RENEWAL RE-ISSUE		TOTAL
3,200 4.2%	4,781 5.0%	500	0	8,481

NDL PRODUCED BY AGE / SEX

AGE GROUP

Group 1:18 - 25 2,700

Group 2: 26 - 65 4,781 Group 3:66 above



TOTAL



SEX





8,481

FEMALE 3,397

DELTA STATE

ROAD TRAFFIC CRASHES BY STATE



Fatal

27



Serious

13



Minor

2



Total Cases

42



Number Injured

129



Number Killed

41



Total Casualty

170



People Involved

266

CAUSATIVE FACTORS OF ROAD TRAFFIC CRASHES



Speed Violation

18



Use of Phone While Driving

0



Tyre Burst

9



Mechanically Deficient Vehicle

1



Brake Failure

5



Overloading

1



Dangerous Overtaking

0



Wrongful Overtaking

1



Dangerous Driving

5



Bad Road

 \mathbf{O}



Violation

2



Road Obstruction Violation

1



Sleeping on Steering

0



Driving Under Alcohol/Drug Influence

U



Poor Weather



Fatigue

0



Sign Light Violation

1



OTHERS

1



Total

Road Transport Data - Q4 2018 **EBONYI STATE**



NATIONAL DRIVER'S LICENSE PRODUCTION





1,496 0.8%

NATIONAL DRIVER'S LICENSE PRODUCTION BY CATEGORIES



1,480



COMM

16



M/C

0



0



TOTAL

1.496

NDL PRODUCTION BY STATUS

FRESH	RENEWAL	RE-ISSUE	DIPLOMAT	TOTAL	
416 0.6%	930 1.0%	150	0	1,496	

NDL PRODUCED BY AGE / SEX

AGE GROUP

Group 3:66 above Group 1:18 - 25 416 250 Group 2: 26 - 65 TOTAL

1,496

SEX



FEMALE 535

830

EBONYI STATE

ROAD TRAFFIC CRASHES BY STATE



Fatal

11



Serious

14



Minor

2



Total Cases

27



Number Injured

82



Number Killed

22



Total Casualty

104



People Involved

246

CAUSATIVE FACTORS OF ROAD TRAFFIC CRASHES



Speed Violation

12



Use of Phone While Driving

0



Tyre Burst

2



Mechanically Deficient Vehicle

0



Brake Failure

3



Overloading

O



Dangerous Overtaking

 $\mathbf{0}$



Wrongful Overtaking

4



Dangerous Driving

3



Bad Road

 \mathbf{O}



Route Violation

0



Road Obstruction Violation

1



Sleeping on Steering

U



Driving Under Alcohol/Drug Influence

U



Poor Weather



Fatigue

0



Sign Light Violation

0



OTHERS

0



Total

Road Transport Data - Q4 2018 **EDO STATE**



NATIONAL DRIVER'S LICENSE PRODUCTION





6,989 3.8%

NATIONAL DRIVER'S LICENSE PRODUCTION BY CATEGORIES



6,965



COMM

24



M/C

0



0



TOTAL

6,989

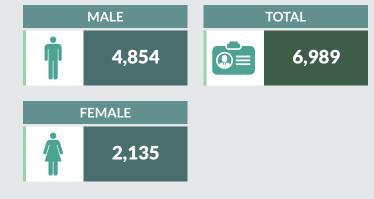
NDL PRODUCTION BY STATUS

FRESH		RENEWAL		RE-ISSUE	DIPI	LOMAT	TOTAL
3,104	4.1%	3,240	3.4%	645		0	6,989

NDL PRODUCED BY AGE / SEX

AGE GROUP

Group 3 : 66 above Group 1:18 - 25 2,756 993 Group 2: 26 - 65 TOTAL 6,989 3,240



EDO STATE

ROAD TRAFFIC CRASHES BY STATE



Fatal

15



Serious

36



Minor

4



Total Cases

55



Number Injured

199



Number Killed

37



Total Casualty

236



People Involved

487

CAUSATIVE FACTORS OF ROAD TRAFFIC CRASHES



Speed Violation

35



Use of Phone While Driving

0



Tyre Burst

3



Mechanically Deficient Vehicle

1



Brake Failure

5



Overloading

O



Dangerous Overtaking

1



Wrongful Overtaking

1



Dangerous Driving

1



Bad Road

 \mathbf{O}



Violation

2



Road Obstruction Violation

0



Sleeping on Steering

0



Driving Under Alcohol/Drug Influence

U



Poor Weather



Fatigue

0



Sign Light Violation

0



OTHERS

1



Total

Road Transport Data - Q4 2018 **EKITI STATE**



NATIONAL DRIVER'S LICENSE PRODUCTION





1,959 1.1%

NATIONAL DRIVER'S LICENSE PRODUCTION BY CATEGORIES



1,959



COMM

0



M/C

0



0



TOTAL

1,959

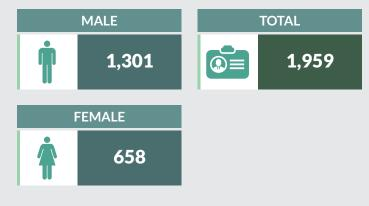
NDL PRODUCTION BY STATUS

FRESH	RENEWAL	RE-ISSUE	DIPLOMAT	TOTAL	
700 0.9%	1,100 1.2%	159	0	1,959	

NDL PRODUCED BY AGE / SEX

AGE GROUP

Group 3 : 66 above Group 1:18 - 25 700 248 Group 2: 26 - 65 TOTAL 1,011 1,959



EKITI STATE

ROAD TRAFFIC CRASHES BY STATE



Fatal



Serious

17



Minor



Total Cases

22



Number Injured

87



Number Killed



Total Casualty

89



People Involved

176

CAUSATIVE FACTORS OF ROAD TRAFFIC CRASHES



Speed Violation



Use of Phone While Driving



Tyre Burst



Mechanically Deficient Vehicle



Brake Failure



Overloading



Dangerous Overtaking



Wrongful Overtaking



Dangerous Driving



Bad Road



Violation



Road Obstruction Violation



Sleeping on Steering



Driving Under Alcohol/Drug Influence



Poor Weather



Fatigue



Sign Light Violation



OTHERS



Total

Road Transport Data - Q4 2018 **ENUGU STATE**



NATIONAL DRIVER'S LICENSE PRODUCTION





5,930 3.2%

NATIONAL DRIVER'S LICENSE PRODUCTION BY CATEGORIES



5,919



COMM

11



M/C

0



0



TOTAL

5,930

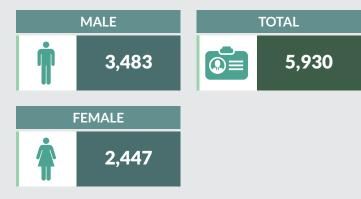
NDL PRODUCTION BY STATUS

FRESH		RENEWAL		RE-ISSUE	DIPLOMAT	TOTAL	
2,883	3.8%	2,605	2.7%	442	0	5,930	

NDL PRODUCED BY AGE / SEX

AGE GROUP

Group 3:66 above Group 1:18 - 25 2,583 742 Group 2: 26 - 65 TOTAL 2,605 5,930



ENUGU STATE

ROAD TRAFFIC CRASHES BY STATE



Fatal

17



Serious

37



Minor

5



Total Cases

59



Number Injured

198



Number Killed

40



Total Casualty

238



People Involved

643

CAUSATIVE FACTORS OF ROAD TRAFFIC CRASHES



Speed Violation

40



Use of Phone While Driving

0



Tyre Burst

2



Mechanically Deficient Vehicle

0



Brake Failure

8



Overloading

0



Dangerous Overtaking

0



Wrongful Overtaking

4



Dangerous Driving

5



Bad Road

 \mathbf{O}



Route Violation

4



Road Obstruction Violation

0



Sleeping on Steering

U



Driving Under Alcohol/Drug Influence

U



Poor Weather



Fatigue

0



Sign Light Violation

0



OTHERS

0



Total

Road Transport Data - Q4 2018 **GOMBE STATE**



NATIONAL DRIVER'S LICENSE PRODUCTION





1,524 0.8%

NATIONAL DRIVER'S LICENSE PRODUCTION BY CATEGORIES



1,521



COMM

3



M/C

0



0



TOTAL

1.524

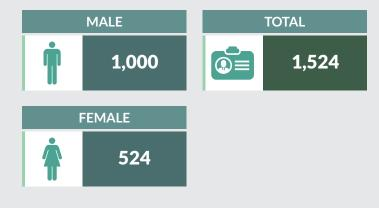
NDL PRODUCTION BY STATUS

FRESH		RENEWAL		RE-ISSUE	Е	DIPLOMAT		TOTAL	
9,557	12.7%	9,725	10.2%	1,291		0		20,573	

NDL PRODUCED BY AGE / SEX

AGE GROUP





GOMBE STATE

ROAD TRAFFIC CRASHES BY STATE



Fatal

9



Serious

63



Minor

2



Total Cases

74



Number Injured

222



Number Killed

30



Total Casualty

252



People Involved

396

CAUSATIVE FACTORS OF ROAD TRAFFIC CRASHES



Speed Violation

26



Use of Phone While Driving

0



Tyre Burst

2



Mechanically Deficient Vehicle

6



Brake Failure

1



Overloading

O



Dangerous Overtaking

 $\mathbf{0}$



Wrongful Overtaking

1



Driving

12



Bad Road

 \mathbf{O}



Route Violation

4



Road Obstruction Violation

0



Sleeping on Steering

0



Driving Under Alcohol/Drug Influence

U



Poor Weather



Fatigue

0



Sign Light Violation

3



OTHERS

 \mathbf{O}



Total

Road Transport Data - Q4 2018 **IMO STATE**



NATIONAL DRIVER'S LICENSE PRODUCTION





NATIONAL DRIVER'S LICENSE PRODUCTION BY CATEGORIES



2,958



COMM



M/C

0



0



TOTAL

2,967

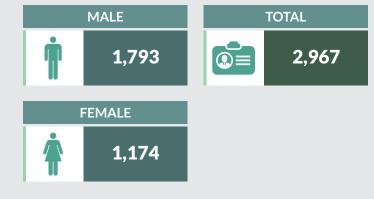
NDL PRODUCTION BY STATUS

FRESH	RENEWAL	RE-ISSUE	DIPLOMAT	TOTAL
937 1.2%	1,716 1.8%	314	0	2,967

NDL PRODUCED BY AGE / SEX

AGE GROUP

Group 1:18 - 25 Group 3:66 above 937 414 Group 2: 26 - 65 TOTAL 1,616 2,967



IMO STATE

ROAD TRAFFIC CRASHES BY STATE



Fatal

11



Serious

19



Minor

5



Total Cases

35



Number Injured

118



Number Killed

20



Total Casualty

138



People Involved

288

CAUSATIVE FACTORS OF ROAD TRAFFIC CRASHES



Speed Violation

20



Use of Phone While Driving

0



Tyre Burst

6



Mechanically Deficient Vehicle

0



Brake Failure

6



Overloading

O



Dangerous Overtaking

 $\mathbf{0}$



Wrongful Overtaking

1



Driving

3



Bad Road

 \mathbf{O}



Violation

2



Road Obstruction Violation

0



Sleeping on Steering

U



Driving Under Alcohol/Drug Influence

U



Poor Weather



Fatigue

0



Sign Light Violation

0



OTHERS

0



Total

Road Transport Data - Q4 2018 **JIGAWA STATE**



NATIONAL DRIVER'S LICENSE PRODUCTION





517

0.3%

NATIONAL DRIVER'S LICENSE PRODUCTION BY CATEGORIES



517



COMM

0



M/C

0



0



TOTAL

517

NDL PRODUCTION BY STATUS

FRESH	RENEWAL	RE-ISSUE	DIPLOMAT	TOTAL
220 0.3%	247 0.3%	50	0	517

NDL PRODUCED BY AGE / SEX

AGE GROUP

Group 1:18 - 25 185

Group 2: 26 - 65 247 Group 3:66 above



TOTAL **517**

SEX





TOTAL 517

FEMALE 182

JIGAWA STATE

ROAD TRAFFIC CRASHES BY STATE



Fatal

60



Serious

44





Total Cases

104



227



94



321



People Involved

525

CAUSATIVE FACTORS OF ROAD TRAFFIC CRASHES



Speed Violation

31



Use of Phone While Driving

1



Tyre Burst

4



Mechanically Deficient Vehicle

2



Brake Failure

0



Overloading

5



Dangerous Overtaking

O



Wrongful Overtaking

6



Dangerous Driving

1



Bad Road

0



Violation

2



Road Obstruction Violation

6



Sleeping on Steering

 \mathbf{O}



Driving Under Alcohol/Drug Influence

U



Poor Weather



Fatigue

0



Sign Light Violation

2



OTHERS

0



Total

Road Transport Data - Q4 2018 **KADUNA STATE**



NATIONAL DRIVER'S LICENSE PRODUCTION





8,940 4.8%

NATIONAL DRIVER'S LICENSE PRODUCTION BY CATEGORIES



8,930



COMM

10



M/C

0



0



TOTAL

8,940

NDL PRODUCTION BY STATUS

FRESH		RENEWAL		RE-ISSUE	DIPLOMA	TOTAL
3,199 4	1.2%	4,787	5.0%	954	0	8,940

NDL PRODUCED BY AGE / SEX

AGE GROUP

Group 1:18 - 25 Group 3:66 above 2,699

Group 2: 26 - 65

4,787

1,454

TOTAL



8,940

SEX



FEMALE 2,940

KADUNA STATE

ROAD TRAFFIC CRASHES BY STATE



Fatal

85



Serious

125



Minor

5



Total Cases

215



Number Injured

958



Number Killed

185



Total Casualty

1,143



People Involved

1,941

CAUSATIVE FACTORS OF ROAD TRAFFIC CRASHES



Speed Violation

97



Use of Phone While Driving

1



Tyre Burst

36



Mechanically Deficient Vehicle

5



Brake Failure

4



Overloading

1



Dangerous Overtaking

 $\mathbf{0}$



Wrongful Overtaking

22



Driving

16



Bad Road

7



Violation

5



Road Obstruction Violation

6



Sleeping on Steering

 \mathbf{O}



Driving Under Alcohol/Drug Influence

U



Poor Weather



Fatigue

2



Sign Light Violation

1



OTHERS

 \mathbf{O}



Total

Road Transport Data - Q4 2018 KANO STATE



NATIONAL DRIVER'S LICENSE PRODUCTION





NATIONAL DRIVER'S LICENSE PRODUCTION BY CATEGORIES



3,635



COMM

6



M/C

0



0



TOTAL

3,641

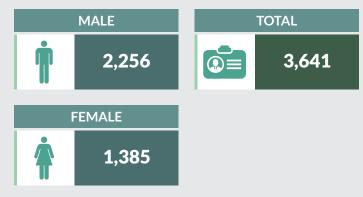
NDL PRODUCTION BY STATUS

FRESH		RENEWAL		RE-ISSUE	DIPLOMAT	TOTAL
1,568 2.19	5	1,715	1.8%	358	0	3,641

NDL PRODUCED BY AGE / SEX

AGE GROUP

Group 3:66 above Group 1:18 - 25 1,568 443 Group 2: 26 - 65 TOTAL 3,641 1,630



KANO STATE

ROAD TRAFFIC CRASHES BY STATE



Fatal

30



Serious

60



Minor

1



Total Cases

91



Number Injured

392



Number Killed

69



Total Casualty

461



People Involved

681

CAUSATIVE FACTORS OF ROAD TRAFFIC CRASHES



Speed Violation

52



Use of Phone While Driving

1



Tyre Burst

1



Mechanically Deficient Vehicle

0



Brake Failure

1



Overloading

3



Dangerous Overtaking

0



Wrongful Overtaking

9



Dangerous Driving

2



Bad Road

U



Violation

7



Road Obstruction Violation

2



Sleeping on Steering

U



Driving Under Alcohol/Drug Influence

U



Poor Weather



Fatigue

0



Sign Light Violation

0



OTHERS

0



Total

Road Transport Data - Q4 2018 **KATSINA STATE**



NATIONAL DRIVER'S LICENSE PRODUCTION





1,817 | 1.0%

NATIONAL DRIVER'S LICENSE PRODUCTION BY CATEGORIES



1,811



COMM

6



M/C

0



0



TOTAL

1,817

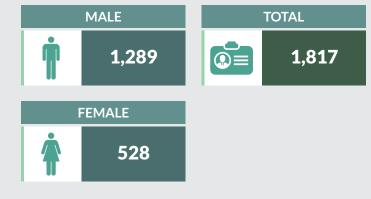
NDL PRODUCTION BY STATUS

FRESI	Н	RENEV	VAL	RE-ISSUE	DIPLOMAT	TOTAL
698	0.9%	910	1.0%	209	0	1,817

NDL PRODUCED BY AGE / SEX

AGE GROUP

Group 3:66 above Group 1:18 - 25 698 309 Group 2: 26 - 65 TOTAL 810 1,817



KATSINA STATE

ROAD TRAFFIC CRASHES BY STATE



Fatal

26



Serious

59





Total Cases

85



299



Total Casualty

347



People Involved

492

CAUSATIVE FACTORS OF ROAD TRAFFIC CRASHES



Speed Violation

47



Use of Phone While Driving

0



Tyre Burst

5



Mechanically Deficient Vehicle

1



Brake Failure

0



Overloading

3



Dangerous Overtaking

O



Wrongful Overtaking

4



Dangerous Driving

2



Bad Road

1



Route Violation

4



Road Obstruction Violation

0



Sleeping on Steering

U



Driving Under Alcohol/Drug Influence

2



Poor Weather



Fatigue

0



Sign Light Violation

4



OTHERS

0



Total

Road Transport Data - Q4 2018 **KEBBI STATE**



NATIONAL DRIVER'S LICENSE PRODUCTION





371

0.2%

NATIONAL DRIVER'S LICENSE PRODUCTION BY CATEGORIES



371



COMM

0



M/C

0



0



TOTAL

371

NDL PRODUCTION BY STATUS

FRESH		RENEWAL		RE-ISSUE	DIPLOMAT	TOTAL
142 0	0.2%	173	0.2%	56	0	371

NDL PRODUCED BY AGE / SEX

AGE GROUP

Group 1:18 - 25 142

Group 2: 26 - 65 **153** Group 3:66 above



76

TOTAL



371

SEX

MALE 214

TOTAL

371

FEMALE

KEBBI STATE

ROAD TRAFFIC CRASHES BY STATE



Fatal

6



Serious

27



Minor

7



Total Cases

40



Number Injured

150



Number Killed

22



Total Casualty

172



People Involved

261

CAUSATIVE FACTORS OF ROAD TRAFFIC CRASHES



Speed Violation

22



Use of Phone While Driving

0



Tyre Burst

1



Mechanically Deficient Vehicle

0



Brake Failure

O



Overloading

1



Dangerous Overtaking

0



Wrongful Overtaking

1



Dangerous Driving

U



Bad Road

 \mathbf{O}



Violation

1



Road Obstruction Violation

1



Sleeping on Steering

U



Driving Under Alcohol/Drug Influence

1



Poor Weather



Fatigue

0



Sign Light Violation

1



OTHERS

 $\mathbf{0}$



Total

Road Transport Data - Q4 2018 **KOGI STATE**



NATIONAL DRIVER'S LICENSE PRODUCTION





1,589 0.9%

NATIONAL DRIVER'S LICENSE PRODUCTION BY CATEGORIES



1,585



COMM

4



M/C

0



0



TOTAL

1.589

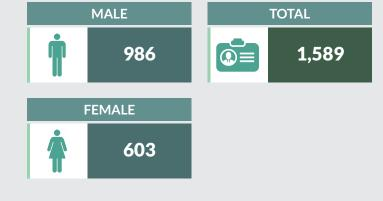
NDL PRODUCTION BY STATUS

FRESH	RENEWAL	RE-ISSUE	DIPLOMAT	TOTAL
596 0.8%	825 0.9%	168	0	1,589

NDL PRODUCED BY AGE / SEX

AGE GROUP

Group 3:66 above Group 1:18 - 25 596 268 Group 2: 26 - 65 TOTAL 725 1,589



KOGI STATE

ROAD TRAFFIC CRASHES BY STATE



Fatal

25



Serious

49



Minor

7



Total Cases

81



217



Number Killed

47



Total Casualty

264



People Involved

607

CAUSATIVE FACTORS OF ROAD TRAFFIC CRASHES



Speed Violation

49



Use of Phone While Driving

0



Tyre Burst

3



Mechanically Deficient Vehicle

1



Brake Failure

9



Overloading

2



Dangerous Overtaking

 $\mathbf{0}$



Wrongful Overtaking

14



Dangerous Driving

4



Bad Road

1



Violation

2



Road Obstruction Violation

0



Sleeping on Steering

U



Driving Under Alcohol/Drug Influence

U



Poor Weather

0



Fatigue

0



Sign Light Violation

0



OTHERS

1



Total

Road Transport Data - Q4 2018

KWARA STATE



NATIONAL DRIVER'S LICENSE PRODUCTION





NATIONAL DRIVER'S LICENSE PRODUCTION BY CATEGORIES



2,408



COMM

6



M/C

0



0



TOTAL

2.414

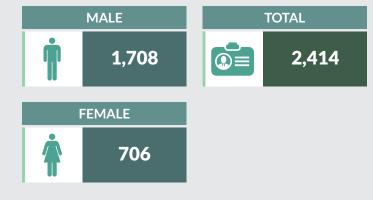
NDL PRODUCTION BY STATUS

FRESH	RENEWAL	RE-ISSUE	DIPLOMAT	TOTAL
1,293 1.7%	1,015 1.1%	106	0	2,414

NDL PRODUCED BY AGE / SEX

AGE GROUP

Group 3:66 above Group 1:18 - 25 1,293 206 Group 2: 26 - 65 TOTAL 2,414 915



KWARA STATE

ROAD TRAFFIC CRASHES BY STATE



Fatal

18



Serious

39



Minor

8



Total Cases

65



Number Injured

237



Number Killed

47



Total Casualty

284



People Involved

603

CAUSATIVE FACTORS OF ROAD TRAFFIC CRASHES



Speed Violation

35



Use of Phone While Driving

0



Tyre Burst

4



Mechanically Deficient Vehicle

0



Brake Failure

2



Overloading

O



Dangerous Overtaking

 $\mathbf{0}$



Wrongful Overtaking

7



Dangerous Driving

5



Bad Road

 \mathbf{O}



Route Violation

0



Road Obstruction Violation

1



Sleeping on Steering

 \mathbf{O}



Driving Under Alcohol/Drug Influence

U



Poor Weather



Fatigue

0



Sign Light Violation

1



OTHERS

 \mathbf{O}



Total

Road Transport Data - Q4 2018 **LAGOS STATE**



NATIONAL DRIVER'S LICENSE PRODUCTION





42,402 22.8%

NATIONAL DRIVER'S LICENSE PRODUCTION BY CATEGORIES



42,370



COMM

32



M/C

0



0



TOTAL

42402

NDL PRODUCTION BY STATUS

FRESH		
20,011	26.5%	

RENEV	VAL
18,991	19.9%

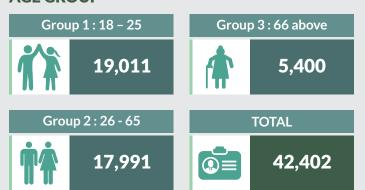
RE-ISSUE	
3,400	

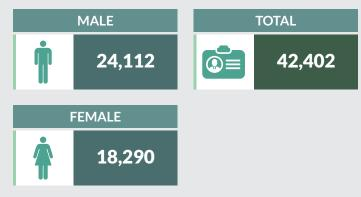
DIPLOMAT	
0	

TOTAL	
42,402	

NDL PRODUCED BY AGE / SEX

AGE GROUP





LAGOS STATE

ROAD TRAFFIC CRASHES BY STATE



Fatal

16



Serious

56



Minor

20



Total Cases

92



Number Injured

139



Number Killed

30



Total Casualty

169



People Involved

665

CAUSATIVE FACTORS OF ROAD TRAFFIC CRASHES



Speed Violation

53



Use of Phone While Driving

0



Tyre Burst

4



Mechanically Deficient Vehicle

2



Brake Failure

25



Overloading

O



Dangerous Overtaking

 $\mathbf{0}$



Wrongful Overtaking

1



Dangerous Driving

3



Bad Road

 \mathbf{O}



Route Violation





Road Obstruction Violation

0



Sleeping on Steering

U



Driving Under Alcohol/Drug Influence

U



Poor Weather



Fatigue

0



Sign Light Violation

0



OTHERS

0



Total

Road Transport Data - Q4 2018 **NASARAWA STATE**



NATIONAL DRIVER'S LICENSE PRODUCTION





2,708 | 1.5%

NATIONAL DRIVER'S LICENSE PRODUCTION BY CATEGORIES



2,707



COMM

1



M/C

0



0



TOTAL

2708

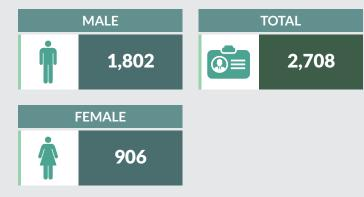
NDL PRODUCTION BY STATUS

FRESH	RENEWAL	RE-ISSUE	DIPLOMAT	TOTAL
902 1.2%	1,700 1.8%	106	0	2,708

NDL PRODUCED BY AGE / SEX

AGE GROUP

Group 3:66 above Group 1:18 - 25 902 **151** Group 2: 26 - 65 TOTAL 1,655 2,708



NASARAWA STATE

ROAD TRAFFIC CRASHES BY STATE



Fatal

29



Serious

54



Minor

40



Total Cases

123



Number Injured

425



Number Killed

79



Total Casualty

504



People Involved

904

CAUSATIVE FACTORS OF ROAD TRAFFIC CRASHES



Speed Violation

64



Use of Phone While Driving



Tyre Burst



Mechanically Deficient Vehicle



Brake Failure



Overloading



Dangerous Overtaking



Wrongful Overtaking



Driving

16



Bad Road



Violation



Road Obstruction Violation



Sleeping on Steering



Driving Under Alcohol/Drug



Poor Weather



Fatigue



Sign Light **Violation**



OTHERS



Total

Road Transport Data - Q4 2018 **NIGER STATE**



NATIONAL DRIVER'S LICENSE PRODUCTION





2,338 1.3%

NATIONAL DRIVER'S LICENSE PRODUCTION BY CATEGORIES



2,338



COMM

0



M/C

0



0



TOTAL

2,338

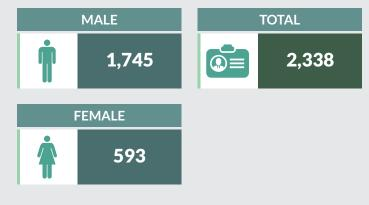
NDL PRODUCTION BY STATUS

FRESH	RENEWAL	RE-ISSUE	DIPLOMAT	TOTAL
983 1.3%	1,160 1.2%	195	0	2,338

NDL PRODUCED BY AGE / SEX

AGE GROUP

Group 3:66 above Group 1:18 - 25 838 340 Group 2: 26 - 65 TOTAL 1,160 2,338



NIGER STATE

ROAD TRAFFIC CRASHES BY STATE



Fatal

32



Serious

71





Total Cases

103



252





Total Casualty

392



People Involved

570

CAUSATIVE FACTORS OF ROAD TRAFFIC CRASHES



Speed Violation



Use of Phone While Driving



Tyre Burst



Mechanically Deficient Vehicle



Brake Failure



Overloading



Dangerous



Wrongful Overtaking



Dangerous Driving



Bad Road



Violation

4



Road Obstruction Violation



Sleeping on Steering



Driving Under Alcohol/Drug Influence



Poor Weather



Fatigue



Sign Light Violation



OTHERS



Total

Road Transport Data - Q4 2018 **OGUN STATE**



NATIONAL DRIVER'S LICENSE PRODUCTION





11,259 6.1%

NATIONAL DRIVER'S LICENSE PRODUCTION BY CATEGORIES



11,245



COMM

14



M/C

0



0



TOTAL

11259

NDL PRODUCTION BY STATUS

FRESH	4	RENEV	VAL	RE-ISSUE	DIPLOMAT	TOTAL
3,665	4.9%	6,602	6.9%	992	0	11,259

NDL PRODUCED BY AGE / SEX

AGE GROUP

Group 1:18 - 25 3,165

Group 2: 26 - 65 6,602 Group 3:66 above



TOTAL 11,259

SEX



FEMALE 4,259

OGUN STATE

ROAD TRAFFIC CRASHES BY STATE



Fatal

38



Serious

85



Minor

22



Total Cases

145



Number Injured

493



Number Killed

67



Total Casualty

560



People Involved

1,227

CAUSATIVE FACTORS OF ROAD TRAFFIC CRASHES



Speed Violation

87



Use of Phone While Driving

 $\mathbf{0}$



Tyre Burst

12



Mechanically Deficient Vehicle

10



Brake Failure

21



Overloading

1



Dangerous Overtaking

0



Wrongful Overtaking

8



Dangerous Driving

7



Bad Road

2



Violation

5



Road Obstruction Violation

2



Sleeping on Steering

1



Driving Under Alcohol/Drug Influence

U



Poor Weather



Fatigue

0



Sign Light Violation

0



OTHERS

0



Total

Road Transport Data - Q4 2018 **ONDO STATE**



NATIONAL DRIVER'S LICENSE PRODUCTION





4,444 2.4%

NATIONAL DRIVER'S LICENSE PRODUCTION BY CATEGORIES



4,435



COMM



M/C

0



0



TOTAL

4444

NDL PRODUCTION BY STATUS

FRESH	1	RENEWAL		RE-ISSUE	DIPLOMAT	TOTAL
1,828	2.4%	2,097	2.2%	519	0	4,444

NDL PRODUCED BY AGE / SEX

AGE GROUP

Group 1:18 - 25 1,628

Group 2: 26 - 65 2,097 Group 3:66 above 719

TOTAL

4,444

SEX





TOTAL

4,444

FEMALE



1,440

ONDO STATE

ROAD TRAFFIC CRASHES BY STATE



Fatal

29



Serious

73



Minor

14



Total Cases

116



Number Injured

264



Number Killed

41



Total Casualty

305



People Involved

840

CAUSATIVE FACTORS OF ROAD TRAFFIC CRASHES



Speed Violation

78



Use of Phone While Driving

0



Tyre Burst

13



Mechanically Deficient Vehicle

3



Brake Failure

16



Overloading

0



Dangerous Overtaking

2



Wrongful Overtaking

10



Dangerous Driving

6



Bad Road

3



Violation

1



Road Obstruction Violation

1



Sleeping on Steering

1



Driving Under Alcohol/Drug Influence

1



Poor Weather



Fatigue

2



Sign Light Violation

0



OTHERS

 \mathbf{O}



Total

Road Transport Data - Q4 2018 **OSUN STATE**



NATIONAL DRIVER'S LICENSE PRODUCTION





4,839 - 2.6%

NATIONAL DRIVER'S LICENSE PRODUCTION BY CATEGORIES



4,834



COMM

5



M/C

0



0



TOTAL

4839

NDL PRODUCTION BY STATUS


FRESH	4	RENEWAL		RE-ISSUE	DIPLOMAT	TOTAL
1,867	2.5%	2,635	2.8%	337	0	4,839

NDL PRODUCED BY AGE / SEX

AGE GROUP


Group 3 : 66 above Group 1:18 - 25 1,867 Group 2: 26 - 65

2,535



4,839

SEX



1,437

OSUN STATE

ROAD TRAFFIC CRASHES BY STATE



Fatal

24



Serious

37



Minor

2



Total Cases

63



281



Number Killed

50



Total Casualty

331



People Involved

532

CAUSATIVE FACTORS OF ROAD TRAFFIC CRASHES



Speed Violation

48



Use of Phone While Driving

0



Tyre Burst

9



Mechanically Deficient Vehicle

1



Brake Failure

4



Overloading

1



Dangerous Overtaking

O



Wrongful Overtaking

13



Dangerous Driving

2



Bad Road

1



Violation

7



Road Obstruction Violation

2



Sleeping on Steering

U



Driving Under Alcohol/Drug Influence

1



Poor Weather



Fatigue

2



Sign Light Violation

U



OTHERS

0



Total

Road Transport Data - Q4 2018 **OYO STATE**



NATIONAL DRIVER'S LICENSE PRODUCTION





11,757 6.3%

NATIONAL DRIVER'S LICENSE PRODUCTION BY CATEGORIES



11,745



COMM

12



M/C

0



0



TOTAL

11757

NDL PRODUCTION BY STATUS

FRESH	RENEWAL	RE-ISSUE	DIPLOMAT	TOTAL
3,465 4.6%	7,092 7.4%	1,200	0	11757

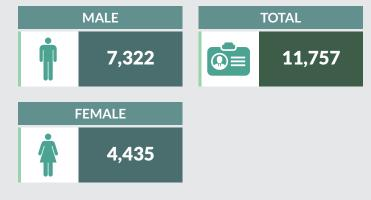
NDL PRODUCED BY AGE / SEX

AGE GROUP

Group 1:18 - 25 Group 3:66 above 2,965 1,735 Group 2: 26 - 65 TOTAL

11,757

SEX



7,057

OYO STATE

ROAD TRAFFIC CRASHES BY STATE



Fatal

45



Serious

41



Minor

3



Total Cases

89



Number Injured

379



Number Killed

95



Total Casualty

474



People Involved

830

CAUSATIVE FACTORS OF ROAD TRAFFIC CRASHES



Speed Violation

44



Use of Phone While Driving

0



Tyre Burst

10



Mechanically Deficient Vehicle

6



Brake Failure

4



Overloading

O



Dangerous Overtaking

0



Wrongful Overtaking

6



Driving

15



Bad Road

3



Route Violation

8



Road Obstruction Violation

1



Sleeping on Steering

4



Driving Under Alcohol/Drug Influence

U



Poor Weather

0



Fatigue

0



Sign Light Violation

0



OTHERS

 \mathbf{O}



Total

Road Transport Data - Q4 2018 **PLATEAU STATE**



NATIONAL DRIVER'S LICENSE PRODUCTION





4,003 - 2.2%

NATIONAL DRIVER'S LICENSE PRODUCTION BY CATEGORIES



3.999



COMM

4



M/C

0



0



TOTAL

4003

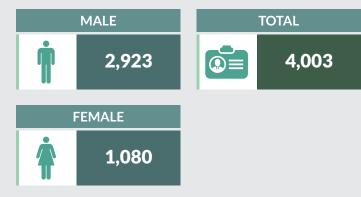
NDL PRODUCTION BY STATUS

FRESH	RENEWAL	RE-ISSUE	DIPLOMAT	TOTAL
1,662 2.2%	1,876 2.0%	465	0	4003

NDL PRODUCED BY AGE / SEX

AGE GROUP

Group 3:66 above Group 1:18 - 25 1,662 **511** Group 2: 26 - 65 TOTAL 1,830 4,003



PLATEAU STATE

ROAD TRAFFIC CRASHES BY STATE



Fatal

10



Serious

30



Minor

27



Total Cases

67



Number Injured

185



Number Killed

15



Total Casualty

200



People Involved

492

CAUSATIVE FACTORS OF ROAD TRAFFIC CRASHES



Speed Violation

23



Use of Phone While Driving

0



Tyre Burst

1



Mechanically Deficient Vehicle

2



Brake Failure

14



Overloading

1



Dangerous Overtaking

 $\mathbf{0}$



Wrongful Overtaking

12



Dangerous Driving

2



Bad Road

 \mathbf{O}



Route Violation

U



Road Obstruction Violation

1



Sleeping on Steering

U



Driving Under Alcohol/Drug Influence

U



Poor Weather



Fatigue

4



Sign Light Violation

1



OTHERS

4



Total

Road Transport Data - Q4 2018 **RIVERS STATE**



NATIONAL DRIVER'S LICENSE PRODUCTION





8,991 4.8%

NATIONAL DRIVER'S LICENSE PRODUCTION BY CATEGORIES



8,973



COMM

18



M/C

0



0



TOTAL

8991

NDL PRODUCTION BY STATUS

FRES	Н	RENEWAL		RE-ISSUE	DIPLOMAT	TOTAL
3,300	4.4%	5,506	5.8%	185	0	8991

NDL PRODUCED BY AGE / SEX

AGE GROUP

Group 3 : 66 above Group 1:18 - 25 3,246 239

Group 2: 26 - 65

5,506

TOTAL



8,991

SEX

TOTAL **MALE** 6,354

FEMALE 2,637 8,991

RIVERS STATE

ROAD TRAFFIC CRASHES BY STATE



Fatal

7



Serious

13



Minor

8



Total Cases

28



Number Injured

80



Number Killed

14



Total Casualty

94



People Involved

182

CAUSATIVE FACTORS OF ROAD TRAFFIC CRASHES



Speed Violation

14



Use of Phone While Driving

2



Tyre Burst

3



Mechanically Deficient Vehicle

1



Brake Failure

1



Overloading

O



Dangerous Overtaking

 \mathbb{O}



Wrongful Overtaking

1



Dangerous Driving

O



Bad Road

U



Violation

2



Road Obstruction Violation

0



Sleeping on Steering

U



Driving Under Alcohol/Drug Influence

U



Poor Weather



Fatigue

0



Sign Light Violation

3



OTHERS

 \mathbf{O}



Total

Road Transport Data - Q4 2018 SOKOTO STATE



NATIONAL DRIVER'S LICENSE PRODUCTION





884

0.5%

NATIONAL DRIVER'S LICENSE PRODUCTION BY CATEGORIES



PRV

880



COMM

8



M/C

0



DII

0



TOTAL

884

NDL PRODUCTION BY STATUS

FRES	ЭН	RENE	VAL	RE-ISSUE	DIPLOMA	T TOTAL
345	0.5%	507	0.5%	32	0	884

NDL PRODUCED BY AGE / SEX

AGE GROUP

Group 1: 18 - 25

320

Group 2 : 26 - 65

507


Group 3 : 66 above

57

TOTAL



SEX





TOTAL 884

FEMALE 342

SOKOTO STATE

ROAD TRAFFIC CRASHES BY STATE



Fatal

4



Serious

27



Minor

1



Total Cases

32



Number Injured

101



Number Killed

4



Total Casualty

105



People Involved

139

CAUSATIVE FACTORS OF ROAD TRAFFIC CRASHES



Speed Violation

14



Use of Phone While Driving

1



Tyre Burst

1



Mechanically Deficient Vehicle

1



Brake Failure

3



Overloading

3



Dangerous Overtaking

2



Wrongful Overtaking

0



Dangerous Driving

4



Bad Road

U



Violation

3



Road Obstruction Violation

1



Sleeping on Steering

U



Driving Under Alcohol/Drug Influence

U



Poor Weather



Fatigue

0



Sign Light Violation

0



OTHERS

0



Total

Road Transport Data - Q4 2018 TARABA STATE



NATIONAL DRIVER'S LICENSE PRODUCTION





0.3%

NATIONAL DRIVER'S LICENSE PRODUCTION BY CATEGORIES



578



COMM

1



M/C

0



0



TOTAL

579

TOTAL

579

NDL PRODUCTION BY STATUS

FRES	FRESH RENEWAL		WAL	RE-ISSUE	DIPLOMAT	TOTAL
216	0.3%	259	0.3%	104	0	579

NDL PRODUCED BY AGE / SEX

AGE GROUP


Group 1:18 - 25 216

Group 2: 26 - 65 209



579

SEX



TARABA STATE

ROAD TRAFFIC CRASHES BY STATE



Fatal

7



Serious

45



Minor

2



Total Cases

54



Number Injured

131



Number Killed

7



Total Casualty

138



People Involved

278

CAUSATIVE FACTORS OF ROAD TRAFFIC CRASHES



Speed Violation



Use of Phone While Driving

0



Tyre Burst

3



Mechanically Deficient Vehicle

2



Brake Failure

U



Overloading

O



Dangerous Overtaking

 \mathbb{O}



Wrongful Overtaking

10



Driving

19



Bad Road

U



Route Violation

0



Road Obstruction Violation

0



Sleeping on Steering

7



Driving Under Alcohol/Drug Influence

U



Poor Weather

U



Fatigue

0



Sign Light Violation

0



OTHERS

0



Total

49
Road traffic crashes

Road Transport Data - Q4 2018 YOBE STATE



NATIONAL DRIVER'S LICENSE PRODUCTION





475

0.3%

NATIONAL DRIVER'S LICENSE PRODUCTION BY CATEGORIES



PRV

471



COMM

4



M/C

0



DIP

0



TOTAL

475

NDL PRODUCTION BY STATUS

FRESH	SH RENEWAL		RE-ISSUE	DIPLOM	AT TOTAL		
166	0.2%	238	0.2%	71	0	475	

NDL PRODUCED BY AGE / SEX

AGE GROUP

Group 1: 18 - 25

166

Group 2 : 26 - 65

208

Group 3 : 66 above



101

TOTAL

475

SEX

328

TOTAL

475

FEMALE



147

YOBE STATE

ROAD TRAFFIC CRASHES BY STATE



Fatal

22



Serious

26





Total Cases

48



288



38



326



People Involved

416

CAUSATIVE FACTORS OF ROAD TRAFFIC CRASHES



Speed Violation



Use of Phone While Driving



Tyre Burst

9



Mechanically Deficient Vehicle



Brake Failure



Overloading



Dangerous Overtaking



Wrongful Overtaking

8



Dangerous Driving

O



Bad Road



Violation



Road Obstruction Violation



Sleeping on Steering



Driving Under Alcohol/Drug Influence



Poor Weather



Fatigue



Sign Light **Violation**



OTHERS



Total

Road traffic crashes

Road Transport Data - Q4 2018 ZAMFARA STATE



NATIONAL DRIVER'S LICENSE PRODUCTION





367

0.2%

NATIONAL DRIVER'S LICENSE PRODUCTION BY CATEGORIES



PRV

365



COMM

2



M/C

0



DII

0



TOTAL

367

NDL PRODUCTION BY STATUS

FRESH	4	RENEWAL		RENEWAL RE-ISSUE		DIPLOMAT	TOTAL
118	0.2%	1,710	0.2%	51	0	367	

NDL PRODUCED BY AGE / SEX

AGE GROUP

Group 1: 18 - 25 Group 3: 66 above

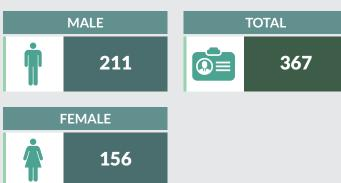
118
Group 2: 26 - 65 TOTAL

Group 2 : 26 - 65

158

TOTAL 367

SEX



ZAMFARA STATE

ROAD TRAFFIC CRASHES BY STATE



Fatal

14



Serious

18





Total Cases

32



234



23



Total Casualty

257



People Involved

438

CAUSATIVE FACTORS OF ROAD TRAFFIC CRASHES



Speed Violation



Use of Phone While Driving



Tyre Burst

4



Mechanically Deficient Vehicle



Brake Failure



Overloading



Dangerous Overtaking



Wrongful Overtaking



Dangerous Driving



Bad Road



Violation



Road Obstruction Violation



Sleeping on Steering



Driving Under Alcohol/Drug



Poor Weather



Fatigue



Sign Light **Violation**



OTHERS



Total

Road traffic crashes

Road Transport Data - Q4 2018 TOTAL STATE



NATIONAL DRIVER'S LICENSE PRODUCTION





Q4, 2018 185,883 100.0%

NATIONAL DRIVER'S LICENSE PRODUCTION BY CATEGORIES



185,590



COMM

293



M/C

0



0



TOTAL

185,883

NDL PRODUCTION BY STATUS

FRESH						
75,446	100.0%					

RENEWAL					
95,635	100.0%				

RE-ISSUE	
14,802	

DIPLOMAT	
0	

TOTAL
185,883

NDL PRODUCED BY AGE / SEX

AGE GROUP

Group 1:18 - 25 Group 3:66 above 22,640 70,039 Group 2: 26 - 65 **TOTAL**

93,204



185,883

SEX



FEMALE					
*	68,668				

TOTAL STATE

ROAD TRAFFIC CRASHES BY STATE



Fatal

765



Serious

1,507



Minor

255



Total Cases

2,527



Number Injured

8,406



Number Killed

1,538



Total Casualty

9,944



People Involved

18,729

CAUSATIVE FACTORS OF ROAD TRAFFIC CRASHES



Speed Violation



Use of Phone While Driving

8



Tyre Burst

197



Mechanically Deficient Vehicle

62



Brake Failure



Overloading

26



Dangerous Overtaking

19



Wrongful Overtaking

214



Dangerous Driving

221



Bad Road

25



Route Violation

98



Road Obstruction Violation

49



Sleeping on Steering

18



Driving Under Alcohol/Drug Influence

10



Poor Weather



Fatigue

21



Sign Light Violation

51



OTHERS

18



Total

2532
Road traffic crashes

Sex Distribution of Persons Injured In Road Traffic Crashes



MALE ADULT



FREQUENCY

PERCENTAGE

5,879

70%

FEMALE ADULT



FREQUENCY

PERCENTAGE

1,936

23%







MALE CHILD



FREQUENCY

PERCENTAGE

315

4%

FEMALE CHILD



FREQUENCY

PERCENTAGE

276

3%



Total

FREQUENCY

8,406

Sex Distribution of Persons Killed In Road Traffic Crashes



MALE ADULT



FREQUENCY

PERCENTAGE

1,143

74%

FEMALE ADULT



FREQUENCY

PERCENTAGE

279

18%







MALE CHILD



FREQUENCY

PERCENTAGE

66

4%

FEMALE CHILD



FREQUENCY

PERCENTAGE

50

3%

Total 1,538

Number of Vehicles Involved In Road Traffic Crashes



VEHICLES INVOLVED



Bicycle

7



Motorcycle

747



Tricycle

90



Car

1312



144



Van

8



821



10



115



Truck

460



Tanker

85



iralier

182



19




Total

4000

Category of Vehicle Involved In Road Traffic Crashes





National Drivers Licence Production By Month





Total

185,883

Oct. 2018



55,229

Nov. 2018



66,763

Dec. 2018



63,891

Number Plate Production



Motorvehicle	
Government Motor Vehicle	1465
Government Articulated (High Capacity Vehilcles)	0
Private Motor Vehicle	48,258
Commercial Motor Vehicle	13,630
Non Government-Articulated (High Capacity Vehilcles)	215
Fancy (Customised)	154
Out of Series	63
Military/Paramillitary	295
Federal Government	601
Diplomatic	128
Replacement	0
Complimentary Number	80
Dealer (Car Dealers)	273
Sub Total	65,162
Motorcycle	
Government Motor Vehicle	4550
Private Motor Cycle	41,302
Commercial Motor Cycle	24,131
Military/Paramillitary Motor Cycle	0
Fancy (Customised)	26
Federal Government	244
Dealer (Car Dealers)	0
Sub Total	70,253
Reprint (National Uniform Licensing Scheme, Lagos)	
Motor Vehicle	75
Motor Cycle	15
Sub Total	90
Total Production	
Motor Vehicle	48,258
Motorcycle	48,258
Reprint	48,258
Grand Total	135,505

Methodology

Data is supplied administratively by the Federal Road Safety Corps (FRSC) and verified and validated by the National Bureau of Statistics, Nigeria (NBS).

Appendix

Q1 2018										
	Q3 2017	% Share	Q4 2017	% Share	Q1 2018	% Share	Q2 2018	% Share	Q4 2018	% Share
PRIVATE	4,656,725	40.33	4,682,309	40.42	4,739,939	40.67	4,819,251	40.98	4,868,294	41.17
COMMERCIAL	6,749,461	58.45	6,756,372	58.33	6,768,756	58.08	6,785,956	57.70	6,799,586	57.50
GOVERNMENT	135,216	1.17	138,761	1.20	139,264	1.19	149,470	1.27	151,831	1.28
DIPLOMATIC	5,834	0.05	5,889	0.05	5,912	0.05	6,194	0.05	6,322	0.05
TOTAL	11,547,236	100.00	11,583,331.00	100.00	11,653,871	100.00	11,760,871	100.00	11,826,033	100.00
2018 Estimated Population*										
National Poulation Commision	198,000,000									
estimatee										
Vehicle per population Q1 2018	0.06									
using 2016 estimated population	0.00									

ROAD TRAFFIC CRASHES BY STATE (q4 2018)											
STATE	FATAL	SERIOUS	MINOR	TOTAL CASES	NUMBER INJURED	NUMBER KILLED	TOTAL CASUALTY	PEOPLE INVOLVED			
Abia	6	15	1	22	101	8	109	231			
Adamawa	8	27	2	37	106	12	118	188			
Akwa Ibom	7	9	4	20	44	29	73	109			
Anambra	9	25	1	35	140	14	154	338			
Bauchi	33	51	-	84	419	71	490	706			
Bayelsa	2	7	4	13	17	2	19	77			
Benue	17	24	16	57	165	35	200	360			
Borno	7	8	-	15	56	28	84	115			
Cross River	11	12	-	23	65	18	83	131			
Delta	27	13	2	42	129	41	170	266			
Ebonyi	11	14	2	27	82	22	104	246			
Edo	15	36	4	55	199	37	236	487			
Ekiti	2	17	3	22	87	2	89	176			
Enugu	17	37	5	59	198	40	238	643			
FCT	46	151	37	234	526	77	603	1,349			
Gombe	9	63	2	74	222	30	252	396			
Imo	11	19	5	35	118	20	138	288			
Jigawa	60	44	-	104	227	94	321	525			
Kaduna	85	125	5	215	958	185	1,143	1,941			
Kano	30	60	1	91	392	69	461	681			
Katsina	26	59	-	85	299	48	347	492			
Kebbi	6	27	7	40	150	22	172	261			
Kogi	25	49	7	81	217	47	264	607			
Kwara	18	39	8	65	237	47	284	603			
Lagos	16	56	20	92	139	30	169	665			
Nasarawa	29	54	40	123	425	79	504	904			
Niger	32	71	-	103	252	77	329	570			
Ogun	38	85	22	145	493	67	560	1,227			
Ondo	29	73	14	116	264	41	305	840			
Osun	24	37	2	63	281	50	331	532			
Oyo	45	41	3	89	379	95	474	830			
Plateau	10	30	27	67	185	15	200	492			
Rivers	7	13	8	28	80	14	94	182			
Sokoto	4	27	1	32	101	4	105	139			
Taraba	7	45	2	54	131	7	138	278			
Yobe	22	26	-	48	288	38	326	416			
Zamfara	14	18		32	234	23	257	438			
TOTAL	765	1,507	255	2,527	8,406	1,538	9,944	18,729			

SEX DISTRIBUTION OF PERSONS INJURED IN RTC (q4 2018)						
SEX	Persons Injured					
JEA	Frequency	Percentage				
MALE ADULT	5,879	70%				
FEMALE ADULT	1,936	23%				
MALE CHILD	315	4%				
FEMALE CHILD	276	3%				
TOTAL	8,406	100%				

SEX DISTRIBUTION OF PERSONS KILLED IN RTC (q4 2018)						
SEX	Persons Killed					
SEX	Frequency	Percentage				
MALE ADULT	1,143	74%				
FEMALE ADULT	279	18%				
MALE CHILD	66	4%				
FEMALE CHILD	50 3%					
TOTAL	1,538 100%					

	NUMBER OF VEHICLES INVOLVED IN ROAD TRAFFIC CRASHES (q4 2018)													
	BICYCLE	MOTORCYCLE	TRICYCLE	CAR	SUV(JEEP)	VAN	MINIBUS	LUXURY BUS	PICK-UP	TRUCK	TANKER	TRAILER	OTHERS	TOTAL
TOTAL	7	747	90	1312	144	8	821	10	115	460	85	182	19	4000

CATEGORY OF VEHICLES INVOLVED IN ROAD TRAFFIC CRASHES (q4 2018)								
			VEHICI	LE CATEGOR	Y			
	PRIVATE	COMMERCIAL	GOVERNMENT	DIPLOMAT	TOTAL			
TOTAL	1532	1532 2407 60 1 4000						
PERCENTAGE	38.30%	60.18%	1.50%	0.03%	100%			

			C	AUSA	TIVE F	АСТО	RS OF R	OADT	RAFFI	C CR	ASHE	S (q4	2018)						
STATE	SPV	UPD	TBT	MDV	BFL	OVL	DOT	WOT	DGD	BRD	RTV	OBS	sos	DAD	PWR	FTQ	SLV	OTHERS	TOTAL
Abia	14	1	1	0	3	0	0	3	4	0	3	0	0	0	0	0	0	0	29
Adamawa	17	0	1	0	0	0	0	3	2	0	3	7	0	0	0	0	8	0	41
Akwa Ibom	8	0	2	1	1	0	0	0	3	0	0	0	0	0	0	0	3	1	19
Anambra	18	0	0	1	6	0	0	1	7	0	1	1	0	0	0	0	0	0	35
Bauchi	29	0	10	2	3	1	2	11	8	6	1	8	1	0	0	1	1	0	84
Bayelsa	4	0	0	0	3	0	0	1	0	0	1	0	0	0	0	0	4	0	13
Benue	57	0	0	0	0	0	0	0	0	0	0	0	0	0	0	0	0	0	57
Borno	3	0	6	0	1	0	2	1	0	0	1	0	0	0	0	0	0	0	14
Cross River	11	0	2	0	0	0	2	1	3	0	0	0	0	1	0	0	4	0	24
Delta	18	0	9	1	5	1	0	1	2	0	2	1	0	0	0	0	1	1	42
Ebonyi	12	0	2	0	3	0	0	4	3	0	0	1	0	0	0	0	0	0	25
Edo	35	0	3	1	5	0	1	1	1	0	2	0	0	0	0	0	0	1	50
Ekiti	10	0	2	2	5	0	0	2	1	0	2	0	0	0	0	0	0	0	24
Enugu	40	0	2	0	8	0	0	4	5	0	4	0	0	0	0	0	0	0	63
FCT	150	0	18	7	5	0	1	12	51	0	12	3	0	0	0	9	8	0	276
Gombe	26	0	2	6	1	0	0	1	12	0	4	0	0	0	0	0	3	0	55
Imo	20	0	6	0	6	0	0	1	3	0	2	0	0	0	0	0	0	0	38
Jigawa	31	1	4	2	0	5	0	6	1	0	2	6	0	0	0	0	2	0	60
Kaduna	97	1	36	5	4	1	0	22	16	7	5	6	0	0	0	2	1	0	203
Kano	52	1	1	0	1	3	0	9	2	0	7	2	0	0	0	0	0	0	78
Katsina	47	0	5	1	0	3	0	4	2	1	4	0	0	2	0	0	4	0	73
Kebbi	22	0	1	0	0	1	0	1	0	0	1	1	0	1	0	0	1	0	29
Kogi	49	0	3	1	9	2	0	14	4	1	2	0	0	0	0	0	0	1	86
Kwara	35	0	4	0	2	0	0	7	5	0	0	1	0	0	0	0	1	0	55
Lagos	53	0	4	2	25	0	0	1	3	0	6	0	0	0	0	0	0	0	94
Nasarawa	64	1	7	1	11	3	5	12	16	0	2	2	1	1	0	1	0	10	137
Niger	61	0	1	2	1	0	2	13	3	1	4	1	3	3	0	0	5	0	100
Ogun	87	0	12	10	21	1	0	8	7	2	5	2	1	0	0	0	0	0	156
Ondo	78	0	13	3	16	0	2	10	6	3	1	1	1	1	0	2	0	0	137
Osun	48	0	9	1	4	1	0	13	2	1	7	2	0	1	0	2	0	0	91
Oyo	44	0	10	6	4	0	0	6	15	3	8	1	4	0	0	0	0	0	101
Plateau	23	0	1	2	14	1	0	12	2	0	0	1	0	0	0	4	1	4	65
Rivers	14	2	3	1	1	0	0	1	0	0	2	0	0	0	0	0	3	0	27
Sokoto	14	1	1	1	3	3	2	0	4	0	3	1	0	0	0	0	0	0	33
Taraba	8	0	3	2	0	0	0	10	19	0	0	0	7	0	0	0	0	0	49
Yobe	13	0	9	1	0	0	0	8	9	0	1	0	0	0	0	0	1	0	42
Zamfara	11	0	4	0	1	0	0	10	0	0	0	1	0	0	0	0	0	0	27
Total	1323	8	197	62	172	26	19	214	221	25	98	49	18	10	0	21	51	18	2532

LEGEND OF CAUSATIVE FACTORS CODE						
CAUSATIVE FACTORS	CODE					
Speed Violation (SPV)	SPV					
Use of Phone While Driving (UPWD)	UPWD					
Tyre Burst (TBT)	TBT					
Mechanically Deficient Vehicle (MDV)	MDV					
Brake Failure (BFL)	BFL					
Overloading (OVL)	OVL					
Dangerous Overtaking (DOT)	DOT					
Wrongful Overtaking (WOT)	WOT					
Dangerous Driving (DGD)	DGD					
Bad Road (BRD)	BRD					
Route Violation (RTV)	RTV					
Road Obstruction Violation (OBS)	OBS					
Sleeping on Steering (SOS)	SOS					
Driving Under Alcohol/Drug Influence (DAD)	DAD					
Poor Weather (PWR)	PWR					
Fatigue (FTQ)	FTQ					
Sign Light Violation (SLV)	SLV					
Others	OTH					

National Driver's License Production (q4 2018)								
State	Production	%						
Abia	3,225	1.7						
Adamawa	1,093	0.6						
Akwa-Ibom	2,944	1.6						
Anambra	5,903	3.2						
Bauchi	1,531	0.8						
Bayelsa	1,504	0.8						
Benue	2,134	1.1						
Borno	1,725	0.9						
Cross-River	1,570	0.8						
Delta	8,481	4.6						
Ebonyi	1,496	0.8						
Edo	6,989	3.8						
Ekiti	1,959	1.1						
Enugu	5,930	3.2						
FCT	20,573	11.1						
Gombe	1,524	0.8						
Imo	2,967	1.6						
Jigawa	517	0.3						
Kaduna	8,940	4.8						
Kano	3,641	2.0						
Katsina	1,817	1.0						
Kebbi	371	0.2						
Kogi	1,589	0.9						
Kwara	2,414	1.3						
Lagos	42,402	22.8						
Nasarawa	2,708	1.5						
Niger	2,338	1.3						
Ogun	11,259	6.1						
Ondo	4,444	2.4						
Osun	4,839	2.6						
Оуо	11,757	6.3						
Plateau	4,003	2.2						
Rivers	8,991	4.8						
Sokoto	884	0.5						
Taraba	579	0.3						
Yobe	475	0.3						
Zamfara	367	0.2						
TOTAL	185,883	100.0						

NDL Production by month							
Oct. 2018 Nov. 2018 Dec. 2018 ToTal							
55,229	66,763	63,891	185,883				

National	Driver's Licer	nse Productio	n by Categor	ies (q4 20	018)
STATE	PRV	COMM	M/C	DIP	TOTAL
ABIA	3,214	11	0	0	3,225
ADAMAWA	1,091	2	0	0	1,093
AKWA-IBOM	2,930	14	0	0	2,944
ANAMBRA	5,898	5	0	0	5,903
BAUCHI	1,527	4	0	0	1,531
BAYELSA	1,498	6	0	0	1,504
BENUE	2,127	7	0	0	2,134
BORNO	1,725	0	0	0	1,725
CROSS RIVER	1,561	9	0	0	1,570
DELTA	8,470	11	0	0	8,481
EBONYI	1,480	16	0	0	1,496
EDO	6,965	24	0	0	6,989
EKITI	1,959	0	0	0	1,959
ENUGU	5,919	11	0	0	5,930
FCT	20,550	23	0	0	20,573
GOMBE	1,521	3	0	0	1,524
IMO	2,958	9	0	0	2,967
JIGAWA	517	0	0	0	517
KADUNA	8,930	10	0	0	8,940
KANO	3,635	6	0	0	3,641
KATSINA	1,811	6	0	0	1,817
KEBBI	371	0	0	0	371
KOGI	1,585	4	0	0	1,589
KWARA	2,408	6	0	0	2,414
LAGOS	42,370	32	0	0	42,402
NASARAWA	2,707	1	0	0	2,708
NIGER	2,338	0	0	0	2,338
OGUN	11,245	14	0	0	11,259
ONDO	4,435	9	0	0	4,444
OSUN	4,834	5	0	0	4,839
OYO	11,745	12	0	0	11,757
PLATEAU	3,999	4	0	0	4,003
RIVERS	8,973	18	0	0	8,991
SOKOTO	880	4	0	0	884
TARABA	578	1	0	0	579
YOBE	471	4	0	0	475
ZAMFARA	365	2	0	0	367
TOTAL	185,590	293	0	0	185,883

Legend

PRV : Private

NP: No Production

COMM: Commercial

M/C: Motorcycle

	ND	L Produ	uction by Sta	 ntus (q4 2	2018)		
STATE	FRESH	%	RENEWAL	%	Re-issue	DIP	TOTAL
ABIA	1,178	1.6	1,710	1.8	337	0	3,225
ADAMAWA	295	0.4	603	0.6	195	0	1,093
AKWA-IBOM	975	1.3	1,787	1.9	182	0	2,944
ANAMBRA	2,360	3.1	3,252	3.4	291	0	5,903
BAUCHI	512	0.7	912	1.0	107	0	1,531
BAYELSA	571	0.8	799	0.8	134	0	1,504
BENUE	886	1.2	1,113	1.2	135	0	2,134
BORNO	489	0.6	1,108	1.2	128	0	1,725
CROSS	629	0.8	849	0.9	92	0	1,570
DELTA	3,200	4.2	4,781	5.0	500	0	8,481
EBONYI	416	0.6	930	1.0	150	0	1,496
EDO	3,104	4.1	3,240	3.4	645	0	6,989
EKITI	700	0.9	1,100	1.2	159	0	1,959
ENUGU	2,883	3.8	2,605	2.7	442	0	5,930
FCT	9,557	12.7	9,725	10.2	1,291	0	20,573
GOMBE	510	0.7	872	0.9	142	0	1,524
IMO	937	1.2	1,716	1.8	314	0	2,967
JIGAWA	220	0.3	247	0.3	50	0	517
KADUNA	3,199	4.2	4,787	5.0	954	0	8,940
KANO	1,568	2.1	1,715	1.8	358	0	3,641
KATSINA	698	0.9	910	1.0	209	0	1,817
KEBBI	142	0.2	173	0.2	56	0	371
KOGI	596	0.8	825	0.9	168	0	1,589
KWARA	1,293	1.7	1,015	1.1	106	0	2,414
LAGOS	20,011	26.5	18,991	19.9	3,400	0	42,402
NASARAWA	902	1.2	1,700	1.8	106	0	2,708
NIGER	983	1.3	1,160	1.2	195	0	2,338
OGUN	3,665	4.9	6,602	6.9	992	0	11,259
ONDO	1,828	2.4	2,097	2.2	519	0	4,444
OSUN	1,867	2.5	2,635	2.8	337	0	4,839
OYO	3,465	4.6	7,092	7.4	1,200	0	11,757
PLATEAU	1,662	2.2	1,876	2.0	465	0	4,003
RIVERS	3,300	4.4	5,506	5.8	185	0	8,991
SOKOTO	345	0.5	507	0.5	32	0	884
TARABA	216	0.3	259	0.3	104	0	579
YOBE	166	0.2	238	0.2	71	0	475
ZAMFARA	118	0.2	198	0.2	51	0	367
TOTAL	75,446	100.0	95,635	100.0	14,802	0	185,883

	N	DL Produ	iced by A	ge / Sex (q4	2018)	-	
CTATE		AGE (GROUP		SE	X	TOTAL
STATE	GRP1	GRP2	GRP3	TOTAL	MALE	FEMAL	TOTAL
ABIA	1,114	1,710	401	3,225	2,151	1,074	3,225
ADAMAWA	295	503	295	1,093	653	440	1,093
AKWA-IBOM	975	1,705	264	2,944	1,997	947	2,944
ANAMBRA	2,260	3,252	391	5,903	4,010	1,893	5,903
BAUCHI	512	900	119	1,531	925	606	1,531
BAYELSA	521	799	184	1,504	1,101	403	1,504
BENUE	800	1,113	221	2,134	1,391	743	2,134
BORNO	489	1,008	228	1,725	1,089	636	1,725
CROSS RIVER	629	804	137	1,570	1,050	520	1,570
DELTA	2,700	4,781	1,000	8,481	5,084	3,397	8,481
EBONYI	416	830	250	1,496	961	535	1,496
EDO	2,756	3,240	993	6,989	4,854	2,135	6,989
EKITI	700	1,011	248	1,959	1,301	658	1,959
ENUGU	2,583	2,605	742	5,930	3,483	2,447	5,930
FCT	8,557	9,725	2,291	20,573	12,450	8,123	20,573
GOMBE	510	820	194	1,524	1,000	524	1,524
IMO	937	1,616	414	2,967	1,793	1,174	2,967
JIGAWA	185	247	85	517	335	182	517
KADUNA	2,699	4,787	1,454	8,940	6,000	2,940	8,940
KANO	1,568	1,630	443	3,641	2,256	1,385	3,641
KATSINA	698	810	309	1,817	1,289	528	1,817
KEBBI	142	153	76	371	214	157	371
KOGI	596	725	268	1,589	986	603	1,589
KWARA	1,293	915	206	2,414	1,708	706	2,414
LAGOS	19,011	17,991	5,400	42,402	24,112	18,290	42,402
NASARAWA	902	1,655	151	2,708	1,802	906	2,708
NIGER	838	1,160	340	2,338	1,745	593	2,338
OGUN	3,165	6,602	1,492	11,259	7,000	4,259	11,259
ONDO	1,628	2,097	719	4,444	3,004	1,440	4,444
OSUN	1,867	2,535	437	4,839	3,402	1,437	4,839
OYO	2,965	7,057	1,735	11,757	7,322	4,435	11,757
PLATEAU	1,662	1,830	511	4,003	2,923	1,080	4,003
RIVERS	3,246	5,506	239	8,991	6,354	2,637	8,991
SOKOTO	320	507	57	884	542	342	884
TARABA	216	209	154	579	389	190	579
YOBE	166	208	101	475	328	147	475
ZAMFARA	118	158	91	367	211	156	367
TOTAL	70,039	93,204	22,640	185,883	117,215	68,668	185,883

Legend

Group 1: 18 - 25

Group 2:26-65

Group 3:66 above

Number Plate production q4 2018	
Motorvehicle	q4 2018
Government Motor Vehicle	1465
Government Articulated (High Capacity Vehilcles)	0
Private Motor Vehicle	48,258
Commercial Motor Vehicle	13,630
Non Government-Articulated (High Capacity Vehilcles)	215
Fancy (Customised)	154
Out of Series	63
Military/Paramillitary	295
Federal Government	601
Diplomatic	128
Replacement	0
Complimentary Number	80
Dealer (Car Dealers)	273
Sub Total	65,162
Motorcycle	
Government Motor Cycle	4550
Private Motor Cycle	41,302
Commercial Motor Cycle	24,131
Military/Paramillitary Motor Cycle	0
Fancy (Customised)	26
Federal Government	244
Dealer (Car Dealers)	0
Sub Total	70,253
Reprint (National Uniform Licensing Scheme, Lagos)	
Motor Vehicle	75
Motor Cycle	15
Sub Total	90
Total Production	
Motor Vehicle	65,162
Motorcycle	70,253
Reprint	90
Grand Total	135,505

Acknowledgements/Contacts

Acknowledgements

We acknowledge the contributions of our strategic partner Federal Road Safety Corps (FRSC) and our technical partner, Proshare in the design, concept and production of this publication.





Contact Us

🏏 @nigerianstat

f NBSNigeria

www.nigerianstat.gov.ng

- Head Office Address
 Plot 762,Independence Avenue, Central
 Business District, FCT, Abuja Nigeria.
- +234 803 386 5388
- feedback@nigerianstat.gov.ng