

# **Selected Food**Price Watch

(APRIL 2023)

**Report Date: May 2023** 

Data Source: National Bureau of Statistics (NBS)

# CONTENT

Executive Summary	3
Selected Food Prices Watch	
National	5
All ZONE	
North Central	8
North East	9
North West	10
South East	11
South West	12
South-South	13
Methodology	14
Appendix	15
Contact	17

### **EXECUTIVE SUMMARY**

Selected Food Price Watch for April 2023 shows that the average price of 1kg of Beef boneless stood at N2,495.69 in April 2023. This indicates a 23.13% rise in price on a year-on-year basis, from N2,026.85 recorded in April 2022 and a 0.65% rise in price on a month-on-month basis from N2,479.61 in March 2023. The average price of 1kg of Tomato increased by 13.73% on a year-on-year basis from N426.54 in April 2022 to N485.10 in April 2023. On a month-on-month basis, the average price of this item increased by 3.97% in April 2023. The average price of 1kg of Beans brown (sold loose) rose by 16.03% on a year-on-year basis from N530.62 in April 2022 to N615.67 in April 2023. On a month-on-month basis, it increased by 3.13% from N596.96 in March 2023.

Similarly, the average price of 1kg of Onion bulb rose by 15.87% on a year-on-year basis from N380.94 in April 2022 to N441.38 in April 2023, while on a month-on-month basis, there was a decline of 0.67%. The average price of 1kg of Yam tuber rose by 23.12% on a year-on-year basis from N361.20 in April 2022 to N444.69 in April 2023. On a month-on-month basis, it increased by 0.38% from N443.02 in March 2023. In addition, the average price of Vegetable oil (1 bottle, specify bottle) stood at N1,239.58 in April 2023, showing an increase of 26.34% from N981.16 in April 2022. On a month-on-month basis, it rose by 1.55% from N1,220.62 in March 2023.

On state profile analysis, the highest average price of 1kg of Beef boneless was recorded in Imo state with N3,277.11, while the lowest was recorded in Kogi state with N1,789.67. The highest average price of 1kg of Tomato was recorded in Edo with N950.62, while the lowest was recorded in Kogi with N205.26. In terms of the average price of 1kg of Beans brown (sold loose), Ebonyi recorded the highest price with N961.74, while Niger recorded the least with N428.57. Cross River recorded the highest average price of 1kg of Onion bulb with N987.39, while the lowest was reported in Katsina with N163.33.

The highest average price of 1kg of Yam tuber was recorded in Akwa Ibom with N920.15, while the least was recorded in Benue with N200.37. Furthermore, Abia recorded the highest average price of Vegetable oil (1 bottle, specify bottle) with N1,694.74, while Kogi recorded the lowest with N735.33.

Also, analysis by zone showed that the average price of 1kg of Beef boneless was highest in the South-East with N3,223.05, followed by the South-South with N2,673.33, while the North-Central recorded the lowest with N2,133.46. The average price of 1kg of Tomato was highest in the South-South and South-East with N849.02 and N647.96 respectively, while the lowest was recorded in the North-East with N256.13. The South-East recorded the highest average price of 1kg of Beans brown (sold loose) with N834.55, followed by the South-South with N699.76, while the lowest was recorded in the North-East with N496.78.

# -National





Edo (N950.62)

**YoY** = **13.73**%

**APRIL 2022** 

N426.54

### **Tomato**



N485.10

🛕 1KG **APRIL 2023** 

Lowest Price



Kogi (N205.26)

MoM = 3.97%

N466.60

**MARCH 2023** 

### **Rice local sold loose**

Highest Price



Ondo (N720.32)

YoY = 24.19%N440.26

**APRIL 2022** 

N530.62

**APRIL 2022** 

N361.20

**APRIL 2022** 



N546.76

🛕 1KG **APRIL 2023** 

### Lowest Price



Jigawa (N354.14)

MoM = 3.15%

N530.08

**MARCH 2023** 

### Beans brown, sold loose

### Highest Price



Ebonyi (N961.74)

YoY = 16.03%



N615.67

1KG APRIL 2023

Lowest Price



Niger (N428.57)

MoM = 3.13%

N596.96

**MARCH 2023** 

### Yam Tuber

### Highest Price



Akwa Ibom (N920.15)

YoY = 23.12%



N444.69

🔥 1KG **APRIL 2023** 

### Lowest Price



Benue (N200.37)

MoM = 0.38%

**MARCH 2023** 

TES. NAL BUREAU OF STATISTICS

# -National







**APRIL 2022** 

Cross River (N987.37)

Highest Price



*Katsina* (N163.33)

MoM = -0.67%

Lowest Price



YoY = 15.87%

N441.38

**△** 1KG **APRIL 2023** 

**Beef, boneless** 





Imo (N3277.11)



N2495.69



Lowest Price



Kogi (N1789.67)



**MARCH 2023** 

N2026.85

**APRIL 2022** 

**APRIL 2022** 

YoY = 23.13%

### Bread sliced 500g

APRIL 2023



YoY = 28.17%N450.51



N577.41

1 Loaf **APRIL 2023** 

Palm oil: 1 bottle

### Lowest Price



Plateau (N360.00)

MoM = 2.89%



**MARCH 2023** 

Highest Price



YoY = 31.37%

N1107.14

🛕 1 Litre **APRIL 2023** 





Kwara (N740.56)

MoM = 1.88%

**MARCH 2023** 

N842.75 **APRIL 2022** 



# -National



### Wheat flour: prepacked (golden penny 2kg)





**YoY** = 23.62%





MoM = 1.56%



N1047.74 **APRIL 2022** 

**APRIL 2022** 



2KG **APRIL 2023** 

Gari white, sold loose















# - NORTH CENTRAL








▲ 1KG
Rice local sold loose



**Yam Tuber** 



N271.50



**Beef, boneless** 



Gari white, sold loose



Beans brown, sold loose



**Bread sliced 500g** 



Palm oil: 1 bottle



**Onion bulb** 



Wheat flour: prepacked (golden penny 2kg)





# - NORTH EAST





**1**KG

Beans brown, sold loose



N496.78

**1**KG

**Bread sliced 500g** 



N413.74

1 Loaf

Palm oil: 1 bottle



1 Litre

Onion bulb



1KG


Wheat flour: prepacked (golden penny 2kg)



**Rice local sold loose** 



**Yam Tuber** 



N215.86

T 1KG

**Beef, boneless** 



N2,190.49

**7** 1KG

Gari white, sold loose



NATIONAL BUREAU OF STATISTICS

# - NORTH WEST






**Rice local sold loose** 



N464.19

1KG **Yam Tuber** 



N440.60



**Beef, boneless** 



Gari white, sold loose



Beans brown, sold loose



**Bread sliced 500g** 



Palm oil: 1 bottle



**Onion bulb** 



Wheat flour: prepacked (golden penny 2kg)



# -SOUTH EAST





**Rice local sold loose** 



**Yam Tuber** 



N587.22



**Beef, boneless** 



**Gari white, sold loose** 



**Beans brown, sold loose** 



**Bread sliced 500g** 



Palm oil: 1 bottle



**Onion bulb** 



Wheat flour: prepacked (golden penny 2kg)





# - SOUTH WEST






**Rice local sold loose** 





**Yam Tuber** 



N620.51



**Beef, boneless** 





Gari white, sold loose



Beans brown, sold loose



🚹 1KG

**Bread sliced 500g** 



Palm oil: 1 bottle



**Onion bulb** 



1KG

Wheat flour: prepacked (golden penny 2kg)





# - SOUTH SOUTH





N849.02

🛕 1KG





N699.76

🛕 1KG

**Bread sliced 500g** 



N698.78

🛕 1 Loaf

Palm oil: 1 bottle



1 Litre

**Onion bulb** 



N688.78

🛕 1KG

Wheat flour: prepacked (golden penny 2kg)




**Rice local sold loose** 



1KG

**Yam Tuber** 



N585.75

1KG

**Beef, boneless** 



🚹 1KG

Gari white, sold loose





### **METHODOLOGY**

Fieldwork is done solely by over 700 NBS Staff in all States of the federation supported by supervisors who are monitored by internal and external observers.

Prices are collected across all the 774 local government across all the States and the FCT from 10,000 respondents and locations. the CPI is calculate using the weight derived from household consumption expenditure on goods and services and the actual prices of goods and services collected from the field.

The average of all these prices is reported for each state and the total average for the states is the average for the country.

NBS audit team subsequently conducts randomly selected verification of prices recorded.

# **APPENDIX**

Items	NORTH CENTRAL	NORTH EAST	NORTH WEST	SOUTH EAST	SOUTH SOUTH	SOUTH WEST
Beans brown, sold loose	510.71	479.30	480.80	793.71	716.16	667.61
Beef, boneless	2077.44	2176.39	2663.47	3044.46	2787.00	2259.43
Bread sliced 500g	489.10	397.27	541.79	714.33	668.91	596.66
Gari white, sold loose	320.98	330.80	342.00	421.14	373.54	349.04
Onion bulb	282.77	234.84	358.47	618.19	697.57	544.58
Palm oil: 1 bottle, specify bottle	832.86	909.75	1210.51	l 1189.97	1164.63	1251.34
Rice local sold loose	503.38	509.39	457.22	2 535.68	611.80	580.55
Tomato	287.86	3 237.52	345.03	640.62	811.13	556.47
Wheat flour: prepacked (golden penny 2kg)	1111.56	5 1173.54	1290.85	5 1452.11	1398.50	1278.98
Yam tuber	259.61	216.85	471.46	5 564.86	589.82	601.66

Items	_	_	Average of Mar-23	МоМ	YoY	Highest	Lowest
Agric eggs medium size	668.96					Enugu (N1161.16)	Kogi (N580.33)
3						- 3- (	-5 (,
Agric eggs(medium size price of	61.58	88.03	88.22	0.22	43.28	Bayelsa (N100.36)	Niger (N75.00)
Beans brown,sold loose	527.66	594.15	596.96	0.47	13.13	Ebonyi (N906.00)	Kebbi (N352.70)
Beans:white black eye. sold	505.94	576.93	576.20	-0.12	13.89	Ebonyi (N820.10)	Benue (N398.34)
Beef Bone in	1496.47		1856.19			Ogun (N2310.05)	Osun (N1439.35)
Beef,boneless	1982.92			1.38		Anambra (N3107.44)	Kogi (N1778.00)
Bread sliced 500g	447.80			1.48		Abia (N770.32)	Plateau (N350.00)
						, ,	, ,
Bread unsliced 500g	411.73					Delta (N728.25)	Akwa Ibom
Broken Rice (Ofada)	505.01			2.49		Ogun (N894.71)	Benue (N430.33)
Catfish (obokun) fresh	1341.04					Enugu (N3100.00)	Kogi (N850.33)
Catfish :dried	2090.01					Anambra (N4472.14)	Zamfara (N1500.00)
Catfish Smoked	1733.69			1.24		Ogun (N2747.14)	Benue (N1480.00)
Chicken Feet	919.11			1.83		Enugu (N2100.00)	Taraba (N360.15)
Chicken Wings	1238.00					Edo (N2685.71)	Taraba (N571.02)
Dried Fish Sardine	1718.37	1920.99	1949.98	1.51	13.48	Anambra (N3463.47)	Ondo (N1332.37)
Evaporated tinned milk carnation 170g	208.29	295.74	300.11	1.48	44.08	Ogun (N400.00)	Abia (N235.90)
Evaporated tinned milk(peak),	250.11	358.41	369.15	3.00	47.59	Ekiti (N438.67)	Kogi (N300.00)
Frozen chicken	2381.19					Enugu (N4560.00)	Taraba (N1800.45)
Gari white, sold loose	317.33					Enugu (N485.37)	Kwara (N265.39)
Gari yellow,sold loose	338.69					Imo (N502.74)	Kwara (N291.67)
Groundnut oil: 1 bottle, specify	330.03	300.00	331.30	2.70	13.50	1110 (11302.74)	(14231.07)
bottle	994.62	1270.91	1292.55	1.70	29.95	Ebonyi (N2115.27)	Benue (N720.05)
Iced Sardine	1323.84	1614.40	1641.96	1.71	24.03	Imo (N2809.67)	Osun (N1190.48)
Irish potato	443.28	551.55	557.06	1.00	25.67	Lagos (N1162.26)	Kogi (N200.00)
Mackerel : frozen	1391.50	1614.89	1651.54	2.27	18.69	Ebonyi (N2645.82)	Benue (N1130)
Maize grain white sold loose	297.43	338.14	339.79	0.49	14.24	Akwa Ibom (N512.50)	Kano (N237.31)
Maize grain yellow sold loose	298.50	342.95	343.92	0.28	15.21	Akwa Ibom (N577.16)	Kaduna (N221.83)
Mudfish (aro) fresh	1292.46	1432.14	1442.91	0.75	11.64	Edo (N2250.00)	Bauchi (N798.32)
Mudfish : dried	2030.02	2245.35	2256.48	0.50	11.16	Abia (N3900.57)	Kebbi (N1500.00)
Onion bulb	378.59	450.07	444.37	-1.27	17.37	Cross River (N981.86)	Taraba (N205.50)
Palm oil: 1 bottle, specify bottle	842.23	1066.14	1086.70	1.93	29.03	Kaduna (N1345.24)	Kwara (N700.24)
Plantain(ripe)	302.30	386.65	400.43	3.56	32.46	Imo (N695.80)	Taraba (N201.25)
Plantain(unripe)	279.38	355.88	366.44	2.97	31.16	Bayelsa (N588.95)	Taraba (N210.22)
Rice agric sold loose	500.15	602.09	613.29	1.86	22.62	Rivers (N900.72)	Kebbi (N435.72)
Rice local sold loose	441.80	520.84	530.08	1.78	19.98	Rivers (N738.28)	Jigawa (N368.39)
Rice Medium Grained	488.58	584.55	597.50	2.22	22.29	Rivers (N851.09)	Kebbi (N433.33)
Rice,imported high quality sold	607.68	745.96	765.15	2.57	25.91	Rivers (N1028.21)	Plateau (N610.15)
Sweet potato	228.05	279.02	278.36	-0.24	22.06	Akwa Ibom (N412.36)	Benue (N155.77)
Tilapia fish (epiya) fresh	1161.34	1271.86	1279.93	0.63	10.21	Edo (N2300.67)	Bauchi (N463.85)
Titus:frozen	1526.95	1744.35	1781.66	2.14	16.68	Rivers (N2706.32)	Kwara (N1080.00)
Tomato	409.96	468.09	466.60	-0.32	13.81	Edo (N901.23)	Kogi (N196.41)
Vegetable oil:1 bottle,specify	970.29	1196.68	1220.62	2.00	25.80	Abia (N1618.21)	Benue (N720.00)
Wheat flour: prepacked (golden							
penny 2kg)	1041.82					Imo (N1507.00)	Kogi (N975.00)
Yam tuber	353.56	436.41	443.02	1.51	25.30	Akwa Ibom (N900.80)	Taraba (N188.60)

# CONTACT



### **National Bureau of Statistics**

**Head Office** 

Plot 762 Independence Avenue, Central Business District, Garki Abuja.

### Mr. Wakili I.N.D.

Information Desk

Head, Communication & Public Relations Department (C&PRD) Phone: +2348059170806 idwakili@nigerianstat.gov.ng

### Moses Mathew

Statistical Information Officer

Phone: +2347069071157 matmoses@nigerianstat.gov.ng

### Nuhu Joseph Waney II

Chief of Protocol

Phone: +2348037020063 jwnuhu@nigerianstat.gov.ng



@nbs\_nigeria



NBSNigeria



nbs\_nigeria

