

Selected FoodPrice Watch

(AUGUST 2022)

Report Date: September 2022

Data Source: National Bureau of Statistics (NBS)

CONTENT

Executive Summary	3
Selected Food Prices Watch	
National	5
All ZONE	
North Central	8
North East	9
North West	10
South East	11
South West	12
South-South	13
Methodology	14
Appendix	15
Contact	17

EXECUTIVE SUMMARY

Selected Food Price Watch for the month of August 2022 shows that the average price of 1kg of beans (white, black eye, sold loose) rose on a year-on-year basis by 12.94% from N 457.98 in August 2021 to N517.23 in August 2022. Also, on a month-on-month basis, this decline to 5.51% from N547.38 in July 2022. The average price of Bread Sliced 500g increased on a year-on-year basis by 33.12% from N366.69 in August 2021 to N488.14 in August 2022. On a month-on-month basis, the average price of this item increased by 0.38% in August 2022.

Similarly, the average price of 1kg beef (boneless) rose by 26.09% on a year-on-year basis from N1,698.18 in August 2021 to N2,141.18 in August 2022. In addition, the average price of Groundnut oil: 1 bottle, specify bottle stood at N1, 087.64 in August 2022, showing an increase of 33.83% from N812.70 in August 2021. On a month-on-month basis, it rose by 0.88% from N1, 078.17 in July 2022.

The average price of 1kg Yam Tuber on a year-on-year basis, rose by 32.12% from the value recorded in August 2021 (N305.48) to N403.63 in August 2022. On a month-on-month basis, it increased to N403.63 in August 2022 from N389.75 in July 2022 indicating 3.56% increase. In the same vein, the average price of Palm oil: (1 bottle, specify bottle) increased by 34.08% from N668.71 in August 2021 to N896.63 in August 2022. It also grew by 0.67% on a month-on-month basis.

At the state level, Ebonyi recorded the highest average price of beans (white, Black eye, sold loose) with N823.35, while the lowest was reported in Borno with N318.33. The highest average price of bread sliced 500g was recorded in Abia with N680.33, while the lowest was recorded in Plateau with N300. In addition, Akwa-Ibom recorded the highest price of 1kg Yam tuber with N810.33, while Taraba recorded the lowest with N153.27.

Analysis by zone showed that South-East recorded the highest average price of Beans "brown sold loose" with N787.48, followed by the South-South with N671.03, while the North -East recorded the least with N377.37. Similarly, the South-East recorded the highest average price of bread sliced 500g with N645.80, followed by the South-south with N588.56, while the lowest was recorded in the North- East with N327.40. The average price of 1kg Yam tuber was higher in the South-South and South-West with N580.04 and N536.76 respectively, while the lowest was recorded in the North-East with N177.00.

-National











🛕 1KG **AUGUST 2022**







Rice local sold loose



AUGUST 2021

Rivers (N619.75)

Highest Price





N454.10





Jigawa (N362.37)



MoM = -2.93%

Beans brown, sold loose





YoY = 10.00%



N545.61

△ 1KG AUGUST 2022



Borno (N325.38)

MoM = -3.01%




Yam Tuber

AUGUST 2021



Akwa Ibom (N810.33)

YoY = 32.13%



N403.63

▲ 1KG **AUGUST 2022**



Taraba (N153.27)

MoM = 3.56%



N305.48 **AUGUST 2021**



-National







AUGUST 2021

Adamawa (N1733.33)

Highest Price



Lowest Price *Yobe (N171.72)*

MoM = 9.68%



YoY =43.75%

N435.38 🛕 1KG

AUGUST 2022

Beef, boneless

Highest Price







MoM = 1.05%

Lowest Price



N1,700.88

AUGUST 2021

YoY = 25.89%

N2,141.18 🔼 1KG **AUGUST 2022**

Bread sliced 500g



Highest Price Abia (N680.33)

YoY = 33.12%

Lowest Price Plateau (N300.00)



N366.69

AUGUST 2021

N488.14

1 Loaf **AUGUST 2022**

Palm oil: 1 bottle

MoM = 0.38%

JULY 2022

JULY 2022

Highest Price





Kwara (N530.28)

Lowest Price

MoM = 0.67%N890.67

N668.71 **AUGUST 2021** **YoY** = 34.08%

🛕 1 Litre **AUGUST 2022**

N896.63



-National



Wheat flour: prepacked (golden penny 2kg)



Highest Price Abia (N1403.64)

YoY = 27.27%

Highest Price

N1,106.76 2KG

Yobe (N812.58)

Lowest Price

MoM = 1.10

N1,094.72 **JULY 2022**

AUGUST 2022

Gari white, sold loose



AUGUST 2021

Kaduna (N425.86)

YoY = -3.68%



N305.92

🛕 1KG **AUGUST 2022** Lowest Price



MoM = -5.34%

JULY 2022

- NORTH CENTRAL





🛕 1KG

Beans brown, sold loose



N437.95

1KG

Bread sliced 500g



N378.18

🛕 1 Loaf

Palm oil: 1 bottle



1 Litre

Onion bulb



₫ 1KG

Wheat flour: prepacked (golden penny 2kg)



Rice local sold loose



Yam Tuber

1KG



N221.54



Beef, boneless





Gari white, sold loose



NATIONAL BUREAU OF STATISTICS

- NORTH EAST






Rice local sold loose



N419.17 🚹 1KG

Yam Tuber



N177.00

Beef, boneless

📥 1KG



N1,620.53



Gari white, sold loose



Beans brown, sold loose



Bread sliced 500g



Palm oil: 1 bottle



Onion bulb



Wheat flour: prepacked (golden penny 2kg)



- NORTH WEST





🛕 1KG

Beans brown, sold loose



1KG

Bread sliced 500g



🛕 1 Loaf

Palm oil: 1 bottle



1 Litre

Onion bulb



▲ 1KG

Wheat flour: prepacked (golden penny 2kg)



Rice local sold loose



Yam Tuber



N441.34



Beef, boneless





Gari white, sold loose



TATIONAL BUREAU OF STATISTICS

-SOUTH EAST





Rice local sold loose



Yam Tuber



🚹 1KG





Gari white, sold loose



Beans brown, sold loose



Bread sliced 500g



Palm oil: 1 bottle



Onion bulb



Wheat flour: prepacked (golden penny 2kg)





- SOUTH WEST





Rice local sold loose



Yam Tuber



N536.76



Beef, boneless



Gari white, sold loose



Beans brown, sold loose



Bread sliced 500g



Palm oil: 1 bottle



Onion bulb



Wheat flour: prepacked (golden penny 2kg)





- SOUTH SOUTH






Rice local sold loose



Yam Tuber



N580.04



Beef, boneless







Beans brown, sold loose



1KG

Bread sliced 500g





Palm oil: 1 bottle



Onion bulb



₫ 1KG

Wheat flour: prepacked (golden penny 2kg)



NATIONAL BUREAU OF STATISTICS

METHODOLOGY

Fieldwork is done solely by over 700 NBS Staff in all States of the federation supported by supervisors who are monitored by internal and external observers.

Prices are collected across all the 774 local governments across all States and the FCT from over 10,000 respondents and locations and reflect actual prices households state they actually bought those items.

The average of all these prices is then reported for each state and the average for the country is the average for the state.

NBS audit team subsequently conducts randomly selected verification of prices recorded.

APPENDIX

Items	NORTH CEN- TRAL	NORTH EAST \	NORTH WEST	SOUTH EAST S	S OUTH SOUTH V	OUTH VEST
Beans brown, sold loose	437.95	377.37	495.76	787.48	671.03	570.67
Beef,boneless	1,745.35	1,620.53	2,428.29	2,583.09	2,468.92	2,092.65
Bread sliced 500g	378.18	327.40	515.14	645.80	588.56	513.85
Gari white, sold loose	290.35	273.41	342.53	341.40	319.16	271.10
Onion bulb	238.90	443.56	335.71	505.63	700.14	449.40
Palm oil: 1 bottle, specify bottle	658.22	611.18	1,041.68	1,103.90	992.10	1,022.81
Rice local sold loose	425.42	419.17	407.50	469.12	517.57	500.86
Tomato	176.30	196.04	436.46	643.63	709.02	501.08
Wheat flour: prepacked (golden penny 2kg)	940.86	847.82	1,157.64	1,339.20	1,243.34	1,169.61
Yam tuber	221.54	177.00	441.34	506.27	580.04	536.76

	Average of	Average of	Average of			
Items	Aug-21	Jul-22	Aug-22	MoM		Highest
Agric eggs medium size	585.64				25.26 Borno (502.86)	Rivers (960.5)
Agric eggs(medium size price of one)	53.20				37.81 Adamawa (60.08)	Edo (84.39)
Beans brown, sold loose	496.03				10.00 Borno (325.38)	Ebonyi (838.1)
Beans:white black eye. sold loose	457.98				12.94 Borno (318.33)	Ebonyi (823.35)
Beef Bone in	1,274.20		1,610.31		26.38 Taraba (1275.76)	Kaduna (1975.92)
Beef, boneless	1,700.88	•	2,141.18	1.05	25.89 <i>Kogi (1506.4)</i>	Edo (2710.97)
Bread sliced 500g	366.69	486.27	488.14	0.38	33.12 Plateau (300)	Abia (680.33)
Bread unsliced 500g	342.78	447.16	454.07	1.55	32.47 Akwa Ibom (275.06)	Abuja (700)
Broken Rice (Ofada)	477.39	535.84	521.08	-2.75	9.15 Benue (300)	Lagos (800.17)
Catfish (obokun) fresh	1,204.60	1,426.55	1,436.69	0.71	19.27 Taraba (708.32)	Imo (2650.25)
Catfish :dried	1,868.95	2,175.14	2,169.89	-0.24	16.10 Adamawa (1340.2)	Ebonyi (4000)
Catfish Smoked	1,603.89	1,789.80	1,797.25	0.42	12.06 Nasarawa (1400)	Abia (2588.26)
Chicken Feet	830.17	987.33	997.84	1.06	20.20 Gombe (350.5)	Enugu (1755.16)
Chicken Wings	1,109.63	1,308.34	1,330.28	1.68	19.88 Taraba (545.88)	Edo (2360.47)
Dried Fish Sardine	1,593.15	1,807.49	1,816.81	0.52	14.04 Ondo (1235.21)	Anambra (2899.16)
Evaporated tinned milk carnation 170g	187.54	232.44	240.07	3.28	28.01 Anambra (130)	Osun (350)
Evaporated tinned milk(peak), 170g	213.09	275.79	283.42	2.76	33.00 Gombe (214.29)	Oyo (350.41)
Frozen chicken	2,091.34	2,488.83	2,531.52	1.72	21.05 Gombe (1509.15)	Enugu (3916.67)
Gari white, sold loose	317.60	323.17	305.92	-5.34	-3.68 Osun (237.75)	Kaduna (425.86)
Gari yellow,sold loose	341.81	345.76	341.37	-1.27	-0.13 Osun (245.14)	Lagos (500.6)
Groundnut oil: 1 bottle, specify bottle	812.70	1,078.17	1,087.64	0.88	33.83 Kogi (594.89)	Anambra (1743.25)
Iced Sardine	1,195.15	1,420.81	1,438.68	1.26	20.38 Taraba (1100.13)	Edo (2399.7)
Irish potato	366.63	486.10	482.02	-0.84	31.47 Kogi (192.67)	Ebonyi (1000)
Mackerel : frozen	1,249.86	1,495.85	1,506.99	0.75	20.57 Bauchi (1058.16)	Abia (2390.64)
Maize grain white sold loose	270.79	315.03	299.42	-4.95	10.57 Benue (200.7)	Lagos (500.01)
Maize grain yellow sold loose	275.28	316.56	306.96	-3.03	11.51 Adamawa (207.9)	Bayelsa (491.71)
Mudfish (aro) fresh	1,175.81	1,327.68	1,344.18	1.24	14.32 Bauchi (741.16)	Abuja (2219)
Mudfish : dried	1,833.68	2,100.09	2,113.21	0.63	15.24 Adamawa (1275.38)	Abia (3785.88)
Onion bulb	302.88	396.96	435.38	9.68	43.75 Yobe (171.72)	Adamawa (1733.33)
Palm oil: 1 bottle,specify bottle	668.71	890.67	896.63	0.67	34.08 Kwara (530.28)	Imo (1232.18)
Plantain(ripe)	290.96	334.18	334.92	0.22	15.11 Gombe (181.82)	Imo (555)
Plantain(unripe)	270.70	309.24	311.82	0.83	15.19 Gombe (190.66)	Anambra (466.77)
Rice agric sold loose	468.77	526.26	535.36	1.73	14.20 Kebbi (425.1)	Akwa Ibom (784.16)
Rice local sold loose	409.97	467.80	454.10	-2.93	10.76 Jigawa (362.37)	Rivers (619.75)
Rice Medium Grained	460.33	520.37	520.18	-0.04	13.00 Kebbi (361.05)	Rivers (750.64)
Rice,imported high quality sold loose	546.71	650.04	654.26	0.65	19.67 Taraba (506.67)	Rivers (856.01)
Sweet potato	195.87	250.72	248.55	-0.86	26.90 Nasarawa (150.21)	Akwa Ibom (380.51)
Tilapia fish (epiya) fresh	1,051.63	1,194.40	1,193.48	-0.08	13.49 Bauchi (400.2)	Abuja (2357.57)
Titus:frozen	1,375.61				19.86 Gombe (1072.73)	Rivers (2593.47)
Tomato	396.38		•		8.71 Abuja (50.75)	Edo (799.31)
Vegetable oil:1 bottle,specify bottle	769.45				36.39 Bauchi (610.12)	Abia (1455.71)
Wheat flour: prepacked (golden penny		,	,		. ,	. ,
2kg)	869.64	1,094.72	1,106.76	1.10	27.27 Yobe (812.58)	Abia (1403.64)
Yam tuber	305.48	389.75	403.63	3.56	32.13 Taraba (153.27)	Akwa Ibom (810.33)

CONTACT



National Bureau of Statistics

Head Office

Plot 762 Independence Avenue, Central Business District, Garki Abuja.

Sunday J. Ichedi

Information Desk

Head, Communication & Public Relations Department (C&PRD) Phone: +2348037051701 sjichedi@nigerianstat.gov.ng

Moses Mathew

Statistical Information Officer

Phone: +2347069071157 matmoses@nigerianstat.gov.ng

Nuhu Joseph Waney II

Chief of Protocol

Phone: +2348037020063 jwnuhu@nigerianstat.gov.ng



@nbs_nigeria



NBSNigeria



nbs_nigeria

