

Selected FoodPrice Watch

(JANUARY 2023)

Report Date: February 2023

Data Source: National Bureau of Statistics (NBS)

CONTENT

Executive Summary	3
Selected Food Prices Watch	
National	5
All ZONE	
North Central	8
North East	9
North West	10
South East	11
South West	12
South-South	13
Methodology	14
Appendix	15
Contact	17

EXECUTIVE SUMMARY

Selected Food Price Watch for January 2023 shows that the average price of 1kg Beef boneless stood at N2,418.91 in January 2023. This indicated that on a year-on-year basis, the price rose by 29.72% from the value recorded in January 2022 (N1,864.70), and 1.75% on a month-on-month basis from N2,377.29 in December 2022.

The average price of 1kg Beans brown, sold loose increased on a year-on-year basis by 19.06% from N498.85 in January 2022 to N593.96 in January 2023. On a month-on-month basis, the average price of this item increased by 1.33% in January 2023. The average price of 1kg of Rice (locally sold loose) on a year-on-year basis rose by 19.67% from N430.21 in January 2022 to N514.83 in January 2023. Also, on a month-on-month basis, it increased by 1.71% from N506.17 in December 2022.

Similarly, the average price of 1kg of Onion bulb rose by 21.28% on a year-on-year basis from N368.10 in January 2022 to N446.44 in January 2023. While on a month-on-month basis, the price rose by 2.41%. In the same vein, the average price of Vegetable oil (1 bottle, specify bottle) stood at N1,183.67 in January 2023, showing an increase of 28.55% from N920.76 in January 2022. On a month-on-month basis, it rose by 1.89% from N1,161.76 in December 2022.

At the state level, the highest average price of 1kg Beans brown, sold loose was recorded in Ebonyi with N912.56, while the lowest was recorded in Kebbi with N350.99. Cross river recorded the highest average price of 1kg Onion bulb with N1,067.53, while the lowest was reported in Adamawa with N189.05. In addition, Imo recorded the highest price of Vegetable oil (1 bottle, specify bottle) at N1,649.28, while Benue recorded the lowest at N708.03.

Analysis by zone showed that the average price of 1kg Beef boneless was higher in the South East and South-South with N3,002.13 and N2,671.04 respectively, while the lowest was recorded in the North-East with N2,079.20. The South-South recorded the highest average price of 1kg Rice (locally sold loose) with N604.54, followed by the South-West with N536.19, while the lowest was recorded in the North-West with N443.54.

-National









Tomato







Rice local sold loose

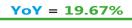


JANUARY 2022



Highest Price

Highest Price

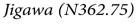




N514.83











DECEMBER 2022

Beans brown, sold loose



JANUARY 2022

Ebonyi (N912.56)

Highest Price

YoY = 19.06%



N593.96

1KG JANUARY 2023



MoM = 1.33%



DECEMBER 2022

Yam Tuber



JANUARY 2022

Akwa Ibom (N875.44)

YoY =30.22%

Highest Price



N431.36

▲ 1KG **JANUARY 2023**



Benue (N184.44)

MoM = 1.38%

DECEMBER 2022

-National







Cross River (N1067.53)

Highest Price



Adamawa (N189.05)

MoM = 2.41%

Lowest Price



YoY =21.28%

N446.44

🛕 1KG **JANUARY 2023**

Beef, boneless



N1,864.70



YoY = 29.72%

JANUARY 2022



N2,418.91

🚹 1KG **JANUARY 2023** Lowest Price



MoM = 1.75%



DECEMBER 2022

Bread sliced 500g



JANUARY 2022

N805.45

JANUARY 2022

Highest Price Abia (N757.51)

YoY = 30.71%

N547.23

1 Loaf

JANUARY 2023

Palm oil: 1 bottle





Plateau (N340.00)

MoM = 1.74%

DECEMBER 2022





Imo (N1315.56)

YoY = 29.62%

N1,044.04

1 Litre **JANUARY 2023** Lowest Price



Kwara (N695.67)

MoM = 1.94%



TOS NATION NAL BUREAU OF STATISTICS

-National



Wheat flour: prepacked (golden penny 2kg)





Imo (N1500.00)

YoY = 26.82%

JANUARY 2022

N307.53

JANUARY 2022

N974.87



Lowest Price

Kogi (N980.00)

MoM = 2.69%

N1,203.88

DECEMBER 2022

2KG

JANUARY 2023

Gari white, sold loose

Highest Price



Enugu (N473.33)

YoY =9.75%



N337.52

▲ 1KG

JANUARY 2023

Lowest Price



Osun (N260.66)

MoM = 1.37%

DECEMBER 2022

- NORTH CENTRAL








Rice local sold loose



Yam Tuber

🚹 1KG



N250.91



Beef, boneless



N2,090.33



Gari white, sold loose



Beans brown, sold loose



Bread sliced 500g



Palm oil: 1 bottle



Onion bulb



Wheat flour: prepacked (golden penny 2kg)





- NORTH EAST





Rice local sold loose



Yam Tuber



N227.43



Beef, boneless



Gari white, sold loose



Beans brown, sold loose



Bread sliced 500g



Palm oil: 1 bottle



Onion bulb



Wheat flour: prepacked (golden penny 2kg)



- NORTH WEST





Rice local sold loose



Yam Tuber



N443.41



Beef, boneless



Gari white, sold loose



Beans brown, sold loose



Bread sliced 500g



Palm oil: 1 bottle



Onion bulb



Wheat flour: prepacked (golden penny 2kg)



-SOUTH EAST






Rice local sold loose



Yam Tuber



N561.32



Beef, boneless



Gari white, sold loose



Beans brown, sold loose



Bread sliced 500g



Palm oil: 1 bottle



Onion bulb



Wheat flour: prepacked (golden penny 2kg)





- SOUTH WEST





Rice local sold loose



N536.19 1KG

Yam Tuber



N565.54



1KG

Beef, boneless



N2,165.06



Gari white, sold loose



Beans brown, sold loose



1KG

Bread sliced 500g



1 Loaf

Palm oil: 1 bottle



1 Litre

Onion bulb



🚹 1KG

Wheat flour: prepacked (golden penny 2kg)



- SOUTH SOUTH






Rice local sold loose



N604.54 1KG

Yam Tuber



N589.28



Beef, boneless



Gari white, sold loose



Beans brown, sold loose



Bread sliced 500g



Palm oil: 1 bottle



Onion bulb



Wheat flour: prepacked (golden penny 2kg)



METHODOLOGY

Fieldwork is done solely by over 700 NBS Staff in all States of the federation supported by supervisors who are monitored by internal and external observers.

Prices are collected across all the 774 local governments across all States and the FCT from over 10,000 respondents and locations and reflect actual prices households state they actually bought those items.

The average of all these prices is then reported for each state and the average for the country is the average for the state.

NBS audit team subsequently conducts randomly selected verification of prices recorded.

APPENDIX

Items	NORTH CEN- TRAL	NORTH EAST	NORTH WEST	SOUTH EAST	SOUTH SOUTH	SOUTH WEST
Beans brown,sold loose	505.03	468.34	504.63	804.12	712.63	633.74
Beef, boneless	2,090.33	2,079.20	2,623.57	3,002.13	2,671.04	2,165.06
Bread sliced 500g	477.88	393.49	533.06	709.99	657.23	552.78
Gari white,sold loose	323.91	320.36	331.53	406.61	344.73	312.78
Onion bulb	282.04	228.94	366.33	650.37	714.16	511.56
Palm oil: 1 bottle,specify bottle	815.26	825.10	1,168.91	1,180.13	1,126.78	1,188.05
Rice local sold loose	507.23	486.74	443.54	525.69	604.54	536.19
Tomato	279.51	226.79	373.96	655.30	807.54	537.27
Wheat flour: prepacked (golden penny 2kg)	1,090.90	1,100.26	1,246.68	1,435.42	1,358.12	1,242.20
Yam tuber	250.91	227.43	443.41	561.32	589.28	565.54

Itoms	Average of Jan-22		Average of Jan-	MoM	VoV	Highest	Lowest
Agric eggs medium size	644.33	825.08				Delta (1072.73)	Kogi (573.09)
Agric eggs medium size price of one)	58.28	83.51	87.23			Bayelsa (100)	Kano (74.62)
Beans brown, sold loose	498.85	586.14	593.96			Ebonyi (912.56)	Kebbi (350.99)
Beans:white black eye. sold loose	481.47	568.34	572.55				Benue (394.47)
Beef Bone in	1,415.77	1,795.01	1,799.54			Sokoto (2286.25)	Osun (1370.45)
Beef,boneless	1,864.70	2,377.29				Abia (3097.2)	Kogi (1769.32)
Bread sliced 500g	418.65	537.89	547.23			Abia (757.51)	Plateau (340)
Bread unsliced 500g	383.51	496.35	506.93			Delta (712.5)	Akwa_Ibom (270)
Broken Rice (Ofada)	486.70	560.70				Lagos (855.04)	Benue (427)
Catfish (obokun) fresh	1,381.44	1,534.50				Enugu (3090.15)	Kogi (836.5)
Catfish :dried	2,055.60	2,311.53	2,307.94			Anambra (4409.01)	Taraba (1426.24)
			,				Adamawa
Catfish Smoked	1,685.98	1,897.87	,			Ogun (2725.33)	(1469.23)
Chicken Feet	897.62	1,073.41	1,079.55			Enugu (2100)	Taraba (380.27)
Chicken Wings	1,209.62	1,382.31	1,390.99			Edo (2650)	Taraba (577.36)
Dried Fish Sardine	1,664.33	1,910.16	,			Anambra (3450.76)	Ondo (1400.04)
Evaporated tinned milk carnation 170g	201.61	281.35	290.34				Plateau (222.22)
Evaporated tinned milk(peak), 170g	239.21	340.01	356.02			Anambra (426.15)	Kwara (290)
Frozen chicken	2,275.78	2,694.60				Enugu (4550)	Taraba (1650.22)
Gari white, sold loose	307.53	332.95	337.52	1.37		Enugu (473.33)	Osun (260.66)
Gari yellow,sold loose	336.33	368.24	375.87			Imo (496)	Osun (250)
Groundnut oil: 1 bottle, specify bottle	941.10	1,225.46	1,256.61			Ebonyi (2100)	Benue (710)
Iced Sardine	1,275.90	1,590.40	1,601.10			lmo (2801.67)	Osun (1221.24)
Irish potato	429.80	541.57	543.15			Enugu (1110)	Kogi (205)
Mackerel : frozen	1,381.84	1,597.67	1,602.21				Benue (1120)
Maize grain white sold loose	280.66	323.64	334.57			Akwa_Ibom (500)	Benue (237.78)
Maize grain yellow sold loose	280.44	329.05	342.15			Akwa_Ibom (513.13)	Zamfara (238.34)
Mudfish (aro) fresh	1,256.25	1,400.74	1,418.36	1.26	12.90	Abuja (2180.23)	Bauchi (788.98)
Mudfish : dried	2,305.65	2,239.16	2,233.48	-0.25	-3.13	Abia (3848.84)	Kebbi (1360.95)
Onion bulb	368.10	435.93	446.44	2 41	21 28	Cross_River (1067.53)	Adamawa (189.05)
Palm oil: 1 bottle,specify bottle	805.45	1,024.13				Imo (1315.56)	Kwara (695.67)
Plantain(ripe)	288.51	376.24	384.77			Imo (696.27)	Taraba (207.71)
Plantain(unripe)	262.51	347.68				Bayelsa (549.85)	Taraba (216.36)
Rice agric sold loose	480.53	586.72	598.57			Delta (846.68)	Kebbi (449.09)
Rice local sold loose	430.21	506.17	514.83			Rivers (714.99)	Jigawa (362.75)
Rice Medium Grained	477.33	569.46				Rivers (821.2)	Kogi (432)
Rice,imported high quality sold loose	579.16	724.41	744.12			Rivers (983.65)	Plateau (600.15)
Sweet potato	217.78	269.23				Rivers (428.57)	Benue (153.47)
Tilapia fish (epiya) fresh	1,124.04	1,255.88				Edo (2283.33)	Adamawa (443.85)
Titus:frozen	1,450.73	1,725.08				Rivers (2676.27)	Kwara (1070.67)
Tomato	367.01	458.42				Delta (848.08)	Kogi (189.13)
Vegetable oil:1 bottle,specify bottle	920.76	1,161.76				Imo (1649.28)	Benue (708.03)
Wheat flour: prepacked (golden penny 2kg)	974.87	1,203.88					Kogi (980)
Yam tuber	331.24	425.48				Akwa_Ibom (875.44)	

CONTACT



National Bureau of Statistics

Head Office

Plot 762 Independence Avenue, Central Business District, Garki Abuja.

Sunday J. Ichedi

Information Desk

Head, Communication & Public Relations Department (C&PRD) Phone: +2348037051701 sjichedi@nigerianstat.gov.ng

Moses Mathew

Statistical Information Officer

Phone: +2347069071157 matmoses@nigerianstat.gov.ng

Nuhu Joseph Waney II

Chief of Protocol

Phone: +2348037020063 jwnuhu@nigerianstat.gov.ng



@nbs_nigeria



NBSNigeria



nbs_nigeria

