

# **Transport Fare** Watch

(JANUARY 2022)

**Report Date: February 2022** 

Data Source: National Bureau of Statistics (NBS)

# CONTENT

Executive Summary
Average Transport Fare Across States
- States Bus Journey Within City, Per Drop Constant Route
- States Bus Journey Intercity, State Route, Charge per person
- Air Fare Charge for Specified Routes Single Journey7
- Journey by Motorcycle (Okada) Per Drop 8
- Waterway Passenger Transport9
Average Transport Fare by Categories - All Zones
North Central 10
North East 11
North West
South East 13
South West 14
South-South
Methodology
Appendix
Contact

### **EXECUTIVE SUMMARY**

This report shows transport fare for January 2022 covering the following categories: bus journey within the city per drop constant route; bus journey intercity, state route, charge per person; air fare charge for specified routes single journey; journey by motorcycle (Okada) per drop; and water way passenger transport.

In January 2022, most of these categories of transport mention above recorded marginal increase. The average fare paid by air passengers for specified routes single journey increased by 0.26 percent on month-on-month from N38,253.35 in December 2021 to N38,352.19 in January 2022. On year-on-year, the fare rose by 5.18 percent from N36,463.65 in January 2021 to N38,352.19 in January 2022.

The average fare paid by commuters for bus journey intercity stood at N2,801.36 in January 2022 indicating an increase of 0.59 percent on month-on-month when compared to the value of N2,784.92 in December 2021. The fare also rose by 19.39 percent on year-on-year from N2,346.41 in January 2021 to N2,801.34 in January 2022.

Similarly, the average fare paid by commuters for bus journey within the city per drop increased by 1.18 percent; month-on-month from N470.83 in December 2021 to N476.39 in January 2022. Also, on a year-on-year, the average fare paid by commuters for bus journey within the city per drop rose by 35.28 percent from N352.15 in January 2021 to N476.39 in January 2022.

In another category,, the average fare paid by commuters for journey by motorcycle per drop increased by 2.58 per-cent on month-on-month from N332.37 in December 2021 to N340.94 in January 2022. In terms of year-on-year, the fare rose by 30.11 percent from N262.03 in January 2021 to N340.94 in January 2022.

The average fare paid for water transport (water way passenger transportation) in January 2022 stood at N888.24 showing an increase of 0.77 percent on month-on-month from N881.48 in December 2021. On year-on-year, the fare rose by 12.98 percent from N786.19 in January 2021 to N888.24 in January 2022.

At the states level, Bayelsa recorded the highest air transport charges (for specified routes single journey) with N40,855.94 in January 2022, followed by Benue with N40,122.72. Conversely, Kwara and Akwa Ibom had the least fare with N35,753.13 and N34,377.45 respectively.

For intercity bus travel (state route charged per person fare) in January 2022, the highest fares were recorded in Abuja and Kaduna with N4,850.02 and N3,753.72 respectively. The least fares were recorded in Bayelsa and Abia with N1,914.58 and N1, 864.62 respectively. In terms of bus journey within the city (per drop constant route), Zamfara, and Bauchi States recorded the highest fares with N720.56 and N655.08 respectively. On the other hand, Oyo State recorded N326.68 while Abia State recorded the least fares with N250.59.

In January 2022, states with the highest motorcycle transport fares were Lagos followed by Yobe with N525.26 and N520.49 respectively. The least fares were recorded in Adamawa with N150.56 followed by Kebbi with N178.02.

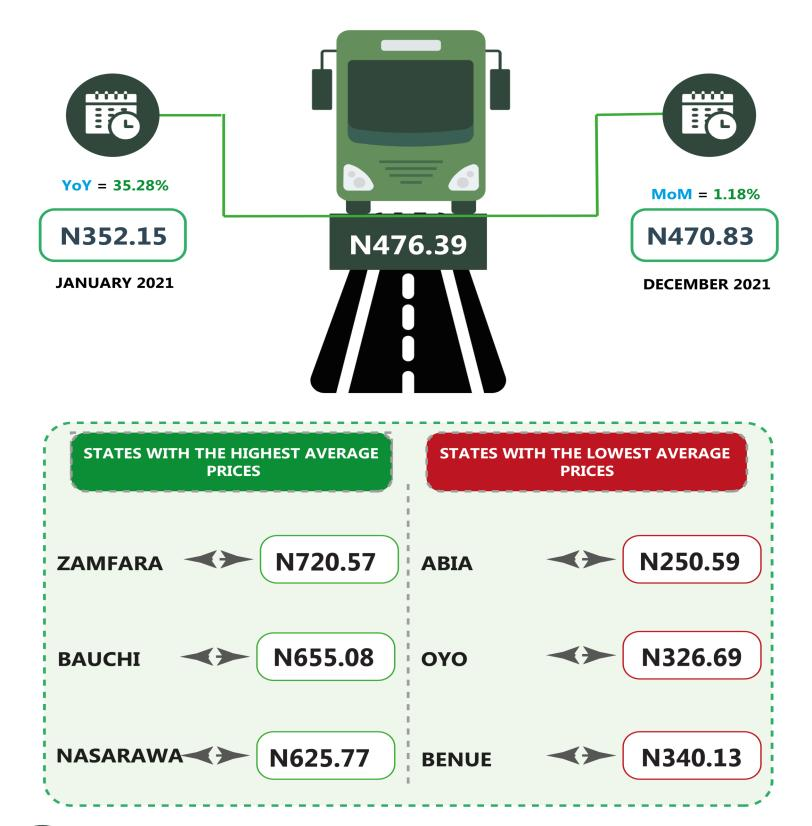
Similarly, water transport fares were highest in Delta and Bayelsa States with N2,578.57 and N2,567.44 respectively while the least fares were recorded in Kebbi and Borno with N395.18 and N302.63 respectively.

Looking at the zones distribution of transport fares by the categories, North-East and the South-West recorded the highest fares of air transport in January 2022 with N38,874.48 and N38,797.83 respectively, while South-East had the least with N37,861.78. In terms of bus journey intercity, the North-Central and North-West had the highest fare with N3,154.57 and N3,050.21 respectively while the South-South recorded the least with N2,354.1.

In January 2022, transport fare of bus journey within the city recorded the highest in the North-East with N520.27 followed by North-West with N515.84 while the South-East recorded the least with N394.55. Also, commuters on motorcycle (Okada) paid the highest fare in the South-West with N385.22 followed by South-South with N384.01 while the North-West recorded the least with N226.81. South-South zone had the highest charges paid on water transport with N2,045.15 followed by South-West with N780.39, while South-East had the least fare with N548.81.

# **TRANSPORT FARE WATCH - JANUARY 2022** Average Transport Fare Across States -Bus Journey Within City , Per Drop Constant Route

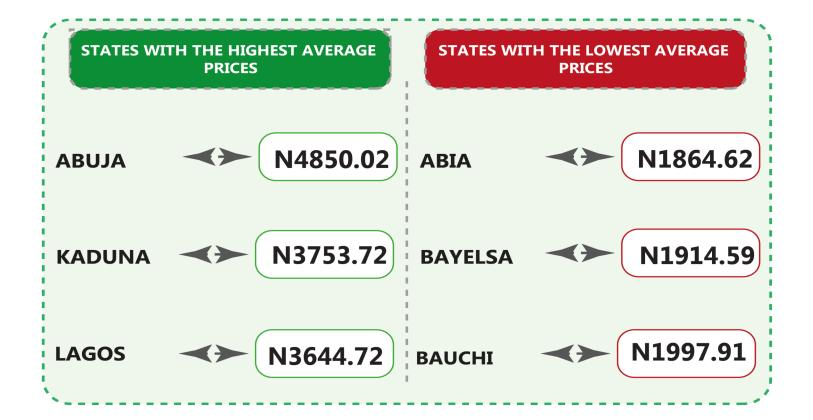




## **TRANSPORT FARE WATCH - JANUARY 2022** Average Transport Fare Across States -Bus Journey Intercity, State Route, Charge Per Person





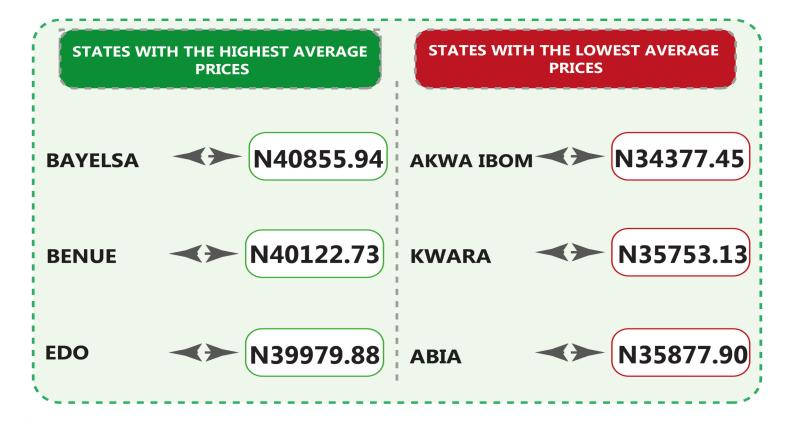


NATIONAL BUREAU OF STATISTICS

### **TRANSPORT FARE WATCH - JANUARY 2022** Average Transport Fare Across States -Air Fare Charge For Specified Routes Single Journey







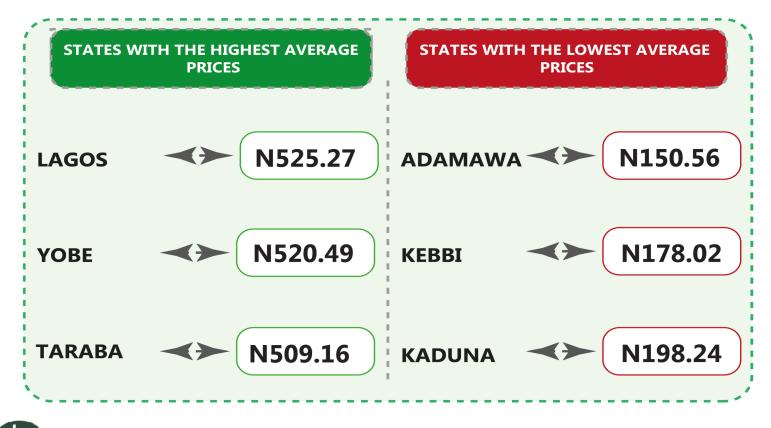
NATIONAL BUREAU OF STATISTICS

# **TRANSPORT FARE WATCH - JANUARY 2022** Average Transport Fare Across States

-Journey by Motorcycle (Okada) Per Drop







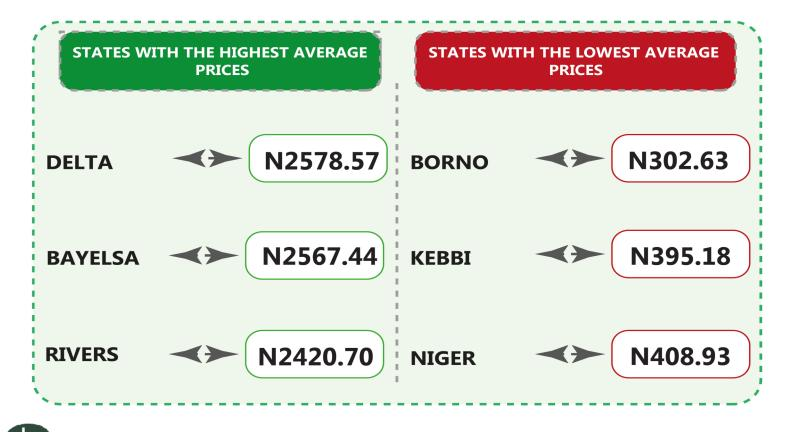
NATIONAL BUREAU OF STATISTICS

# **TRANSPORT FARE WATCH - JANUARY 2022**

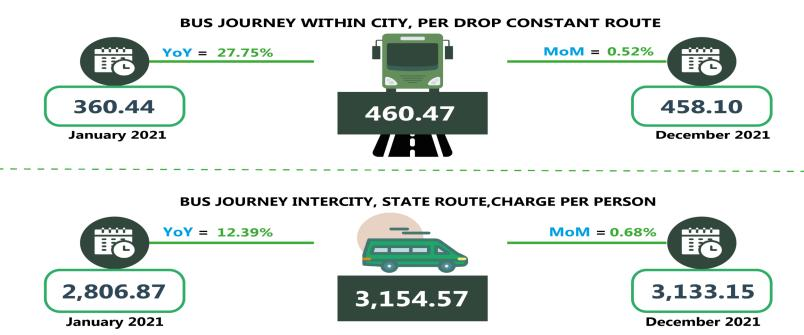
Average Transport Fare Across States -Waterway Passenger Transport











#### AIR FARE CHARGE FOR SPECIFIED ROUTES SINGLE JOURNEY



JOURNEY BY MOTORCYCLE (OKADA) PER DROP

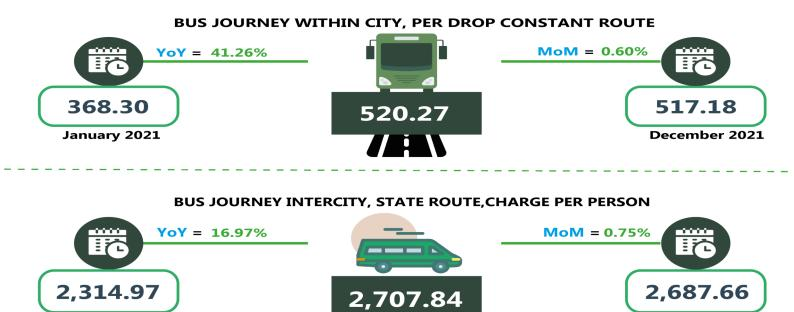


#### WATER TRANSPORT: WATER WAY PASSENGER TRANSPORTATION





December 2021



January 2021

rbs

NAL BUREAU OF STATISTICS

AIR FARE CHARGE FOR SPECIFIED ROUTES SINGLE JOURNEY



JOURNEY BY MOTORCYCLE (OKADA) PER DROP

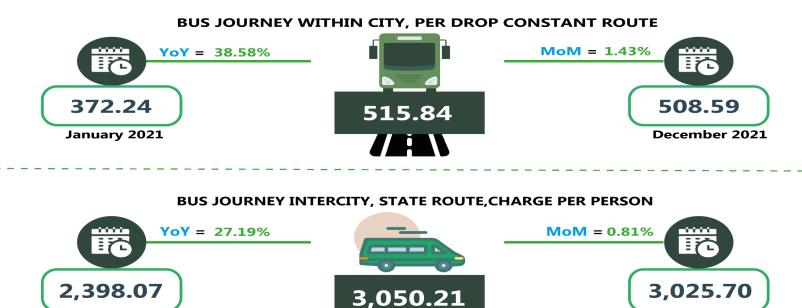


WATER TRANSPORT: WATER WAY PASSENGER TRANSPORTATION





December 2021



AIR FARE CHARGE FOR SPECIFIED ROUTES SINGLE JOURNEY



JOURNEY BY MOTORCYCLE (OKADA) PER DROP

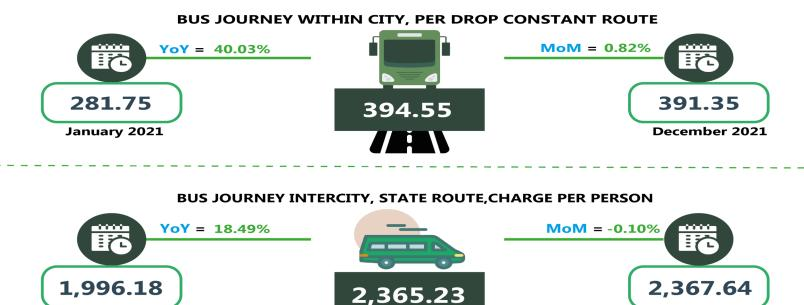


#### WATER TRANSPORT: WATER WAY PASSENGER TRANSPORTATION





December 2021



AIR FARE CHARGE FOR SPECIFIED ROUTES SINGLE JOURNEY



JOURNEY BY MOTORCYCLE (OKADA) PER DROP



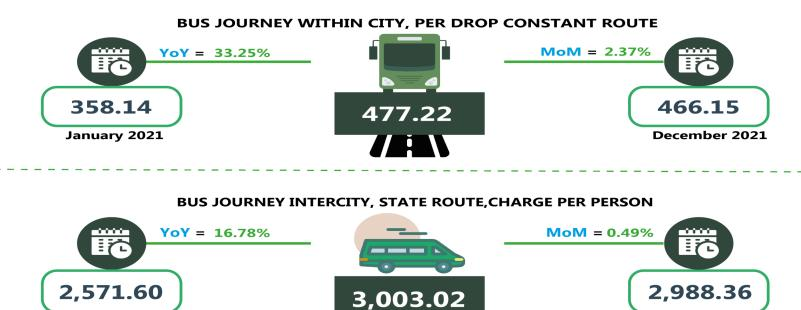
WATER TRANSPORT: WATER WAY PASSENGER TRANSPORTATION



nbs



December 2021



AIR FARE CHARGE FOR SPECIFIED ROUTES SINGLE JOURNEY



JOURNEY BY MOTORCYCLE (OKADA) PER DROP

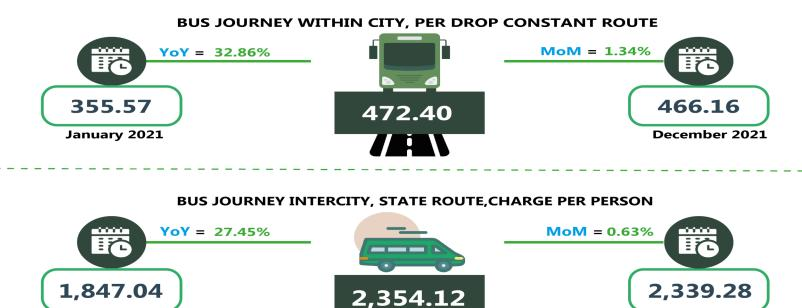


WATER TRANSPORT: WATER WAY PASSENGER TRANSPORTATION





December 2021



AIR FARE CHARGE FOR SPECIFIED ROUTES SINGLE JOURNEY



JOURNEY BY MOTORCYCLE (OKADA) PER DROP



WATER TRANSPORT: WATER WAY PASSENGER TRANSPORTATION



### **METHODOLOGY**

Field work is done solely by over 700 NBS Staff in all States of the federation supported by supervisors who are monitored by internal and external observers.

Prices are collected across all the 774 local governments across all States and the FCT from over 10,000 respondents and locations and reflect actual fare households state they actually paid for those services.

The average of all these fares is then reported for each state and the average for the country is the average for the state.

NBS audit team subsequently conducts randomly selected verification of fares recorded.

# APPENDIX

Transport Fare Watch Jan 2022									
	21-Jan	Dec-21	Jan-22	МоМ	ΥοΥ				
Air fare charg.for specified routes single									
journey	36,463.65	38,253.36	38,352.19	0.26	5.18				
Bus journey intercity, state route, charg.									
per per	2,346.41	2,784.92	2,801.34	0.59	19.39				
Bus journey within city , per drop con-									
stant rou	352.15	470.83	476.39	1.18	35.28				
Journey by motorcycle (okada) per drop	262.03	332.37	340.94	2.58	30.11				
Water transport : water way passenger									
transportat	786.19	881.48	888.24	0.77	12.98				

Zonal Transport Fare Watch Jan 2022									
	21-Jan	Dec-21	Jan-22	МоМ	ΥοΥ				
NORTH CENTRAL									
Air fare charg.for specified routes single journey	36,157.14	38,110.56	38,209.33	0.26	5.68				
Bus journey intercity, state route, charg. per per	2,806.87	3,133.15	3,154.57	0.68	12.39				
Bus journey within city, per drop constant rou	360.44	458.10	460.47	0.52	27.75				
Journey by motorcycle (okada) per drop	286.46	364.25	370.71	1.78	29.41				
Water transport : water way passenger transportat	615.16	678.37	674.86	-0.52	9.70				
NORTH EAST									
Air fare charg.for specified routes single journey	36,658.33	38,768.93	38,874.48	0.27	6.05				
Bus journey intercity, state route, charg. per per	2,314.97	2,687.66	2,707.84	0.75	16.97				
Bus journey within city, per drop constant rou	368.30	517.18	520.27	0.60	41.26				
Journey by motorcycle (okada) per drop	253.82	325.11	339.94	4.56	33.93				
Water transport : water way passenger transportat	465.98	523.27	548.82	4.88	17.78				
NORTH WEST									
Air fare charg.for specified routes single journey	35,985.00	37,794.61	37,912.37	0.31	5.36				
Bus journey intercity, state route, charg. per per	2,398.07	3,025.70	3,050.21	0.81	27.19				
Bus journey within city, per drop constant rou	372.24	508.59	515.84	1.43	38.58				
Journey by motorcycle (okada) per drop	177.19	219.28	226.81	3.44	28.01				
Water transport : water way passenger transportat	588.81	669.79	676.69	1.03	14.93				
SOUTH EA	<b>ST</b>			1					
Air fare charg.for specified routes single journey	37,040.00	37,790.29	37,861.78	0.19	2.22				
Bus journey intercity, state route, charg. per per	1,996.18	2,367.64	2,365.23	-0.10	18.49				
Bus journey within city, per drop constant rou	281.75	391.35	394.55	0.82	40.03				
Journey by motorcycle (okada) per drop	275.18	354.42	355.40	0.28	29.15				
Water transport : water way passenger transportat	566.78	645.03	631.55	-2.09	11.43				
SOUTH SOUTH									
Air fare charg.for specified routes single journey	37,125.00	38,397.00	38,472.70	0.20	3.63				
Bus journey intercity, state route, charg. per per	1,847.04	2,339.28							
Bus journey within city, per drop constant rou	355.57	466.16	472.40	1.34	32.86				
Journey by motorcycle (okada) per drop	304.84	374.83	384.01	2.45	25.97				
Water transport : water way passenger transportat	1,762.52	2,025.64	2,045.15	0.96	16.04				
SOUTH WEST									
Air fare charg.for specified routes single journey	36,043.33	38,681.83	38,797.84						
Bus journey intercity, state route, charg. per per	2,571.60	-	3,003.02		16.78				
Bus journey within city, per drop constant rou	358.14	466.15	477.22	2.37	33.25				
Journey by motorcycle (okada) per drop	286.97	373.53	385.22	3.13					
Water transport : water way passenger transportat	742.74	776.50	780.39	0.50	5.07				

### CONTACT



#### National Bureau of Statistics Head Office

Plot 762 Independence Avenue, Central Business District, Garki Abuja. Sunday J. Ichedi Information Desk

Head, Communication & Public Relations Department (C&PRD) Phone: +2348037051701 sjichedi@nigerianstat.gov.ng Moses Mathew Statistical Information Officer

Phone: +2347069071157 matmoses@nigerianstat.gov.ng Nuhu Joseph Waney II Chief of Protocol

Phone: +2348037020063 jwnuhu@nigerianstat.gov.ng



#### @nigerianstat



NBSNigeria



Nbs\_nigeria

