

# **Transport Fare** Watch

(JUNE 2023)

Report Date: July 2023

Data Source: National Bureau of Statistics (NBS)

## CONTENT

Executive Summary	3
Methodology	5
Average Transport Fare Across States	
- States Bus Journey Within City, Per Drop Constant Route	6
- States Bus Journey Intercity, State Route, Charge per person	7
- Air Fare Charge for Specified Routes Single Journey	8
- Journey by Motorcycle (Okada) Per Drop	9
- Waterway Passenger Transport	10
Average Transport Fare by Categories - All Zones	
North Central	
North East	12
North West	13
South East	14
South West	15
South-South	16
Appendix	17
Contact	19

### **EXECUTIVE SUMMARY**

Transport Fare Watch for June 2023 covers the following categories: bus journey within the city per drop constant route; bus journey intercity (state route) charge per person; air fare charge for specified routes single journey; journey by motorcycle (Okada) per drop; and water way passenger transport.

The average fare paid by commuters for bus journeys within the city per drop increased by 97.88% from N649.59 in May 2023 to N1,285.41 in June 2023. On a year-on-year basis, it rose by 120.63% from N582.61 in June 2022. In another category, the average fare paid by commuters for bus journey intercity per drop rose to N5,686.49 in June 2023, indicating an increase of 42.09% on a month-on-month basis compared to N4,002.16 in May 2023. On a year-on-year basis, the fare rose by 55.25% from N3,662.87 in June 2022.

In air travel, the average fare paid by air passengers for specified routes' single journey increased by 4.93% from N74,948.78 in May 2023 to N78,640.54 in June 2023. On a year-on-year basis, the fare rose by 40.22% from N56,082.64 in June 2022. The average transport fare paid on Okada transportation was N618.52 in June 2023 which was 33.14% higher than the rate recorded in May 2023 (N464.55). On a year-on-year basis, the fare rose by 48.34% when compared with June 2022 (N416.97). For water transport (waterway passenger transportation), the average fare paid in June 2023 increased to N1,366.22 from N1,045.15 in May 2023. On a year-on-year basis, it increased by 44.84% from N943.26 in June 2022.

On state profile analysis, Bauchi state recorded the highest bus journey within the city (per drop constant route) in June 2023 with N1,700.00, followed by Jigawa with N1,570.00. On the other hand, Imo state recorded the least with N710.00, followed by Adamawa with N840.00. For intercity bus travel (state route charged per person fare), the highest fare was recorded in Abuja with N8,500.00, followed by Anambra with N8,000.00. The least fare was recorded in Kwara with N3,400.00, followed by Zamfara with N3,700.00. Similarly, Delta recorded the highest air transport charges (for specified routes single journeys) with N87,000.00, followed by Kebbi with N83,500.00. Conversely, Abia recorded the least fare with N70,000.00, followed by Niger with N73,000.00. Also, Lagos state had the highest motorcycle transport fare in June 2023 with N900.00, followed by Taraba with N850.00. The least fare was recorded in Edo with N250.00, followed by Bayelsa with N300. Similarly, water transport fare was highest in Rivers with N5,000.00, followed by Bayelsa with N4,500.00, while the least fare was recorded in Borno with N450.00, followed by Kebbi and Gombe with N500.00 each.

Analysis by zone showed that in June 2023, transport fares of bus journeys within the city recorded the highest in the South-South with N1,411.67, followed by the North-East with N1,318.33, while the South-East recorded the least with N1,162.00. In terms of bus journey intercity, the South-East had the highest fare with N5,950.03, followed by the South-West with N5,916,67, while North-Central recorded the least with N5,398.57. The North-East recorded the highest fare of air transport in June 2023 with N80,650.00, followed by the South-South with N80,000.00, while the North-Central had the least with N76,357.14. Also, commuters on a motorcycle (Okada) paid the highest fare in the North-East and South-West with N690.00 each, followed by the North-Central with N667.14, while the North-West recorded the least with N473.57. The South -South zone had the highest fare on water transport with N3,533.33, followed by the South-West with N1,275.00, while the North-East with N783.33

### METHODOLOGY

Fieldwork is done solely by over 700 NBS Staff in all States of the federation supported by supervisors who are monitored by internal and external observers.

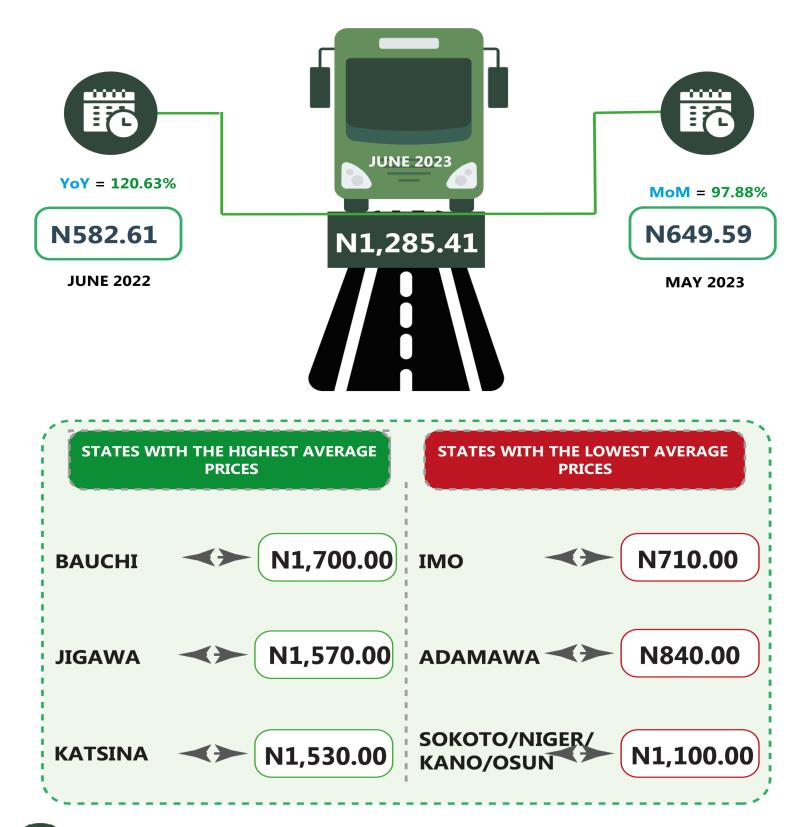
Prices are collected across all the 774 local governments across all States and the FCT from over 10,000 respondents and locations and reflect actual fare households state they actually paid for those services.

The average of all these fares is then reported for each state and the average for the country is the average for the state.

NBS audit team subsequently conducts randomly selected verification of fares recorded.

## **TRANSPORT FARE WATCH - JUNE 2023** Average Transport Fare Across States -Bus Journey Within City , Per Drop Constant Route

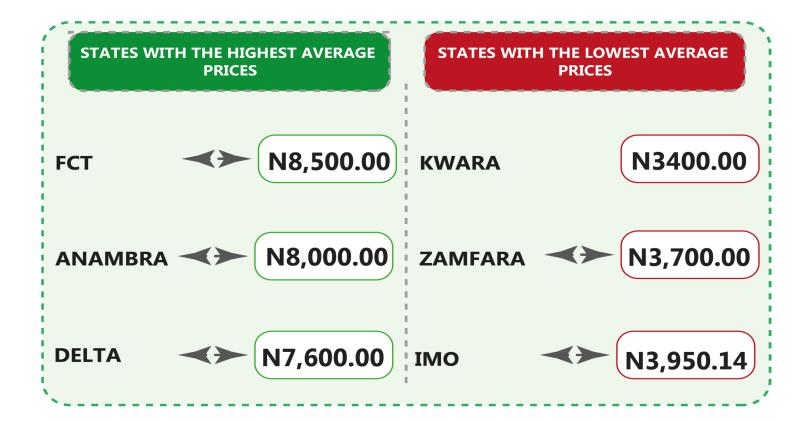




### **TRANSPORT FARE WATCH - JUNE 2023** Average Transport Fare Across States -Bus Journey Intercity, State Route, Charge Per Person





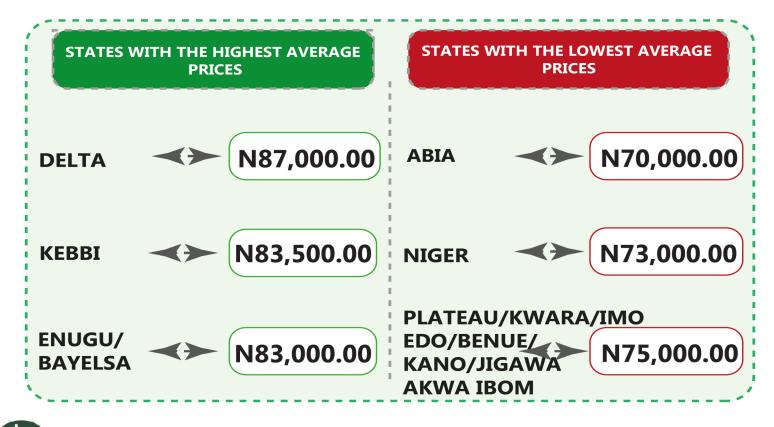


NATIONAL BUREAU OF STATISTICS

### **TRANSPORT FARE WATCH - JUNE 2023** Average Transport Fare Across States -Air Fare Charge For Specified Routes Single Journey






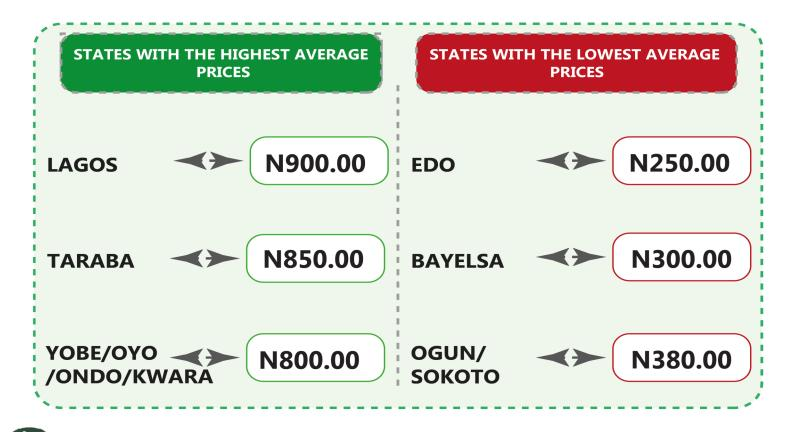


NATIONAL BUREAU OF STATISTICS

### **TRANSPORT FARE WATCH - JUNE 2023** Average Transport Fare Across States -Journey by Motorcycle (Okada) Per Drop







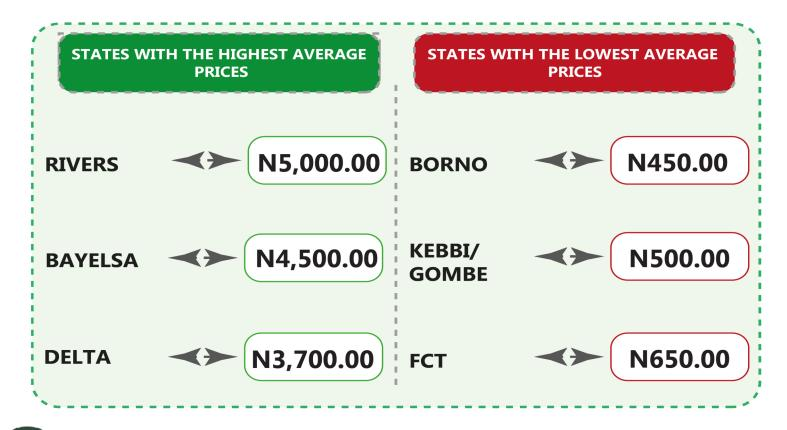
NATIONAL BUREAU OF STATISTICS

# TRANSPORT FARE WATCH - JUNE 2023

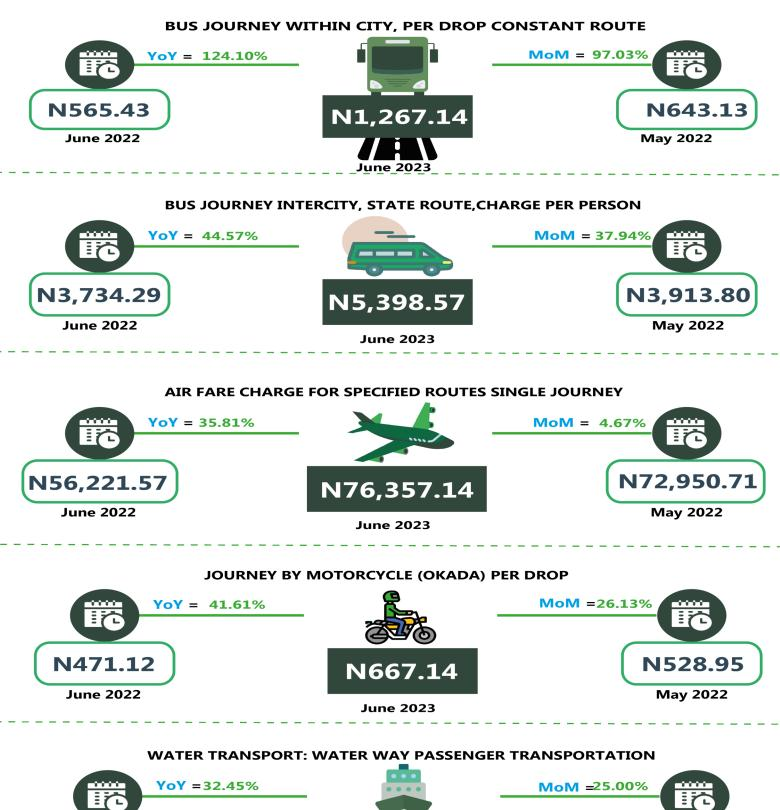
Average Transport Fare Across States -Waterway Passenger Transport



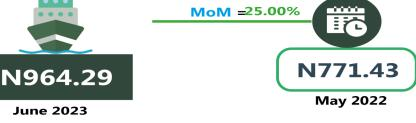








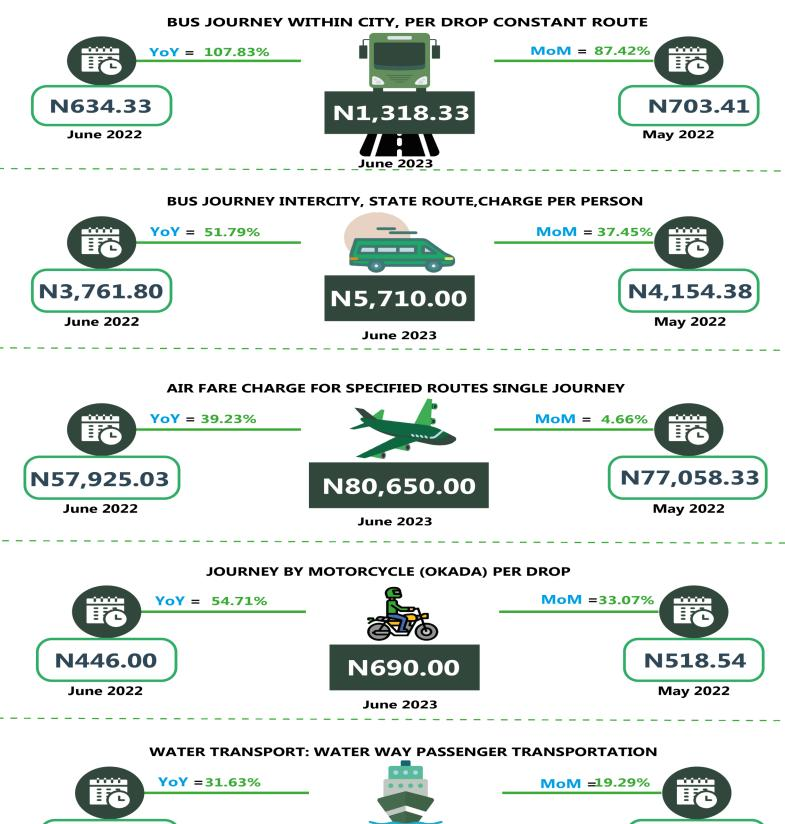
June 2023





N656.67

May 2022



N783.33

June 2023

12

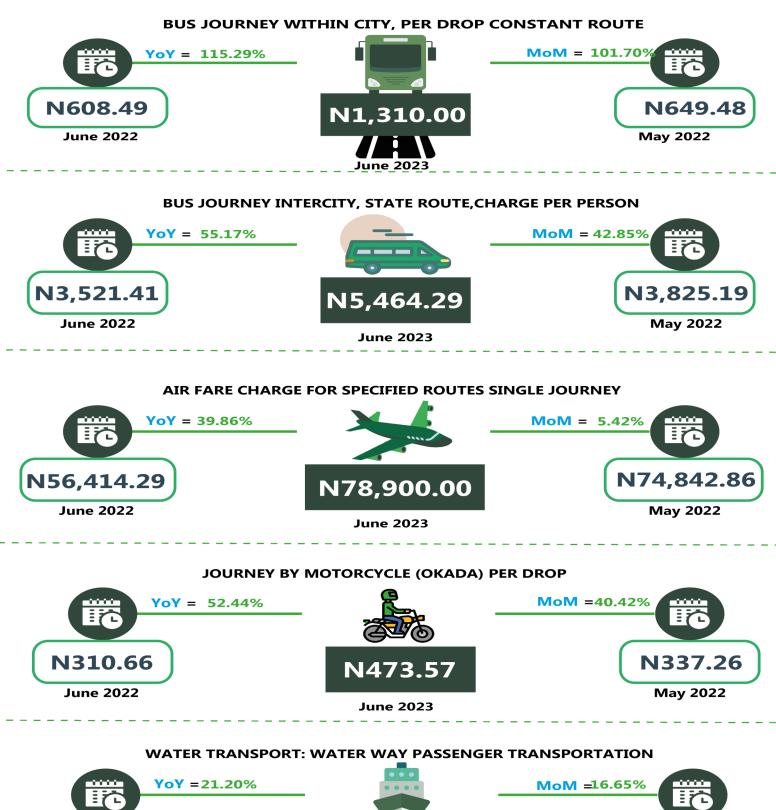
N595.12

June 2022




N716.45

May 2022





May 2022



### June 2022

NATIONAL BUREAU OF STATISTICS

June 2023

N818.54

June 2022

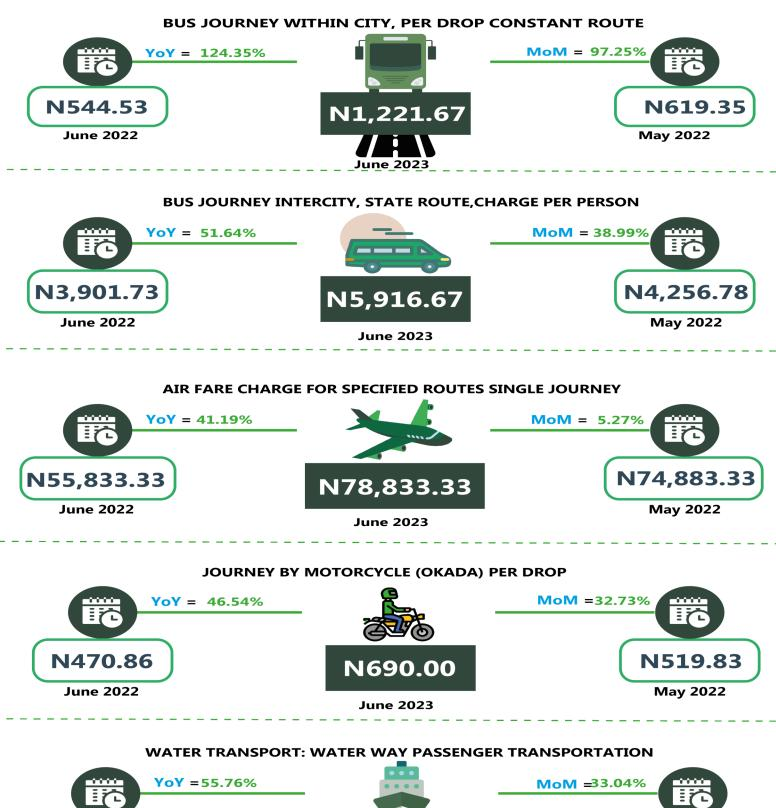
nbs

NAL BUREAU OF STATISTICS



N958.34

May 2022




N1,275.00

June 2023



May 2022



June 2022

**rbs** 

NAL BURFAU OF STATISTICS

N3,53<u>3.3</u>3

## APPENDIX

	Air fare charg.for	Bus journey intercity,	Bus journey within		Water transport :
	specified routes sin-	state route, charg. per		Journey by motorcy-	
State	gle journey	per	stant rou	cle (okada) per drop	ger transportat
ABIA	70,000.00	6,000.00	1,200.00	550.00	700.00
ABUJA	78,000.00	8,500.00	1,500.00	750.00	650.00
ADAMAWA	80,500.00	6,300.00	840.00	500.00	1,350.00
AKWA IBOM	75,000.00	6,200.00	1,400.00	780.00	2,000.00
ANAMBRA	80,000.00	8,000.00	1,350.00	500.00	850.00
BAUCHI	79,000.00	5,500.00	1,700.00	600.00	1,000.00
BAYELSA	83,000.00	4,500.00	1,200.00	300.00	4,500.00
BENUE	75,000.00	5,040.00	1,230.00	700.00	1,000.00
BORNO	80,000.00	5,500.00	1,170.00	750.00	450.00
CROSS RIVER	80,500.00	6,000.00	1,500.00	750.00	3,000.00
DELTA	87,000.00	7,600.00	1,400.00	690.00	3,700.00
EBONYI	78,000.00	6,000.00	1,250.00	700.00	1,000.00
EDO	75,000.00	4,550.00	1,470.00	250.00	3,000.00
ΕΚΙΤΙ	80,000.00	6,200.00	1,200.00	580.00	900.00
ENUGU	83,000.00	5,800.00	1,300.00	700.00	1,150.00
GOMBE	82,000.00	7,300.00	1,400.00	640.00	500.00
ІМО	75,000.00	3,950.14	710.00	650.12	700.00
JIGAWA	75,000.00	5,900.00	1,570.00	480.00	1,000.00
KADUNA	80,000.00	6,200.00	1,350.00	530.00	800.00
KANO	75,000.00	5,750.00	1,100.00	540.00	800.00
KATSINA	78,500.00	5,700.00	1,530.00	450.00	950.00
KEBBI	83,500.00	6,000.00	1,200.00	485.00	500.00
KOGI	80,000.00	5,850.00	1,140.00	600.00	1,400.00
KWARA	75,000.00	3,400.00	1,270.00	800.00	1,300.00
LAGOS	78,000.00	6,100.00	1,320.00	900.00	1,600.00
NASARAWA	78,500.00	5,000.00	1,200.00	620.00	800.00
NIGER	73,000.00	5,000.00	1,100.00	500.00	700.00
OGUN	79,000.00	5,400.00	1,330.00	380.00	2,300.00
ONDO	80,000.00	5,700.00	1,180.00	800.00	1,000.00
OSUN	76,000.00	5,900.00	1,100.00	680.00	950.00
ΟΥΟ	80,000.00	6,200.00	1,200.00	800.00	900.00
PLATEAU	75,000.00	5,000.00	1,430.00	700.00	900.00
RIVERS	79,500.00		1,500.00	750.00	
ѕокото	80,000.00		1,100.00	380.00	
TARABA	82,000.00		1,500.00	850.00	
YOBE	80,400.00		1,300.00	800.00	
ZAMFARA	80,300.00		1,320.00	450.00	
Average	78,640.54		1,285.41	618.52	1,366.22

State	Average of Jun-22	Average of May-23	Average of Jun-23	МоМ	ΥοΥ
Air fare charg.for specified routes single journey	56,082.64	74,948.78	78,640.54	4.93	40.22
NORTH CENTRAL	56,221.57	72,950.71	76,357.14	4.67	35.81
NORTH EAST	57,925.03	77,058.33	80,650.00	4.66	39.23
NORTH WEST	56,414.29	74,842.86	78,900.00	5.42	39.86
SOUTH EAST	55,611.30	75,350.00	77,200.00	2.46	38.82
SOUTH SOUTH	54,333.33	75,025.00	80,000.00	6.63	47.24
SOUTH WEST	55,833.33	74,883.33	78,833.33	5.27	41.19
Bus journey intercity, state route, charg. per per	3,662.87	4,002.16	5,686.49	42.09	55.25
NORTH CENTRAL	3,734.29	3,913.80	5,398.57	37.94	44.57
NORTH EAST	3,761.80	4,154.38	5,710.00	37.45	51.79
NORTH WEST	3,521.41	3,825.19	5,464.29	42.85	55.17
SOUTH EAST	3,479.04	3,975.17	5,950.03	49.68	71.02
SOUTH SOUTH	3,559.98	3,927.38	5,808.33	47.89	63.16
SOUTH WEST	3,901.73	4,256.78	5,916.67	38.99	51.64
Bus journey within city, per drop constant rou	582.61	649.59	1,285.41	97.88	120.63
NORTH CENTRAL	565.43	643.13	1,267.14	97.03	124.10
NORTH EAST	634.33	703.41	1,318.33	87.42	107.83
NORTH WEST	608.49	649.48	1,310.00	101.70	115.29
SOUTH EAST	560.67	617.14	1,162.00	88.29	107.25
SOUTH SOUTH	577.10	660.75	1,411.67	113.65	144.61
SOUTH WEST	544.53	619.35	1,221.67	97.25	124.35
Journey by motorcycle (okada) per drop	416.97	464.55	618.52	33.14	48.34
NORTH CENTRAL	471.12	528.95	667.14	26.13	41.61
NORTH EAST	446.00	518.54	690.00	33.07	54.71
NORTH WEST	310.66	337.26	473.57	40.42	52.44
SOUTH EAST	428.93	491.16	620.02	26.24	44.55
SOUTH SOUTH	384.93	406.47	586.67	44.33	52.41
SOUTH WEST	470.86	519.83	690.00	32.73	46.54
Water transport : water way passenger transporta	t 943.26	1,045.15	1,366.22	30.72	44.84
NORTH CENTRAL	728.04	771.43	964.29	25.00	32.45
NORTH EAST	595.12	656.67	783.33	19.29	31.63
NORTH WEST	689.54	716.45	835.71	16.65	21.20
SOUTH EAST	665.44	710.10	880.00	23.93	32.24
SOUTH SOUTH	2,194.72	2,502.50	3,533.33	41.19	60.99
SOUTH WEST	818.54	958.34	1,275.00	33.04	55.76

### CONTACT



#### National Bureau of Statistics Head Office

Plot 762 Independence Avenue, Central Business District, Garki Abuja. Mr. Wakili I.N.D. Information Desk

Head, Communication & Public Relations Department (C&PRD) Phone: +2348059170806 idwakili@nigerianstat.gov.ng Moses Mathew Statistical Information Officer

Phone: +2347069071157 matmoses@nigerianstat.gov.ng Nuhu Joseph Waney II Chief of Protocol

Phone: +2348037020063 jwnuhu@nigerianstat.gov.ng





#### NBSNigeria



### nbs\_nigeria

