



Report Date: May 2018

Data Source: National Bureau of Statistics (NBS)

Contents

Executive Summary	1
Average Transport Fare Across States	
-States Bus Journey Within City, Per Drop Constant Route	2
-States Bus Journey Intercity, State Route, Charge per person	3
-Air Fare Charge for Specified Routes Single Journey	4
-Journey by Motorcycle (Okada) Per Drop	5
-Waterway Passenger Transport	6
Average Transport Fare by Categories - All States	
Abia	
Abuja	
Adamawa	
Akwa Ibom	
Anambra	
Bauchi	
Bayelsa	
Benue	
Borno	
Cross River	
Delta	
Ebonyi	
Edo CLIA:	
Ekiti	
Enugu Combo	
Gombe Imo	
	24
Jigawa Kaduna	. 24
Kano	
Katsina	
Kebbi	
Kogi	
Kwara	30
Lagos	
Nassarawa	-
Niger	
Ogun	
Ondo	35
Osun	. 36
Оуо	. 37
Plateau	.38
Rivers	
Sokoto	
Taraba	
Yobe	
Zamfara	43
Mothodology	
Methodology	44
Acknowledgment and Contact	45

Executive Summary

The Transport fare watch report for April 2018 covers the following categories namely bus journey within the city per drop constant route; bus journey intercity, state route, charge per person; air fare charge for specified routes single journey; journey by motorcycle (Okada) per drop; and water way passenger transport.

Average fare paid by commuters for bus journey within the city increased by 3.88% month-on-month and 29.03% year-on-year to N165.94 in April 2018 from N160.99 in March 2018. States with highest bus journey fare within city were Abuja FCT (N325.00), Cross River (N280.00) and Abia (N240.00) while States with lowest bus journey fare within city were Bauchi (N90.00), Anambra (N91.10) and Rivers (N100.20).

Average fare paid by commuters for bus journey intercity increased by 3.40% month-on-month and 13.91% year-on-year to N1,722.86 in April 2018 from N1,668.56 in March 2018. States with highest bus journey fare intercity were Abuja FCT (N4,000.00), Adamawa (N3,200.00) and Sokoto (N2,700.22) while States with lowest bus journey fare within city were Bauchi (N925.00), Enugu (N1000.01) and Yobe (N1050.21).

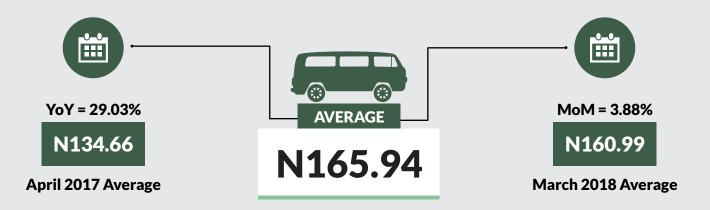
Average fare paid by air passengers for specified routes single journey increased by 1.87% month-on-month and 4.30% year-on-year to N31833.46 in April 2018 from N31,282.91 in March 2018. States with highest air fare were Abuja FCT (N42,333.33), Lagos (N41,000.00) and Edo (N39,500.00) while States with lowest air fare were Katsina (N24,500.00), Osun (N24,500.15), and Oyo (N25,000.00).

Average fare paid by commuters for journey by motorcycle per drop increased by 5.70% month-on-month and 8.53% year-on-year to N106.25 in April 2018 from to N100.96 in March 2018. States with highest journey fare by motorcycle per drop were Rivers (N200.24), Ondo (N195.52) and Enugu (N170.15) while states with lowest journey fare by motorcycle per drop were Katsina (N55.85), Jigawa (N60.13) and Niger (N60.13).

Average fare paid by passengers for water way passenger transport increased by 3.56% month-on-month and decreased by 1.80% year-on-year to N572.15 in April 2018 from N552.09 in March 2018. States with highest fare by water way passenger transport were Rivers (N2,050.12), Bayelsa (N1,950.00) and Delta (N1,500.00) while states with lowest fare by water way passenger transport were Borno (N140.00), Gombe (N180.23) and Abuja FCT (N243.48).

Average Transport Fare Across States -Bus Journey Within City, Per Drop Constant Route

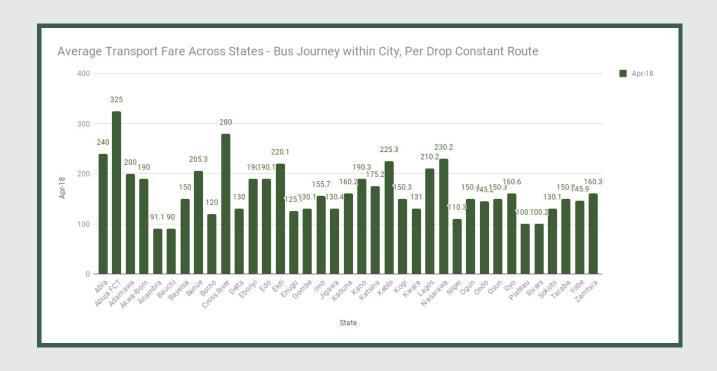




STATES WITH THE HIGHEST AVERAGE PRICES IN APRIL 2018

	Apr-18	YoY %	MoM %
ABUJA FCT	N325.0	27.45%	-7.14%
CROSS RIVER	N280.0	32.99%	3.70%
ABIA	N240.0	105.71%	-4.00%

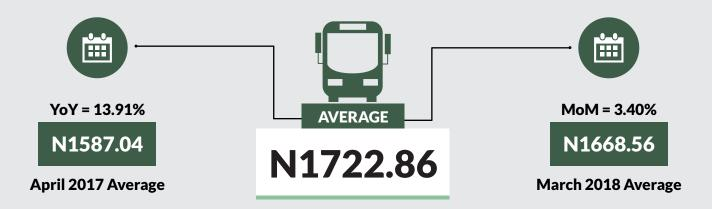
	Apr-18	YoY %	MoM %
RIVERS	N100.2	-3.00%	5.00%
ANAMBRA	N91.1	-4.71%	1.26%
BAUCHI	N90.0	0.00%	12.50%



Average Transport Fare Across States

-Bus Journey Intercity, State Route, Charge Per Person

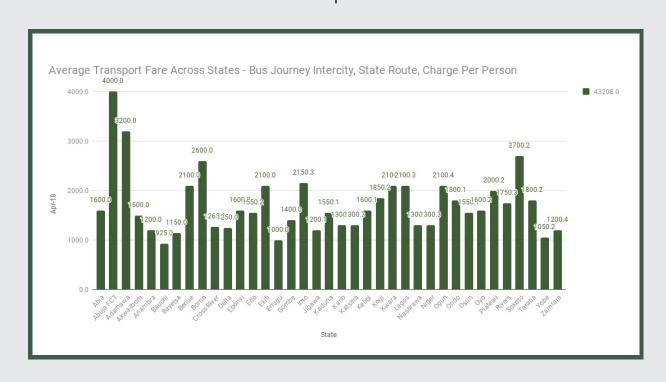




STATES WITH THE HIGHEST AVERAGE PRICES IN APRIL 2018

	Apr-18	YoY %	MoM %
ABUJA FCT	N4000.00	-17.10%	-3.61%
ADAMAWA	N3200.00	-8.57%	6.67%
sокото	N2700.22	44.01%	1.90%

	Apr-18	YoY %	MoM %
YOBE	N1050.21	-4.53%	5.02%
ENUGU	N1000.01	-20.63%	-0.02%
BAUCHI	N925.00	-19.57%	-4.78%



Average Transport Fare Across States -Air Fare Charge For Specified Routes Single Journey

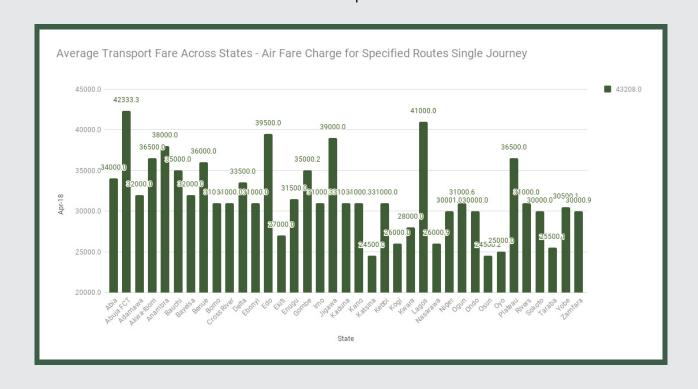




STATES WITH THE HIGHEST AVERAGE PRICES IN APRIL 2018


	Apr-18	YoY%	MoM%
ABUJA FCT	N42333.33	17.59%	-3.79%
LAGOS	N41000.00	26.15%	2.50%
EDO	N39500.00	-1.25%	1.28%

	Apr-18	YoY%	МоМ%
ОУО	N25000.00	-16.67%	2.04%
OSUN	N24500.15	-3.92%	2.08%
KATSINA	N24500.00	8.89%	2.08%



Average Transport Fare Across States -Journey by Motorcycle (Okada) Per Drop





STATES WITH THE HIGHEST AVERAGE PRICES IN APRIL 2018

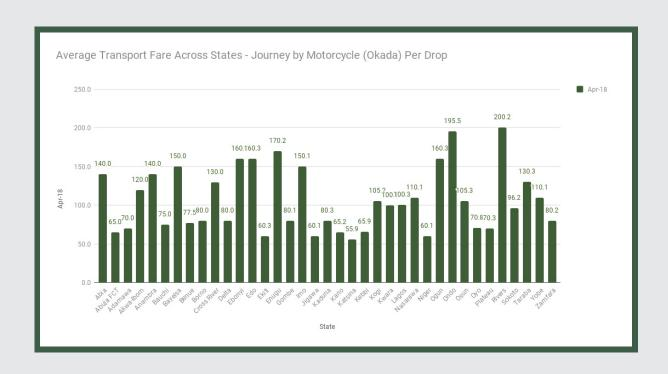
Apr-18 YoY% MoM%

RIVERS N200.24 8.50% 4.47%

ONDO N195.52 67.18% 2.77%


ENUGU N170.15 29.46% 4.62%

	Apr-18	YoY%	МоМ%
NIGER	N60.13	2.65%	1.62%
'			
JIGAWA	N60.13	-16.49%	6.10%
,			
KATSINA	N55.85	-16.81%	8.61%



Average Transport Fare Across States-Waterway Passenger Transport





STATES WITH THE HIGHEST AVERAGE PRICES IN APRIL 2018

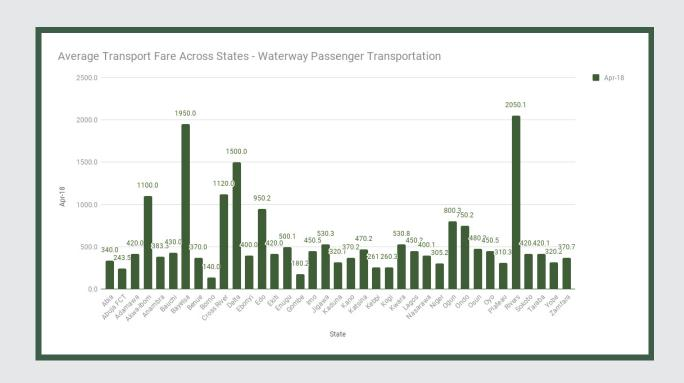
Apr-18 YoY% MoM%

RIVERS N2050.12 28.13% 2.51%

BAYELSA N1950.00 -8.59% 1.74%

DELTA N1500.00 -10.00% -1.32%

	Apr-18	YoY%	MoM%
ABUJA FCT	N243.48	5.86%	5.86%
GOMBE	N180.23	5.40%	2.99%
BORNO	N140.00	2.19%	-6.67%



Average Transport Fare by Categories -Abia State



APRIL 2018



BUS JOURNEY WITHIN CITY, PER DROP CONSTANT ROUTE

N240.00



BUS JOURNEY INTERCITY, STATE ROUTE, CHARGE PER PERSON

N1600.00



AIR FARE CHARGE FOR SPECIFIED ROUTES SINGLE JOURNEY

N34000.00



JOURNEY BY MOTORCYCLE (OKADA) PER DROP

N140.00



WATER TRANSPORT: WATER WAY PASSENGER TRANSPORTATION

N340.00

MARCH 2018



BUS JOURNEY WITHIN CITY, PER DROP CONSTANT ROUTE

N250



BUS JOURNEY INTERCITY, STATE ROUTE, CHARGE PER PERSON

N1555.45



AIR FARE CHARGE FOR SPECIFIED ROUTES SINGLE JOURNEY

N33000.00



JOURNEY BY MOTORCYCLE (OKADA) PER DROP

N145.25



WATER TRANSPORT: WATER WAY PASSENGER TRANSPORTATION

N320.00

YoY % & MoM %



BUS JOURNEY WITHIN CITY, PER DROP CONSTANT ROUTE

YoY % = 105.71 MoM % =-4.00



BUS JOURNEY INTERCITY, STATE ROUTE, CHARGE PER PERSON

> YoY % = 88.24 MoM % = 2.86



AIR FARE CHARGE FOR SPECIFIED ROUTES SINGLE JOURNEY

YoY % = -2.86 MoM % = 3.03



JOURNEY BY MOTORCYCLE (OKADA) PER DROP

YoY % = -8.41 MoM % = -3.61



WATER TRANSPORT: WATER WAY PASSENGER TRANSPORTATION

YoY % = -2.86 MoM % = 6.25

Average Transport Fare by Categories -Abuja FCT



APRIL 2018



BUS JOURNEY WITHIN CITY, PER DROP CONSTANT ROUTE

N325.00



BUS JOURNEY INTERCITY, STATE ROUTE, CHARGE PER PERSON

N4000.00



AIR FARE CHARGE FOR SPECIFIED ROUTES SINGLE JOURNEY

N42333.33



JOURNEY BY MOTORCYCLE (OKADA) PER DROP

N65.00



WATER TRANSPORT: WATER WAY PASSENGER TRANSPORTATION

N243.48

MARCH 2018



BUS JOURNEY WITHIN CITY, PER DROP CONSTANT ROUTE

N350.00



BUS JOURNEY INTERCITY, STATE ROUTE, CHARGE PER PERSON

N4150.00



AIR FARE CHARGE FOR SPECIFIED ROUTES SINGLE JOURNEY

N44000.00



JOURNEY BY MOTORCYCLE (OKADA) PER DROP

N63.33



WATER TRANSPORT: WATER WAY PASSENGER TRANSPORTATION

N230.00

YoY % & MoM %



BUS JOURNEY WITHIN CITY, PER DROP CONSTANT ROUTE

YoY % = 27.45 MoM % = -7.14



BUS JOURNEY INTERCITY, STATE ROUTE, CHARGE PER PERSON

YoY % =-17.10 MoM % = -3.61



AIR FARE CHARGE FOR SPECIFIED ROUTES SINGLE JOURNEY

YoY % = 17.59 MoM % = -3.79



JOURNEY BY MOTORCYCLE (OKADA) PER DROP

YoY % = -23.53 MoM % =2.63



WATER TRANSPORT: WATER WAY PASSENGER TRANSPORTATION

YoY % = 5.86

MoM % = 5.86

Average Transport Fare by Categories -Adamawa State



APRIL 2018



BUS JOURNEY WITHIN CITY, PER DROP CONSTANT ROUTE

N200.00



BUS JOURNEY INTERCITY, STATE ROUTE, CHARGE PER PERSON

N3200.00



AIR FARE CHARGE FOR SPECIFIED ROUTES SINGLE JOURNEY

N32000.00



JOURNEY BY MOTORCYCLE (OKADA) PER DROP

N70.00



WATER TRANSPORT: WATER WAY PASSENGER TRANSPORTATION

N420.00

MARCH 2018



BUS JOURNEY WITHIN CITY, PER DROP CONSTANT ROUTE

N180.00



BUS JOURNEY INTERCITY, STATE ROUTE, CHARGE PER PERSON

N3000.00



AIR FARE CHARGE FOR SPECIFIED ROUTES SINGLE JOURNEY

N31500.00



JOURNEY BY MOTORCYCLE (OKADA) PER DROP

N62.50



WATER TRANSPORT: WATER WAY PASSENGER TRANSPORTATION

N400.00

YoY % & MoM %



BUS JOURNEY WITHIN CITY, PER DROP CONSTANT ROUTE

YoY % = 0.00 MoM % = 11.11



BUS JOURNEY INTERCITY, STATE ROUTE, CHARGE PER PERSON

> YoY % =-8.57 MoM % = 6.67



AIR FARE CHARGE FOR SPECIFIED ROUTES SINGLE JOURNEY

YoY % = -8.57 MoM % = 1.59



JOURNEY BY MOTORCYCLE (OKADA) PER DROP

YoY % = -2.78 MoM % = 12.00



WATER TRANSPORT: WATER WAY PASSENGER TRANSPORTATION

YoY % = -0.13 MoM % = 5.00

Average Transport Fare by Categories -Akwa Ibom State



APRIL 2018



BUS JOURNEY WITHIN CITY, PER DROP CONSTANT ROUTE

N190.00



BUS JOURNEY INTERCITY, STATE ROUTE, CHARGE PER PERSON

N1500.00



AIR FARE CHARGE FOR SPECIFIED ROUTES SINGLE JOURNEY

N36500.00



JOURNEY BY MOTORCYCLE (OKADA) PER DROP

N120.00



WATER TRANSPORT: WATER WAY PASSENGER TRANSPORTATION

N1100.00

MARCH 2018



BUS JOURNEY WITHIN CITY, PER DROP CONSTANT ROUTE

N200.00



BUS JOURNEY INTERCITY, STATE ROUTE, CHARGE PER PERSON

N1450.00



AIR FARE CHARGE FOR SPECIFIED ROUTES SINGLE JOURNEY

N37000.00



JOURNEY BY MOTORCYCLE (OKADA) PER DROP

N107.00



WATER TRANSPORT: WATER WAY PASSENGER TRANSPORTATION

N900.00

YoY % & MoM %



BUS JOURNEY WITHIN CITY, PER DROP CONSTANT ROUTE

YoY % = 18.75 MoM % = -5.00



BUS JOURNEY INTERCITY, STATE ROUTE, CHARGE PER PERSON

YoY % = 50.00 MoM % = 3.45



AIR FARE CHARGE FOR SPECIFIED ROUTES SINGLE JOURNEY

YoY % = 4.29 MoM % = -1.35



JOURNEY BY MOTORCYCLE (OKADA) PER DROP

YoY % = -31.15 MoM % = 12.15



WATER TRANSPORT: WATER WAY PASSENGER TRANSPORTATION

YoY % = -29.03

MoM % = 22.22

Average Transport Fare by Categories - Anambra State



APRIL 2018



BUS JOURNEY WITHIN CITY, PER DROP CONSTANT ROUTE

N91.13



BUS JOURNEY INTERCITY, STATE ROUTE, CHARGE PER PERSON

N1200.00



AIR FARE CHARGE FOR SPECIFIED ROUTES SINGLE JOURNEY

N38000.00



JOURNEY BY MOTORCYCLE (OKADA) PER DROP

N140.00



WATER TRANSPORT: WATER WAY PASSENGER TRANSPORTATION

N383.33

MARCH 2018



BUS JOURNEY WITHIN CITY, PER DROP CONSTANT ROUTE

N90.00



BUS JOURNEY INTERCITY, STATE ROUTE, CHARGE PER PERSON

N1142.67



AIR FARE CHARGE FOR SPECIFIED ROUTES SINGLE JOURNEY

N37000.00



JOURNEY BY MOTORCYCLE (OKADA) PER DROP

N135.33



WATER TRANSPORT: WATER WAY PASSENGER TRANSPORTATION

N400.00

YoY % & MoM %



BUS JOURNEY WITHIN CITY, PER DROP CONSTANT ROUTE

YoY % = -4.71 MoM % = 1.26



BUS JOURNEY INTERCITY, STATE ROUTE, CHARGE PER PERSON

YoY % = -12.00 MoM % = 5.02



AIR FARE CHARGE FOR SPECIFIED ROUTES SINGLE JOURNEY

YoY % = 28.81 MoM % = 2.70



JOURNEY BY MOTORCYCLE (OKADA) PER DROP

YoY % = 28.87 MoM % = 3.45



WATER TRANSPORT: WATER WAY PASSENGER TRANSPORTATION

YoY % = -14.82

MoM % = -4.17

Average Transport Fare by Categories -Bauchi State



APRIL 2018



BUS JOURNEY WITHIN CITY, PER DROP CONSTANT ROUTE

N90.00



BUS JOURNEY INTERCITY, STATE ROUTE, CHARGE PER PERSON

N925.00



AIR FARE CHARGE FOR SPECIFIED ROUTES SINGLE JOURNEY

N35000.00



JOURNEY BY MOTORCYCLE (OKADA) PER DROP

N75.00



WATER TRANSPORT: WATER WAY PASSENGER TRANSPORTATION

N430.00

MARCH 2018



BUS JOURNEY WITHIN CITY, PER DROP CONSTANT ROUTE

N80.00



BUS JOURNEY INTERCITY, STATE ROUTE, CHARGE PER PERSON

N971.43



AIR FARE CHARGE FOR SPECIFIED ROUTES SINGLE JOURNEY

N34000.00



JOURNEY BY MOTORCYCLE (OKADA) PER DROP

N72.22



WATER TRANSPORT: WATER WAY PASSENGER TRANSPORTATION

N400.00

YoY % & MoM %



BUS JOURNEY WITHIN CITY, PER DROP CONSTANT ROUTE

YoY % = 0.00 MoM % = 12.50



BUS JOURNEY INTERCITY, STATE ROUTE, CHARGE PER PERSON

YoY % = -19.57 MoM % = -4.78



AIR FARE CHARGE FOR SPECIFIED ROUTES SINGLE JOURNEY

YoY % = 0.00 MoM % = 2.94



JOURNEY BY MOTORCYCLE (OKADA) PER DROP

YoY % = 25.00 MoM % = 3.85



WATER TRANSPORT: WATER WAY PASSENGER TRANSPORTATION

YoY % = 2.38

MoM % =7.50

Average Transport Fare by Categories -Bayelsa State



APRIL 2018



BUS JOURNEY WITHIN CITY, PER DROP CONSTANT ROUTE

N150.00



BUS JOURNEY INTERCITY, STATE ROUTE, CHARGE PER PERSON

N1150.00



AIR FARE CHARGE FOR SPECIFIED ROUTES SINGLE JOURNEY

N32000



JOURNEY BY MOTORCYCLE (OKADA) PER DROP

N150.00



WATER TRANSPORT: WATER WAY PASSENGER TRANSPORTATION

N1950.00

MARCH 2018



BUS JOURNEY WITHIN CITY, PER DROP CONSTANT ROUTE

N155.00



BUS JOURNEY INTERCITY, STATE ROUTE, CHARGE PER PERSON

N1100.00



AIR FARE CHARGE FOR SPECIFIED ROUTES SINGLE JOURNEY

N30000.00



JOURNEY BY MOTORCYCLE (OKADA) PER DROP

N157.14



WATER TRANSPORT: WATER WAY PASSENGER TRANSPORTATION

N1916.67

YoY % & MoM %



BUS JOURNEY WITHIN CITY, PER DROP CONSTANT ROUTE

YoY % = 0.00 MoM % = -3.23



BUS JOURNEY INTERCITY, STATE ROUTE, CHARGE PER PERSON

> YoY % = 7.33 MoM % = 4.55



AIR FARE CHARGE FOR SPECIFIED ROUTES SINGLE JOURNEY

YoY % = 3.89 MoM % = 6.67



JOURNEY BY MOTORCYCLE (OKADA) PER DROP

YoY % =-19.35 MoM % = -4.55



WATER TRANSPORT: WATER WAY PASSENGER TRANSPORTATION

YoY % = -8.59

MoM % = 1.74

Average Transport Fare by Categories -Benue State



APRIL 2018



BUS JOURNEY WITHIN CITY, PER DROP CONSTANT ROUTE

N205.33



BUS JOURNEY INTERCITY, STATE ROUTE, CHARGE PER PERSON

N2100.00



AIR FARE CHARGE FOR SPECIFIED ROUTES SINGLE JOURNEY

N36000.00



JOURNEY BY MOTORCYCLE (OKADA) PER DROP

N77.50



WATER TRANSPORT: WATER WAY PASSENGER TRANSPORTATION

N370.00

MARCH 2018



BUS JOURNEY WITHIN CITY, PER DROP CONSTANT ROUTE

N200.00



BUS JOURNEY INTERCITY, STATE ROUTE, CHARGE PER PERSON

N1943.75



AIR FARE CHARGE FOR SPECIFIED ROUTES SINGLE JOURNEY

N36500.00



JOURNEY BY MOTORCYCLE (OKADA) PER DROP

N76.11



WATER TRANSPORT: WATER WAY PASSENGER TRANSPORTATION

N355.00

YoY % & MoM %



BUS JOURNEY WITHIN CITY, PER DROP CONSTANT ROUTE

YoY % = 57.95 MoM % = 2.67



BUS JOURNEY INTERCITY, STATE ROUTE, CHARGE PER PERSON

> YoY % = -3.49 MoM % = 8.04



AIR FARE CHARGE FOR SPECIFIED ROUTES SINGLE JOURNEY

YoY % = 20.00 MoM % =-1.37



JOURNEY BY MOTORCYCLE (OKADA) PER DROP

YoY % = -18.42 MoM % = 1.82



WATER TRANSPORT: WATER WAY PASSENGER TRANSPORTATION

YoY % = -28.85

MoM % = 4.23

Average Transport Fare by Categories -Borno State



APRIL 2018



BUS JOURNEY WITHIN CITY, PER DROP CONSTANT ROUTE

N120.00



BUS JOURNEY INTERCITY, STATE ROUTE, CHARGE PER PERSON

N2600.00



AIR FARE CHARGE FOR SPECIFIED ROUTES SINGLE JOURNEY

N31000.00



JOURNEY BY MOTORCYCLE (OKADA) PER DROP

N80.00



WATER TRANSPORT: WATER WAY PASSENGER TRANSPORTATION

N140.00

MARCH 2018



BUS JOURNEY WITHIN CITY, PER DROP CONSTANT ROUTE

N110.00



BUS JOURNEY INTERCITY, STATE ROUTE, CHARGE PER PERSON

N2500.00



AIR FARE CHARGE FOR SPECIFIED ROUTES SINGLE JOURNEY

N30600.00



JOURNEY BY MOTORCYCLE (OKADA) PER DROP

N70.00



WATER TRANSPORT: WATER WAY PASSENGER TRANSPORTATION

N150.00

YoY % & MoM %



BUS JOURNEY WITHIN CITY, PER DROP CONSTANT ROUTE

YoY % = 100.00 MoM % = 9.09



BUS JOURNEY INTERCITY, STATE ROUTE, CHARGE PER PERSON

> YoY % = 1.42 MoM % = 4.00



AIR FARE CHARGE FOR SPECIFIED ROUTES SINGLE JOURNEY

YoY % = -11.43 MoM % = 1.31



JOURNEY BY MOTORCYCLE (OKADA) PER DROP

YoY % = 14.29 MoM % = 14.29



WATER TRANSPORT: WATER WAY PASSENGER TRANSPORTATION

YoY % = 2.19

MoM % = -6.67

Average Transport Fare by Categories-Cross River State



APRIL 2018



BUS JOURNEY WITHIN CITY, PER DROP CONSTANT ROUTE

N280.00



BUS JOURNEY INTERCITY, STATE ROUTE, CHARGE PER PERSON

N1265.00



AIR FARE CHARGE FOR SPECIFIED ROUTES SINGLE JOURNEY

N31000.00



JOURNEY BY MOTORCYCLE (OKADA) PER DROP

N130.00



WATER TRANSPORT: WATER WAY PASSENGER TRANSPORTATION

N1120.00

MARCH 2018



BUS JOURNEY WITHIN CITY, PER DROP CONSTANT ROUTE

N270.00



BUS JOURNEY INTERCITY, STATE ROUTE, CHARGE PER PERSON

N1245.00



AIR FARE CHARGE FOR SPECIFIED ROUTES SINGLE JOURNEY

N30092.50



JOURNEY BY MOTORCYCLE (OKADA) PER DROP

N125.00



WATER TRANSPORT: WATER WAY PASSENGER TRANSPORTATION

N1050.00

YoY % & MoM %



BUS JOURNEY WITHIN CITY, PER DROP CONSTANT ROUTE

YoY % = 32.99 MoM % = 3.70



BUS JOURNEY INTERCITY, STATE ROUTE, CHARGE PER PERSON

> YoY % = -9.21 MoM % = 1.61



AIR FARE CHARGE FOR SPECIFIED ROUTES SINGLE JOURNEY

YoY % = -11.43 MoM % = 3.02



JOURNEY BY MOTORCYCLE (OKADA) PER DROP

YoY % = -17.02 MoM % = 4.00



WATER TRANSPORT: WATER WAY PASSENGER TRANSPORTATION

YoY % = -32.12

MoM % = 6.67

Average Transport Fare by Categories-Delta State



APRIL 2018



BUS JOURNEY WITHIN CITY, PER DROP CONSTANT ROUTE

N280



BUS JOURNEY INTERCITY, STATE ROUTE, CHARGE PER PERSON

N1265



AIR FARE CHARGE FOR SPECIFIED ROUTES SINGLE JOURNEY

N31000



JOURNEY BY MOTORCYCLE (OKADA) PER DROP

N130



WATER TRANSPORT: WATER WAY PASSENGER TRANSPORTATION

N1120

MARCH 2018



BUS JOURNEY WITHIN CITY, PER DROP CONSTANT ROUTE

N270



BUS JOURNEY INTERCITY, STATE ROUTE, CHARGE PER PERSON

N1245



AIR FARE CHARGE FOR SPECIFIED ROUTES SINGLE JOURNEY

N30092.5



JOURNEY BY MOTORCYCLE (OKADA) PER DROP

N125



WATER TRANSPORT: WATER WAY PASSENGER TRANSPORTATION

N1050

YoY % & MoM %



BUS JOURNEY WITHIN CITY, PER DROP CONSTANT ROUTE

YoY % = 32.99 MoM % = 3.7



BUS JOURNEY INTERCITY, STATE ROUTE, CHARGE PER PERSON

> YoY % = -9.21 MoM % = 1.61



AIR FARE CHARGE FOR SPECIFIED ROUTES SINGLE JOURNEY

YoY % = -11.43 MoM % = 3.02



JOURNEY BY MOTORCYCLE (OKADA) PER DROP

YoY % = -17.02 MoM % = 4



WATER TRANSPORT: WATER WAY PASSENGER TRANSPORTATION

YoY % = -32.12

MoM % = 6.67

Average Transport Fare by Categories -Ebonyi State



APRIL 2018



BUS JOURNEY WITHIN CITY, PER DROP CONSTANT ROUTE

N190



BUS JOURNEY INTERCITY, STATE ROUTE, CHARGE PER PERSON

N1600.00



AIR FARE CHARGE FOR SPECIFIED ROUTES SINGLE JOURNEY

N31000.00



JOURNEY BY MOTORCYCLE (OKADA) PER DROP

N160.00



WATER TRANSPORT: WATER WAY PASSENGER TRANSPORTATION

N400.00

MARCH 2018



BUS JOURNEY WITHIN CITY, PER DROP CONSTANT ROUTE

N180.00



BUS JOURNEY INTERCITY, STATE ROUTE, CHARGE PER PERSON

N1500.00



AIR FARE CHARGE FOR SPECIFIED ROUTES SINGLE JOURNEY

N30000.00



JOURNEY BY MOTORCYCLE (OKADA) PER DROP

N150.00



WATER TRANSPORT: WATER WAY PASSENGER TRANSPORTATION

N395.32

YoY % & MoM %



BUS JOURNEY WITHIN CITY, PER DROP CONSTANT ROUTE

YoY % = -5.00 MoM % = 5.56



BUS JOURNEY INTERCITY, STATE ROUTE, CHARGE PER PERSON

> YoY % = 33.33 MoM % = 6.67



AIR FARE CHARGE FOR SPECIFIED ROUTES SINGLE JOURNEY

YoY % = 8.47 MoM % = 3.33



JOURNEY BY MOTORCYCLE (OKADA) PER DROP

YoY % = 23.08 MoM % = 6.67



WATER TRANSPORT: WATER WAY PASSENGER TRANSPORTATION

YoY % = 9.29

MoM % = 1.18

Average Transport Fare by Categories -Edo State



APRIL 2018



BUS JOURNEY WITHIN CITY, PER DROP CONSTANT ROUTE

N190.13



BUS JOURNEY INTERCITY, STATE ROUTE, CHARGE PER PERSON

N1550.24



AIR FARE CHARGE FOR SPECIFIED ROUTES SINGLE JOURNEY

N39500.00



JOURNEY BY MOTORCYCLE (OKADA) PER DROP

N160.33



WATER TRANSPORT: WATER WAY PASSENGER TRANSPORTATION

N950.21

MARCH 2018



BUS JOURNEY WITHIN CITY, PER DROP CONSTANT ROUTE

N186.36



BUS JOURNEY INTERCITY, STATE ROUTE, CHARGE PER PERSON

N1520.00



AIR FARE CHARGE FOR SPECIFIED ROUTES SINGLE JOURNEY

N39000.00



JOURNEY BY MOTORCYCLE (OKADA) PER DROP

N150.00



WATER TRANSPORT: WATER WAY PASSENGER TRANSPORTATION

N971.88

YoY % & MoM %



BUS JOURNEY WITHIN CITY, PER DROP CONSTANT ROUTE

YoY % = 18.83 MoM % = 2.02



BUS JOURNEY INTERCITY, STATE ROUTE, CHARGE PER PERSON

> YoY % = 8.16 MoM % = 1.99



AIR FARE CHARGE FOR SPECIFIED ROUTES SINGLE JOURNEY

YoY % = -1.25 MoM % = 1.28



JOURNEY BY MOTORCYCLE (OKADA) PER DROP

YoY % = 6.18 MoM % = 6.88



WATER TRANSPORT: WATER WAY PASSENGER TRANSPORTATION

YoY % = 5.58

MoM % = -2.23

Average Transport Fare by Categories -Ekiti State



APRIL 2018



BUS JOURNEY WITHIN CITY, PER DROP CONSTANT ROUTE

N220.11



BUS JOURNEY INTERCITY, STATE ROUTE, CHARGE PER PERSON

N2100.00



AIR FARE CHARGE FOR SPECIFIED ROUTES SINGLE JOURNEY

N27000.00



JOURNEY BY MOTORCYCLE (OKADA) PER DROP

N60.32



WATER TRANSPORT: WATER WAY PASSENGER TRANSPORTATION

N420.00

MARCH 2018



BUS JOURNEY WITHIN CITY, PER DROP CONSTANT ROUTE

N200.32



BUS JOURNEY INTERCITY, STATE ROUTE, CHARGE PER PERSON

N2000.00



AIR FARE CHARGE FOR SPECIFIED ROUTES SINGLE JOURNEY

N26800.00



JOURNEY BY MOTORCYCLE (OKADA) PER DROP

N55.00



WATER TRANSPORT: WATER WAY PASSENGER TRANSPORTATION

N410.58

YoY % & MoM %



BUS JOURNEY WITHIN CITY, PER DROP CONSTANT ROUTE

YoY % = 13.46 MoM % = 9.88



BUS JOURNEY INTERCITY, STATE ROUTE, CHARGE PER PERSON

> YoY % = 29.05 MoM % = 5.00



AIR FARE CHARGE FOR SPECIFIED ROUTES SINGLE JOURNEY

YoY % = 5.55 MoM % = 0.75



JOURNEY BY MOTORCYCLE (OKADA) PER DROP

YoY % = 4.60 MoM % = 9.68



WATER TRANSPORT: WATER WAY PASSENGER TRANSPORTATION

YoY % = -16.11

MoM % =2.29

Average Transport Fare by Categories -**Enugu State**



APRIL 2018



BUS JOURNEY WITHIN CITY, PER DROP CONSTANT ROUTE

N125.13



BUS JOURNEY INTERCITY, STATE ROUTE, CHARGE PER PERSON

N1000.01



AIR FARE CHARGE FOR SPECIFIED ROUTES SINGLE JOURNEY

N31500.00



JOURNEY BY MOTORCYCLE (OKADA) PER DROP

N170.15



WATER TRANSPORT: WATER WAY PASSENGER TRANSPORTATION

N500.12

MARCH 2018



BUS JOURNEY WITHIN CITY, PER DROP CONSTANT ROUTE

N123.64



BUS JOURNEY INTERCITY, STATE ROUTE, CHARGE PER PERSON

N1000.25



AIR FARE CHARGE FOR SPECIFIED ROUTES SINGLE JOURNEY

N31200.00



JOURNEY BY MOTORCYCLE (OKADA) PER DROP

N162.63



WATER TRANSPORT: WATER WAY PASSENGER TRANSPORTATION

N500.78

YoY % & MoM %



BUS JOURNEY WITHIN CITY, PER DROP CONSTANT ROUTE

YoY % = 64.89 MoM % = 1.20



BUS JOURNEY INTERCITY, STATE ROUTE, CHARGE PER PERSON

YoY % = -20.63 MoM % = -0.02



AIR FARE CHARGE FOR SPECIFIED ROUTES SINGLE JOURNEY

YoY % = -4.55 MoM % = 0.96



JOURNEY BY MOTORCYCLE (OKADA) PER DROP

YoY % = 29.46 MoM % = 4.62



WATER TRANSPORT: WATER WAY PASSENGER TRANSPORTATION

YoY % = -5.64

MoM % = -0.13

Average Transport Fare by Categories -Gombe State



APRIL 2018



BUS JOURNEY WITHIN CITY, PER DROP CONSTANT ROUTE

N130.12



BUS JOURNEY INTERCITY, STATE ROUTE, CHARGE PER PERSON

N1400.00



AIR FARE CHARGE FOR SPECIFIED ROUTES SINGLE JOURNEY

N35000.22



JOURNEY BY MOTORCYCLE (OKADA) PER DROP

N80.13



WATER TRANSPORT: WATER WAY PASSENGER TRANSPORTATION

N180.23

MARCH 2018



BUS JOURNEY WITHIN CITY, PER DROP CONSTANT ROUTE

N125.00



BUS JOURNEY INTERCITY, STATE ROUTE, CHARGE PER PERSON

N1355.00



AIR FARE CHARGE FOR SPECIFIED ROUTES SINGLE JOURNEY

N35000.00



JOURNEY BY MOTORCYCLE (OKADA) PER DROP

N75.00



WATER TRANSPORT: WATER WAY PASSENGER TRANSPORTATION

N175.00

YoY % & MoM %



BUS JOURNEY WITHIN CITY, PER DROP CONSTANT ROUTE

YoY % = 46.21 MoM % = 4.10



BUS JOURNEY INTERCITY, STATE ROUTE, CHARGE PER PERSON

> YoY % = 0.72 MoM % = 3.32



AIR FARE CHARGE FOR SPECIFIED ROUTES SINGLE JOURNEY

YoY % = 6.06 MoM % = 0.00



JOURNEY BY MOTORCYCLE (OKADA) PER DROP

YoY % = 3.02 MoM % = 6.83



WATER TRANSPORT: WATER WAY PASSENGER TRANSPORTATION

YoY % = 5.40

MoM % = 2.99

Average Transport Fare by Categories -Imo State



APRIL 2018



BUS JOURNEY WITHIN CITY, PER DROP CONSTANT ROUTE

N155.71



BUS JOURNEY INTERCITY, STATE ROUTE, CHARGE PER PERSON

N2150.32



AIR FARE CHARGE FOR SPECIFIED ROUTES SINGLE JOURNEY

N31000.33



JOURNEY BY MOTORCYCLE (OKADA) PER DROP

N150.12



WATER TRANSPORT: WATER WAY PASSENGER TRANSPORTATION

N450.52

MARCH 2018



BUS JOURNEY WITHIN CITY, PER DROP CONSTANT ROUTE

N150.00



BUS JOURNEY INTERCITY, STATE ROUTE, CHARGE PER PERSON

N2100.00



AIR FARE CHARGE FOR SPECIFIED ROUTES SINGLE JOURNEY

N30925.00



JOURNEY BY MOTORCYCLE (OKADA) PER DROP

N143.18



WATER TRANSPORT: WATER WAY PASSENGER TRANSPORTATION

N427.50

YoY % & MoM %



BUS JOURNEY WITHIN CITY, PER DROP CONSTANT ROUTE

YoY % = 21.86 MoM % = 3.81



BUS JOURNEY INTERCITY, STATE ROUTE, CHARGE PER PERSON

> YoY % = 74.65 MoM % = 2.40



AIR FARE CHARGE FOR SPECIFIED ROUTES SINGLE JOURNEY

YoY % = 3.33 MoM % = 0.24



JOURNEY BY MOTORCYCLE (OKADA) PER DROP

YoY % = 3.35 MoM % = 4.85



WATER TRANSPORT: WATER WAY PASSENGER TRANSPORTATION

YoY % = -1.42

MoM % = 5.39

Average Transport Fare by Categories -Jigawa State



APRIL 2018



BUS JOURNEY WITHIN CITY, PER DROP CONSTANT ROUTE

N130.36



BUS JOURNEY INTERCITY, STATE ROUTE, CHARGE PER PERSON

N1200.12



AIR FARE CHARGE FOR SPECIFIED ROUTES SINGLE JOURNEY

N39000.00



JOURNEY BY MOTORCYCLE (OKADA) PER DROP

N60.13



WATER TRANSPORT: WATER WAY PASSENGER TRANSPORTATION

N530.32

MARCH 2018



BUS JOURNEY WITHIN CITY, PER DROP CONSTANT ROUTE

N125.36



BUS JOURNEY INTERCITY, STATE ROUTE, CHARGE PER PERSON

N1150.00



AIR FARE CHARGE FOR SPECIFIED ROUTES SINGLE JOURNEY

N38000.00



JOURNEY BY MOTORCYCLE (OKADA) PER DROP

N56.67



WATER TRANSPORT: WATER WAY PASSENGER TRANSPORTATION

N520.00

YoY % & MoM %



BUS JOURNEY WITHIN CITY, PER DROP CONSTANT ROUTE

YoY % = -17.23

MoM % = 3.99



BUS JOURNEY INTERCITY, STATE ROUTE, CHARGE PER PERSON

YoY % = 26.33 MoM % = 4.36



AIR FARE CHARGE FOR SPECIFIED ROUTES SINGLE JOURNEY

YoY % = -2.50 MoM % = 2.63



JOURNEY BY MOTORCYCLE (OKADA) PER DROP

YoY % = -16.49 MoM % = 6.10



WATER TRANSPORT: WATER WAY PASSENGER TRANSPORTATION

YoY % = -4.58

MoM % = 1.98

Average Transport Fare by Categories -Kaduna State



APRIL 2018



BUS JOURNEY WITHIN CITY, PER DROP CONSTANT ROUTE

N160.23



BUS JOURNEY INTERCITY, STATE ROUTE, CHARGE PER PERSON

N1550.12



AIR FARE CHARGE FOR SPECIFIED ROUTES SINGLE JOURNEY

N31000.00



JOURNEY BY MOTORCYCLE (OKADA) PER DROP

N80.32



WATER TRANSPORT: WATER WAY PASSENGER TRANSPORTATION

N320.13

MARCH 2018



BUS JOURNEY WITHIN CITY, PER DROP CONSTANT ROUTE

N155.00



BUS JOURNEY INTERCITY, STATE ROUTE, CHARGE PER PERSON

N1500.00



AIR FARE CHARGE FOR SPECIFIED ROUTES SINGLE JOURNEY

N30000.00



JOURNEY BY MOTORCYCLE (OKADA) PER DROP

N75.63



WATER TRANSPORT: WATER WAY PASSENGER TRANSPORTATION

N300.00

YoY % & MoM %



BUS JOURNEY WITHIN CITY, PER DROP CONSTANT ROUTE

YoY % = 21.39 MoM % = 3.38



BUS JOURNEY INTERCITY, STATE ROUTE, CHARGE PER PERSON

> YoY % = 17.43 MoM % = 3.34



AIR FARE CHARGE FOR SPECIFIED ROUTES SINGLE JOURNEY

YoY % = 16.63 MoM % = 3.33



JOURNEY BY MOTORCYCLE (OKADA) PER DROP

YoY % = 18.41 MoM % = 6.21



WATER TRANSPORT: WATER WAY PASSENGER TRANSPORTATION

YoY % = -0.89

MoM % = 6.71

Average Transport Fare by Categories -Kano State



APRIL 2018



BUS JOURNEY WITHIN CITY, PER DROP CONSTANT ROUTE

N190.3217



BUS JOURNEY INTERCITY, STATE ROUTE, CHARGE PER PERSON

N1300.22



AIR FARE CHARGE FOR SPECIFIED ROUTES SINGLE JOURNEY

N31000.33



JOURNEY BY MOTORCYCLE (OKADA) PER DROP

N65.23



WATER TRANSPORT: WATER WAY PASSENGER TRANSPORTATION

N370.24

MARCH 2018



BUS JOURNEY WITHIN CITY, PER DROP CONSTANT ROUTE

N189.36



BUS JOURNEY INTERCITY, STATE ROUTE, CHARGE PER PERSON

N1200.00



AIR FARE CHARGE FOR SPECIFIED ROUTES SINGLE JOURNEY

N30000.00



JOURNEY BY MOTORCYCLE (OKADA) PER DROP

N64.00



WATER TRANSPORT: WATER WAY PASSENGER TRANSPORTATION

N355.63

YoY % & MoM %



BUS JOURNEY WITHIN CITY, PER DROP CONSTANT ROUTE

YoY % = 38.42 MoM % = 0.51



BUS JOURNEY INTERCITY, STATE ROUTE, CHARGE PER PERSON

> YoY % = 34.93 MoM % = 8.35



AIR FARE CHARGE FOR SPECIFIED ROUTES SINGLE JOURNEY

YoY % = 0.00 MoM % = 3.33



JOURNEY BY MOTORCYCLE (OKADA) PER DROP

YoY % = -40.60 MoM % = 1.92



WATER TRANSPORT: WATER WAY PASSENGER TRANSPORTATION

YoY % = -3.08

MoM % = 4.11

Average Transport Fare by Categories -Katsina State



APRIL 2018



BUS JOURNEY WITHIN CITY, PER DROP CONSTANT ROUTE

N175.23



BUS JOURNEY INTERCITY, STATE ROUTE, CHARGE PER PERSON

N1300.32



AIR FARE CHARGE FOR SPECIFIED ROUTES SINGLE JOURNEY

N24500.00



JOURNEY BY MOTORCYCLE (OKADA) PER DROP

N55.85



WATER TRANSPORT: WATER WAY PASSENGER TRANSPORTATION

N470.24

MARCH 2018



BUS JOURNEY WITHIN CITY, PER DROP CONSTANT ROUTE

N170.00



BUS JOURNEY INTERCITY, STATE ROUTE, CHARGE PER PERSON

N1288.89



AIR FARE CHARGE FOR SPECIFIED ROUTES SINGLE JOURNEY

N24000.00



JOURNEY BY MOTORCYCLE (OKADA) PER DROP

N51.43



WATER TRANSPORT: WATER WAY PASSENGER TRANSPORTATION

N455.9

YoY % & MoM %



BUS JOURNEY WITHIN CITY, PER DROP CONSTANT ROUTE

YoY % = -12.38 MoM % = 3.08



BUS JOURNEY
INTERCITY,
STATE ROUTE,
CHARGE PER PERSON

YoY % = 39.82 MoM % = 0.89



AIR FARE CHARGE FOR SPECIFIED ROUTES SINGLE JOURNEY

YoY % = 8.89 MoM % = 2.08



JOURNEY BY MOTORCYCLE (OKADA) PER DROP

YoY % = -16.81 MoM % = 8.61



WATER TRANSPORT: WATER WAY PASSENGER TRANSPORTATION

YoY % = -4.18

MoM % = 3.14

Average Transport Fare by Categories -Kebbi State



APRIL 2018



BUS JOURNEY WITHIN CITY, PER DROP CONSTANT ROUTE

N225.32



BUS JOURNEY INTERCITY, STATE ROUTE, CHARGE PER PERSON

N1600.13



AIR FARE CHARGE FOR SPECIFIED ROUTES SINGLE JOURNEY

N31000.00



JOURNEY BY MOTORCYCLE (OKADA) PER DROP

N65.85



WATER TRANSPORT: WATER WAY PASSENGER TRANSPORTATION

N260.99

MARCH 2018



BUS JOURNEY WITHIN CITY, PER DROP CONSTANT ROUTE

N220.00



BUS JOURNEY INTERCITY, STATE ROUTE, CHARGE PER PERSON

N1560.00



AIR FARE CHARGE FOR SPECIFIED ROUTES SINGLE JOURNEY

N30500.00



JOURNEY BY MOTORCYCLE (OKADA) PER DROP

N60.00



WATER TRANSPORT: WATER WAY PASSENGER TRANSPORTATION

N265.00

YoY % & MoM %



BUS JOURNEY WITHIN CITY, PER DROP CONSTANT ROUTE

YoY % = 107.67 MoM % = 2.42



BUS JOURNEY INTERCITY, STATE ROUTE, CHARGE PER PERSON

> YoY % = 10.90 MoM % = 2.57



AIR FARE CHARGE FOR SPECIFIED ROUTES SINGLE JOURNEY

YoY % = 8.39 MoM % = 1.64



JOURNEY BY MOTORCYCLE (OKADA) PER DROP

YoY % = 0.46 MoM % = 9.76



WATER TRANSPORT: WATER WAY PASSENGER TRANSPORTATION

YoY % = 12.98

MoM % = -1.51

Average Transport Fare by Categories -Kogi State



APRIL 2018



BUS JOURNEY WITHIN CITY, PER DROP CONSTANT ROUTE

N150.32



BUS JOURNEY INTERCITY, STATE ROUTE, CHARGE PER PERSON

N1850.15



AIR FARE CHARGE FOR SPECIFIED ROUTES SINGLE JOURNEY

N26000.00



JOURNEY BY MOTORCYCLE (OKADA) PER DROP

N105.24



WATER TRANSPORT: WATER WAY PASSENGER TRANSPORTATION

N260.33

MARCH 2018



BUS JOURNEY WITHIN CITY, PER DROP CONSTANT ROUTE

N145.00



BUS JOURNEY INTERCITY, STATE ROUTE, CHARGE PER PERSON

N1800.00



AIR FARE CHARGE FOR SPECIFIED ROUTES SINGLE JOURNEY

N25550.00



JOURNEY BY MOTORCYCLE (OKADA) PER DROP

N100.00



WATER TRANSPORT: WATER WAY PASSENGER TRANSPORTATION

N250.00

YoY % & MoM %



BUS JOURNEY WITHIN CITY, PER DROP CONSTANT ROUTE

YoY % = 46.42 MoM % = 3.67



BUS JOURNEY INTERCITY, STATE ROUTE, CHARGE PER PERSON

YoY % = 10.05 MoM % = 2.79



AIR FARE CHARGE FOR SPECIFIED ROUTES SINGLE JOURNEY

YoY % = 15.55 MoM % = 1.76



JOURNEY BY MOTORCYCLE (OKADA) PER DROP

YoY % = 4.19 MoM % = 5.24



WATER TRANSPORT: WATER WAY PASSENGER TRANSPORTATION

YoY % = -31.49

MoM % = 4.13

Average Transport Fare by Categories -Kwara State



APRIL 2018



BUS JOURNEY WITHIN CITY, PER DROP CONSTANT ROUTE

N130.99



BUS JOURNEY INTERCITY, STATE ROUTE, CHARGE PER PERSON

N2100.87



AIR FARE CHARGE FOR SPECIFIED ROUTES SINGLE JOURNEY

N28000.00



JOURNEY BY MOTORCYCLE (OKADA) PER DROP

N100.13



WATER TRANSPORT: WATER WAY PASSENGER TRANSPORTATION

N530.75

MARCH 2018



BUS JOURNEY WITHIN CITY, PER DROP CONSTANT ROUTE

N120.00



BUS JOURNEY INTERCITY, STATE ROUTE, CHARGE PER PERSON

N2000.00



AIR FARE CHARGE FOR SPECIFIED ROUTES SINGLE JOURNEY

N27000.00



JOURNEY BY MOTORCYCLE (OKADA) PER DROP

N95.32



WATER TRANSPORT: WATER WAY PASSENGER TRANSPORTATION

N520.00

YoY % & MoM %



BUS JOURNEY WITHIN CITY, PER DROP CONSTANT ROUTE

YoY % = -21.41

MoM % = 9.16



BUS JOURNEY INTERCITY, STATE ROUTE, CHARGE PER PERSON

> YoY % = 2.98 MoM % = 5.04



AIR FARE CHARGE FOR SPECIFIED ROUTES SINGLE JOURNEY

YoY % = -20.00 MoM <u>% = 3.70</u>



JOURNEY BY MOTORCYCLE (OKADA) PER DROP

YoY % = 57.35 MoM % = 5.05



WATER TRANSPORT: WATER WAY PASSENGER TRANSPORTATION

YoY % = 5.52

MoM % = 2.07

Average Transport Fare by Categories-Lagos State



APRIL 2018



BUS JOURNEY WITHIN CITY, PER DROP CONSTANT ROUTE

N210.23



BUS JOURNEY INTERCITY, STATE ROUTE, CHARGE PER PERSON

N2100.32



AIR FARE CHARGE FOR SPECIFIED ROUTES SINGLE JOURNEY

N41000.00



JOURNEY BY MOTORCYCLE (OKADA) PER DROP

N100.33



WATER TRANSPORT: WATER WAY PASSENGER TRANSPORTATION

N450.23

MARCH 2018



BUS JOURNEY WITHIN CITY, PER DROP CONSTANT ROUTE

N200.00



BUS JOURNEY INTERCITY, STATE ROUTE, CHARGE PER PERSON

N2050.00



AIR FARE CHARGE FOR SPECIFIED ROUTES SINGLE JOURNEY

N40000.00



JOURNEY BY MOTORCYCLE (OKADA) PER DROP

N95.45



WATER TRANSPORT: WATER WAY PASSENGER TRANSPORTATION

N433.33

YoY % & MoM %



BUS JOURNEY WITHIN CITY, PER DROP CONSTANT ROUTE

YoY % = 41.73 MoM % = 5.12



BUS JOURNEY INTERCITY, STATE ROUTE, CHARGE PER PERSON

YoY % = -4.29 MoM % = 2.45



AIR FARE CHARGE FOR SPECIFIED ROUTES SINGLE JOURNEY

YoY % = 26.15 MoM % = 2.50



JOURNEY BY MOTORCYCLE (OKADA) PER DROP

YoY % = -22.02 MoM % = 5.11



WATER TRANSPORT: WATER WAY PASSENGER TRANSPORTATION

YoY % = -9.95

MoM % = 3.90

Average Transport Fare by Categories -Nasarawa State



APRIL 2018



BUS JOURNEY WITHIN CITY, PER DROP CONSTANT ROUTE

N230.23



BUS JOURNEY INTERCITY, STATE ROUTE, CHARGE PER PERSON

N1300.12



AIR FARE CHARGE FOR SPECIFIED ROUTES SINGLE JOURNEY

N26000.90



JOURNEY BY MOTORCYCLE (OKADA) PER DROP

N110.12



WATER TRANSPORT: WATER WAY PASSENGER TRANSPORTATION

N400.13

MARCH 2018



BUS JOURNEY WITHIN CITY, PER DROP CONSTANT ROUTE

N225.00



BUS JOURNEY INTERCITY, STATE ROUTE, CHARGE PER PERSON

N1222.22



AIR FARE CHARGE FOR SPECIFIED ROUTES SINGLE JOURNEY

N25500.00



JOURNEY BY MOTORCYCLE (OKADA) PER DROP

N100.00



WATER TRANSPORT: WATER WAY PASSENGER TRANSPORTATION

N395.58

YoY % & MoM %



BUS JOURNEY WITHIN CITY, PER DROP CONSTANT ROUTE

YoY % = 53.49 MoM % = 2.33



BUS JOURNEY INTERCITY, STATE ROUTE, CHARGE PER PERSON

> YoY % = 1.57 MoM % = 6.37



AIR FARE CHARGE FOR SPECIFIED ROUTES SINGLE JOURNEY

YoY % = -3.70 MoM % = 1.96



JOURNEY BY MOTORCYCLE (OKADA) PER DROP

YoY % = 51.55 MoM % = 10.12



WATER TRANSPORT: WATER WAY PASSENGER TRANSPORTATION

YoY % = 2.60

MoM % = 1.15

Average Transport Fare by Categories-Niger State



APRIL 2018



BUS JOURNEY WITHIN CITY, PER DROP CONSTANT ROUTE

N110.25



BUS JOURNEY INTERCITY, STATE ROUTE, CHARGE PER PERSON

N1300.32



AIR FARE CHARGE FOR SPECIFIED ROUTES SINGLE JOURNEY

N30000.99



JOURNEY BY MOTORCYCLE (OKADA) PER DROP

N60.13



WATER TRANSPORT: WATER WAY PASSENGER TRANSPORTATION

N305.23

MARCH 2018



BUS JOURNEY WITHIN CITY, PER DROP CONSTANT ROUTE

N100.00



BUS JOURNEY INTERCITY, STATE ROUTE, CHARGE PER PERSON

N1255.62



AIR FARE CHARGE FOR SPECIFIED ROUTES SINGLE JOURNEY

N29000.00



JOURNEY BY MOTORCYCLE (OKADA) PER DROP

N59.17



WATER TRANSPORT: WATER WAY PASSENGER TRANSPORTATION

N303.25

YoY % & MoM %



BUS JOURNEY WITHIN CITY, PER DROP CONSTANT ROUTE

YoY % = -8.12 MoM % = 10.25



BUS JOURNEY INTERCITY, STATE ROUTE, CHARGE PER PERSON

YoY % = -43.95 MoM % = 3.56



AIR FARE CHARGE FOR SPECIFIED ROUTES SINGLE JOURNEY

YoY % = 7.15 MoM % = 3.45



JOURNEY BY MOTORCYCLE (OKADA) PER DROP

YoY % = 2.65 MoM % = 1.62



WATER TRANSPORT: WATER WAY PASSENGER TRANSPORTATION

YoY % = 1.74 MoM % = 0.65

Average Transport Fare by Categories -Ogun State



APRIL 2018



BUS JOURNEY WITHIN CITY, PER DROP CONSTANT ROUTE

N150.3652



BUS JOURNEY INTERCITY, STATE ROUTE, CHARGE PER PERSON

N2100.36



AIR FARE CHARGE FOR SPECIFIED ROUTES SINGLE JOURNEY

N31000.56



JOURNEY BY MOTORCYCLE (OKADA) PER DROP

N160.32



WATER TRANSPORT: WATER WAY PASSENGER TRANSPORTATION

N800.32

MARCH 2018



BUS JOURNEY WITHIN CITY, PER DROP CONSTANT ROUTE

N145.32



BUS JOURNEY INTERCITY, STATE ROUTE, CHARGE PER PERSON

N2003.25



AIR FARE CHARGE FOR SPECIFIED ROUTES SINGLE JOURNEY

N30000.00



JOURNEY BY MOTORCYCLE (OKADA) PER DROP

N156.85



WATER TRANSPORT: WATER WAY PASSENGER TRANSPORTATION

N725.00

YoY % & MoM %



BUS JOURNEY WITHIN CITY, PER DROP CONSTANT ROUTE

YoY % = -9.78 MoM % = 3.47



BUS JOURNEY INTERCITY, STATE ROUTE, CHARGE PER PERSON

> YoY % = 45.15 MoM % = 4.85



AIR FARE CHARGE FOR SPECIFIED ROUTES SINGLE JOURNEY

YoY % = 14.82 MoM % = 3.34



JOURNEY BY MOTORCYCLE (OKADA) PER DROP

YoY % = 73.84 MoM % = 2.21



WATER TRANSPORT: WATER WAY PASSENGER TRANSPORTATION

YoY % = 33.39

MoM % = 10.39

Average Transport Fare by Categories -Ondo State



APRIL 2018



BUS JOURNEY WITHIN CITY, PER DROP CONSTANT ROUTE

N145.22



BUS JOURNEY INTERCITY, STATE ROUTE, CHARGE PER PERSON

N1800.14



AIR FARE CHARGE FOR SPECIFIED ROUTES SINGLE JOURNEY

N30000.00



JOURNEY BY MOTORCYCLE (OKADA) PER DROP

N195.52



WATER TRANSPORT: WATER WAY PASSENGER TRANSPORTATION

N750.22

MARCH 2018



BUS JOURNEY WITHIN CITY, PER DROP CONSTANT ROUTE

N140.00



BUS JOURNEY INTERCITY, STATE ROUTE, CHARGE PER PERSON

N1750.00



AIR FARE CHARGE FOR SPECIFIED ROUTES SINGLE JOURNEY

N29800.00



JOURNEY BY MOTORCYCLE (OKADA) PER DROP

N190.26



WATER TRANSPORT: WATER WAY PASSENGER TRANSPORTATION

N737.50

YoY % & MoM %



BUS JOURNEY WITHIN CITY, PER DROP CONSTANT ROUTE

YoY % = 33.23 MoM % = 3.73



BUS JOURNEY INTERCITY, STATE ROUTE, CHARGE PER PERSON

> YoY % = 16.61 MoM % = 2.87



AIR FARE CHARGE FOR SPECIFIED ROUTES SINGLE JOURNEY

YoY % = 0.00 MoM % = 0.67



JOURNEY BY MOTORCYCLE (OKADA) PER DROP

YoY % = 67.18 MoM % = 2.77



WATER TRANSPORT: WATER WAY PASSENGER TRANSPORTATION

YoY % = 25.04

MoM % = 1.73

Average Transport Fare by Categories -Osun State



APRIL 2018



BUS JOURNEY WITHIN CITY, PER DROP CONSTANT ROUTE

N150.33



BUS JOURNEY INTERCITY, STATE ROUTE, CHARGE PER PERSON

N1550.12



AIR FARE CHARGE FOR SPECIFIED ROUTES SINGLE JOURNEY

N24500.15



JOURNEY BY MOTORCYCLE (OKADA) PER DROP

N105.25



WATER TRANSPORT: WATER WAY PASSENGER TRANSPORTATION

N480.34

MARCH 2018



BUS JOURNEY WITHIN CITY, PER DROP CONSTANT ROUTE

N140.65



BUS JOURNEY INTERCITY, STATE ROUTE, CHARGE PER PERSON

N1500.00



AIR FARE CHARGE FOR SPECIFIED ROUTES SINGLE JOURNEY

N24000.00



JOURNEY BY MOTORCYCLE (OKADA) PER DROP

N100.00



WATER TRANSPORT: WATER WAY PASSENGER TRANSPORTATION

N450.80

YoY % & MoM %



BUS JOURNEY WITHIN CITY, PER DROP CONSTANT ROUTE

YoY % = 41.00 MoM % = 6.88



BUS JOURNEY INTERCITY, STATE ROUTE, CHARGE PER PERSON

> YoY % = 10.72 MoM % = 3.34



AIR FARE CHARGE FOR SPECIFIED ROUTES SINGLE JOURNEY

YoY % = -3.92 MoM % = 2.08



JOURNEY BY MOTORCYCLE (OKADA) PER DROP

YoY % = -11.02 MoM % = 5.25



WATER TRANSPORT: WATER WAY PASSENGER TRANSPORTATION

YoY % = 2.20

MoM % = 6.55

Average Transport Fare by Categories-Oyo State



APRIL 2018



BUS JOURNEY WITHIN CITY, PER DROP CONSTANT ROUTE

N160.56



BUS JOURNEY INTERCITY, STATE ROUTE, CHARGE PER PERSON

N1600.23



AIR FARE CHARGE FOR SPECIFIED ROUTES SINGLE JOURNEY

N25000.00



JOURNEY BY MOTORCYCLE (OKADA) PER DROP

N70.78



WATER TRANSPORT: WATER WAY PASSENGER TRANSPORTATION

N450.45

MARCH 2018



BUS JOURNEY WITHIN CITY, PER DROP CONSTANT ROUTE

155.00



BUS JOURNEY INTERCITY, STATE ROUTE, CHARGE PER PERSON

N1550.00



AIR FARE CHARGE FOR SPECIFIED ROUTES SINGLE JOURNEY

N24500.00



JOURNEY BY MOTORCYCLE (OKADA) PER DROP

N68.13



WATER TRANSPORT: WATER WAY PASSENGER TRANSPORTATION

N425.25

YoY % & MoM %



BUS JOURNEY WITHIN CITY, PER DROP CONSTANT ROUTE

YoY % = 0.35 MoM % = 3.58



BUS JOURNEY
INTERCITY,
STATE ROUTE,
CHARGE PER PERSON

YoY % = 45.48 MoM % = 3.24



AIR FARE CHARGE FOR SPECIFIED ROUTES SINGLE JOURNEY

YoY % = -16.67 MoM % = 2.04



JOURNEY BY MOTORCYCLE (OKADA) PER DROP

YoY % = -4.10 MoM % = 3.90



WATER TRANSPORT: WATER WAY PASSENGER TRANSPORTATION

YoY % = -1.39

MoM % = 5.93

Average Transport Fare by Categories -Plateau State



APRIL 2018



BUS JOURNEY WITHIN CITY, PER DROP CONSTANT ROUTE

N100.52



BUS JOURNEY INTERCITY, STATE ROUTE, CHARGE PER PERSON

N2000.24



AIR FARE CHARGE FOR SPECIFIED ROUTES SINGLE JOURNEY

N36500.00



JOURNEY BY MOTORCYCLE (OKADA) PER DROP

N70.32



WATER TRANSPORT: WATER WAY PASSENGER TRANSPORTATION

N310.32

MARCH 2018



BUS JOURNEY WITHIN CITY, PER DROP CONSTANT ROUTE

N95.00



BUS JOURNEY INTERCITY, STATE ROUTE, CHARGE PER PERSON

N1933.33



AIR FARE CHARGE FOR SPECIFIED ROUTES SINGLE JOURNEY

N36000.00



JOURNEY BY MOTORCYCLE (OKADA) PER DROP

N65.00



WATER TRANSPORT: WATER WAY PASSENGER TRANSPORTATION

N300.00

YoY % & MoM %



BUS JOURNEY WITHIN CITY, PER DROP CONSTANT ROUTE

YoY % = 10.16 MoM % = 5.81



BUS JOURNEY INTERCITY, STATE ROUTE, CHARGE PER PERSON

> YoY % = 37.42 MoM % = 3.46



AIR FARE CHARGE FOR SPECIFIED ROUTES SINGLE JOURNEY

YoY % = 46.00 MoM % = 1.39



JOURNEY BY MOTORCYCLE (OKADA) PER DROP

YoY % = 10.74 MoM % = 8.19



WATER TRANSPORT: WATER WAY PASSENGER TRANSPORTATION

YoY % = 3.40 MoM % = 3.44

Average Transport Fare by Categories-Rivers State



APRIL 2018



BUS JOURNEY WITHIN CITY, PER DROP CONSTANT ROUTE

N100.23



BUS JOURNEY INTERCITY, STATE ROUTE, CHARGE PER PERSON

N1750.33



AIR FARE CHARGE FOR SPECIFIED ROUTES SINGLE JOURNEY

N31000.00



JOURNEY BY MOTORCYCLE (OKADA) PER DROP

N200.24



WATER TRANSPORT: WATER WAY PASSENGER TRANSPORTATION

N2050.12

MARCH 2018



BUS JOURNEY WITHIN CITY, PER DROP CONSTANT ROUTE

N95.45



BUS JOURNEY INTERCITY, STATE ROUTE, CHARGE PER PERSON

N1700.00



AIR FARE CHARGE FOR SPECIFIED ROUTES SINGLE JOURNEY

N30000.00



JOURNEY BY MOTORCYCLE (OKADA) PER DROP

N191.67



WATER TRANSPORT: WATER WAY PASSENGER TRANSPORTATION

N2000.00

YoY % & MoM %



BUS JOURNEY WITHIN CITY, PER DROP CONSTANT ROUTE

YoY % = -3.00 MoM % = 5.00



BUS JOURNEY INTERCITY, STATE ROUTE, CHARGE PER PERSON

> YoY % = 14.92 MoM % = 2.96



AIR FARE CHARGE FOR SPECIFIED ROUTES SINGLE JOURNEY

YoY % = 3.33 MoM % = 3.33



JOURNEY BY MOTORCYCLE (OKADA) PER DROP

YoY % = 8.50 MoM % = 4.47



WATER TRANSPORT: WATER WAY PASSENGER TRANSPORTATION

YoY % = 28.13

MoM % = 2.51

Average Transport Fare by Categories -Sokoto State



APRIL 2018



BUS JOURNEY WITHIN CITY, PER DROP CONSTANT ROUTE

N130.15



BUS JOURNEY INTERCITY, STATE ROUTE, CHARGE PER PERSON

N2700.22



AIR FARE CHARGE FOR SPECIFIED ROUTES SINGLE JOURNEY

N30000.00



JOURNEY BY MOTORCYCLE (OKADA) PER DROP

N96.24



WATER TRANSPORT: WATER WAY PASSENGER TRANSPORTATION

N420.32

MARCH 2018



BUS JOURNEY WITHIN CITY, PER DROP CONSTANT ROUTE

N120.00



BUS JOURNEY INTERCITY, STATE ROUTE, CHARGE PER PERSON

N2650.00



AIR FARE CHARGE FOR SPECIFIED ROUTES SINGLE JOURNEY

N29500.00



JOURNEY BY MOTORCYCLE (OKADA) PER DROP

N87.14



WATER TRANSPORT: WATER WAY PASSENGER TRANSPORTATION

N400.25

YoY % & MoM %



BUS JOURNEY WITHIN CITY, PER DROP CONSTANT ROUTE

YoY % = 15.68 MoM % = 8.45



BUS JOURNEY
INTERCITY,
STATE ROUTE,
CHARGE PER PERSON

YoY % = 44.01 MoM % = 1.90



AIR FARE CHARGE FOR SPECIFIED ROUTES SINGLE JOURNEY

YoY % = 0.00 MoM % = 1.69



JOURNEY BY MOTORCYCLE (OKADA) PER DROP

YoY % = -5.96 MoM <u>% = 10.44</u>



WATER TRANSPORT: WATER WAY PASSENGER TRANSPORTATION

YoY % = -11.42

MoM % = 5.02

Average Transport Fare by Categories -Taraba State



APRIL 2018



BUS JOURNEY WITHIN CITY, PER DROP CONSTANT ROUTE

N150.23



BUS JOURNEY INTERCITY, STATE ROUTE, CHARGE PER PERSON

N1800.21



AIR FARE CHARGE FOR SPECIFIED ROUTES SINGLE JOURNEY

N25500.11



JOURNEY BY MOTORCYCLE (OKADA) PER DROP

N130.32



WATER TRANSPORT: WATER WAY PASSENGER TRANSPORTATION

N420.13

MARCH 2018



BUS JOURNEY WITHIN CITY, PER DROP CONSTANT ROUTE

N145.00



BUS JOURNEY INTERCITY, STATE ROUTE, CHARGE PER PERSON

N1710.00



AIR FARE CHARGE FOR SPECIFIED ROUTES SINGLE JOURNEY

N25000.00



JOURNEY BY MOTORCYCLE (OKADA) PER DROP

N129.25



WATER TRANSPORT: WATER WAY PASSENGER TRANSPORTATION

N410.00

YoY % & MoM %



BUS JOURNEY WITHIN CITY, PER DROP CONSTANT ROUTE

YoY % = 48.74 MoM % = 3.61



BUS JOURNEY
INTERCITY,
STATE ROUTE,
CHARGE PER PERSON

YoY % = 14.46 MoM % = 5.28



AIR FARE CHARGE FOR SPECIFIED ROUTES SINGLE JOURNEY

YoY % = -27.14 MoM % = 2.00



JOURNEY BY MOTORCYCLE (OKADA) PER DROP

YoY % = 19.56 MoM % = 0.83



WATER TRANSPORT: WATER WAY PASSENGER TRANSPORTATION

YoY % = -0.10

MoM % = 2.47

Average Transport Fare by Categories -Yobe State



APRIL 2018



BUS JOURNEY WITHIN CITY, PER DROP CONSTANT ROUTE

N145.86



BUS JOURNEY INTERCITY, STATE ROUTE, CHARGE PER PERSON

N1050.21



AIR FARE CHARGE FOR SPECIFIED ROUTES SINGLE JOURNEY

N30500.11



JOURNEY BY MOTORCYCLE (OKADA) PER DROP

N110.12



WATER TRANSPORT: WATER WAY PASSENGER TRANSPORTATION

N320.22

MARCH 2018



BUS JOURNEY WITHIN CITY, PER DROP CONSTANT ROUTE

N140.00



BUS JOURNEY INTERCITY, STATE ROUTE, CHARGE PER PERSON

N1000.00



AIR FARE CHARGE FOR SPECIFIED ROUTES SINGLE JOURNEY

N30000.00



JOURNEY BY MOTORCYCLE (OKADA) PER DROP

N105.00



WATER TRANSPORT: WATER WAY PASSENGER TRANSPORTATION

N300.00

YoY % & MoM %



BUS JOURNEY WITHIN CITY, PER DROP CONSTANT ROUTE

YoY % = 133.37

MoM % = 4.18



BUS JOURNEY INTERCITY, STATE ROUTE, CHARGE PER PERSON

> YoY % = -4.53 MoM % = 5.02



AIR FARE CHARGE FOR SPECIFIED ROUTES SINGLE JOURNEY

YoY % = 14.79 MoM % = 1.67



JOURNEY BY MOTORCYCLE (OKADA) PER DROP

YoY % = 56.56 MoM % = 4.88



WATER TRANSPORT: WATER WAY PASSENGER TRANSPORTATION

YoY % = -9.80

MoM % = 6.74

Average Transport Fare by Categories -Zamfara State



APRIL 2018



BUS JOURNEY WITHIN CITY, PER DROP CONSTANT ROUTE

N160.32



BUS JOURNEY INTERCITY, STATE ROUTE, CHARGE PER PERSON

N1200.37



AIR FARE CHARGE FOR SPECIFIED ROUTES SINGLE JOURNEY

N30000.88



JOURNEY BY MOTORCYCLE (OKADA) PER DROP

N80.23



WATER TRANSPORT: WATER WAY PASSENGER TRANSPORTATION

N370.65

MARCH 2018



BUS JOURNEY WITHIN CITY, PER DROP CONSTANT ROUTE

N155.25



BUS JOURNEY INTERCITY, STATE ROUTE, CHARGE PER PERSON

N1180.00



AIR FARE CHARGE FOR SPECIFIED ROUTES SINGLE JOURNEY

N29500.00



JOURNEY BY MOTORCYCLE (OKADA) PER DROP

N79.35



WATER TRANSPORT: WATER WAY PASSENGER TRANSPORTATION

N357.14

YoY % & MoM %



BUS JOURNEY WITHIN CITY, PER DROP CONSTANT ROUTE

YoY % = 54.65 MoM % = 3.27



BUS JOURNEY
INTERCITY,
STATE ROUTE,
CHARGE PER PERSON

YoY % = -4.38 MoM % = 1.73



AIR FARE CHARGE FOR SPECIFIED ROUTES SINGLE JOURNEY

YoY % = 17.65 MoM % = 1.70



JOURNEY BY MOTORCYCLE (OKADA) PER DROP

YoY % = 51.38 MoM % = 1.11



WATER TRANSPORT: WATER WAY PASSENGER TRANSPORTATION

YoY % = 14.05

MoM % = 3.78

Methodology

Field work is done solely by over 700 NBS Staff in all States of the federation supported by supervisors who are monitored by internal and external observers.

Fuel Prices are collected across all the 774 local governments across all States and the FCT from over 10,000 respondents and locations and reflect actual prices households state they actually bought those fuels together with the prices reportedly sold by the fuel suppliers.

The average of all these prices is then reported for each state and the average for the country is the average for the state.

NBS audit team subsequently conducts randomly selected verification of prices recorded.

Acknowledgements/Contacts

Acknowledgements

We acknowledge our technical partners, Proshare in the design, concept and production of this publication.



Contact Us

@nigerianstat

f NBSNigeria

www.nigerianstat.gov.ng

Head Office Address
Plot 762, Independence Avenue, C

Plot 762,IndependenceAvenue,Central Business District,FCT, Abuja Nigeria.

- +234 803 386 5388
- feedback@nigerianstat.gov.ng