



Report Date: September 2020

Data Source: National Bureau of Statistics (NBS)

CONTENTS

Executive Summary	1
Average Transport Fare Across States	
-States Bus Journey Within City, Per Drop Constant Route	2
-States Bus Journey Intercity, State Route, Charge per person · · · · · · · · · · · · · · · · · · ·	3
-Air Fare Charge for Specified Routes Single Journey · · · · · · · · · · · · · · · · · · ·	4
-Journey by Motorcycle (Okada) Per Drop ·····	5
-Waterway Passenger Transport ·····	6
Average Transport Fare by Categories - All States	7
Abia·····	,
Abuja ·····	
Adamawa ·····	-
Akwa Ibom · · · · · · · · · · · · · · · · · · ·	
Anambra····	11
Bauchi · · · · · · · · · · · · · · · · · · ·	12
Bayelsa · · · · · · · · · · · · · · · · · · ·	13
Benue · · · · · · · · · · · · · · · · · · ·	14
Borno·····	15
Cross River	
Delta	
Ebonyi · · · · · · · · · · · · · · · · · · ·	
	19
Ekiti	
Enugu ·····	21
Gombe····	
Imo·····	
Jigawa · · · · · · · · · · · · · · · · · ·	24
Kaduna ····	
Kano····	
Katsina ····	
Kebbi····	28
Kogi·····	29
Kwara ·····	30
Lagos ·····	31
Nassarawa ····	32
Niger	. 33
Ogun	34
Ondo	35
Osun ····	36
Oyo	37
Plateau ····	38
Rivers····	39
Sokoto····	40
Taraba · · · · · · · · · · · · · · · · · ·	41
Yobe · · · · · · · · · · · · · · · · · · ·	42
Zamfara ·····	43
Methodology	44
Acknowledgment and Contact	45

EXECUTIVE SUMMARY

The Transport fare Watch report for August 2020 covers the following categories namely bus journey within the city per drop constant route; bus journey intercity, state route, charge per person; air fare charge for specified routes single journey; journey by motorcycle (Okada) per drop; and water way passenger transport.

Average fare paid by commuters for bus journey within the city increased by 12.70% month-on-month and by 48.02% year-on-year to N278.88 in August 2020 from N247.46 in July 2020. States with highest bus journey fare within city were Zamfara (N550.10), Cross River (N400.00) and Ekiti (N386.67) while States with lowest bus journey fare within city were Bauchi (N162.41), Kebbi (N180.18) and Rivers (N182.40).

Average fare paid by commuters for bus journey intercity increased by 8.69% month-on-month and by 26.98% year-on-year to N2,063.12 in August 2020 from N1,898.14 in July 2020. States with highest bus journey fare intercity were Abuja FCT (N4,234.00), Sokoto (N2,953.27) and Lagos (N2,943.27) while States with lowest bus journey fare within city were Bayelsa (N1,300.00), Bauchi (N1,321.50) and Edo (N1,435.21).

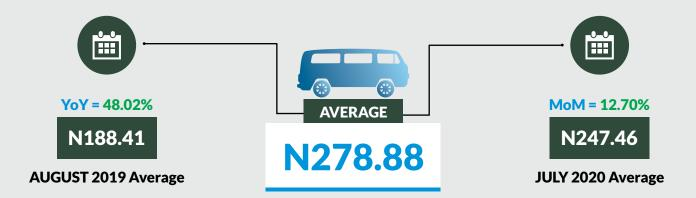
Average fare paid by air passengers for specified routes single journey increased by 5.60% month-on-month and by 26.56% year-on-year to N38,659.86 in August 2020 from N36,611.22 in July 2020. States with highest air fare were Abuja FCT (N43,000.00), Lagos (N40,600.00), Borno (N40,000.00) while States with lowest air fare were Ekiti (N37,450.00), Akwa Ibom/Edo (N37,500.00), and Nassarawa (N37,600.00).

Average fare paid by commuters for journey by motorcycle per drop increased by 14.28% month-on-month and by 63.35% year-on-year to N197.08 in August 2020 from N172.46 in July 2020. States with highest journey fare by motorcycle per drop were Kogi (N300.54), Rivers (N300.48) and Lagos (N300.00) while states with lowest journey fare by motorcycle per drop were Adamawa (N80.24), Katsina (N97.40) and Kebbi (N100.25).

Average fare paid by passengers for water way passenger transport increased by 5.79% month-on-month and by 24.33% year-on-year to N685.82 in August 2020 from N648.26 in July 2020. States with highest fare by water way passenger transport were Rivers (N2,005.61), Delta (N2,000.00) and Bayelsa (N1,980.60) while states with lowest fare by water way passenger transport were Borno (N194.95), Gombe (N200.00) and Abuja FCT (N268.47).

Average Transport Fare Across States
-Bus Journey Within City, Per Drop Constant Route





STATES WITH THE HIGHEST AVERAGE PRICES IN AUGUST 2020

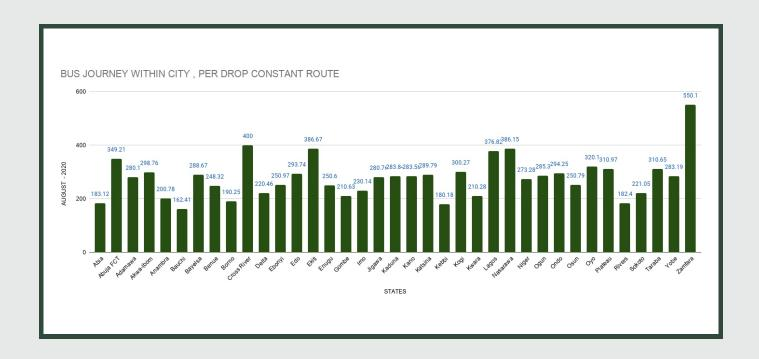
August - 20 YoY % MoM %

ZAMFARA N550.10 72.99% 9.93%

CROSS RIVER N400.00 25.00% 14.29%

EKITI N386.67 76.56% 11.03%


	August - 20	YoY %	MoM %
BAUCHI	N162.41	62.41%	11.93%
KEBBI	N180.18	-29.34%	5.86%
RIVERS	N182.40	23.24%	7.29%



Average Transport Fare Across States

-Bus Journey Intercity, State Route, Charge Per Person

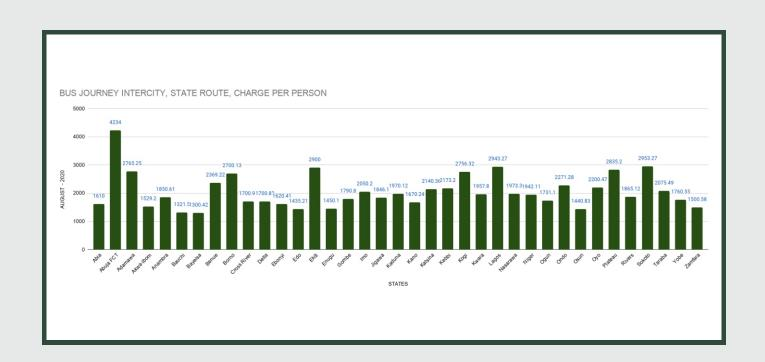




STATES WITH THE HIGHEST AVERAGE PRICES IN AUGUST 2020

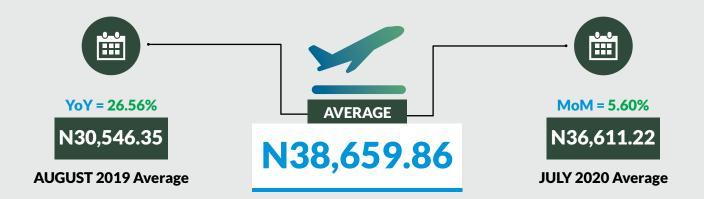
	August - 20	YoY %	MoM %
ABUJA FCT	N4234.00	1.90%	1.05%
sокото	N2953.27	57.93%	8.02%
LAGOS	N2943.27	29.66%	15.47%

	August - 20	YoY %	MoM %
BAYELSA	N1300.42	30.30%	1.31%
BAUCHI	N1321.50	33.89%	5.70%
EDO	N1435.21	40.71%	6.31%



Average Transport Fare Across States
-Air Fare Charge For Specified Routes Single Journey

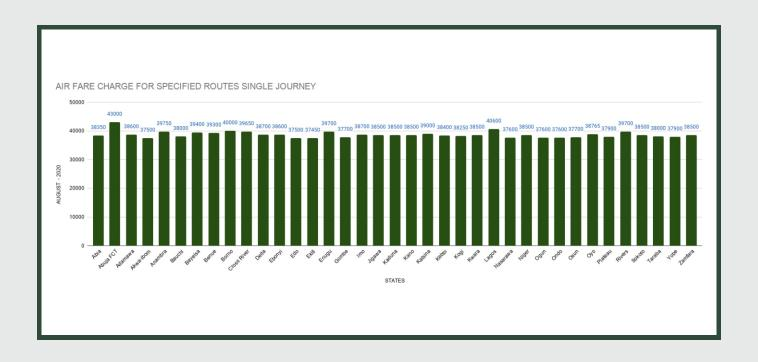




STATES WITH THE HIGHEST AVERAGE PRICES IN AUGUST 2020

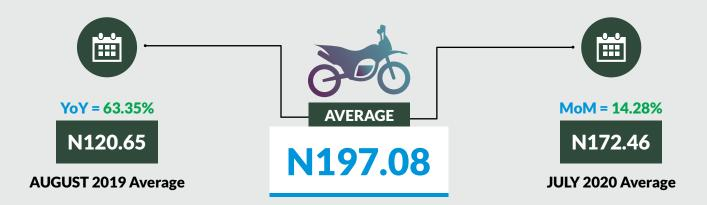
	August - 20	YoY%	MoM%
ABUJA FCT	N43000.00	28.36%	10.26%
LAGOS	N40600.00	21.59%	2.53%
BORNO	N40000.00	28.41%	5.26%

	August - 20	YoY%	MoM%
EKITI	N37450.00	32.43%	5.64%
AKWA- IBOM	N37500.00	35.97%	22.95%
EDO	N37500.00	19.62%	2.74%



Average Transport Fare Across States
-Journey by Motorcycle (Okada) Per Drop

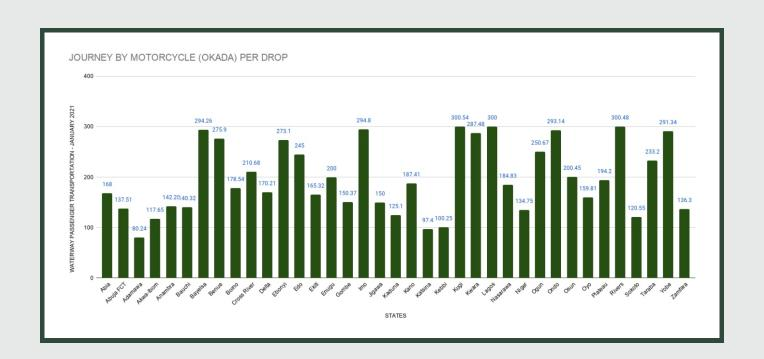




STATES WITH THE HIGHEST AVERAGE PRICES IN AUGUST 2020

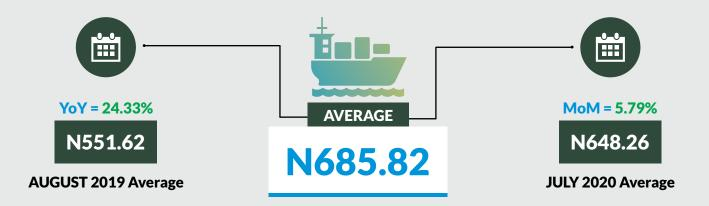
August - 20 YoY% MoM% KOGI N300.54 62.45% 3.78% RIVERS N300.48 50.24% 2.13% LAGOS N300.00 71.43% 17.65%

	August - 20	YoY%	MoM%
ADAMAWA	N80.24	33.73%	1.57%
KATSINA	N97.40	57.10%	14.45%
KEBBI	N100.25	59.13%	2.82%



Average Transport Fare Across States
-Waterway Passenger Transport

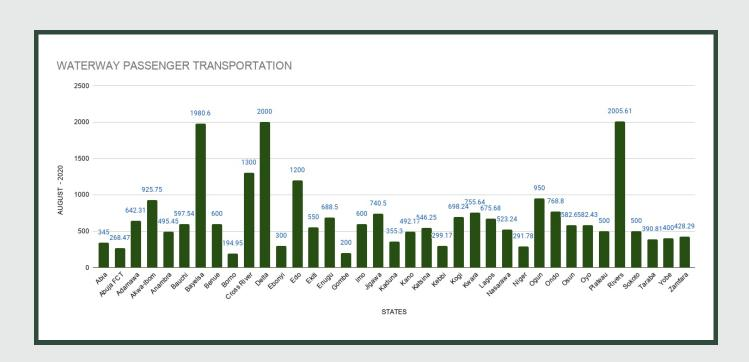




STATES WITH THE HIGHEST AVERAGE PRICES IN AUGUST 2020

	August - 20	YoY%	МоМ%
RIVERS	N2005.61	12.05%	3.33%
DELTA	N2000.00	11.11%	0.00%
BAYELSA	N1980.60	8.23%	0.54%

	August - 20	YoY%	МоМ%
BORNO	N194.95	44.41%	40.25%
GOMBE	N200.00	9.29%	0.25%
ABUJA FCT	N268.47	22.03%	5.61%



Average Transport Fare by Categories -Abia State



AUGUST 2020



BUS JOURNEY WITHIN CITY, PER DROP CONSTANT ROUTE

N183.12



BUS JOURNEY INTERCITY, STATE ROUTE, CHARGE PER PERSON

N1610.00



AIR FARE CHARGE FOR SPECIFIED ROUTES SINGLE JOURNEY

N38350.00



JOURNEY BY MOTORCYCLE (OKADA) PER DROP

N168.00



WATER TRANSPORT: WATER WAY PASSENGER TRANSPORTATION

N345.00

JULY 2020



BUS JOURNEY WITHIN CITY, PER DROP CONSTANT ROUTE

N181.50



BUS JOURNEY INTERCITY, STATE ROUTE, CHARGE PER PERSON

N1594.30



AIR FARE CHARGE FOR SPECIFIED ROUTES SINGLE JOURNEY

N35550.00



JOURNEY BY MOTORCYCLE (OKADA) PER DROP

N168.00



WATER TRANSPORT: WATER WAY PASSENGER TRANSPORTATION

N330.00

YoY % & MoM %



BUS JOURNEY WITHIN CITY, PER DROP CONSTANT ROUTE

YoY % = 25.42 MoM % = 0.89



BUS JOURNEY INTERCITY, STATE ROUTE, CHARGE PER PERSON

YoY % = 19.26 MoM % = 0.98



AIR FARE CHARGE FOR SPECIFIED ROUTES SINGLE JOURNEY

YoY % = 15.10 MoM % = 7.88



JOURNEY BY MOTORCYCLE (OKADA) PER DROP

YoY % = 21.74 MoM % = 0.00



WATER TRANSPORT: WATER WAY PASSENGER TRANSPORTATION

YoY % = 27.78 MoM % = 4.55

Average Transport Fare by Categories -FCT Abuja



AUGUST 2020



BUS JOURNEY WITHIN CITY, PER DROP CONSTANT ROUTE

N349.21



BUS JOURNEY INTERCITY, STATE ROUTE, CHARGE PER PERSON

N4234.00



AIR FARE CHARGE FOR SPECIFIED ROUTES SINGLE JOURNEY

N43000.00



JOURNEY BY MOTORCYCLE (OKADA) PER DROP

N137.51



WATER TRANSPORT: WATER WAY PASSENGER TRANSPORTATION

N268.47

JULY 2020



BUS JOURNEY WITHIN CITY, PER DROP CONSTANT ROUTE

N343.10



BUS JOURNEY INTERCITY, STATE ROUTE, CHARGE PER PERSON

N4190.00



AIR FARE CHARGE FOR SPECIFIED ROUTES SINGLE JOURNEY

N39000.00



JOURNEY BY MOTORCYCLE (OKADA) PER DROP

N133.40



WATER TRANSPORT: WATER WAY PASSENGER TRANSPORTATION

N254.20

YoY % & MoM %



BUS JOURNEY WITHIN CITY, PER DROP CONSTANT ROUTE

YoY % = 20.42 MoM % = 1.78



BUS JOURNEY INTERCITY, STATE ROUTE, CHARGE PER PERSON

YoY % = 1.90 MoM % = 1.05



AIR FARE CHARGE FOR SPECIFIED ROUTES SINGLE JOURNEY

YoY % = 28.36 MoM % = 10.26



JOURNEY BY MOTORCYCLE (OKADA) PER DROP

YoY % = 40.32 MoM % = 3.08



WATER TRANSPORT: WATER WAY PASSENGER TRANSPORTATION

YoY % = 22.03 MoM % = 5.61

Average Transport Fare by Categories -Adamawa State



AUGUST 2020



BUS JOURNEY WITHIN CITY, PER DROP CONSTANT ROUTE

N280.10



BUS JOURNEY INTERCITY, STATE ROUTE, CHARGE PER PERSON

N2765.25



AIR FARE CHARGE FOR SPECIFIED ROUTES SINGLE JOURNEY

N38600.00



JOURNEY BY MOTORCYCLE (OKADA) PER DROP

N80.24



WATER TRANSPORT: WATER WAY PASSENGER TRANSPORTATION

N642.31

JULY 2020



BUS JOURNEY WITHIN CITY, PER DROP CONSTANT ROUTE

N267.80



BUS JOURNEY INTERCITY, STATE ROUTE, CHARGE PER PERSON

N2700.00



AIR FARE CHARGE FOR SPECIFIED ROUTES SINGLE JOURNEY

N35600.00



JOURNEY BY MOTORCYCLE (OKADA) PER DROP

N79.00



WATER TRANSPORT: WATER WAY PASSENGER TRANSPORTATION

N628.40

YoY % & MoM %



BUS JOURNEY WITHIN CITY, PER DROP CONSTANT ROUTE

YoY % = 11.15 MoM % = 4.59



BUS JOURNEY INTERCITY, STATE ROUTE, CHARGE PER PERSON

YoY % = 9.30 MoM % = 2.42



AIR FARE CHARGE FOR SPECIFIED ROUTES SINGLE JOURNEY

YoY % = 15.22 MoM % = 8.43



JOURNEY BY MOTORCYCLE (OKADA) PER DROP

YoY % = 33.73 MoM % = 1.57



WATER TRANSPORT: WATER WAY PASSENGER TRANSPORTATION

YoY % = 42.74 MoM % = 2.21

Average Transport Fare by Categories -Akwa Ibom State



AUGUST 2020



BUS JOURNEY WITHIN CITY, PER DROP CONSTANT ROUTE

N298.76



BUS JOURNEY INTERCITY, STATE ROUTE, CHARGE PER PERSON

N1529.20



AIR FARE CHARGE FOR SPECIFIED ROUTES SINGLE JOURNEY

N37500.00



JOURNEY BY MOTORCYCLE (OKADA) PER DROP

N117.65



WATER TRANSPORT: WATER WAY PASSENGER TRANSPORTATION

N925.75

JULY 2020



BUS JOURNEY WITHIN CITY, PER DROP CONSTANT ROUTE

N294.30



BUS JOURNEY INTERCITY, STATE ROUTE, CHARGE PER PERSON

N1485.10



AIR FARE CHARGE FOR SPECIFIED ROUTES SINGLE JOURNEY

N30500.00



JOURNEY BY MOTORCYCLE (OKADA) PER DROP

N110.20



WATER TRANSPORT: WATER WAY PASSENGER TRANSPORTATION

N900.00

YoY % & MoM %



BUS JOURNEY WITHIN CITY, PER DROP CONSTANT ROUTE

YoY % = 29.90 MoM % = 1.52



BUS JOURNEY INTERCITY, STATE ROUTE, CHARGE PER PERSON

YoY % = 13.70 MoM % = 2.97



AIR FARE CHARGE FOR SPECIFIED ROUTES SINGLE JOURNEY

YoY % = 35.97 MoM % = 22.95



JOURNEY BY MOTORCYCLE (OKADA) PER DROP

YoY % = 17.65 MoM % = 6.76



WATER TRANSPORT: WATER WAY PASSENGER TRANSPORTATION

YoY % = 12.90 MoM % = 2.86

Average Transport Fare by Categories -Anambra State



AUGUST 2020



BUS JOURNEY WITHIN CITY, PER DROP CONSTANT ROUTE

N200.78



BUS JOURNEY INTERCITY, STATE ROUTE, CHARGE PER PERSON

N1850.61



AIR FARE CHARGE FOR SPECIFIED ROUTES SINGLE JOURNEY

N39750.00



JOURNEY BY MOTORCYCLE (OKADA) PER DROP

N142.28



WATER TRANSPORT: WATER WAY PASSENGER TRANSPORTATION

N495.45

JULY 2020



BUS JOURNEY WITHIN CITY, PER DROP CONSTANT ROUTE

N195.40



BUS JOURNEY INTERCITY, STATE ROUTE, CHARGE PER PERSON

N1700.00



AIR FARE CHARGE FOR SPECIFIED ROUTES SINGLE JOURNEY

N38750.00



JOURNEY BY MOTORCYCLE (OKADA) PER DROP

N139.70



WATER TRANSPORT: WATER WAY PASSENGER TRANSPORTATION

N468.60

YoY % & MoM %



BUS JOURNEY WITHIN CITY, PER DROP CONSTANT ROUTE

YoY % = 47.63 MoM % = 2.75



BUS JOURNEY INTERCITY, STATE ROUTE, CHARGE PER PERSON

YoY % = 28.25 MoM % = 8.86



AIR FARE CHARGE FOR SPECIFIED ROUTES SINGLE JOURNEY

YoY % = 18.66 MoM % = 2.58



JOURNEY BY MOTORCYCLE (OKADA) PER DROP

YoY % = 49.77 MoM % = 1.85



WATER TRANSPORT: WATER WAY PASSENGER TRANSPORTATION

YoY % = 28.02 MoM % = 5.73

Average Transport Fare by Categories -Bauchi State



AUGUST 2020



BUS JOURNEY WITHIN CITY, PER DROP CONSTANT ROUTE

N162.41



BUS JOURNEY INTERCITY, STATE ROUTE, CHARGE PER PERSON

N1321.50



AIR FARE CHARGE FOR SPECIFIED ROUTES SINGLE JOURNEY

N38000.00



JOURNEY BY MOTORCYCLE (OKADA) PER DROP

N140.32



WATER TRANSPORT: WATER WAY PASSENGER TRANSPORTATION

N597.54

JULY 2020



BUS JOURNEY WITHIN CITY, PER DROP CONSTANT ROUTE

N145.10



BUS JOURNEY INTERCITY, STATE ROUTE, CHARGE PER PERSON

N1250.20



AIR FARE CHARGE FOR SPECIFIED ROUTES SINGLE JOURNEY

N37000.00



JOURNEY BY MOTORCYCLE (OKADA) PER DROP

N125.35



WATER TRANSPORT: WATER WAY PASSENGER TRANSPORTATION

N524.70

YoY % & MoM %



BUS JOURNEY WITHIN CITY, PER DROP CONSTANT ROUTE

YoY % = 62.41 MoM % = 11.93



BUS JOURNEY INTERCITY, STATE ROUTE, CHARGE PER PERSON

YoY % = 33.89 MoM % = 5.70



AIR FARE CHARGE FOR SPECIFIED ROUTES SINGLE JOURNEY

YoY % = 17.83 MoM % = 2.70



JOURNEY BY MOTORCYCLE (OKADA) PER DROP

YoY % = 57.66 MoM % = 11.94



WATER TRANSPORT: WATER WAY PASSENGER TRANSPORTATION

YoY % = 48.64 MoM % = 13.88

Average Transport Fare by Categories -Bayelsa State



AUGUST 2020



BUS JOURNEY WITHIN CITY, PER DROP CONSTANT ROUTE

N288.67



BUS JOURNEY INTERCITY, STATE ROUTE, CHARGE PER PERSON

N1300.42



AIR FARE CHARGE FOR SPECIFIED ROUTES SINGLE JOURNEY

N39400.00



JOURNEY BY MOTORCYCLE (OKADA) PER DROP

N294.26



WATER TRANSPORT: WATER WAY PASSENGER TRANSPORTATION

N1980.60

JULY 2020



BUS JOURNEY WITHIN CITY, PER DROP CONSTANT ROUTE

N260.50



BUS JOURNEY INTERCITY, STATE ROUTE, CHARGE PER PERSON

N1283.60



AIR FARE CHARGE FOR SPECIFIED ROUTES SINGLE JOURNEY

N37400.00



JOURNEY BY MOTORCYCLE (OKADA) PER DROP

N245.70



WATER TRANSPORT: WATER WAY PASSENGER TRANSPORTATION

N1970.00

YoY % & MoM %



BUS JOURNEY WITHIN CITY, PER DROP CONSTANT ROUTE

YoY % = 45.79 MoM % = 10.81



BUS JOURNEY INTERCITY, STATE ROUTE, CHARGE PER PERSON

YoY % = 30.30 MoM % = 1.31



AIR FARE CHARGE FOR SPECIFIED ROUTES SINGLE JOURNEY

YoY % = 22.74 MoM % = 5.35



JOURNEY BY MOTORCYCLE (OKADA) PER DROP

YoY % = 70.09 MoM % = 19.76



WATER TRANSPORT: WATER WAY PASSENGER TRANSPORTATION

YoY % = 8.23 MoM % = 0.54

Average Transport Fare by Categories

-Benue State



AUGUST 2020



BUS JOURNEY WITHIN CITY, PER DROP CONSTANT ROUTE

N248.32



BUS JOURNEY INTERCITY, STATE ROUTE, CHARGE PER PERSON

N2369.22



AIR FARE CHARGE FOR SPECIFIED ROUTES SINGLE JOURNEY

N39300.00



JOURNEY BY MOTORCYCLE (OKADA) PER DROP

N275.90



WATER TRANSPORT: WATER WAY PASSENGER TRANSPORTATION

N600.00

JULY 2020



BUS JOURNEY WITHIN CITY, PER DROP CONSTANT ROUTE

N200.90



BUS JOURNEY INTERCITY, STATE ROUTE, CHARGE PER PERSON

N2267.20



AIR FARE CHARGE FOR SPECIFIED ROUTES SINGLE JOURNEY

N35300.00



JOURNEY BY MOTORCYCLE (OKADA) PER DROP

N246.20



WATER TRANSPORT: WATER WAY PASSENGER TRANSPORTATION

N534.10

YoY % & MoM %



BUS JOURNEY WITHIN CITY, PER DROP CONSTANT ROUTE

YoY % = 49.59 MoM % = 23.60



BUS JOURNEY INTERCITY, STATE ROUTE, CHARGE PER PERSON

YoY % = 14.46 MoM % = 4.50



AIR FARE CHARGE FOR SPECIFIED ROUTES SINGLE JOURNEY

YoY % = 22.05 MoM % = 11.33



JOURNEY BY MOTORCYCLE (OKADA) PER DROP

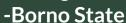
YoY % = 181.53 MoM % = 12.06



WATER TRANSPORT: WATER WAY PASSENGER TRANSPORTATION

YoY % = 25.79 MoM % = 12.34

Average Transport Fare by Categories





AUGUST 2020



BUS JOURNEY WITHIN CITY, **PER DROP CONSTANT ROUTE**

N190.25



BUS JOURNEY INTERCITY, STATE ROUTE. **CHARGE PER PERSON**

N2700.13



AIR FARE CHARGE FOR SPECIFIED ROUTES SINGLE JOURNEY

N40000.00



JOURNEY BY MOTORCYCLE (OKADA) PER DROP

N178.54



WATER TRANSPORT: WATER WAY PASSENGER TRANSPORTATION

N194.95

JULY 2020



BUS JOURNEY WITHIN CITY, **PER DROP CONSTANT ROUTE**

N171.40



BUS JOURNEY INTERCITY, STATE ROUTE, **CHARGE PER PERSON**

N2683.30



AIR FARE CHARGE FOR SPECIFIED ROUTES SINGLE JOURNEY

N38000.00



JOURNEY BY MOTORCYCLE (OKADA) **PER DROP**

N130.00



WATER TRANSPORT: WATER WAY PASSENGER TRANSPORTATION

N139.00

YoY % & MoM %



BUS JOURNEY WITHIN CITY, **PER DROP CONSTANT ROUTE**

YoY % = 19.65 MoM % = 11.00



BUS JOURNEY INTERCITY, STATE ROUTE, **CHARGE PER PERSON**

YoY % = 9.76 MoM % = 0.63



AIR FARE CHARGE FOR SPECIFIED ROUTES SINGLE JOURNEY

YoY % = 28.41 MoM % = 5.26



JOURNEY BY MOTORCYCLE (OKADA) **PER DROP**

YoY % = 78.54 MoM % = 37.34



WATER TRANSPORT: WATER WAY PASSENGER TRANSPORTATION

YoY % = 44.41 MoM % = 40.25

Average Transport Fare by Categories -Cross river State



AUGUST 2020



BUS JOURNEY WITHIN CITY, PER DROP CONSTANT ROUTE

N400.00



BUS JOURNEY INTERCITY, STATE ROUTE, CHARGE PER PERSON

N1700.91



AIR FARE CHARGE FOR SPECIFIED ROUTES SINGLE JOURNEY

N39650.00



JOURNEY BY MOTORCYCLE (OKADA) PER DROP

N210.68



WATER TRANSPORT: WATER WAY PASSENGER TRANSPORTATION

N1300.00

JULY 2020



BUS JOURNEY WITHIN CITY, PER DROP CONSTANT ROUTE

N350.00



BUS JOURNEY INTERCITY, STATE ROUTE, CHARGE PER PERSON

N1497.20



AIR FARE CHARGE FOR SPECIFIED ROUTES SINGLE JOURNEY

N38650.00



JOURNEY BY MOTORCYCLE (OKADA) PER DROP

N188.40



WATER TRANSPORT: WATER WAY PASSENGER TRANSPORTATION

N1150.70

YoY % & MoM %



BUS JOURNEY WITHIN CITY, PER DROP CONSTANT ROUTE

YoY % = 25.00 MoM % = 14.29



BUS JOURNEY INTERCITY, STATE ROUTE, CHARGE PER PERSON

YoY % = 25.07 MoM % = 13.61



AIR FARE CHARGE FOR SPECIFIED ROUTES SINGLE JOURNEY

YoY % = 25.32 MoM % = 2.59



JOURNEY BY MOTORCYCLE (OKADA) PER DROP

YoY % = 75.57 MoM % = 11.83



WATER TRANSPORT: WATER WAY PASSENGER TRANSPORTATION

YoY % = 37.28 MoM % = 12.97

Average Transport Fare by Categories -Delta State



AUGUST 2020



BUS JOURNEY WITHIN CITY, PER DROP CONSTANT ROUTE

N220.46



BUS JOURNEY INTERCITY, STATE ROUTE, CHARGE PER PERSON

N1700.82



AIR FARE CHARGE FOR SPECIFIED ROUTES SINGLE JOURNEY

N38700.00



JOURNEY BY MOTORCYCLE (OKADA) PER DROP

N170.21



WATER TRANSPORT: WATER WAY PASSENGER TRANSPORTATION

N2000.00

JULY 2020



BUS JOURNEY WITHIN CITY, PER DROP CONSTANT ROUTE

N203.60



BUS JOURNEY INTERCITY, STATE ROUTE, CHARGE PER PERSON

N1500.00



AIR FARE CHARGE FOR SPECIFIED ROUTES SINGLE JOURNEY

N38000.00



JOURNEY BY MOTORCYCLE (OKADA) PER DROP

N107.40



WATER TRANSPORT: WATER WAY PASSENGER TRANSPORTATION

N2000.00

YoY % & MoM %



BUS JOURNEY WITHIN CITY, PER DROP CONSTANT ROUTE

YoY % = 42.23 MoM % = 8.28



BUS JOURNEY INTERCITY, STATE ROUTE, CHARGE PER PERSON

YoY % = 38.84 MoM % = 13.39



AIR FARE CHARGE FOR SPECIFIED ROUTES SINGLE JOURNEY

YoY % = 19.81 MoM % = 1.84



JOURNEY BY MOTORCYCLE (OKADA) PER DROP

YoY % = 130.01 MoM % = 58.48



WATER TRANSPORT: WATER WAY PASSENGER TRANSPORTATION

YoY % = 11.11 MoM % = 0.00

Average Transport Fare by Categories -Ebonyi State



AUGUST 2020



BUS JOURNEY WITHIN CITY, PER DROP CONSTANT ROUTE

N250.97



BUS JOURNEY INTERCITY, STATE ROUTE, CHARGE PER PERSON

N1620.41



AIR FARE CHARGE FOR SPECIFIED ROUTES SINGLE JOURNEY

N38600.00



JOURNEY BY MOTORCYCLE (OKADA) PER DROP

N273.10



WATER TRANSPORT: WATER WAY PASSENGER TRANSPORTATION

N300.00

JULY 2020



BUS JOURNEY WITHIN CITY, PER DROP CONSTANT ROUTE

N238.45



BUS JOURNEY INTERCITY, STATE ROUTE, CHARGE PER PERSON

N1469.20



AIR FARE CHARGE FOR SPECIFIED ROUTES SINGLE JOURNEY

N37600.00



JOURNEY BY MOTORCYCLE (OKADA) PER DROP

N220.00



WATER TRANSPORT: WATER WAY PASSENGER TRANSPORTATION

N267.60

YoY % & MoM %



BUS JOURNEY WITHIN CITY, PER DROP CONSTANT ROUTE

YoY % = 35.66 MoM % = 5.25



BUS JOURNEY INTERCITY, STATE ROUTE, CHARGE PER PERSON

YoY % = 28.81 MoM % = 10.29



AIR FARE CHARGE FOR SPECIFIED ROUTES SINGLE JOURNEY

YoY % = 20.06 MoM % = 2.66



JOURNEY BY MOTORCYCLE (OKADA) PER DROP

YoY % = 50.05 MoM % = 24.14



WATER TRANSPORT: WATER WAY PASSENGER TRANSPORTATION

YoY % = -24.05 MoM % = 12.11

Average Transport Fare by Categories -Edo State



AUGUST 2020



BUS JOURNEY WITHIN CITY, PER DROP CONSTANT ROUTE

N293.74



BUS JOURNEY INTERCITY, STATE ROUTE, CHARGE PER PERSON

N1435.21



AIR FARE CHARGE FOR SPECIFIED ROUTES SINGLE JOURNEY

N37500.00



JOURNEY BY MOTORCYCLE (OKADA) PER DROP

N245.00



WATER TRANSPORT: WATER WAY PASSENGER TRANSPORTATION

N1200.00

JULY 2020



BUS JOURNEY WITHIN CITY, PER DROP CONSTANT ROUTE

N208.30



BUS JOURNEY INTERCITY, STATE ROUTE, CHARGE PER PERSON

N1350.00



AIR FARE CHARGE FOR SPECIFIED ROUTES SINGLE JOURNEY

N36500.00



JOURNEY BY MOTORCYCLE (OKADA) PER DROP

N245.00



WATER TRANSPORT: WATER WAY PASSENGER TRANSPORTATION

N1000.00

YoY % & MoM %



BUS JOURNEY WITHIN CITY, PER DROP CONSTANT ROUTE

YoY % = 72.79 MoM % = 41.02



BUS JOURNEY INTERCITY, STATE ROUTE, CHARGE PER PERSON

YoY % = 40.71 MoM % = 6.31



AIR FARE CHARGE FOR SPECIFIED ROUTES SINGLE JOURNEY

YoY % = 19.62 MoM % = 2.74



JOURNEY BY MOTORCYCLE (OKADA) PER DROP

YoY % = 45.83 MoM % = 0.00



WATER TRANSPORT: WATER WAY PASSENGER TRANSPORTATION

YoY % = 30.43 MoM % = 20.00

Average Transport Fare by Categories -Ekiti State



AUGUST 2020



BUS JOURNEY WITHIN CITY, PER DROP CONSTANT ROUTE

N386.67



BUS JOURNEY INTERCITY, STATE ROUTE, CHARGE PER PERSON

N2900.00



AIR FARE CHARGE FOR SPECIFIED ROUTES SINGLE JOURNEY

N37450.00



JOURNEY BY MOTORCYCLE (OKADA) PER DROP

N165.32



WATER TRANSPORT: WATER WAY PASSENGER TRANSPORTATION

N550.00

JULY 2020



BUS JOURNEY WITHIN CITY, PER DROP CONSTANT ROUTE

N348.25



BUS JOURNEY INTERCITY, STATE ROUTE, CHARGE PER PERSON

N2500.00



AIR FARE CHARGE FOR SPECIFIED ROUTES SINGLE JOURNEY

N35450.00



JOURNEY BY MOTORCYCLE (OKADA) PER DROP

N140.00



WATER TRANSPORT: WATER WAY PASSENGER TRANSPORTATION

N550.00

YoY % & MoM %



BUS JOURNEY WITHIN CITY, PER DROP CONSTANT ROUTE

YoY % = 76.56 MoM % = 11.03



BUS JOURNEY INTERCITY, STATE ROUTE, CHARGE PER PERSON

YoY % = 30.93 MoM % = 16.00



AIR FARE CHARGE FOR SPECIFIED ROUTES SINGLE JOURNEY

YoY % = 32.43 MoM % = 5.64



JOURNEY BY MOTORCYCLE (OKADA) PER DROP

YoY % = 99.18 MoM % = 18.09



WATER TRANSPORT: WATER WAY PASSENGER TRANSPORTATION

YoY % = 25.00 MoM % = 0.00

Average Transport Fare by Categories





AUGUST 2020



BUS JOURNEY WITHIN CITY, **PER DROP CONSTANT ROUTE**

N250.60



BUS JOURNEY INTERCITY, STATE ROUTE, **CHARGE PER PERSON**

N1450.10



AIR FARE CHARGE FOR SPECIFIED ROUTES SINGLE JOURNEY

N39700.00



JOURNEY BY MOTORCYCLE (OKADA) PER DROP

N200.00



WATER TRANSPORT: WATER WAY PASSENGER TRANSPORTATION

N688.50

JULY 2020



BUS JOURNEY WITHIN CITY, **PER DROP CONSTANT ROUTE**

N230.50



BUS JOURNEY INTERCITY, STATE ROUTE, **CHARGE PER PERSON**

N1260.00



AIR FARE CHARGE FOR SPECIFIED ROUTES SINGLE JOURNEY

N37700.00



JOURNEY BY MOTORCYCLE (OKADA) **PER DROP**

N195.35



WATER TRANSPORT: WATER WAY PASSENGER TRANSPORTATION

N679.10

YoY % & MoM %



BUS JOURNEY WITHIN CITY, **PER DROP CONSTANT ROUTE**

YoY % = 64.87 MoM % = 8.72



BUS JOURNEY INTERCITY, STATE ROUTE, **CHARGE PER PERSON**

YoY % = 51.53 MoM % = 15.09



AIR FARE CHARGE FOR SPECIFIED ROUTES SINGLE JOURNEY

YoY % = 22.27 MoM % = 5.31



JOURNEY BY MOTORCYCLE (OKADA) **PER DROP**

YoY % = 30.72 MoM % = 2.38



WATER TRANSPORT: WATER WAY PASSENGER TRANSPORTATION

YoY % = 36.34 MoM % = 1.38

Average Transport Fare by Categories -Gombe State



AUGUST 2020



BUS JOURNEY WITHIN CITY, PER DROP CONSTANT ROUTE

N210.63



BUS JOURNEY INTERCITY, STATE ROUTE, CHARGE PER PERSON

N1790.80



AIR FARE CHARGE FOR SPECIFIED ROUTES SINGLE JOURNEY

N37700.00



JOURNEY BY MOTORCYCLE (OKADA) PER DROP

N150.37



WATER TRANSPORT: WATER WAY PASSENGER TRANSPORTATION

N200.00

JULY 2020



BUS JOURNEY WITHIN CITY, PER DROP CONSTANT ROUTE

N194.30



BUS JOURNEY INTERCITY, STATE ROUTE, CHARGE PER PERSON

N1700.00



AIR FARE CHARGE FOR SPECIFIED ROUTES SINGLE JOURNEY

N35700.00



JOURNEY BY MOTORCYCLE (OKADA) PER DROP

N100.00



WATER TRANSPORT: WATER WAY PASSENGER TRANSPORTATION

N199.50

YoY % & MoM %



BUS JOURNEY WITHIN CITY, PER DROP CONSTANT ROUTE

YoY % = 42.32 MoM % = 8.40



BUS JOURNEY INTERCITY, STATE ROUTE, CHARGE PER PERSON

YoY % = 14.79 MoM % = 5.34



AIR FARE CHARGE FOR SPECIFIED ROUTES SINGLE JOURNEY

YoY % = 43.35 MoM % = 5.60



JOURNEY BY MOTORCYCLE (OKADA) PER DROP

YoY % = 87.96 MoM % = 50.37



WATER TRANSPORT: WATER WAY PASSENGER TRANSPORTATION

YoY % = 9.29 MoM % = 0.25

Average Transport Fare by Categories -Imo State



AUGUST 2020



BUS JOURNEY WITHIN CITY, PER DROP CONSTANT ROUTE

N230.14



BUS JOURNEY INTERCITY, STATE ROUTE, CHARGE PER PERSON

N2050.20



AIR FARE CHARGE FOR SPECIFIED ROUTES SINGLE JOURNEY

N38700.00



JOURNEY BY MOTORCYCLE (OKADA) PER DROP

N294.80



WATER TRANSPORT: WATER WAY PASSENGER TRANSPORTATION

N600.00

JULY 2020



BUS JOURNEY WITHIN CITY, PER DROP CONSTANT ROUTE

N197.40



BUS JOURNEY INTERCITY, STATE ROUTE, CHARGE PER PERSON

N1996.00



AIR FARE CHARGE FOR SPECIFIED ROUTES SINGLE JOURNEY

N37000.00



JOURNEY BY MOTORCYCLE (OKADA) PER DROP

N223.40



WATER TRANSPORT: WATER WAY PASSENGER TRANSPORTATION

N580.00

YoY % & MoM %



BUS JOURNEY WITHIN CITY, PER DROP CONSTANT ROUTE

YoY % = 53.43 MoM % = 16.59



BUS JOURNEY INTERCITY, STATE ROUTE, CHARGE PER PERSON

YoY % = 32.27 MoM % = 2.72



AIR FARE CHARGE FOR SPECIFIED ROUTES SINGLE JOURNEY

YoY % = 19.08 MoM % = 4.59



JOURNEY BY MOTORCYCLE (OKADA) PER DROP

YoY % = 78.67 MoM % = 31.96



WATER TRANSPORT: WATER WAY PASSENGER TRANSPORTATION

YoY % = 37.93 MoM % = 3.45

Average Transport Fare by Categories -Jigawa State



AUGUST 2020



BUS JOURNEY WITHIN CITY, PER DROP CONSTANT ROUTE

N280.76



BUS JOURNEY INTERCITY, STATE ROUTE, CHARGE PER PERSON

N1846.10



AIR FARE CHARGE FOR SPECIFIED ROUTES SINGLE JOURNEY

N38500.00



JOURNEY BY MOTORCYCLE (OKADA) PER DROP

N150.00



WATER TRANSPORT: WATER WAY PASSENGER TRANSPORTATION

N740.50

JULY 2020



BUS JOURNEY WITHIN CITY, PER DROP CONSTANT ROUTE

N220.00



BUS JOURNEY INTERCITY, STATE ROUTE, CHARGE PER PERSON

N1670.00



AIR FARE CHARGE FOR SPECIFIED ROUTES SINGLE JOURNEY

N38500.00



JOURNEY BY MOTORCYCLE (OKADA) PER DROP

N109.70



WATER TRANSPORT: WATER WAY PASSENGER TRANSPORTATION

N640.00

YoY % & MoM %



BUS JOURNEY WITHIN CITY, PER DROP CONSTANT ROUTE

YoY % = 88.43 MoM % = 27.62



BUS JOURNEY INTERCITY, STATE ROUTE, CHARGE PER PERSON

YoY % = 33.29 MoM % = 10.54



AIR FARE CHARGE FOR SPECIFIED ROUTES SINGLE JOURNEY

YoY % = 9.22 MoM % = 0.00



JOURNEY BY MOTORCYCLE (OKADA) PER DROP

YoY % = 154.24 MoM % = 36.74



WATER TRANSPORT: WATER WAY PASSENGER TRANSPORTATION

YoY % = 46.63 MoM % = 15.70

Average Transport Fare by Categories -Kaduna State



AUGUST 2020



BUS JOURNEY WITHIN CITY, PER DROP CONSTANT ROUTE

N283.84



BUS JOURNEY INTERCITY, STATE ROUTE, CHARGE PER PERSON

N1970.12



AIR FARE CHARGE FOR SPECIFIED ROUTES SINGLE JOURNEY

N38500.00



JOURNEY BY MOTORCYCLE (OKADA) PER DROP

N125.10



WATER TRANSPORT: WATER WAY PASSENGER TRANSPORTATION

N355.30

JULY 2020



BUS JOURNEY WITHIN CITY, PER DROP CONSTANT ROUTE

N218.40



BUS JOURNEY INTERCITY, STATE ROUTE, CHARGE PER PERSON

N1550.00



AIR FARE CHARGE FOR SPECIFIED ROUTES SINGLE JOURNEY

N37500.00



JOURNEY BY MOTORCYCLE (OKADA) PER DROP

N100.00



WATER TRANSPORT: WATER WAY PASSENGER TRANSPORTATION

N338.50

YoY % & MoM %



BUS JOURNEY WITHIN CITY, PER DROP CONSTANT ROUTE

YoY % = 59.46 MoM % = 29.96



BUS JOURNEY INTERCITY, STATE ROUTE, CHARGE PER PERSON

YoY % = 45.40 MoM % = 27.10



AIR FARE CHARGE FOR SPECIFIED ROUTES SINGLE JOURNEY

YoY % = 18.90 MoM % = 2.67



JOURNEY BY MOTORCYCLE (OKADA) PER DROP

YoY % = 47.18 MoM % = 25.10



WATER TRANSPORT: WATER WAY PASSENGER TRANSPORTATION

YoY % = 12.79 MoM % = 4.96

Average Transport Fare by Categories -Kano State



AUGUST 2020



BUS JOURNEY WITHIN CITY, PER DROP CONSTANT ROUTE

N283.56



BUS JOURNEY INTERCITY, STATE ROUTE, CHARGE PER PERSON

N1670.24



AIR FARE CHARGE FOR SPECIFIED ROUTES SINGLE JOURNEY

N38500.00



JOURNEY BY MOTORCYCLE (OKADA) PER DROP

N187.41



WATER TRANSPORT: WATER WAY PASSENGER TRANSPORTATION

N492.17

JULY 2020



BUS JOURNEY WITHIN CITY, PER DROP CONSTANT ROUTE

N204.30



BUS JOURNEY INTERCITY, STATE ROUTE, CHARGE PER PERSON

N1260.00



AIR FARE CHARGE FOR SPECIFIED ROUTES SINGLE JOURNEY

N35500.00



JOURNEY BY MOTORCYCLE (OKADA) PER DROP

N100.00



WATER TRANSPORT: WATER WAY PASSENGER TRANSPORTATION

N462.10

YoY % & MoM %



BUS JOURNEY WITHIN CITY, PER DROP CONSTANT ROUTE

YoY % = 41.78 MoM % = 38.80



BUS JOURNEY INTERCITY, STATE ROUTE, CHARGE PER PERSON

YoY % = 59.07 MoM % = 32.56



AIR FARE CHARGE FOR SPECIFIED ROUTES SINGLE JOURNEY

YoY % = 52.17 MoM % = 8.45



JOURNEY BY MOTORCYCLE (OKADA) PER DROP

YoY % = 140.27 MoM % = 87.41



WATER TRANSPORT: WATER WAY PASSENGER TRANSPORTATION

YoY % = 51.44 MoM % = 6.51

Average Transport Fare by Categories -Katsina State



AUGUST 2020



BUS JOURNEY WITHIN CITY, PER DROP CONSTANT ROUTE

N289.79



BUS JOURNEY INTERCITY, STATE ROUTE, CHARGE PER PERSON

N2140.36



AIR FARE CHARGE FOR SPECIFIED ROUTES SINGLE JOURNEY

N39000.00



JOURNEY BY MOTORCYCLE (OKADA) PER DROP

N97.40



WATER TRANSPORT: WATER WAY PASSENGER TRANSPORTATION

N546.25

JULY 2020



BUS JOURNEY WITHIN CITY, PER DROP CONSTANT ROUTE

N268.90



BUS JOURNEY INTERCITY, STATE ROUTE, CHARGE PER PERSON

N2000.00



AIR FARE CHARGE FOR SPECIFIED ROUTES SINGLE JOURNEY

N35000.00



JOURNEY BY MOTORCYCLE (OKADA) PER DROP

N85.10



WATER TRANSPORT: WATER WAY PASSENGER TRANSPORTATION

N500.00

YoY % & MoM %



BUS JOURNEY WITHIN CITY, PER DROP CONSTANT ROUTE

YoY % = 46.36 MoM % = 7.77



BUS JOURNEY INTERCITY, STATE ROUTE, CHARGE PER PERSON

YoY % = 20.58 MoM % = 7.02



AIR FARE CHARGE FOR SPECIFIED ROUTES SINGLE JOURNEY

YoY % = 59.25 MoM % = 11.43



JOURNEY BY MOTORCYCLE (OKADA) PER DROP

YoY % = 57.10 MoM % = 14.45



WATER TRANSPORT: WATER WAY PASSENGER TRANSPORTATION

YoY % = 31.63 MoM % = 9.25

Average Transport Fare by Categories -Kebbi State



AUGUST 2020



BUS JOURNEY WITHIN CITY, PER DROP CONSTANT ROUTE

N180.18



BUS JOURNEY INTERCITY, STATE ROUTE, CHARGE PER PERSON

N2173.20



AIR FARE CHARGE FOR SPECIFIED ROUTES SINGLE JOURNEY

N38400.00



JOURNEY BY MOTORCYCLE (OKADA) PER DROP

N100.25



WATER TRANSPORT: WATER WAY PASSENGER TRANSPORTATION

N299.17

JULY 2020



BUS JOURNEY WITHIN CITY, PER DROP CONSTANT ROUTE

N170.20



BUS JOURNEY INTERCITY, STATE ROUTE, CHARGE PER PERSON

N2030.00



AIR FARE CHARGE FOR SPECIFIED ROUTES SINGLE JOURNEY

N35400.00



JOURNEY BY MOTORCYCLE (OKADA) PER DROP

N97.50



WATER TRANSPORT: WATER WAY PASSENGER TRANSPORTATION

N286.20

YoY % & MoM %



BUS JOURNEY WITHIN CITY, PER DROP CONSTANT ROUTE

YoY % = -29.34 MoM % = 5.86



BUS JOURNEY INTERCITY, STATE ROUTE, CHARGE PER PERSON

YoY % = 27.84 MoM % = 7.05



AIR FARE CHARGE FOR SPECIFIED ROUTES SINGLE JOURNEY

YoY % = 22.49 MoM % = 8.47



JOURNEY BY MOTORCYCLE (OKADA) PER DROP

YoY % = 59.13 MoM % = 2.82



WATER TRANSPORT: WATER WAY PASSENGER TRANSPORTATION

YoY % = 32.96 MoM % = 4.53

Average Transport Fare by Categories -Kogi State



AUGUST 2020



BUS JOURNEY WITHIN CITY, PER DROP CONSTANT ROUTE

N300.27



BUS JOURNEY INTERCITY, STATE ROUTE, CHARGE PER PERSON

N2756.32



AIR FARE CHARGE FOR SPECIFIED ROUTES SINGLE JOURNEY

N38250.00



JOURNEY BY MOTORCYCLE (OKADA) PER DROP

N300.54



WATER TRANSPORT: WATER WAY PASSENGER TRANSPORTATION

N698.24

JULY 2020



BUS JOURNEY WITHIN CITY, PER DROP CONSTANT ROUTE

N270.30



BUS JOURNEY INTERCITY, STATE ROUTE, CHARGE PER PERSON

N2245.00



AIR FARE CHARGE FOR SPECIFIED ROUTES SINGLE JOURNEY

N35250.00



JOURNEY BY MOTORCYCLE (OKADA) PER DROP

N289.60



WATER TRANSPORT: WATER WAY PASSENGER TRANSPORTATION

N657.70

YoY % & MoM %



BUS JOURNEY WITHIN CITY, PER DROP CONSTANT ROUTE

YoY % = 50.14 MoM % = 11.09



BUS JOURNEY INTERCITY, STATE ROUTE, CHARGE PER PERSON

YoY % = 38.51 MoM % = 22.78



AIR FARE CHARGE FOR SPECIFIED ROUTES SINGLE JOURNEY

YoY % = 22.60 MoM % = 8.51



JOURNEY BY MOTORCYCLE (OKADA) PER DROP

YoY % = 62.45 MoM % = 3.78



WATER TRANSPORT: WATER WAY PASSENGER TRANSPORTATION

YoY % = 34.28 MoM % = 6.16

Average Transport Fare by Categories-Kwara State



AUGUST 2020



BUS JOURNEY WITHIN CITY, PER DROP CONSTANT ROUTE

N210.28



BUS JOURNEY INTERCITY, STATE ROUTE, CHARGE PER PERSON

N1957.80



AIR FARE CHARGE FOR SPECIFIED ROUTES SINGLE JOURNEY

N38500.00



JOURNEY BY MOTORCYCLE (OKADA) PER DROP

N287.48



WATER TRANSPORT: WATER WAY PASSENGER TRANSPORTATION

N755.64

JULY 2020



BUS JOURNEY WITHIN CITY, PER DROP CONSTANT ROUTE

N197.20



BUS JOURNEY INTERCITY, STATE ROUTE, CHARGE PER PERSON

N1884.50



AIR FARE CHARGE FOR SPECIFIED ROUTES SINGLE JOURNEY

N36500.00



JOURNEY BY MOTORCYCLE (OKADA) PER DROP

N235.10



WATER TRANSPORT: WATER WAY PASSENGER TRANSPORTATION

N700.00

YoY % & MoM %



BUS JOURNEY WITHIN CITY, PER DROP CONSTANT ROUTE

YoY % = 37.44 MoM % = 6.63



BUS JOURNEY INTERCITY, STATE ROUTE, CHARGE PER PERSON

YoY % = 7.10 MoM % = 3.89



AIR FARE CHARGE FOR SPECIFIED ROUTES SINGLE JOURNEY

YoY % = 9.38 MoM % = 5.48



JOURNEY BY MOTORCYCLE (OKADA) PER DROP

YoY % = 69.11 MoM % = 22.28



WATER TRANSPORT: WATER WAY PASSENGER TRANSPORTATION

YoY % = 28.07 MoM % = 7.95

Average Transport Fare by Categories -Lagos State



AUGUST 2020



BUS JOURNEY WITHIN CITY, PER DROP CONSTANT ROUTE

N376.82



BUS JOURNEY INTERCITY, STATE ROUTE, CHARGE PER PERSON

N2943.27



AIR FARE CHARGE FOR SPECIFIED ROUTES SINGLE JOURNEY

N40600.00



JOURNEY BY MOTORCYCLE (OKADA) PER DROP

N300.00



WATER TRANSPORT: WATER WAY PASSENGER TRANSPORTATION

N675.68

JULY 2020



BUS JOURNEY WITHIN CITY, PER DROP CONSTANT ROUTE

N348.00



BUS JOURNEY INTERCITY, STATE ROUTE, CHARGE PER PERSON

N2549.00



AIR FARE CHARGE FOR SPECIFIED ROUTES SINGLE JOURNEY

N39600.00



JOURNEY BY MOTORCYCLE (OKADA) PER DROP

N255.00



WATER TRANSPORT: WATER WAY PASSENGER TRANSPORTATION

N600.00

YoY % & MoM %



BUS JOURNEY WITHIN CITY, PER DROP CONSTANT ROUTE

YoY % = 52.56 MoM % = 8.28



BUS JOURNEY INTERCITY, STATE ROUTE, CHARGE PER PERSON

YoY % = 29.66 MoM % = 15.47



AIR FARE CHARGE FOR SPECIFIED ROUTES SINGLE JOURNEY

YoY % = 21.59 MoM % = 2.53



JOURNEY BY MOTORCYCLE (OKADA) PER DROP

YoY % = 71.43 MoM % = 17.65



WATER TRANSPORT: WATER WAY PASSENGER TRANSPORTATION

YoY % = 40.77 MoM % = 12.61

Average Transport Fare by Categories -Nasarawa State



AUGUST 2020



BUS JOURNEY WITHIN CITY, PER DROP CONSTANT ROUTE

N386.15



BUS JOURNEY INTERCITY, STATE ROUTE, CHARGE PER PERSON

N1973.30



AIR FARE CHARGE FOR SPECIFIED ROUTES SINGLE JOURNEY

N37600.00



JOURNEY BY MOTORCYCLE (OKADA) PER DROP

N184.83



WATER TRANSPORT: WATER WAY PASSENGER TRANSPORTATION

N523.24

JULY 2020



BUS JOURNEY WITHIN CITY, PER DROP CONSTANT ROUTE

N358.20



BUS JOURNEY INTERCITY, STATE ROUTE, CHARGE PER PERSON

N1860.00



AIR FARE CHARGE FOR SPECIFIED ROUTES SINGLE JOURNEY

N35600.00



JOURNEY BY MOTORCYCLE (OKADA) PER DROP

N175.30



WATER TRANSPORT: WATER WAY PASSENGER TRANSPORTATION

N500.00

YoY % & MoM %



BUS JOURNEY WITHIN CITY, PER DROP CONSTANT ROUTE

YoY % = 64.32 MoM % = 7.80



BUS JOURNEY INTERCITY, STATE ROUTE, CHARGE PER PERSON

YoY % = 30.68 MoM % = 6.09



AIR FARE CHARGE FOR SPECIFIED ROUTES SINGLE JOURNEY

YoY % = 48.62 MoM % = 5.62



JOURNEY BY MOTORCYCLE (OKADA) PER DROP

YoY % = 38.97 MoM % = 5.44



WATER TRANSPORT: WATER WAY PASSENGER TRANSPORTATION

YoY % = 31.80 MoM % = 4.65

Average Transport Fare by Categories -Niger State



AUGUST 2020



BUS JOURNEY WITHIN CITY, PER DROP CONSTANT ROUTE

N273.28



BUS JOURNEY INTERCITY, STATE ROUTE, CHARGE PER PERSON

N1942.11



AIR FARE CHARGE FOR SPECIFIED ROUTES SINGLE JOURNEY

N38500.00



JOURNEY BY MOTORCYCLE (OKADA) PER DROP

N134.75



WATER TRANSPORT: WATER WAY PASSENGER TRANSPORTATION

N291.78

JULY 2020



BUS JOURNEY WITHIN CITY, PER DROP CONSTANT ROUTE

N230.00



BUS JOURNEY INTERCITY, STATE ROUTE, CHARGE PER PERSON

N1875.00



AIR FARE CHARGE FOR SPECIFIED ROUTES SINGLE JOURNEY

N38500.00



JOURNEY BY MOTORCYCLE (OKADA) PER DROP

N123.00



WATER TRANSPORT: WATER WAY PASSENGER TRANSPORTATION

N264.20

YoY % & MoM %



BUS JOURNEY WITHIN CITY, PER DROP CONSTANT ROUTE

YoY % = 74.06 MoM % = 18.82



BUS JOURNEY INTERCITY, STATE ROUTE, CHARGE PER PERSON

YoY % = 26.94 MoM % = 3.58



AIR FARE CHARGE FOR SPECIFIED ROUTES SINGLE JOURNEY

YoY % = 26.64 MoM % = 0.00



JOURNEY BY MOTORCYCLE (OKADA) PER DROP

YoY % = 68.44 MoM % = 9.55



WATER TRANSPORT: WATER WAY PASSENGER TRANSPORTATION

YoY % = 45.89 MoM % = 10.44

Average Transport Fare by Categories -Ogun State



AUGUST 2020



BUS JOURNEY WITHIN CITY, PER DROP CONSTANT ROUTE

N285.30



BUS JOURNEY INTERCITY, STATE ROUTE, CHARGE PER PERSON

N1731.10



AIR FARE CHARGE FOR SPECIFIED ROUTES SINGLE JOURNEY

N37600.00



JOURNEY BY MOTORCYCLE (OKADA) PER DROP

N250.67



WATER TRANSPORT: WATER WAY PASSENGER TRANSPORTATION

N950.00

JULY 2020



BUS JOURNEY WITHIN CITY, PER DROP CONSTANT ROUTE

N200.00



BUS JOURNEY INTERCITY, STATE ROUTE, CHARGE PER PERSON

N1320.00



AIR FARE CHARGE FOR SPECIFIED ROUTES SINGLE JOURNEY

N37000.00



JOURNEY BY MOTORCYCLE (OKADA) PER DROP

N245.00



WATER TRANSPORT: WATER WAY PASSENGER TRANSPORTATION

N899.20

YoY % & MoM %



BUS JOURNEY WITHIN CITY, PER DROP CONSTANT ROUTE

YoY % = 76.11 MoM % = 42.65



BUS JOURNEY INTERCITY, STATE ROUTE, CHARGE PER PERSON

YoY % = 50.53 MoM % = 31.14



AIR FARE CHARGE FOR SPECIFIED ROUTES SINGLE JOURNEY

YoY % = 22.88 MoM % = 1.62



JOURNEY BY MOTORCYCLE (OKADA) PER DROP

YoY % = 31.93 MoM % = 2.31



WATER TRANSPORT: WATER WAY PASSENGER TRANSPORTATION

YoY % = 18.01 MoM % = 5.65

Average Transport Fare by Categories -Ondo State



AUGUST 2020



BUS JOURNEY WITHIN CITY, PER DROP CONSTANT ROUTE

N294.25



BUS JOURNEY INTERCITY, STATE ROUTE, CHARGE PER PERSON

N2271.28



AIR FARE CHARGE FOR SPECIFIED ROUTES SINGLE JOURNEY

N37600.00



JOURNEY BY MOTORCYCLE (OKADA) PER DROP

N293.14



WATER TRANSPORT: WATER WAY PASSENGER TRANSPORTATION

N768.80

JULY 2020



BUS JOURNEY WITHIN CITY, PER DROP CONSTANT ROUTE

N267.00



BUS JOURNEY INTERCITY, STATE ROUTE, CHARGE PER PERSON

N2239.20



AIR FARE CHARGE FOR SPECIFIED ROUTES SINGLE JOURNEY

N36000.00



JOURNEY BY MOTORCYCLE (OKADA) PER DROP

N258.30



WATER TRANSPORT: WATER WAY PASSENGER TRANSPORTATION

N768.40

YoY % & MoM %



BUS JOURNEY WITHIN CITY, PER DROP CONSTANT ROUTE

YoY % = 75.15 MoM % = 10.21



BUS JOURNEY INTERCITY, STATE ROUTE, CHARGE PER PERSON

YoY % = 24.41 MoM % = 1.43



AIR FARE CHARGE FOR SPECIFIED ROUTES SINGLE JOURNEY

YoY % = 16.12 MoM % = 4.44



JOURNEY BY MOTORCYCLE (OKADA) PER DROP

YoY % = 50.33 MoM % = 13.49



WATER TRANSPORT: WATER WAY PASSENGER TRANSPORTATION

YoY % = 24.00 MoM % = 0.05

Average Transport Fare by Categories-Osun State



AUGUST 2020



BUS JOURNEY WITHIN CITY, PER DROP CONSTANT ROUTE

N250.79



BUS JOURNEY INTERCITY, STATE ROUTE, CHARGE PER PERSON

N1440.83



AIR FARE CHARGE FOR SPECIFIED ROUTES SINGLE JOURNEY

N37700.00



JOURNEY BY MOTORCYCLE (OKADA) PER DROP

N200.45



WATER TRANSPORT: WATER WAY PASSENGER TRANSPORTATION

N582.69

JULY 2020



BUS JOURNEY WITHIN CITY, PER DROP CONSTANT ROUTE

N200.00



BUS JOURNEY INTERCITY, STATE ROUTE, CHARGE PER PERSON

N1320.50



AIR FARE CHARGE FOR SPECIFIED ROUTES SINGLE JOURNEY

N35700.00



JOURNEY BY MOTORCYCLE (OKADA) PER DROP

N197.65



WATER TRANSPORT: WATER WAY PASSENGER TRANSPORTATION

N573.10

YoY % & MoM %



BUS JOURNEY WITHIN CITY, PER DROP CONSTANT ROUTE

YoY % = 54.81 MoM % = 25.40



BUS JOURNEY INTERCITY, STATE ROUTE, CHARGE PER PERSON

YoY % = 30.98 MoM % = 9.11



AIR FARE CHARGE FOR SPECIFIED ROUTES SINGLE JOURNEY

YoY % = 49.69 MoM % = 5.60



JOURNEY BY MOTORCYCLE (OKADA) PER DROP

YoY % =21.48 MoM % = 1.42



WATER TRANSPORT: WATER WAY PASSENGER TRANSPORTATION

YoY % = 26.67 MoM % = 1.67

Average Transport Fare by Categories -Oyo State



AUGUST 2020



BUS JOURNEY WITHIN CITY, PER DROP CONSTANT ROUTE

N320.10



BUS JOURNEY INTERCITY, STATE ROUTE, CHARGE PER PERSON

N2200.47



AIR FARE CHARGE FOR SPECIFIED ROUTES SINGLE JOURNEY

N38765.00



JOURNEY BY MOTORCYCLE (OKADA) PER DROP

N159.81



WATER TRANSPORT: WATER WAY PASSENGER TRANSPORTATION

N582.43

JULY 2020



BUS JOURNEY WITHIN CITY, PER DROP CONSTANT ROUTE

N284.20



BUS JOURNEY INTERCITY, STATE ROUTE, CHARGE PER PERSON

N1950.00



AIR FARE CHARGE FOR SPECIFIED ROUTES SINGLE JOURNEY

N35765.00



JOURNEY BY MOTORCYCLE (OKADA) PER DROP

N140.00



WATER TRANSPORT: WATER WAY PASSENGER TRANSPORTATION

N562.10

YoY % & MoM %



BUS JOURNEY WITHIN CITY, PER DROP CONSTANT ROUTE

YoY % = 73.03 MoM % = 12.63



BUS JOURNEY INTERCITY, STATE ROUTE, CHARGE PER PERSON

YoY % = 41.06 MoM % = 12.84



AIR FARE CHARGE FOR SPECIFIED ROUTES SINGLE JOURNEY

YoY % = 53.83 MoM % = 8.39



JOURNEY BY MOTORCYCLE (OKADA) PER DROP

YoY % = 113.08 MoM % = 14.15



WATER TRANSPORT: WATER WAY PASSENGER TRANSPORTATION

YoY % = 28.01 MoM % = 3.62

Average Transport Fare by Categories -Plateau State



AUGUST 2020



BUS JOURNEY WITHIN CITY, PER DROP CONSTANT ROUTE

N310.97



BUS JOURNEY INTERCITY, STATE ROUTE, CHARGE PER PERSON

N2835.20



AIR FARE CHARGE FOR SPECIFIED ROUTES SINGLE JOURNEY

N37900.00



JOURNEY BY MOTORCYCLE (OKADA) PER DROP

N194.20



WATER TRANSPORT: WATER WAY PASSENGER TRANSPORTATION

N500.00

JULY 2020



BUS JOURNEY WITHIN CITY, PER DROP CONSTANT ROUTE

N284.90



BUS JOURNEY INTERCITY, STATE ROUTE, CHARGE PER PERSON

N2573.00



AIR FARE CHARGE FOR SPECIFIED ROUTES SINGLE JOURNEY

N37900.00



JOURNEY BY MOTORCYCLE (OKADA) PER DROP

N168.60



WATER TRANSPORT: WATER WAY PASSENGER TRANSPORTATION

N472.10

YoY % & MoM %



BUS JOURNEY WITHIN CITY, PER DROP CONSTANT ROUTE

YoY % = 69.93 MoM % = 9.15



BUS JOURNEY INTERCITY, STATE ROUTE, CHARGE PER PERSON

YoY % = 27.14 MoM % = 10.19



AIR FARE CHARGE FOR SPECIFIED ROUTES SINGLE JOURNEY

YoY % = 36.33 MoM % = 0.00



JOURNEY BY MOTORCYCLE (OKADA) PER DROP

YoY % = 128.47 MoM % = 15.18



WATER TRANSPORT: WATER WAY PASSENGER TRANSPORTATION

YoY % = 53.85 MoM % = 5.91

Average Transport Fare by Categories -Rivers State



AUGUST 2020



BUS JOURNEY WITHIN CITY, PER DROP CONSTANT ROUTE

N182.40



BUS JOURNEY INTERCITY, STATE ROUTE, CHARGE PER PERSON

N1865.12



AIR FARE CHARGE FOR SPECIFIED ROUTES SINGLE JOURNEY

N39700.00



JOURNEY BY MOTORCYCLE (OKADA) PER DROP

N300.48



WATER TRANSPORT: WATER WAY PASSENGER TRANSPORTATION

N2005.61

JULY 2020



BUS JOURNEY WITHIN CITY, PER DROP CONSTANT ROUTE

N170.00



BUS JOURNEY INTERCITY, STATE ROUTE, CHARGE PER PERSON

N1800.00



AIR FARE CHARGE FOR SPECIFIED ROUTES SINGLE JOURNEY

N39000.00



JOURNEY BY MOTORCYCLE (OKADA) PER DROP

N294.20



WATER TRANSPORT: WATER WAY PASSENGER TRANSPORTATION

N1941.00

YoY % & MoM %



BUS JOURNEY WITHIN CITY, PER DROP CONSTANT ROUTE

YoY % = 23.24 MoM % = 7.29



BUS JOURNEY INTERCITY, STATE ROUTE, CHARGE PER PERSON

YoY % = 22.71 MoM % = 3.62



AIR FARE CHARGE FOR SPECIFIED ROUTES SINGLE JOURNEY

YoY % = 12.94 MoM % = 1.79



JOURNEY BY MOTORCYCLE (OKADA) PER DROP

YoY % = 50.24 MoM % = 2.13



WATER TRANSPORT: WATER WAY PASSENGER TRANSPORTATION

YoY % = 12.05 MoM % = 3.33

Average Transport Fare by Categories -Sokoto State



AUGUST 2020



BUS JOURNEY WITHIN CITY, PER DROP CONSTANT ROUTE

N221.05



BUS JOURNEY INTERCITY, STATE ROUTE, CHARGE PER PERSON

N2953.27



AIR FARE CHARGE FOR SPECIFIED ROUTES SINGLE JOURNEY

N38500.00



JOURNEY BY MOTORCYCLE (OKADA) PER DROP

N120.55



WATER TRANSPORT: WATER WAY PASSENGER TRANSPORTATION

N500.00

JULY 2020



BUS JOURNEY WITHIN CITY, PER DROP CONSTANT ROUTE

N194.00



BUS JOURNEY INTERCITY, STATE ROUTE, CHARGE PER PERSON

N2734.00



AIR FARE CHARGE FOR SPECIFIED ROUTES SINGLE JOURNEY

N32500.00



JOURNEY BY MOTORCYCLE (OKADA) PER DROP

N108.70



WATER TRANSPORT: WATER WAY PASSENGER TRANSPORTATION

N500.00

YoY % & MoM %



BUS JOURNEY WITHIN CITY, PER DROP CONSTANT ROUTE

YoY % = 60.18 MoM % = 13.94



BUS JOURNEY INTERCITY, STATE ROUTE, CHARGE PER PERSON

YoY % = 57.93 MoM % = 8.02



AIR FARE CHARGE FOR SPECIFIED ROUTES SINGLE JOURNEY

YoY % = 53.39 MoM % = 18.46



JOURNEY BY MOTORCYCLE (OKADA) PER DROP

YoY % = 33.94 MoM % = 10.90



WATER TRANSPORT: WATER WAY PASSENGER TRANSPORTATION

YoY % = 21.95 MoM % = 0.00

Average Transport Fare by Categories -Taraba State



AUGUST 2020



BUS JOURNEY WITHIN CITY, PER DROP CONSTANT ROUTE

N310.65



BUS JOURNEY INTERCITY, STATE ROUTE, CHARGE PER PERSON

N2075.49



AIR FARE CHARGE FOR SPECIFIED ROUTES SINGLE JOURNEY

N38000.00



JOURNEY BY MOTORCYCLE (OKADA) PER DROP

N233.20



WATER TRANSPORT: WATER WAY PASSENGER TRANSPORTATION

N390.81

JULY 2020



BUS JOURNEY WITHIN CITY, PER DROP CONSTANT ROUTE

N294.10



BUS JOURNEY INTERCITY, STATE ROUTE, CHARGE PER PERSON

N2000.00



AIR FARE CHARGE FOR SPECIFIED ROUTES SINGLE JOURNEY

N36000.00



JOURNEY BY MOTORCYCLE (OKADA) PER DROP

N210.00



WATER TRANSPORT: WATER WAY PASSENGER TRANSPORTATION

N345.00

YoY % & MoM %



BUS JOURNEY WITHIN CITY, PER DROP CONSTANT ROUTE

YoY % = 51.54 MoM % = 5.63



BUS JOURNEY INTERCITY, STATE ROUTE, CHARGE PER PERSON

YoY % = 19.97 MoM % = 3.77



AIR FARE CHARGE FOR SPECIFIED ROUTES SINGLE JOURNEY

YoY % = 45.59 MoM % = 5.56



JOURNEY BY MOTORCYCLE (OKADA) PER DROP

YoY % = 33.26 MoM % = 11.05



WATER TRANSPORT: WATER WAY PASSENGER TRANSPORTATION

YoY % = 14.27 MoM % = 13.28

Average Transport Fare by Categories -Yobe State



AUGUST 2020



BUS JOURNEY WITHIN CITY, PER DROP CONSTANT ROUTE

N283.19



BUS JOURNEY INTERCITY, STATE ROUTE, CHARGE PER PERSON

N1760.55



AIR FARE CHARGE FOR SPECIFIED ROUTES SINGLE JOURNEY

N37900.00



JOURNEY BY MOTORCYCLE (OKADA) PER DROP

N291.34



WATER TRANSPORT: WATER WAY PASSENGER TRANSPORTATION

N400.00

JULY 2020



BUS JOURNEY WITHIN CITY, PER DROP CONSTANT ROUTE

N245.00



BUS JOURNEY INTERCITY, STATE ROUTE, CHARGE PER PERSON

N1550.00



AIR FARE CHARGE FOR SPECIFIED ROUTES SINGLE JOURNEY

N37200.00



JOURNEY BY MOTORCYCLE (OKADA) PER DROP

N264.00



WATER TRANSPORT: WATER WAY PASSENGER TRANSPORTATION

N400.00

YoY % & MoM %



BUS JOURNEY WITHIN CITY, PER DROP CONSTANT ROUTE

YoY % = 83.89 MoM % = 15.59



BUS JOURNEY INTERCITY, STATE ROUTE, CHARGE PER PERSON

YoY % = 60.05 MoM % = 13.58



AIR FARE CHARGE FOR SPECIFIED ROUTES SINGLE JOURNEY

YoY % = 25.70 MoM % = 1.88



JOURNEY BY MOTORCYCLE (OKADA) PER DROP

YoY % = 87.96 MoM % = 10.36



WATER TRANSPORT: WATER WAY PASSENGER TRANSPORTATION

YoY % = 33.33 MoM % = 0.00

Average Transport Fare by Categories -Zamfara State



AUGUST 2020



BUS JOURNEY WITHIN CITY, PER DROP CONSTANT ROUTE

N550.10



BUS JOURNEY INTERCITY, STATE ROUTE, CHARGE PER PERSON

N1500.58



AIR FARE CHARGE FOR SPECIFIED ROUTES SINGLE JOURNEY

N38500.00



JOURNEY BY MOTORCYCLE (OKADA) PER DROP

N136.30



WATER TRANSPORT: WATER WAY PASSENGER TRANSPORTATION

N428.29

JULY 2020



BUS JOURNEY WITHIN CITY, PER DROP CONSTANT ROUTE

N500.40



BUS JOURNEY INTERCITY, STATE ROUTE, CHARGE PER PERSON

N1395.00



AIR FARE CHARGE FOR SPECIFIED ROUTES SINGLE JOURNEY

N36500.00



JOURNEY BY MOTORCYCLE (OKADA) PER DROP

N127.00



WATER TRANSPORT: WATER WAY PASSENGER TRANSPORTATION

N400.00

YoY % & MoM %



BUS JOURNEY WITHIN CITY, PER DROP CONSTANT ROUTE

YoY % = 72.99 MoM % = 9.93



BUS JOURNEY INTERCITY, STATE ROUTE, CHARGE PER PERSON

YoY % = 30.49 MoM % = 7.57



AIR FARE CHARGE FOR SPECIFIED ROUTES SINGLE JOURNEY

YoY % = 19.57 MoM % = 5.48



JOURNEY BY MOTORCYCLE (OKADA) PER DROP

YoY % = 100.44 MoM % = 7.32



WATER TRANSPORT: WATER WAY PASSENGER TRANSPORTATION

YoY % = 35.97 MoM % = 7.07

METHODOLOGY

Field work is done solely by over 700 NBS Staff in all States of the federation supported by supervisors who are monitored by internal and external observers.

Prices are collected across all the 774 local governments across all States and the FCT from over 10,000 respondents and locations and reflect actual prices households state they actually bought those fuels together with the prices reportedly sold by the fuel suppliers.

The average of all these prices is then reported for each state and the average for the country is the average for the state.

NBS audit team subsequently conducts randomly selected verification of prices recorded.

ACKNOWLEDGEMENTS/CONTACTS

Acknowledgements

We acknowledge our technical partners, Proshare in the design, concept and production of this publication.



Contact Us

@nigerianstat

- **F** NBSNigeria
- www.nigerianstat.gov.ng

- Head Office Address
 Plot 762,Independence Avenue, Central
 Business District, FCT, Abuja Nigeria.
- +234 803 386 5388
- feedback@nigerianstat.gov.ng