



**Report Date: January 2021** 

**Data Source: National Bureau of Statistics (NBS)** 

# CONTENTS

Executive Summary	1
Average Transport Fare Across States	
-States Bus Journey Within City, Per Drop Constant Route	2
-States Bus Journey Intercity, State Route, Charge per person · · · · · · · · · · · · · · · · · · ·	3
-Air Fare Charge for Specified Routes Single Journey · · · · · · · · · · · · · · · · · · ·	4
-Journey by Motorcycle (Okada) Per Drop ·····	5
-Waterway Passenger Transport ·····	6
Average Transport Fare by Categories - All States	7
Abia·····	,
Abuja ·····	
Adamawa ·····	-
Akwa Ibom · · · · · · · · · · · · · · · · · · ·	
Anambra····	11
Bauchi · · · · · · · · · · · · · · · · · · ·	12
Bayelsa · · · · · · · · · · · · · · · · · · ·	13
Benue · · · · · · · · · · · · · · · · · · ·	14
Borno·····	15
Cross River	
Delta	
Ebonyi · · · · · · · · · · · · · · · · · · ·	
<del></del>	19
Ekiti	
Enugu ·····	21
Gombe····	
Imo·····	
Jigawa · · · · · · · · · · · · · · · · · ·	24
Kaduna ····	
Kano····	
Katsina ····	
Kebbi····	28
Kogi·····	29
Kwara ·····	30
Lagos ·····	31
Nassarawa ····	32
Niger	. 33
Ogun	34
Ondo	35
Osun ····	36
Oyo	37
Plateau ····	38
Rivers····	39
Sokoto····	40
Taraba · · · · · · · · · · · · · · · · · ·	41
Yobe · · · · · · · · · · · · · · · · · · ·	42
Zamfara ·····	43
Methodology	44
Acknowledgment and Contact	45

# **EXECUTIVE SUMMARY**

The Transport Fare Watch report for December 2020 covers the following categories namely bus journey within the city per drop constant route; bus journey intercity, state route, the charge per person; airfare charge for specified routes single journey; journey by motorcycle (Okada) per drop; and waterway passenger transport.

Average fare paid by commuters for bus journey within the city increased by 6.18% month-on-month and by 78.50% year-on-year to N354.49 in December 2020 from N333.86 in November 2020. States with the highest bus journey fare within city were Zamfara (N600.50), Bauchi (N526.30), and Cross River (N458.07) while States with lowest bus journey fare within city were Abia (N200.50), Anambra (N242.23), and Borno (N243.12).

Average fare paid by commuters for bus journey intercity increased by 4.98% month-on-month and by 41.14% year-on-year to N2,532.19 in December 2020 from N2,240.66 in November 2020. States with highest bus journey fare intercity were Abuja FCT (N4,415.73), Sokoto (N3,255.20), and Lagos (N3,250.60) while States with lowest bus journey fare within city were Bayelsa (N1,550.73), Bauchi (N1,600.70), and Akwa Ibom (N1,700.54).


Average fare paid by air passengers for specified routes single journey increased by 0.42% month-on-month and by 18.54% year-on-year to N36,454.59 in December 2020 from N36,301.74 in November 2020. States with highest air fare were Anambra (N38,700.00), Lagos (N38,550.00), Cross River (N38,500.00) while States with lowest air fare were Akwa Ibom (N32,600.00), Sokoto (N33,500.00), and Gombe (N34,750.00).

Average fare paid by commuters for journey by motorcycle per drop increased by 6.53% month-on-month and by 95.33% year-on-year to N254.98 in December 2020 from N239.36 in November 2020. States with highest journey fare by motorcycle per drop were Yobe (N397.45), Imo (N397.42) and Kogi (N396.37), while states with lowest journey fare by motorcycle per drop were Adamawa (N80.40), Katsina (N130.25) and Kebbi (N146.25).

Average fare paid by passengers for water way passenger transport increased by 0.19% month-on-month and by 33.56% year-on-year to N758.27 in December 2020 from N756.84 in November 2020. States with highest fare by water way passenger transport were Delta (N2,300.35), Bayelsa (N2,240.00) and Rivers (N2,200.00) while states with lowest fare by water way passenger transport were Borno (N240.73), Gombe (N293.24) and Kebbi (N349.64).

Average Transport Fare Across States
-Bus Journey Within City, Per Drop Constant Route





# STATES WITH THE HIGHEST AVERAGE PRICES IN DECEMBER 2020

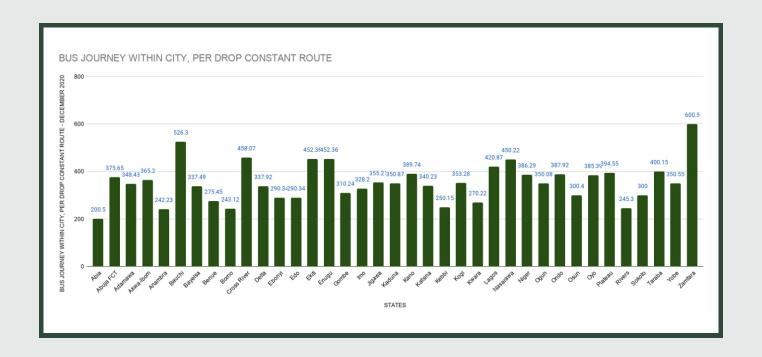
Dec - 20 YoY % MoM %

ZAMFARA N600.50 79.79% 0.89%

BAUCHI N526.30 378.45% 3.06%

CROSS RIVER N458.07 47.76% 7.68%

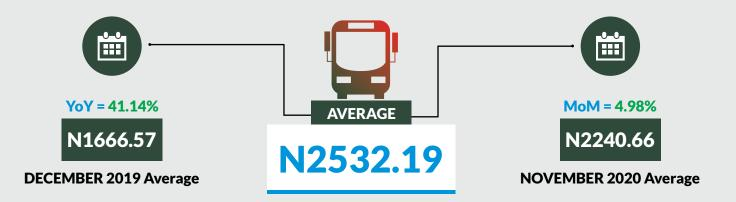
Dec - 20	YoY %	MoM %
N200.50	34.56%	2.69%
N242.23	67.06%	5.25%
N243.12	45.58%	14.03%
	N200.50 N242.23	N200.50 34.56% N242.23 67.06%



**Average Transport Fare Across States** 

-Bus Journey Intercity, State Route, Charge Per Person

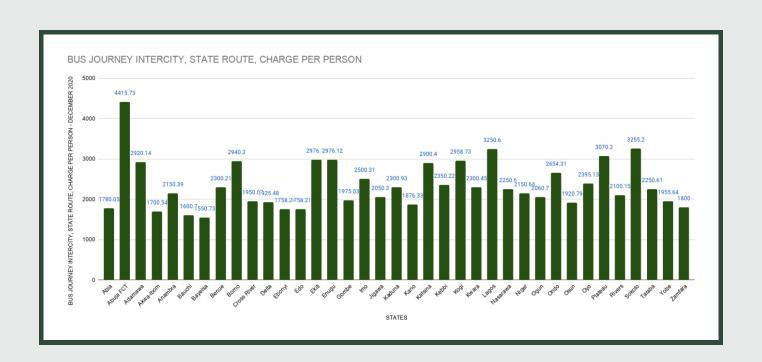




# STATES WITH THE HIGHEST AVERAGE PRICES IN DECEMBER 2020

	Dec - 20	YoY %	MoM %
ABUJA FCT	N4415.73	5.14%	0.81%
sокото	N3255.20	71.33%	5.01%
LAGOS	N3250.60	41.45%	4.84%

	Dec - 20	YoY %	MoM %
BAYELSA	N1550.73	55.07%	3.38%
BAUCHI	N1600.70	65.88%	0.23%
AKWA- IBOM	N1700.54	25.97%	1.26%



Average Transport Fare Across States
-Air Fare Charge For Specified Routes Single Journey

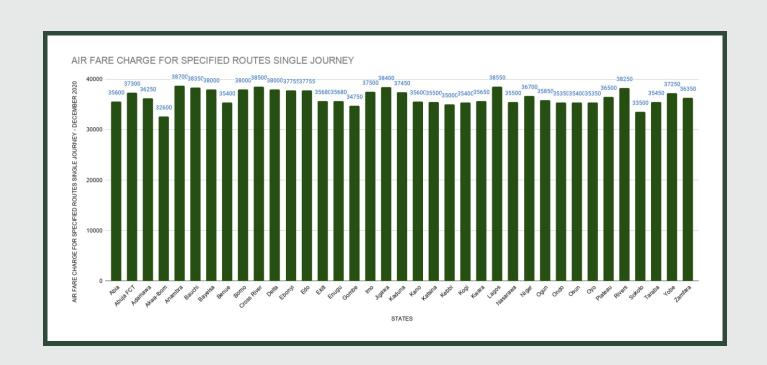




# STATES WITH THE HIGHEST AVERAGE PRICES IN DECEMBER 2020


	Dec - 20	YoY%	MoM%
ANAMBRA	N38700.00	15.18%	0.52%
LAGOS	N38550.00	15.12%	0.39%
CROSS RIVER	N38500.00	21.45%	0.00%

	Dec - 20	YoY%	MoM%
AKWA- IBOM	N32600.00	17.90%	0.31%
sокото	N33500.00	32.41%	0.90%
GOMBE	N34750.00	31.63%	0.58%



Average Transport Fare Across States
-Journey by Motorcycle (Okada) Per Drop

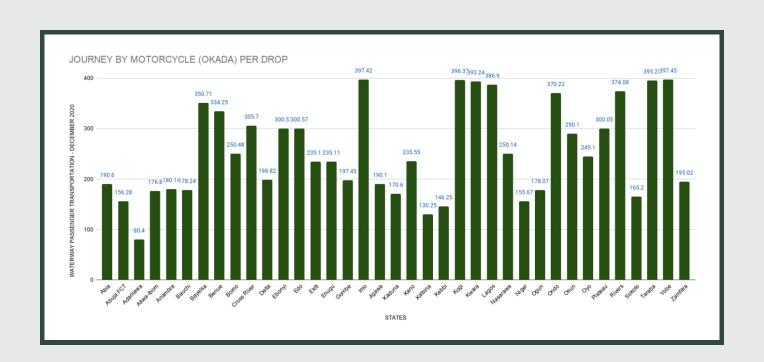




# STATES WITH THE HIGHEST AVERAGE PRICES IN DECEMBER 2020

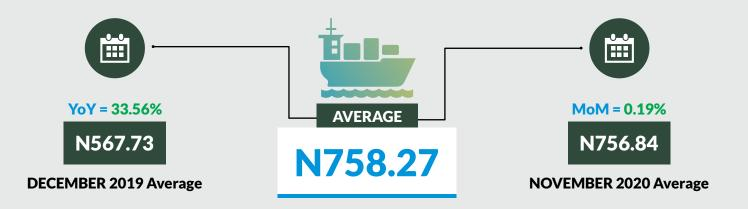
	Dec - 20	YoY%	MoM%
YOBE	N397.45	122.04%	14.50%
IMO	N397.42	128.40%	13.50%
KOGI	N396.37	98.19%	1.59%

	Dec - 20	YoY%	MoM%
ADAMAWA	N80.40	29.68%	5.80%
KATSINA	N130.25	91.54%	17.98%
KEBBI	N146.25	108.93%	4.26%



Average Transport Fare Across States -Waterway Passenger Transport





# STATES WITH THE HIGHEST AVERAGE PRICES IN DECEMBER 2020

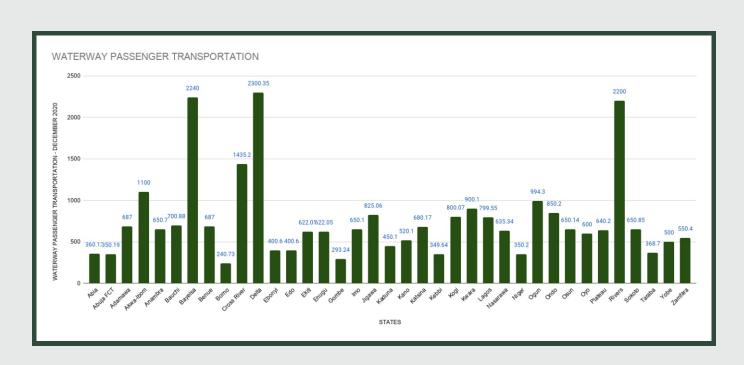
 Dec - 20
 YoY%
 MoM%

 DELTA
 N2300.35
 21.71%
 0.27%

 BAYELSA
 N2240.00
 21.28%
 1.10%

 RIVERS
 N2200.00
 22.29%
 0.68%

	Dec - 20	YoY%	MoM%
BORNO	N240.73	78.32%	5.08%
GOMBE	N293.24	48.85%	4.69%
KEBBI	N349.64	53.35%	16.55%



# Average Transport Fare by Categories -Abia State



### **DECEMBER 2020**



BUS JOURNEY WITHIN CITY, PER DROP CONSTANT ROUTE

N200.50



BUS JOURNEY INTERCITY, STATE ROUTE, CHARGE PER PERSON

N1780.05



AIR FARE CHARGE FOR SPECIFIED ROUTES SINGLE JOURNEY

N35600.00



JOURNEY BY MOTORCYCLE (OKADA) PER DROP

N190.60



WATER TRANSPORT: WATER WAY PASSENGER TRANSPORTATION

N360.12

### **NOVEMBER 2020**



BUS JOURNEY WITHIN CITY, PER DROP CONSTANT ROUTE

N195.24



BUS JOURNEY INTERCITY, STATE ROUTE, CHARGE PER PERSON

N1700.05



AIR FARE CHARGE FOR SPECIFIED ROUTES SINGLE JOURNEY

N35584.00



JOURNEY BY MOTORCYCLE (OKADA) PER DROP

N180.20



WATER TRANSPORT: WATER WAY PASSENGER TRANSPORTATION

N357.25

### YoY % & MoM %



BUS JOURNEY WITHIN CITY, PER DROP CONSTANT ROUTE

YoY % = 34.56 MoM % = 2.69



BUS JOURNEY INTERCITY, STATE ROUTE, CHARGE PER PERSON

YoY % = 27.15 MoM % = 4.71



AIR FARE CHARGE FOR SPECIFIED ROUTES SINGLE JOURNEY

YoY % = 6.27 MoM % = 0.04



JOURNEY BY MOTORCYCLE (OKADA) PER DROP

YoY % = 38.12 MoM % = 5.77



WATER TRANSPORT: WATER WAY PASSENGER TRANSPORTATION

YoY % = 28.61 MoM % = 0.80

# Average Transport Fare by Categories -FCT Abuja



#### **DECEMBER 2020**



BUS JOURNEY WITHIN CITY, PER DROP CONSTANT ROUTE

N375.65



BUS JOURNEY INTERCITY, STATE ROUTE, CHARGE PER PERSON

N4415.73



AIR FARE CHARGE FOR SPECIFIED ROUTES SINGLE JOURNEY

N37300.00



JOURNEY BY MOTORCYCLE (OKADA) PER DROP

N156.28



WATER TRANSPORT: WATER WAY PASSENGER TRANSPORTATION

N350.19

### **NOVEMBER 2020**



BUS JOURNEY WITHIN CITY, PER DROP CONSTANT ROUTE

N359.97



BUS JOURNEY INTERCITY, STATE ROUTE, CHARGE PER PERSON

N4380.40



AIR FARE CHARGE FOR SPECIFIED ROUTES SINGLE JOURNEY

N37000.00



JOURNEY BY MOTORCYCLE (OKADA) PER DROP

N149.84



WATER TRANSPORT: WATER WAY PASSENGER TRANSPORTATION

N340.83

### YoY % & MoM %



BUS JOURNEY WITHIN CITY, PER DROP CONSTANT ROUTE

YoY % = 25.22 MoM % = 4.36



BUS JOURNEY INTERCITY, STATE ROUTE, CHARGE PER PERSON

YoY % = 5.14 MoM % = 0.81



AIR FARE CHARGE FOR SPECIFIED ROUTES SINGLE JOURNEY

YoY % = 11.49 MoM % = 0.81



JOURNEY BY MOTORCYCLE (OKADA) PER DROP

YoY % = 56.28 MoM % = 4.30



WATER TRANSPORT: WATER WAY PASSENGER TRANSPORTATION

YoY % = 52.92 MoM % = 2.75

# Average Transport Fare by Categories -Adamawa State



### **DECEMBER 2020**



BUS JOURNEY WITHIN CITY, PER DROP CONSTANT ROUTE

N348.43



BUS JOURNEY INTERCITY, STATE ROUTE, CHARGE PER PERSON

N2920.14



AIR FARE CHARGE FOR SPECIFIED ROUTES SINGLE JOURNEY

N36250.00



JOURNEY BY MOTORCYCLE (OKADA) PER DROP

N80.40



WATER TRANSPORT: WATER WAY PASSENGER TRANSPORTATION

N687.00

### **NOVEMBER 2020**



BUS JOURNEY WITHIN CITY, PER DROP CONSTANT ROUTE

N340.30



BUS JOURNEY INTERCITY, STATE ROUTE, CHARGE PER PERSON

N2876.10



AIR FARE CHARGE FOR SPECIFIED ROUTES SINGLE JOURNEY

N36100.00



JOURNEY BY MOTORCYCLE (OKADA) PER DROP

N75.99



WATER TRANSPORT: WATER WAY PASSENGER TRANSPORTATION

N680.10

### YoY % & MoM %



BUS JOURNEY WITHIN CITY, PER DROP CONSTANT ROUTE

YoY % = 51.49 MoM % = 2.39



BUS JOURNEY INTERCITY, STATE ROUTE, CHARGE PER PERSON

YoY % = 14.70 MoM % = 1.53



AIR FARE CHARGE FOR SPECIFIED ROUTES SINGLE JOURNEY

YoY % = 7.89 MoM % = 0.42



JOURNEY BY MOTORCYCLE (OKADA) PER DROP

YoY % = 29.68 MoM % = 5.80



WATER TRANSPORT: WATER WAY PASSENGER TRANSPORTATION

YoY % = 43.42 MoM % = 1.01

# Average Transport Fare by Categories -Akwa Ibom State



### **DECEMBER 2020**



BUS JOURNEY WITHIN CITY, PER DROP CONSTANT ROUTE

N365.20



BUS JOURNEY INTERCITY, STATE ROUTE, CHARGE PER PERSON

N1700.54



AIR FARE CHARGE FOR SPECIFIED ROUTES SINGLE JOURNEY

N32600.00



JOURNEY BY MOTORCYCLE (OKADA) PER DROP

N176.80



WATER TRANSPORT: WATER WAY PASSENGER TRANSPORTATION

N1100.00

### **NOVEMBER 2020**



BUS JOURNEY WITHIN CITY, PER DROP CONSTANT ROUTE

N350.28



BUS JOURNEY INTERCITY, STATE ROUTE, CHARGE PER PERSON

N1679.30



AIR FARE CHARGE FOR SPECIFIED ROUTES SINGLE JOURNEY

N32500.00



JOURNEY BY MOTORCYCLE (OKADA) PER DROP

N169.74



WATER TRANSPORT: WATER WAY PASSENGER TRANSPORTATION

N1000.00

### YoY % & MoM %



BUS JOURNEY WITHIN CITY, PER DROP CONSTANT ROUTE

YoY % = 54.09 MoM % = 4.26



BUS JOURNEY INTERCITY, STATE ROUTE, CHARGE PER PERSON

YoY % = 25.97 MoM % = 1.26



AIR FARE CHARGE FOR SPECIFIED ROUTES SINGLE JOURNEY

YoY % = 17.90 MoM % = 0.31



JOURNEY BY MOTORCYCLE (OKADA) PER DROP

YoY % = 76.80 MoM % = 4.16



WATER TRANSPORT: WATER WAY PASSENGER TRANSPORTATION

YoY % = 32.53 MoM % = 10.00

# Average Transport Fare by Categories -Anambra State



### **DECEMBER 2020**



BUS JOURNEY WITHIN CITY, PER DROP CONSTANT ROUTE

N242.23



BUS JOURNEY INTERCITY, STATE ROUTE, CHARGE PER PERSON

N2150.39



AIR FARE CHARGE FOR SPECIFIED ROUTES SINGLE JOURNEY

N38700.00



JOURNEY BY MOTORCYCLE (OKADA) PER DROP

N180.14



WATER TRANSPORT: WATER WAY PASSENGER TRANSPORTATION

N650.70

### **NOVEMBER 2020**



BUS JOURNEY WITHIN CITY, PER DROP CONSTANT ROUTE

N230.15



BUS JOURNEY INTERCITY, STATE ROUTE, CHARGE PER PERSON

N2000.00



AIR FARE CHARGE FOR SPECIFIED ROUTES SINGLE JOURNEY

N38500.00



JOURNEY BY MOTORCYCLE (OKADA) PER DROP

N169.57



WATER TRANSPORT: WATER WAY PASSENGER TRANSPORTATION

N600.25

### YoY % & MoM %



BUS JOURNEY WITHIN CITY, PER DROP CONSTANT ROUTE

YoY % = 67.06 MoM % = 5.25



BUS JOURNEY INTERCITY, STATE ROUTE, CHARGE PER PERSON

YoY % = 47.49 MoM % = 7.52



AIR FARE CHARGE FOR SPECIFIED ROUTES SINGLE JOURNEY

YoY % = 15.18 MoM % = 0.52



JOURNEY BY MOTORCYCLE (OKADA) PER DROP

YoY % = 71.56 MoM % = 6.23



WATER TRANSPORT: WATER WAY PASSENGER TRANSPORTATION

YoY % = 65.15 MoM % = 8.40

# Average Transport Fare by Categories -Bauchi State



### **DECEMBER 2020**



BUS JOURNEY WITHIN CITY, PER DROP CONSTANT ROUTE

N526.30



BUS JOURNEY INTERCITY, STATE ROUTE, CHARGE PER PERSON

N1600.70



AIR FARE CHARGE FOR SPECIFIED ROUTES SINGLE JOURNEY

N38350.00



JOURNEY BY MOTORCYCLE (OKADA) PER DROP

N178.24



WATER TRANSPORT: WATER WAY PASSENGER TRANSPORTATION

N700.88

### **NOVEMBER 2020**



BUS JOURNEY WITHIN CITY, PER DROP CONSTANT ROUTE

N510.65



BUS JOURNEY INTERCITY, STATE ROUTE, CHARGE PER PERSON

N1597.10



AIR FARE CHARGE FOR SPECIFIED ROUTES SINGLE JOURNEY

N38200.00



JOURNEY BY MOTORCYCLE (OKADA) PER DROP

N162.84



WATER TRANSPORT: WATER WAY PASSENGER TRANSPORTATION

N685.10

### YoY % & MoM %



BUS JOURNEY WITHIN CITY, PER DROP CONSTANT ROUTE

YoY % = 378.45 MoM % = 3.06



BUS JOURNEY INTERCITY, STATE ROUTE, CHARGE PER PERSON

YoY % = 65.88 MoM % = 0.23



AIR FARE CHARGE FOR SPECIFIED ROUTES SINGLE JOURNEY

YoY % = 18.36 MoM % = 0.39



JOURNEY BY MOTORCYCLE (OKADA) PER DROP

YoY % = 87.62 MoM % = 9.46



WATER TRANSPORT: WATER WAY PASSENGER TRANSPORTATION

YoY % = 61.87 MoM % = 2.30

# Average Transport Fare by Categories -Bayelsa State



### **DECEMBER 2020**



BUS JOURNEY WITHIN CITY, PER DROP CONSTANT ROUTE

N337.49



BUS JOURNEY INTERCITY, STATE ROUTE, CHARGE PER PERSON

N1550.73



AIR FARE CHARGE FOR SPECIFIED ROUTES SINGLE JOURNEY

N38000.00



JOURNEY BY MOTORCYCLE (OKADA) PER DROP

N350.71



WATER TRANSPORT: WATER WAY PASSENGER TRANSPORTATION

N2240.00

### **NOVEMBER 2020**



BUS JOURNEY WITHIN CITY, PER DROP CONSTANT ROUTE

N310.70



BUS JOURNEY INTERCITY, STATE ROUTE, CHARGE PER PERSON

N1500.10



AIR FARE CHARGE FOR SPECIFIED ROUTES SINGLE JOURNEY

N37900.00



JOURNEY BY MOTORCYCLE (OKADA) PER DROP

N340.90



WATER TRANSPORT: WATER WAY PASSENGER TRANSPORTATION

N2215.65

### YoY % & MoM %



BUS JOURNEY WITHIN CITY, PER DROP CONSTANT ROUTE

YoY % = 68.75 MoM % = 8.62



BUS JOURNEY INTERCITY, STATE ROUTE, CHARGE PER PERSON

YoY % = 55.07 MoM % = 3.38



AIR FARE CHARGE FOR SPECIFIED ROUTES SINGLE JOURNEY

YoY % = 17.65 MoM % = 0.26



JOURNEY BY MOTORCYCLE (OKADA) PER DROP

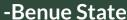
YoY % = 89.57 MoM % = 2.88



WATER TRANSPORT: WATER WAY PASSENGER TRANSPORTATION

YoY % = 21.28 MoM % = 1.10

# Average Transport Fare by Categories





#### **DECEMBER 2020**



BUS JOURNEY WITHIN CITY, PER DROP CONSTANT ROUTE

N275.45



BUS JOURNEY INTERCITY, STATE ROUTE, CHARGE PER PERSON

N2300.21



AIR FARE CHARGE FOR SPECIFIED ROUTES SINGLE JOURNEY

N35400.00



JOURNEY BY MOTORCYCLE (OKADA) PER DROP

N334.25



WATER TRANSPORT: WATER WAY PASSENGER TRANSPORTATION

N687.00

### **NOVEMBER 2020**



BUS JOURNEY WITHIN CITY, PER DROP CONSTANT ROUTE

N268.20



BUS JOURNEY INTERCITY, STATE ROUTE, CHARGE PER PERSON

N2280.75



AIR FARE CHARGE FOR SPECIFIED ROUTES SINGLE JOURNEY

N35250.00



JOURNEY BY MOTORCYCLE (OKADA) PER DROP

N300.00



WATER TRANSPORT: WATER WAY PASSENGER TRANSPORTATION

N670.05

### YoY % & MoM %



BUS JOURNEY WITHIN CITY, PER DROP CONSTANT ROUTE

YoY % = 57.40 MoM % = 2.70



BUS JOURNEY INTERCITY, STATE ROUTE, CHARGE PER PERSON

YoY % = 9.53 MoM % = 0.85



AIR FARE CHARGE FOR SPECIFIED ROUTES SINGLE JOURNEY

YoY % = 9.60 MoM % = 0.43



JOURNEY BY MOTORCYCLE (OKADA) PER DROP


YoY % = 234.25 MoM % = 11.42



WATER TRANSPORT: WATER WAY PASSENGER TRANSPORTATION

YoY % = 43.13 MoM % = 2.53

# Average Transport Fare by Categories





### **DECEMBER 2020**



BUS JOURNEY WITHIN CITY, PER DROP CONSTANT ROUTE

N243.12



BUS JOURNEY INTERCITY, STATE ROUTE, CHARGE PER PERSON

N2940.30



AIR FARE CHARGE FOR SPECIFIED ROUTES SINGLE JOURNEY

N38000.00



JOURNEY BY MOTORCYCLE (OKADA) PER DROP

N250.48



WATER TRANSPORT: WATER WAY PASSENGER TRANSPORTATION

N240.73

### **NOVEMBER 2020**



BUS JOURNEY WITHIN CITY, PER DROP CONSTANT ROUTE

N213.21



BUS JOURNEY INTERCITY, STATE ROUTE, CHARGE PER PERSON

N2800.55



AIR FARE CHARGE FOR SPECIFIED ROUTES SINGLE JOURNEY

N37750.00



JOURNEY BY MOTORCYCLE (OKADA) PER DROP

N200.00



WATER TRANSPORT: WATER WAY PASSENGER TRANSPORTATION

N229.10

### YoY % & MoM %



BUS JOURNEY WITHIN CITY, PER DROP CONSTANT ROUTE

YoY % = 45.58 MoM % = 14.03



BUS JOURNEY INTERCITY, STATE ROUTE, CHARGE PER PERSON

YoY % = 17.61 MoM % = 4.99



AIR FARE CHARGE FOR SPECIFIED ROUTES SINGLE JOURNEY

YoY % = 21.41 MoM % = 0.66



JOURNEY BY MOTORCYCLE (OKADA) PER DROP

YoY % = 138.55 MoM % = 25.24



WATER TRANSPORT: WATER WAY PASSENGER TRANSPORTATION

YoY % = 78.32 MoM % = 5.08

# Average Transport Fare by Categories -Cross river State



### **DECEMBER 2020**



BUS JOURNEY WITHIN CITY, PER DROP CONSTANT ROUTE

N458.07



BUS JOURNEY INTERCITY, STATE ROUTE, CHARGE PER PERSON

N1950.67



AIR FARE CHARGE FOR SPECIFIED ROUTES SINGLE JOURNEY

N38500.00



JOURNEY BY MOTORCYCLE (OKADA) PER DROP

N305.70



WATER TRANSPORT: WATER WAY PASSENGER TRANSPORTATION

N1435.20

### **NOVEMBER 2020**



BUS JOURNEY WITHIN CITY, PER DROP CONSTANT ROUTE

N425.38



BUS JOURNEY INTERCITY, STATE ROUTE, CHARGE PER PERSON

N1892.40



AIR FARE CHARGE FOR SPECIFIED ROUTES SINGLE JOURNEY

N38500.00



JOURNEY BY MOTORCYCLE (OKADA) PER DROP

N299.37



WATER TRANSPORT: WATER WAY PASSENGER TRANSPORTATION

N1355.10

### YoY % & MoM %



BUS JOURNEY WITHIN CITY, PER DROP CONSTANT ROUTE

YoY % = 47.76 MoM % = 7.68



BUS JOURNEY INTERCITY, STATE ROUTE, CHARGE PER PERSON

YoY % = 41.35 MoM % = 3.08



AIR FARE CHARGE FOR SPECIFIED ROUTES SINGLE JOURNEY

YoY % = 21.45 MoM % = 0.00



JOURNEY BY MOTORCYCLE (OKADA) PER DROP

YoY % = 119.93 MoM % = 2.11



WATER TRANSPORT: WATER WAY PASSENGER TRANSPORTATION

YoY % = 51.07 MoM % = 5.91

# Average Transport Fare by Categories -Delta State



#### **DECEMBER 2020**



BUS JOURNEY WITHIN CITY, PER DROP CONSTANT ROUTE

N337.92



BUS JOURNEY INTERCITY, STATE ROUTE, CHARGE PER PERSON

N1925.48



AIR FARE CHARGE FOR SPECIFIED ROUTES SINGLE JOURNEY

N38000.00



JOURNEY BY MOTORCYCLE (OKADA) PER DROP

N198.82



WATER TRANSPORT: WATER WAY PASSENGER TRANSPORTATION

N2300.35

### **NOVEMBER 2020**



BUS JOURNEY WITHIN CITY, PER DROP CONSTANT ROUTE

N315.21



BUS JOURNEY INTERCITY, STATE ROUTE, CHARGE PER PERSON

N1900.55



AIR FARE CHARGE FOR SPECIFIED ROUTES SINGLE JOURNEY

N38000.00



JOURNEY BY MOTORCYCLE (OKADA) PER DROP

N190.17



WATER TRANSPORT: WATER WAY PASSENGER TRANSPORTATION

N2294.23

### YoY % & MoM %



BUS JOURNEY WITHIN CITY, PER DROP CONSTANT ROUTE

YoY % = 106.05 MoM % = 7.20



BUS JOURNEY INTERCITY, STATE ROUTE, CHARGE PER PERSON

YoY % = 55.66 MoM % = 1.31



AIR FARE CHARGE FOR SPECIFIED ROUTES SINGLE JOURNEY

YoY % = 16.03 MoM % = 0.00



JOURNEY BY MOTORCYCLE (OKADA) PER DROP

YoY % = 131.19 MoM % = 4.55



WATER TRANSPORT: WATER WAY PASSENGER TRANSPORTATION

YoY % = 21.71 MoM % = 0.27

# Average Transport Fare by Categories -Ebonyi State



### **DECEMBER 2020**



BUS JOURNEY WITHIN CITY, PER DROP CONSTANT ROUTE

N290.34



BUS JOURNEY INTERCITY, STATE ROUTE, CHARGE PER PERSON

N1758.21



AIR FARE CHARGE FOR SPECIFIED ROUTES SINGLE JOURNEY

N37755.00



JOURNEY BY MOTORCYCLE (OKADA) PER DROP

N300.57



WATER TRANSPORT: WATER WAY PASSENGER TRANSPORTATION

N400.60

### **NOVEMBER 2020**



BUS JOURNEY WITHIN CITY, PER DROP CONSTANT ROUTE

N285.65



BUS JOURNEY INTERCITY, STATE ROUTE, CHARGE PER PERSON

N1700.25



AIR FARE CHARGE FOR SPECIFIED ROUTES SINGLE JOURNEY

N37600.00



JOURNEY BY MOTORCYCLE (OKADA) PER DROP

N286.14



WATER TRANSPORT: WATER WAY PASSENGER TRANSPORTATION

N394.16

### YoY % & MoM %



BUS JOURNEY WITHIN CITY, PER DROP CONSTANT ROUTE

YoY % = 52.81 MoM % = 1.64



BUS JOURNEY INTERCITY, STATE ROUTE, CHARGE PER PERSON

YoY % = 37.90 MoM % = 3.41



AIR FARE CHARGE FOR SPECIFIED ROUTES SINGLE JOURNEY

YoY % = 16.89 MoM % = 0.41



JOURNEY BY MOTORCYCLE (OKADA) PER DROP

YoY % = 62.47 MoM % = 5.04



WATER TRANSPORT: WATER WAY PASSENGER TRANSPORTATION

YoY % = 101.31 MoM % = 1.63

# Average Transport Fare by Categories -Edo State



#### **DECEMBER 2020**



BUS JOURNEY WITHIN CITY, PER DROP CONSTANT ROUTE

N385.67



BUS JOURNEY INTERCITY, STATE ROUTE, CHARGE PER PERSON

N1740.12



AIR FARE CHARGE FOR SPECIFIED ROUTES SINGLE JOURNEY

N37000.00



JOURNEY BY MOTORCYCLE (OKADA) PER DROP

N376.25



WATER TRANSPORT: WATER WAY PASSENGER TRANSPORTATION

N1300.60

### **NOVEMBER 2020**



BUS JOURNEY WITHIN CITY, PER DROP CONSTANT ROUTE

N367.10



BUS JOURNEY INTERCITY, STATE ROUTE, CHARGE PER PERSON

N1645.50



AIR FARE CHARGE FOR SPECIFIED ROUTES SINGLE JOURNEY

N36000.00



JOURNEY BY MOTORCYCLE (OKADA) PER DROP

N315.70



WATER TRANSPORT: WATER WAY PASSENGER TRANSPORTATION

N1280.11

### YoY % & MoM %



BUS JOURNEY WITHIN CITY, PER DROP CONSTANT ROUTE

YoY % = 117.89 MoM % = 5.06



BUS JOURNEY INTERCITY, STATE ROUTE, CHARGE PER PERSON

YoY % = 51.31 MoM % = 5.75



AIR FARE CHARGE FOR SPECIFIED ROUTES SINGLE JOURNEY

YoY % = 17.83 MoM % = 2.78



JOURNEY BY MOTORCYCLE (OKADA) PER DROP

YoY % = 109.03 MoM % = 19.18



WATER TRANSPORT: WATER WAY PASSENGER TRANSPORTATION

YoY % = 43.71 MoM % = 1.60

# Average Transport Fare by Categories -Ekiti State



### **DECEMBER 2020**



BUS JOURNEY WITHIN CITY, PER DROP CONSTANT ROUTE

N452.36



BUS JOURNEY INTERCITY, STATE ROUTE, CHARGE PER PERSON

N2976.12



AIR FARE CHARGE FOR SPECIFIED ROUTES SINGLE JOURNEY

N35680.00



JOURNEY BY MOTORCYCLE (OKADA) PER DROP

N235.11



WATER TRANSPORT: WATER WAY PASSENGER TRANSPORTATION

N622.05

### **NOVEMBER 2020**



BUS JOURNEY WITHIN CITY, PER DROP CONSTANT ROUTE

N420.20



BUS JOURNEY INTERCITY, STATE ROUTE, CHARGE PER PERSON

N2900.14



AIR FARE CHARGE FOR SPECIFIED ROUTES SINGLE JOURNEY

N35400.00



JOURNEY BY MOTORCYCLE (OKADA) PER DROP

N225.34



WATER TRANSPORT: WATER WAY PASSENGER TRANSPORTATION

N600.00

### YoY % & MoM %



BUS JOURNEY WITHIN CITY, PER DROP CONSTANT ROUTE

YoY % = 105.62 MoM % = 7.65



BUS JOURNEY INTERCITY, STATE ROUTE, CHARGE PER PERSON

YoY % = 34.06 MoM % = 2.62



AIR FARE CHARGE FOR SPECIFIED ROUTES SINGLE JOURNEY

YoY % = 25.70 MoM % = 0.79



JOURNEY BY MOTORCYCLE (OKADA) PER DROP

YoY % = 161.23 MoM % = 4.34



WATER TRANSPORT: WATER WAY PASSENGER TRANSPORTATION

YoY % = 35.23 MoM % = 3.67

# Average Transport Fare by Categories

-Enugu State



### **DECEMBER 2020**



BUS JOURNEY WITHIN CITY, PER DROP CONSTANT ROUTE

N300.29



BUS JOURNEY INTERCITY, STATE ROUTE, CHARGE PER PERSON

N1670.26



AIR FARE CHARGE FOR SPECIFIED ROUTES SINGLE JOURNEY

N37500.00



JOURNEY BY MOTORCYCLE (OKADA) PER DROP

N295.03



WATER TRANSPORT: WATER WAY PASSENGER TRANSPORTATION

N760.21

### **NOVEMBER 2020**



BUS JOURNEY WITHIN CITY, PER DROP CONSTANT ROUTE

N297.45



BUS JOURNEY INTERCITY, STATE ROUTE, CHARGE PER PERSON

N1642.12



AIR FARE CHARGE FOR SPECIFIED ROUTES SINGLE JOURNEY

N37300.00



JOURNEY BY MOTORCYCLE (OKADA) PER DROP

N286.47



WATER TRANSPORT: WATER WAY PASSENGER TRANSPORTATION

N750.00

### YoY % & MoM %



BUS JOURNEY WITHIN CITY, PER DROP CONSTANT ROUTE

YoY % = 80.90 MoM % = 0.95



BUS JOURNEY INTERCITY, STATE ROUTE, CHARGE PER PERSON

YoY % = 73.26 MoM % = 1.71



AIR FARE CHARGE FOR SPECIFIED ROUTES SINGLE JOURNEY

YoY % = 14.68 MoM % = 0.54



JOURNEY BY MOTORCYCLE (OKADA) PER DROP

YoY % = 84.39 MoM % = 2.99



WATER TRANSPORT: WATER WAY PASSENGER TRANSPORTATION

YoY % = 35.99 MoM % = 1.36

# Average Transport Fare by Categories -Gombe State



### **DECEMBER 2020**



BUS JOURNEY WITHIN CITY, PER DROP CONSTANT ROUTE

N310.24



BUS JOURNEY INTERCITY, STATE ROUTE, CHARGE PER PERSON

N1975.03



AIR FARE CHARGE FOR SPECIFIED ROUTES SINGLE JOURNEY

N34750.00



JOURNEY BY MOTORCYCLE (OKADA) PER DROP

N197.45



WATER TRANSPORT: WATER WAY PASSENGER TRANSPORTATION

N293.24

### **NOVEMBER 2020**



BUS JOURNEY WITHIN CITY, PER DROP CONSTANT ROUTE

N294.58



BUS JOURNEY INTERCITY, STATE ROUTE, CHARGE PER PERSON

N1920.20



AIR FARE CHARGE FOR SPECIFIED ROUTES SINGLE JOURNEY

N34550.00



JOURNEY BY MOTORCYCLE (OKADA) PER DROP

N186.25



WATER TRANSPORT: WATER WAY PASSENGER TRANSPORTATION

N280.10

### YoY % & MoM %



BUS JOURNEY WITHIN CITY, PER DROP CONSTANT ROUTE

YoY % = 96.35 MoM % = 5.32



BUS JOURNEY INTERCITY, STATE ROUTE, CHARGE PER PERSON

YoY % = 25.80 MoM % = 2.86



AIR FARE CHARGE FOR SPECIFIED ROUTES SINGLE JOURNEY

YoY % = 31.63 MoM % = 0.58



JOURNEY BY MOTORCYCLE (OKADA) PER DROP

YoY % = 105.68 MoM % = 6.01



WATER TRANSPORT: WATER WAY PASSENGER TRANSPORTATION

YoY % = 48.85 MoM % = 4.69

# **Average Transport Fare by Categories**-Imo State



### **DECEMBER 2020**



BUS JOURNEY WITHIN CITY, PER DROP CONSTANT ROUTE

N328.20



BUS JOURNEY INTERCITY, STATE ROUTE, CHARGE PER PERSON

N2500.31



AIR FARE CHARGE FOR SPECIFIED ROUTES SINGLE JOURNEY

N37500.00



JOURNEY BY MOTORCYCLE (OKADA) PER DROP

N397.42



WATER TRANSPORT: WATER WAY PASSENGER TRANSPORTATION

N650.10

### **NOVEMBER 2020**



BUS JOURNEY WITHIN CITY, PER DROP CONSTANT ROUTE

N300.50



BUS JOURNEY INTERCITY, STATE ROUTE, CHARGE PER PERSON

N2385.45



AIR FARE CHARGE FOR SPECIFIED ROUTES SINGLE JOURNEY

N37500.00



JOURNEY BY MOTORCYCLE (OKADA) PER DROP

N350.14



WATER TRANSPORT: WATER WAY PASSENGER TRANSPORTATION

N620.78

### YoY % & MoM %



BUS JOURNEY WITHIN CITY, PER DROP CONSTANT ROUTE

YoY % = 109.04 MoM % = 9.22



BUS JOURNEY INTERCITY, STATE ROUTE, CHARGE PER PERSON

YoY % = 58.95 MoM % = 4.82



AIR FARE CHARGE FOR SPECIFIED ROUTES SINGLE JOURNEY

YoY % = 15.38 MoM % = 0.00



JOURNEY BY MOTORCYCLE (OKADA) PER DROP

YoY % = 128.40 MoM % = 13.50



WATER TRANSPORT: WATER WAY PASSENGER TRANSPORTATION

YoY % = 41.63 MoM % = 4.72

# Average Transport Fare by Categories -Jigawa State



### **DECEMBER 2020**



BUS JOURNEY WITHIN CITY, PER DROP CONSTANT ROUTE

N355.21



BUS JOURNEY INTERCITY, STATE ROUTE, CHARGE PER PERSON

N2050.30



AIR FARE CHARGE FOR SPECIFIED ROUTES SINGLE JOURNEY

N38400.00



JOURNEY BY MOTORCYCLE (OKADA) PER DROP

N190.10



WATER TRANSPORT: WATER WAY PASSENGER TRANSPORTATION

N825.06

### **NOVEMBER 2020**



BUS JOURNEY WITHIN CITY, PER DROP CONSTANT ROUTE

N340.60



BUS JOURNEY INTERCITY, STATE ROUTE, CHARGE PER PERSON

N2000.00



AIR FARE CHARGE FOR SPECIFIED ROUTES SINGLE JOURNEY

N38260.00



JOURNEY BY MOTORCYCLE (OKADA) PER DROP

N183.24



WATER TRANSPORT: WATER WAY PASSENGER TRANSPORTATION

N800.00

### YoY % & MoM %



BUS JOURNEY WITHIN CITY, PER DROP CONSTANT ROUTE

YoY % = 122.01 MoM % = 4.29



BUS JOURNEY INTERCITY, STATE ROUTE, CHARGE PER PERSON

YoY % = 46.55 MoM % = 2.52



AIR FARE CHARGE FOR SPECIFIED ROUTES SINGLE JOURNEY

YoY % = 8.78 MoM % = 0.37



JOURNEY BY MOTORCYCLE (OKADA) PER DROP

YoY % = 183.73 MoM % = 3.74



WATER TRANSPORT: WATER WAY PASSENGER TRANSPORTATION

YoY % = 58.67 MoM % = 3.13

# Average Transport Fare by Categories -Kaduna State



### **DECEMBER 2020**



BUS JOURNEY WITHIN CITY, PER DROP CONSTANT ROUTE

N350.87



BUS JOURNEY INTERCITY, STATE ROUTE, CHARGE PER PERSON

N2300.93



AIR FARE CHARGE FOR SPECIFIED ROUTES SINGLE JOURNEY

N37450.00



JOURNEY BY MOTORCYCLE (OKADA) PER DROP

N170.60



WATER TRANSPORT: WATER WAY PASSENGER TRANSPORTATION

N450.10

### **NOVEMBER 2020**



BUS JOURNEY WITHIN CITY, PER DROP CONSTANT ROUTE

N340.26



BUS JOURNEY INTERCITY, STATE ROUTE, CHARGE PER PERSON

N2100.55



AIR FARE CHARGE FOR SPECIFIED ROUTES SINGLE JOURNEY

N37300.00



JOURNEY BY MOTORCYCLE (OKADA) PER DROP

N168.99



WATER TRANSPORT: WATER WAY PASSENGER TRANSPORTATION

N400.00

### YoY % & MoM %



BUS JOURNEY WITHIN CITY, PER DROP CONSTANT ROUTE

YoY % = 84.67 MoM % = 3.12



BUS JOURNEY INTERCITY, STATE ROUTE, CHARGE PER PERSON

YoY % = 68.20 MoM % = 9.54



AIR FARE CHARGE FOR SPECIFIED ROUTES SINGLE JOURNEY

YoY % = 15.27 MoM % = 0.40



JOURNEY BY MOTORCYCLE (OKADA) PER DROP

YoY % = 79.58 MoM % = 0.95



WATER TRANSPORT: WATER WAY PASSENGER TRANSPORTATION

YoY % = 40.66 MoM % = 12.53

# Average Transport Fare by Categories -Kano State



### **DECEMBER 2020**



BUS JOURNEY WITHIN CITY, PER DROP CONSTANT ROUTE

N389.74



BUS JOURNEY INTERCITY, STATE ROUTE, CHARGE PER PERSON

N1876.33



AIR FARE CHARGE FOR SPECIFIED ROUTES SINGLE JOURNEY

N35600.00



JOURNEY BY MOTORCYCLE (OKADA) PER DROP

N235.55



WATER TRANSPORT: WATER WAY PASSENGER TRANSPORTATION

N520.10

### **NOVEMBER 2020**



BUS JOURNEY WITHIN CITY, PER DROP CONSTANT ROUTE

N355.20



BUS JOURNEY INTERCITY, STATE ROUTE, CHARGE PER PERSON

N1820.60



AIR FARE CHARGE FOR SPECIFIED ROUTES SINGLE JOURNEY

N35200.00



JOURNEY BY MOTORCYCLE (OKADA) PER DROP

N220.18



WATER TRANSPORT: WATER WAY PASSENGER TRANSPORTATION

N500.00

### YoY % & MoM %



BUS JOURNEY WITHIN CITY, PER DROP CONSTANT ROUTE

YoY % = 105.13 MoM % = 9.72



BUS JOURNEY INTERCITY, STATE ROUTE, CHARGE PER PERSON

YoY % = 70.58 MoM % = 3.06



AIR FARE CHARGE FOR SPECIFIED ROUTES SINGLE JOURNEY

YoY % = 40.16 MoM % = 1.14



JOURNEY BY MOTORCYCLE (OKADA) PER DROP

YoY % = 161.72 MoM % = 6.98



WATER TRANSPORT: WATER WAY PASSENGER TRANSPORTATION

YoY % = 45.69 MoM % = 4.02

# Average Transport Fare by Categories -Katsina State



### **DECEMBER 2020**



BUS JOURNEY WITHIN CITY, PER DROP CONSTANT ROUTE

N340.23



BUS JOURNEY INTERCITY, STATE ROUTE, CHARGE PER PERSON

N2900.40



AIR FARE CHARGE FOR SPECIFIED ROUTES SINGLE JOURNEY

N35500.00



JOURNEY BY MOTORCYCLE (OKADA) PER DROP

N130.25



WATER TRANSPORT: WATER WAY PASSENGER TRANSPORTATION

N680.17

### **NOVEMBER 2020**



BUS JOURNEY WITHIN CITY, PER DROP CONSTANT ROUTE

N305.80



BUS JOURNEY INTERCITY, STATE ROUTE, CHARGE PER PERSON

N2782.10



AIR FARE CHARGE FOR SPECIFIED ROUTES SINGLE JOURNEY

N35200.00



JOURNEY BY MOTORCYCLE (OKADA) PER DROP

N110.40



WATER TRANSPORT: WATER WAY PASSENGER TRANSPORTATION

N650.17

### YoY % & MoM %



BUS JOURNEY WITHIN CITY, PER DROP CONSTANT ROUTE

YoY % = 64.36 MoM % = 11.26



BUS JOURNEY INTERCITY, STATE ROUTE, CHARGE PER PERSON

YoY % = 61.13 MoM % = 4.25



AIR FARE CHARGE FOR SPECIFIED ROUTES SINGLE JOURNEY

YoY % = 44.31 MoM % = 0.85



JOURNEY BY MOTORCYCLE (OKADA) PER DROP

YoY % = 91.54 MoM % = 17.98



WATER TRANSPORT: WATER WAY PASSENGER TRANSPORTATION

YoY % = 59.66 MoM % = 4.61

# Average Transport Fare by Categories -Kebbi State



### **DECEMBER 2020**



BUS JOURNEY WITHIN CITY, PER DROP CONSTANT ROUTE

N250.15



BUS JOURNEY INTERCITY, STATE ROUTE, CHARGE PER PERSON

N2350.22



AIR FARE CHARGE FOR SPECIFIED ROUTES SINGLE JOURNEY

N35000.00



JOURNEY BY MOTORCYCLE (OKADA) PER DROP

N146.25



WATER TRANSPORT: WATER WAY PASSENGER TRANSPORTATION

N349.64

### **NOVEMBER 2020**



BUS JOURNEY WITHIN CITY, PER DROP CONSTANT ROUTE

N220.30



BUS JOURNEY INTERCITY, STATE ROUTE, CHARGE PER PERSON

N2300.00



AIR FARE CHARGE FOR SPECIFIED ROUTES SINGLE JOURNEY

N35000.00



JOURNEY BY MOTORCYCLE (OKADA) PER DROP

N140.28



WATER TRANSPORT: WATER WAY PASSENGER TRANSPORTATION

N300.00

### YoY % & MoM %



BUS JOURNEY WITHIN CITY, PER DROP CONSTANT ROUTE

YoY % = -4.89 MoM % = 13.55



BUS JOURNEY INTERCITY, STATE ROUTE, CHARGE PER PERSON

YoY % = 33.01 MoM % = 2.18



AIR FARE CHARGE FOR SPECIFIED ROUTES SINGLE JOURNEY

YoY % = 8.06 MoM % = 0.00



JOURNEY BY MOTORCYCLE (OKADA) PER DROP

YoY % = 108.93 MoM % = 4.26



WATER TRANSPORT: WATER WAY PASSENGER TRANSPORTATION

YoY % = 53.35 MoM % = 16.55

# Average Transport Fare by Categories -Kogi State



### **DECEMBER 2020**



BUS JOURNEY WITHIN CITY, PER DROP CONSTANT ROUTE

N353.28



BUS JOURNEY INTERCITY, STATE ROUTE, CHARGE PER PERSON

N2958.73



AIR FARE CHARGE FOR SPECIFIED ROUTES SINGLE JOURNEY

N35400.00



JOURNEY BY MOTORCYCLE (OKADA) PER DROP

N396.37



WATER TRANSPORT: WATER WAY PASSENGER TRANSPORTATION

N800.07

### **NOVEMBER 2020**



BUS JOURNEY WITHIN CITY, PER DROP CONSTANT ROUTE

N345.30



BUS JOURNEY INTERCITY, STATE ROUTE, CHARGE PER PERSON

N2900.10



AIR FARE CHARGE FOR SPECIFIED ROUTES SINGLE JOURNEY

N35250.00



JOURNEY BY MOTORCYCLE (OKADA) PER DROP

N390.15



WATER TRANSPORT: WATER WAY PASSENGER TRANSPORTATION

N765.10

### YoY % & MoM %



BUS JOURNEY WITHIN CITY, PER DROP CONSTANT ROUTE

YoY % = 44.20 MoM % = 2.31



BUS JOURNEY INTERCITY, STATE ROUTE, CHARGE PER PERSON

YoY % = 47.71 MoM % = 2.02



AIR FARE CHARGE FOR SPECIFIED ROUTES SINGLE JOURNEY

YoY % = 12.74 MoM % = 0.43



JOURNEY BY MOTORCYCLE (OKADA) PER DROP

YoY % = 98.19 MoM % = 1.59



WATER TRANSPORT: WATER WAY PASSENGER TRANSPORTATION

YoY % = 48.16 MoM % = 4.57

# Average Transport Fare by Categories -Kwara State



### **DECEMBER 2020**



BUS JOURNEY WITHIN CITY, PER DROP CONSTANT ROUTE

N270.22



BUS JOURNEY INTERCITY, STATE ROUTE, CHARGE PER PERSON

N2300.45



AIR FARE CHARGE FOR SPECIFIED ROUTES SINGLE JOURNEY

N35650.00



JOURNEY BY MOTORCYCLE (OKADA) PER DROP

N393.24



WATER TRANSPORT: WATER WAY PASSENGER TRANSPORTATION

N900.10

### **NOVEMBER 2020**



BUS JOURNEY WITHIN CITY, PER DROP CONSTANT ROUTE

N260.14



BUS JOURNEY INTERCITY, STATE ROUTE, CHARGE PER PERSON

N2100.00



AIR FARE CHARGE FOR SPECIFIED ROUTES SINGLE JOURNEY

N35500.00



JOURNEY BY MOTORCYCLE (OKADA) PER DROP

N345.10



WATER TRANSPORT: WATER WAY PASSENGER TRANSPORTATION

N850.60

### YoY % & MoM %



BUS JOURNEY WITHIN CITY, PER DROP CONSTANT ROUTE

YoY % = 68.89 MoM % = 3.87



BUS JOURNEY INTERCITY, STATE ROUTE, CHARGE PER PERSON

YoY % = 24.55 MoM % = 9.55



AIR FARE CHARGE FOR SPECIFIED ROUTES SINGLE JOURNEY

YoY % = 1.11 MoM % = 0.42



JOURNEY BY MOTORCYCLE (OKADA) PER DROP

YoY % = 118.47 MoM % = 13.95



WATER TRANSPORT: WATER WAY PASSENGER TRANSPORTATION

YoY % = 41.97 MoM % = 5.82

# Average Transport Fare by Categories -Lagos State



#### **DECEMBER 2020**



BUS JOURNEY WITHIN CITY, PER DROP CONSTANT ROUTE

N420.87



BUS JOURNEY INTERCITY, STATE ROUTE, CHARGE PER PERSON

N3250.60



AIR FARE CHARGE FOR SPECIFIED ROUTES SINGLE JOURNEY

N38550.00



JOURNEY BY MOTORCYCLE (OKADA) PER DROP

N386.90



WATER TRANSPORT: WATER WAY PASSENGER TRANSPORTATION

N799.55

### **NOVEMBER 2020**



BUS JOURNEY WITHIN CITY, PER DROP CONSTANT ROUTE

N408.64



BUS JOURNEY INTERCITY, STATE ROUTE, CHARGE PER PERSON

N3100.45



AIR FARE CHARGE FOR SPECIFIED ROUTES SINGLE JOURNEY

N38400.00



JOURNEY BY MOTORCYCLE (OKADA) PER DROP

N350.10



WATER TRANSPORT: WATER WAY PASSENGER TRANSPORTATION

N764.12

### YoY % & MoM %



BUS JOURNEY WITHIN CITY, PER DROP CONSTANT ROUTE

YoY % = 55.88 MoM % = 2.99



BUS JOURNEY INTERCITY, STATE ROUTE, CHARGE PER PERSON

YoY % = 41.45 MoM % = 4.84



AIR FARE CHARGE FOR SPECIFIED ROUTES SINGLE JOURNEY

YoY % = 15.12 MoM % = 0.39



JOURNEY BY MOTORCYCLE (OKADA) PER DROP

YoY % = 93.45 MoM % = 10.51



WATER TRANSPORT: WATER WAY PASSENGER TRANSPORTATION

YoY % = 59.91 MoM % = 4.64

# Average Transport Fare by Categories -Nasarawa State



### **DECEMBER 2020**



BUS JOURNEY WITHIN CITY, PER DROP CONSTANT ROUTE

N450.22



BUS JOURNEY INTERCITY, STATE ROUTE, CHARGE PER PERSON

N2250.60



AIR FARE CHARGE FOR SPECIFIED ROUTES SINGLE JOURNEY

N35500.00



JOURNEY BY MOTORCYCLE (OKADA) PER DROP

N250.14



WATER TRANSPORT: WATER WAY PASSENGER TRANSPORTATION

N635.34

### **NOVEMBER 2020**



BUS JOURNEY WITHIN CITY, PER DROP CONSTANT ROUTE

N438.45



BUS JOURNEY INTERCITY, STATE ROUTE, CHARGE PER PERSON

N2200.00



AIR FARE CHARGE FOR SPECIFIED ROUTES SINGLE JOURNEY

N35400.00



JOURNEY BY MOTORCYCLE (OKADA) PER DROP

N210.35



WATER TRANSPORT: WATER WAY PASSENGER TRANSPORTATION

N600.12

### YoY % & MoM %



BUS JOURNEY WITHIN CITY, PER DROP CONSTANT ROUTE

YoY % = 73.16 MoM % = 2.68



BUS JOURNEY INTERCITY, STATE ROUTE, CHARGE PER PERSON

YoY % = 40.93 MoM % = 2.30



AIR FARE CHARGE FOR SPECIFIED ROUTES SINGLE JOURNEY

YoY % = 38.67 MoM % = 0.28



JOURNEY BY MOTORCYCLE (OKADA) PER DROP

YoY % = 81.26 MoM % = 18.92



WATER TRANSPORT: WATER WAY PASSENGER TRANSPORTATION

YoY % = 58.84 MoM % = -5.87

# Average Transport Fare by Categories -Niger State



#### **DECEMBER 2020**



BUS JOURNEY WITHIN CITY, PER DROP CONSTANT ROUTE

N386.29



BUS JOURNEY INTERCITY, STATE ROUTE, CHARGE PER PERSON

N2150.64



AIR FARE CHARGE FOR SPECIFIED ROUTES SINGLE JOURNEY

N36700.00



JOURNEY BY MOTORCYCLE (OKADA) PER DROP

N155.67



WATER TRANSPORT: WATER WAY PASSENGER TRANSPORTATION

N350.20

### **NOVEMBER 2020**



BUS JOURNEY WITHIN CITY, PER DROP CONSTANT ROUTE

N350.67



BUS JOURNEY INTERCITY, STATE ROUTE, CHARGE PER PERSON

N2000.00



AIR FARE CHARGE FOR SPECIFIED ROUTES SINGLE JOURNEY

N36550.00



JOURNEY BY MOTORCYCLE (OKADA) PER DROP

N150.88



WATER TRANSPORT: WATER WAY PASSENGER TRANSPORTATION

N330.85

### YoY % & MoM %



BUS JOURNEY WITHIN CITY, PER DROP CONSTANT ROUTE

YoY % = 129.93 MoM % = 10.16



BUS JOURNEY INTERCITY, STATE ROUTE, CHARGE PER PERSON

YoY % = 35.60 MoM % = 7.53



AIR FARE CHARGE FOR SPECIFIED ROUTES SINGLE JOURNEY

YoY % = 18.39 MoM % = 0.41



JOURNEY BY MOTORCYCLE (OKADA) PER DROP

YoY % = 72.97 MoM % = 3.17



WATER TRANSPORT: WATER WAY PASSENGER TRANSPORTATION

YoY % = 66.76 MoM % = 5.85

# Average Transport Fare by Categories -Ogun State



### **DECEMBER 2020**



BUS JOURNEY WITHIN CITY, PER DROP CONSTANT ROUTE

N350.08



BUS JOURNEY INTERCITY, STATE ROUTE, CHARGE PER PERSON

N2060.70



AIR FARE CHARGE FOR SPECIFIED ROUTES SINGLE JOURNEY

N35850.00



JOURNEY BY MOTORCYCLE (OKADA) PER DROP

N178.07



WATER TRANSPORT: WATER WAY PASSENGER TRANSPORTATION

N994.30

### **NOVEMBER 2020**



BUS JOURNEY WITHIN CITY, PER DROP CONSTANT ROUTE

N346.80



BUS JOURNEY INTERCITY, STATE ROUTE, CHARGE PER PERSON

N2000.50



AIR FARE CHARGE FOR SPECIFIED ROUTES SINGLE JOURNEY

N35600.00



JOURNEY BY MOTORCYCLE (OKADA) PER DROP

N170.90



WATER TRANSPORT: WATER WAY PASSENGER TRANSPORTATION

N989.40

### YoY % & MoM %



BUS JOURNEY WITHIN CITY, PER DROP CONSTANT ROUTE

YoY % = 108.38 MoM % = 0.95



BUS JOURNEY INTERCITY, STATE ROUTE, CHARGE PER PERSON

YoY % = 71.73 MoM % = 3.01



AIR FARE CHARGE FOR SPECIFIED ROUTES SINGLE JOURNEY

YoY % = 16.02 MoM % = 0.70



JOURNEY BY MOTORCYCLE (OKADA) PER DROP

YoY % = -10.07 MoM % = 4.20



WATER TRANSPORT: WATER WAY PASSENGER TRANSPORTATION

YoY % = 21.26 MoM % = 0.50

# Average Transport Fare by Categories -Ondo State



### **DECEMBER 2020**



BUS JOURNEY WITHIN CITY, PER DROP CONSTANT ROUTE

N387.92



BUS JOURNEY INTERCITY, STATE ROUTE, CHARGE PER PERSON

N2654.31



AIR FARE CHARGE FOR SPECIFIED ROUTES SINGLE JOURNEY

N35350.00



JOURNEY BY MOTORCYCLE (OKADA) PER DROP

N370.22



WATER TRANSPORT: WATER WAY PASSENGER TRANSPORTATION

N850.20

### **NOVEMBER 2020**



BUS JOURNEY WITHIN CITY, PER DROP CONSTANT ROUTE

N360.40



BUS JOURNEY INTERCITY, STATE ROUTE, CHARGE PER PERSON

N2500.00



AIR FARE CHARGE FOR SPECIFIED ROUTES SINGLE JOURNEY

N35200.00



JOURNEY BY MOTORCYCLE (OKADA) PER DROP

N345.20



WATER TRANSPORT: WATER WAY PASSENGER TRANSPORTATION

N800.30

### YoY % & MoM %



BUS JOURNEY WITHIN CITY, PER DROP CONSTANT ROUTE

YoY % = 117.93 MoM % = 7.64



BUS JOURNEY INTERCITY, STATE ROUTE, CHARGE PER PERSON

YoY % = 39.70 MoM % = 6.17



AIR FARE CHARGE FOR SPECIFIED ROUTES SINGLE JOURNEY

YoY % = 8.60 MoM % = 0.43



JOURNEY BY MOTORCYCLE (OKADA) PER DROP

YoY % = 95.88 MoM % = 7.25



WATER TRANSPORT: WATER WAY PASSENGER TRANSPORTATION

YoY % = 21.46 MoM % = 6.24

# Average Transport Fare by Categories





#### **DECEMBER 2020**



BUS JOURNEY WITHIN CITY, PER DROP CONSTANT ROUTE

N300.40



BUS JOURNEY INTERCITY, STATE ROUTE, CHARGE PER PERSON

N1920.79



AIR FARE CHARGE FOR SPECIFIED ROUTES SINGLE JOURNEY

N35400.00



JOURNEY BY MOTORCYCLE (OKADA) PER DROP

N290.10



WATER TRANSPORT: WATER WAY PASSENGER TRANSPORTATION

N650.14

### **NOVEMBER 2020**



BUS JOURNEY WITHIN CITY, PER DROP CONSTANT ROUTE

N289.47



BUS JOURNEY INTERCITY, STATE ROUTE, CHARGE PER PERSON

N1899.77



AIR FARE CHARGE FOR SPECIFIED ROUTES SINGLE JOURNEY

N35200.00



JOURNEY BY MOTORCYCLE (OKADA) PER DROP

N280.12



WATER TRANSPORT: WATER WAY PASSENGER TRANSPORTATION

N605.55

### YoY % & MoM %



BUS JOURNEY WITHIN CITY, PER DROP CONSTANT ROUTE

YoY % = 72.64 MoM % = 3.78



BUS JOURNEY INTERCITY, STATE ROUTE, CHARGE PER PERSON

YoY % = 60.47 MoM % = 1.11



AIR FARE CHARGE FOR SPECIFIED ROUTES SINGLE JOURNEY

YoY % = 38.28 MoM % = 0.57



JOURNEY BY MOTORCYCLE (OKADA) PER DROP

YoY % = 72.68 MoM % = 3.56



WATER TRANSPORT: WATER WAY PASSENGER TRANSPORTATION

YoY % = 33.77 MoM % = 7.36

# Average Transport Fare by Categories -Oyo State



### **DECEMBER 2020**



BUS JOURNEY WITHIN CITY, PER DROP CONSTANT ROUTE

N385.39



BUS JOURNEY INTERCITY, STATE ROUTE, CHARGE PER PERSON

N2395.13



AIR FARE CHARGE FOR SPECIFIED ROUTES SINGLE JOURNEY

N35350.00



JOURNEY BY MOTORCYCLE (OKADA) PER DROP

N245.10



WATER TRANSPORT: WATER WAY PASSENGER TRANSPORTATION

N600.00

### **NOVEMBER 2020**



BUS JOURNEY WITHIN CITY, PER DROP CONSTANT ROUTE

N370.29



BUS JOURNEY INTERCITY, STATE ROUTE, CHARGE PER PERSON

N2387.16



AIR FARE CHARGE FOR SPECIFIED ROUTES SINGLE JOURNEY

N35270.40



JOURNEY BY MOTORCYCLE (OKADA) PER DROP

N220.00



WATER TRANSPORT: WATER WAY PASSENGER TRANSPORTATION

N595.55

### YoY % & MoM %



BUS JOURNEY WITHIN CITY, PER DROP CONSTANT ROUTE

YoY % = 92.70 MoM % = 4.08



BUS JOURNEY INTERCITY, STATE ROUTE, CHARGE PER PERSON

YoY % = 50.83 MoM % = 0.33



AIR FARE CHARGE FOR SPECIFIED ROUTES SINGLE JOURNEY

YoY % = 37.55 MoM % = 0.23



JOURNEY BY MOTORCYCLE (OKADA) PER DROP

YoY % = 206.38 MoM % = 11.41



WATER TRANSPORT: WATER WAY PASSENGER TRANSPORTATION

YoY % = 26.85 MoM % = 0.75

# Average Transport Fare by Categories -Plateau State



### **DECEMBER 2020**



BUS JOURNEY WITHIN CITY, PER DROP CONSTANT ROUTE

N394.55



BUS JOURNEY INTERCITY, STATE ROUTE, CHARGE PER PERSON

N3070.20



AIR FARE CHARGE FOR SPECIFIED ROUTES SINGLE JOURNEY

N36500.00



JOURNEY BY MOTORCYCLE (OKADA) PER DROP

N300.05



WATER TRANSPORT: WATER WAY PASSENGER TRANSPORTATION

N640.20

### **NOVEMBER 2020**



BUS JOURNEY WITHIN CITY, PER DROP CONSTANT ROUTE

N388.49



BUS JOURNEY INTERCITY, STATE ROUTE, CHARGE PER PERSON

N3025.81



AIR FARE CHARGE FOR SPECIFIED ROUTES SINGLE JOURNEY

N36450.00



JOURNEY BY MOTORCYCLE (OKADA) PER DROP

N273.40



WATER TRANSPORT: WATER WAY PASSENGER TRANSPORTATION

N600.00

### YoY % & MoM %



BUS JOURNEY WITHIN CITY, PER DROP CONSTANT ROUTE

YoY % = 79.34 MoM % = 1.56



BUS JOURNEY INTERCITY, STATE ROUTE, CHARGE PER PERSON

YoY % = 33.60 MoM % = 1.47



AIR FARE CHARGE FOR SPECIFIED ROUTES SINGLE JOURNEY

YoY % = 31.06 MoM % = 0.14



JOURNEY BY MOTORCYCLE (OKADA) PER DROP

YoY % = 219.20 MoM % = 9.75



WATER TRANSPORT: WATER WAY PASSENGER TRANSPORTATION

YoY % = 73.50 MoM % = 6.70

# Average Transport Fare by Categories -Rivers State



### **DECEMBER 2020**



BUS JOURNEY WITHIN CITY, PER DROP CONSTANT ROUTE

N245.30



BUS JOURNEY INTERCITY, STATE ROUTE, CHARGE PER PERSON

N2100.15



AIR FARE CHARGE FOR SPECIFIED ROUTES SINGLE JOURNEY

N38250.00



JOURNEY BY MOTORCYCLE (OKADA) PER DROP

N374.08



WATER TRANSPORT: WATER WAY PASSENGER TRANSPORTATION

N2200.00

### **NOVEMBER 2020**



BUS JOURNEY WITHIN CITY, PER DROP CONSTANT ROUTE

N230.74



BUS JOURNEY INTERCITY, STATE ROUTE, CHARGE PER PERSON

N2000.00



AIR FARE CHARGE FOR SPECIFIED ROUTES SINGLE JOURNEY

N38100.00



JOURNEY BY MOTORCYCLE (OKADA) PER DROP

N355.00



WATER TRANSPORT: WATER WAY PASSENGER TRANSPORTATION

N2185.10

### YoY % & MoM %



BUS JOURNEY WITHIN CITY, PER DROP CONSTANT ROUTE

YoY % = 56.24 MoM % = 6.31



BUS JOURNEY INTERCITY, STATE ROUTE, CHARGE PER PERSON

YoY % = 31.26 MoM % = 5.01



AIR FARE CHARGE FOR SPECIFIED ROUTES SINGLE JOURNEY

YoY % = 7.90 MoM % = 0.39



JOURNEY BY MOTORCYCLE (OKADA) PER DROP

YoY % = 43.88 MoM % = 5.37



WATER TRANSPORT: WATER WAY PASSENGER TRANSPORTATION

YoY % = 22.29 MoM % = 0.68

# Average Transport Fare by Categories -Sokoto State



### **DECEMBER 2020**



BUS JOURNEY WITHIN CITY, PER DROP CONSTANT ROUTE

N300.00



BUS JOURNEY INTERCITY, STATE ROUTE, CHARGE PER PERSON

N3255.20



AIR FARE CHARGE FOR SPECIFIED ROUTES SINGLE JOURNEY

N33500.00



JOURNEY BY MOTORCYCLE (OKADA) PER DROP

N165.20



WATER TRANSPORT: WATER WAY PASSENGER TRANSPORTATION

N650.85

### **NOVEMBER 2020**



BUS JOURNEY WITHIN CITY, PER DROP CONSTANT ROUTE

N250.06



BUS JOURNEY INTERCITY, STATE ROUTE, CHARGE PER PERSON

N3100.00



AIR FARE CHARGE FOR SPECIFIED ROUTES SINGLE JOURNEY

N33200.00



JOURNEY BY MOTORCYCLE (OKADA) PER DROP

N160.25



WATER TRANSPORT: WATER WAY PASSENGER TRANSPORTATION

N600.00

### YoY % & MoM %



BUS JOURNEY WITHIN CITY, PER DROP CONSTANT ROUTE

YoY % = 105.48 MoM % = 19.97



BUS JOURNEY INTERCITY, STATE ROUTE, CHARGE PER PERSON

YoY % = 71.33 MoM % = 5.01



AIR FARE CHARGE FOR SPECIFIED ROUTES SINGLE JOURNEY

YoY % = 32.41 MoM % = 0.90



JOURNEY BY MOTORCYCLE (OKADA) PER DROP

YoY % = 75.74 MoM % = 3.09



WATER TRANSPORT: WATER WAY PASSENGER TRANSPORTATION

YoY % = 48.94 MoM % = 8.48

# Average Transport Fare by Categories -Taraba State



### **DECEMBER 2020**



BUS JOURNEY WITHIN CITY, PER DROP CONSTANT ROUTE

N400.15



BUS JOURNEY INTERCITY, STATE ROUTE, CHARGE PER PERSON

N2250.61



AIR FARE CHARGE FOR SPECIFIED ROUTES SINGLE JOURNEY

N35450.00



JOURNEY BY MOTORCYCLE (OKADA) PER DROP

N395.25



WATER TRANSPORT: WATER WAY PASSENGER TRANSPORTATION

N368.70

### **NOVEMBER 2020**



BUS JOURNEY WITHIN CITY, PER DROP CONSTANT ROUTE

N350.47



BUS JOURNEY INTERCITY, STATE ROUTE, CHARGE PER PERSON

N2196.23



AIR FARE CHARGE FOR SPECIFIED ROUTES SINGLE JOURNEY

N35250.00



JOURNEY BY MOTORCYCLE (OKADA) PER DROP

N360.40



WATER TRANSPORT: WATER WAY PASSENGER TRANSPORTATION

N328.25

### YoY % & MoM %



BUS JOURNEY WITHIN CITY, PER DROP CONSTANT ROUTE

YoY % = 64.67 MoM % = 14.18



BUS JOURNEY INTERCITY, STATE ROUTE, CHARGE PER PERSON

YoY % = 25.38 MoM % = 2.48



AIR FARE CHARGE FOR SPECIFIED ROUTES SINGLE JOURNEY

YoY % = 34.18 MoM % = 0.57



JOURNEY BY MOTORCYCLE (OKADA) PER DROP

YoY % = 108.03 MoM % = 9.67



WATER TRANSPORT: WATER WAY PASSENGER TRANSPORTATION

YoY % = 6.56 MoM % = 12.32

# Average Transport Fare by Categories -Yobe State



### **DECEMBER 2020**



BUS JOURNEY WITHIN CITY, PER DROP CONSTANT ROUTE

N350.55



BUS JOURNEY INTERCITY, STATE ROUTE, CHARGE PER PERSON

N1955.64



AIR FARE CHARGE FOR SPECIFIED ROUTES SINGLE JOURNEY

N37250.00



JOURNEY BY MOTORCYCLE (OKADA) PER DROP

N397.45



WATER TRANSPORT: WATER WAY PASSENGER TRANSPORTATION

N500.00

### **NOVEMBER 2020**



BUS JOURNEY WITHIN CITY, PER DROP CONSTANT ROUTE

N320.91



BUS JOURNEY INTERCITY, STATE ROUTE, CHARGE PER PERSON

N1900.00



AIR FARE CHARGE FOR SPECIFIED ROUTES SINGLE JOURNEY

N37000.00



JOURNEY BY MOTORCYCLE (OKADA) PER DROP

N347.12



WATER TRANSPORT: WATER WAY PASSENGER TRANSPORTATION

N485.26

### YoY % & MoM %



BUS JOURNEY WITHIN CITY, PER DROP CONSTANT ROUTE

YoY % = 119.09 MoM % = 9.24



BUS JOURNEY INTERCITY, STATE ROUTE, CHARGE PER PERSON

YoY % = 51.95 MoM % = 2.93



AIR FARE CHARGE FOR SPECIFIED ROUTES SINGLE JOURNEY

YoY % = 22.13 MoM % = 0.68



JOURNEY BY MOTORCYCLE (OKADA) PER DROP

YoY % = 122.04 MoM % = 14.50



WATER TRANSPORT: WATER WAY PASSENGER TRANSPORTATION

YoY % = 38.89 MoM % = 3.04

# Average Transport Fare by Categories -Zamfara State



#### **DECEMBER 2020**



BUS JOURNEY WITHIN CITY, PER DROP CONSTANT ROUTE

N600.50



BUS JOURNEY INTERCITY, STATE ROUTE, CHARGE PER PERSON

N1800.00



AIR FARE CHARGE FOR SPECIFIED ROUTES SINGLE JOURNEY

N36350.00



JOURNEY BY MOTORCYCLE (OKADA) PER DROP

N195.02



WATER TRANSPORT: WATER WAY PASSENGER TRANSPORTATION

N550.40

### **NOVEMBER 2020**



BUS JOURNEY WITHIN CITY, PER DROP CONSTANT ROUTE

N595.22



BUS JOURNEY INTERCITY, STATE ROUTE, CHARGE PER PERSON

N1790.10



AIR FARE CHARGE FOR SPECIFIED ROUTES SINGLE JOURNEY

N36200.00



JOURNEY BY MOTORCYCLE (OKADA) PER DROP

N185.64



WATER TRANSPORT: WATER WAY PASSENGER TRANSPORTATION

N500.00

### YoY % & MoM %



BUS JOURNEY WITHIN CITY, PER DROP CONSTANT ROUTE

YoY % = 79.79 MoM % = 0.89



BUS JOURNEY INTERCITY, STATE ROUTE, CHARGE PER PERSON

YoY % = 44.58 MoM % = 0.55



AIR FARE CHARGE FOR SPECIFIED ROUTES SINGLE JOURNEY

YoY % = 12.09 MoM % = 0.41



JOURNEY BY MOTORCYCLE (OKADA) PER DROP

YoY % = 143.78 MoM % = 5.05



WATER TRANSPORT: WATER WAY PASSENGER TRANSPORTATION

YoY % = 55.04 MoM % = 10.08

# **METHODOLOGY**

Field work is done solely by over 700 NBS Staff in all States of the federation supported by supervisors who are monitored by internal and external observers.

Prices are collected across all the 774 local governments across all States and the FCT from over 10,000 respondents and locations and reflect actual prices households state they actually bought those fuels together with the prices reportedly sold by the fuel suppliers.

The average of all these prices is then reported for each state and the average for the country is the average for the state.

NBS audit team subsequently conducts randomly selected verification of prices recorded.

# ACKNOWLEDGEMENTS/CONTACTS

# Acknowledgements

We acknowledge our technical partners, Proshare in the design, concept and production of this publication.



# **Contact Us**

@nigerianstat

- **F** NBSNigeria
- www.nigerianstat.gov.ng

- Head Office Address
  Plot 762, Independence Avenue, Central
  Business District, FCT, Abuja Nigeria.
- +234 803 386 5388
- feedback@nigerianstat.gov.ng