



Report Date: March 2018

Data Source: National Bureau of Statistics (NBS)

Contents

Executive Summary	1
Average Transport Fare Across States	
-States Bus Journey Within City, Per Drop Constant Route	2
-States Bus Journey Intercity, State Route, Charge per person	3
-Air Fare Charge for Specified Routes Single Journey	4
-Journey by Motorcycle (Okada) Per Drop	5
-Waterway Passenger Transport	
Average Transport Fare by Categories - All States	
Abia	7
Abuja	
Adamawa	
Akwa Ibom	
Anambra	
Bauchi Control of the	
Bayelsa Davies	
Benue Perso	
Borno Cross River	
Delta	
Ebonyi	
Edo	
Ekiti	
Enugu_	
Gombe	
lmo	
Jigawa	
Kaduna	
Kano	
Katsina	
Kebbi Kasi	
Kogi	29
Kwara	
Lagos	32
Nassarawa Niger	
Ogun	
Ondo	
Osun	
Оуо	
Plateau	38
Rivers	
Sokoto	
Taraba	
7	42
Zamfara	43
Mathadalam	
Methodology	44
Acknowledgment and Contact	45

Executive Summary

The Transport fare watch report for February 2018 covers the following categories namely bus journey within the city per drop constant route; bus journey intercity, state route, charge per person; air fare charge for specified routes single journey; journey by motorcycle (Okada) per drop; and water way passenger transport.

Average fare paid by commuters for bus journey within the city decreased by -6.53% month-on-month and 39.89% year-on-year to N171.85 in February 2018 from N183.86 in January 2018. States with highest bus journey fare within city were Abuja FCT (N370.50), Cross River (N275.00) and Nasarawa (N235.00) while States with lowest bus journey fare within city were Bauchi (N85.00), Anambra (N96.25) and Plateau (N105.00).

Average fare paid by commuters for bus journey intercity decreased by -6.44% month-on-month and 25.23% year-on-year to N1,768.07 in February 2018 from N1,889.69 in January 2018. States with highest bus journey fare intercity were Abuja FCT (N4,333.33), Adamawa (N3,250.00) and Borno (N2,700.00) while States with lowest bus journey fare within city were Yobe (N950.00), Enugu (N1,086.11) and Katsina (N1,136.36).

Average fare paid by air passengers for specified routes single journey decreased by 1.47% month-on-month and increased 6.02% year-on-year to N32,567.60 in February 2018 from N33,055.01 in January 2018.. States with highest air fare were Abuja FCT (N49,000.00), Edo (N40,300.00) and Lagos (N40,500.00) while States with lowest air fare were Osun (N25,714.89), Katsina (N25,200.00) and Oyo (N25,000.00).

Average fare paid by commuters for journey by motorcycle per drop decreased by 8.40% month-on-month and 17.03% year-on-year to N109.93 in February 2018 from N120.01 in January 2018. States with highest journey fare by motorcycle per drop were Bayelsa (N196.25), Ondo (N194.78) and Rivers (N194.74) while states with lowest journey fare by motorcycle per drop were Bauchi (N55.56), Jigawa (N53.57) and Ekiti (N60.47).

Average fare paid by passengers for water way passenger transport decreased by 6.63% month-on-month and 4.53% year-on-year to N595.76 in February 2018 from N638.04 in January 2018. States with highest fare by water way passenger transport were Bayelsa (N1,840.00), Rivers (N2,050.00) and Delta (N1,521.67) while states with lowest fare by water way passenger transport were Abuja FCT (N250.45), Gombe (N180.00) and Borno (N152.00).

Average Transport Fare Across States -Bus Journey Within City, Per Drop Constant Route





YoY = 39.89%

N122.85

February 2017 Average



N171.85



MoM = -6.53%

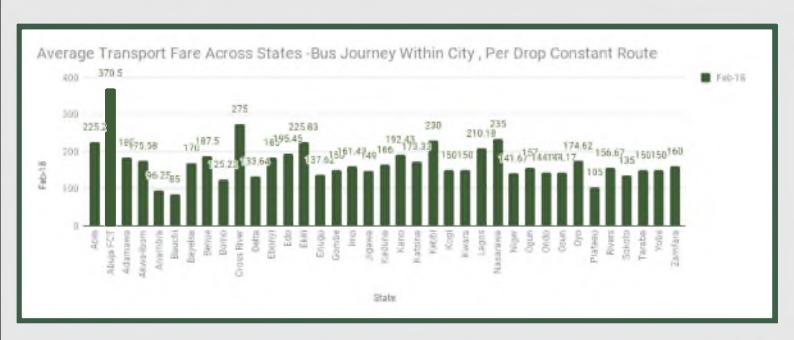
N183.86

January 2018 Average

STATES WITH THE HIGHEST AVERAGE PRICES IN FEBRUARY 2018

	Feb-18	YoY%	MoM %
ABUJA FCT	N370.50	43.88%	-2.50%
CROSS RIVER	N275.00	23.13%	-9.41%
NASARAWA	N235.00	127.42%	-2.08%

	Feb-18	YoY %	MoM %
PLATEAU	N105.00	33.64%	-12.68%
ANAMBRA	N96.25	3.80%	-14.57%
BAUCHI	N85.00	-15.00%	-12.07%



Average Transport Fare Across States

-Bus Journey Intercity, State Route, Charge Per Person

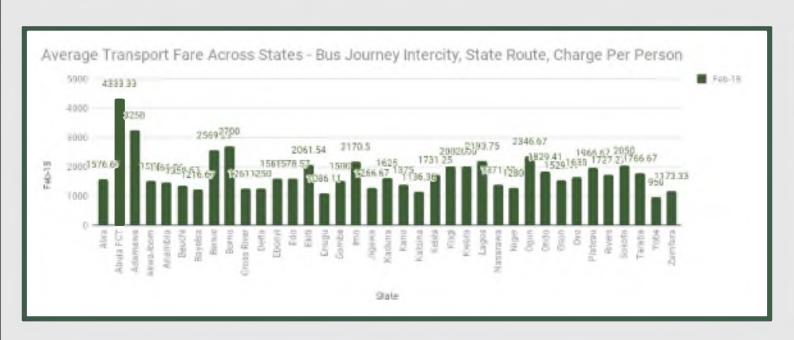




STATES WITH THE HIGHEST AVERAGE PRICES IN FEBRUARY 2018

	Feb-18	YoY %	MoM %
ABUJA FCT	N4333.33	-5.11%	-22.96%
ADAMAWA	N3250.00	-2.99%	-3.23%
BORNO	N2700.00	15.71%	-10.00%

	Feb-18	YoY %	МоМ %
KATSINA	N1136.36	19.62%	1.98%
ENUGU	N1086.11	3.06%	-5.56%
YOBE	N950.00	-15.56%	-17.39%



Average Transport Fare Across States -Air Fare Charge For Specified Routes Single Journey

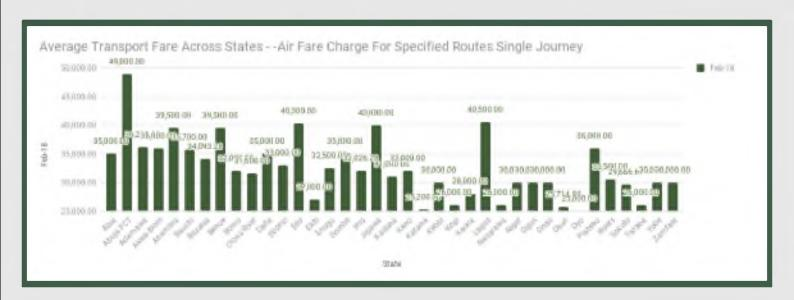




STATES WITH THE HIGHEST AVERAGE PRICES IN FEBRUARY 2018


	Feb-18	YoY%	MoM%
ABUJA FCT	N49,000.00	40.00%	0.00%
LAGOS	N40,500.00	35.00%	0.00%
EDO	N40,300.00	0.75%	-1.71%

	Feb-18	YoY%	MoM%
OSUN	N25,714.89		0.00%
KATSINA	N25,200.00	20.00%	-3.08%
ОУО	N25,000.00	-16.67%	-16.67%



Average Transport Fare Across States -Journey by Motorcycle (Okada) Per Drop

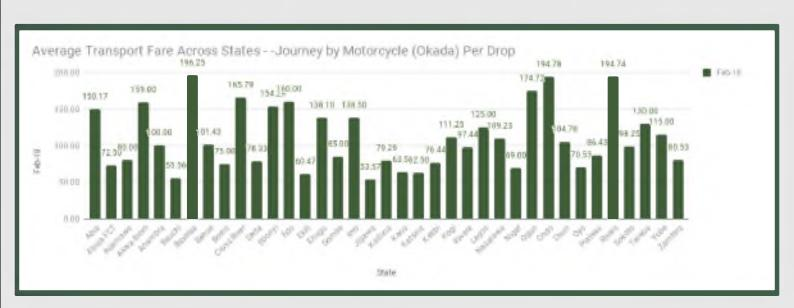




STATES WITH THE HIGHEST AVERAGE PRICES IN FEBRUARY 2018

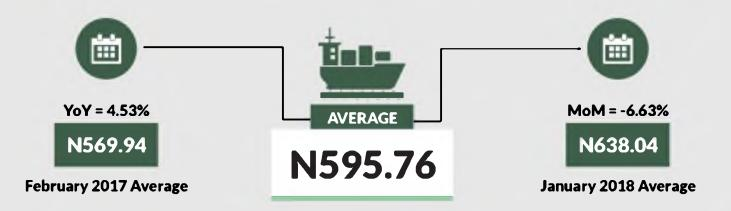
	Feb-18	YoY%	МоМ%
BAYELSA	N196.25	194.38%	1.29%
ONDO	N194.78	54.73%	-2.98%
RIVERS	N194.74	27.70%	-2.69%

	Feb-18	YoY%	МоМ%
EKITI	N60.47	12.67%	-27.61%
BAUCHI	N55.56	-62.96%	-14.53%
JIGAWA	N53.57	-30.36%	-22.16%



Average Transport Fare Across States-Waterway Passenger Transport

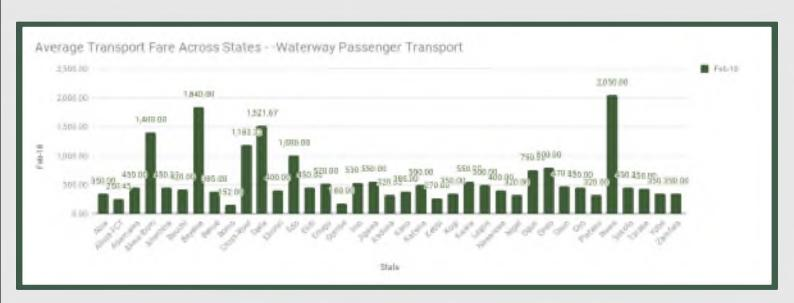




STATES WITH THE HIGHEST AVERAGE PRICES IN FEBRUARY 2018

	Feb-18	YoY%	MoM%
RIVERS	N2050.00	53.75%	-2.38%
BAYELSA	N1840.00	338.01%	-6.24%
DELTA	N1521.67	338.01%	-7.85%

	Feb-18	YoY%	МоМ%
ABUJA FCT	N250.45	13.45%	0.18%
GOMBE	N180.00	20.00%	0.00%
BORNO	N152.00	28.93%	0.00%



Average Transport Fare by Categories-Abia State



FEBRUARY 2018



BUS JOURNEY WITHIN CITY, PER DROP CONSTANT ROUTE

N225.2



BUS JOURNEY INTERCITY, STATE ROUTE, CHARGE PER PERSON

N1576.67



AIR FARE CHARGE FOR SPECIFIED ROUTES SINGLE JOURNEY

N35000



JOURNEY BY MOTORCYCLE (OKADA) PER DROP

N150.17



WATER TRANSPORT: WATER WAY PASSENGER TRANSPORTATION

N350

JANUARY 2018



BUS JOURNEY WITHIN CITY, PER DROP CONSTANT ROUTE

N250



BUS JOURNEY INTERCITY, STATE ROUTE, CHARGE PER PERSON

N1642.86



AIR FARE CHARGE FOR SPECIFIED ROUTES SINGLE JOURNEY

N35000



JOURNEY BY MOTORCYCLE (OKADA) PER DROP

N151.82



WATER TRANSPORT: WATER WAY PASSENGER TRANSPORTATION

N350

YoY % & MoM %



BUS JOURNEY
WITHIN CITY,
PER DROP
CONSTANT ROUTE

YoY % = 72.13 MoM % = -9.92



BUS JOURNEY
INTERCITY,
STATE ROUTE,
CHARGE PER PERSON

YoY % = 130.73 MoM % = -4.03



AIR FARE CHARGE FOR SPECIFIED ROUTES SINGLE JOURNEY

YoY % = 4.28 MoM % = 0



JOURNEY BY MOTORCYCLE (OKADA) PER DROP

YoY % = -0.72 MoM % = -1.09



WATER TRANSPORT: WATER WAY PASSENGER TRANSPORTATION

YoY % = 5.73 MoM % = 0

Average Transport Fare by Categories -Abuja FCT



FEBRUARY 2018



BUS JOURNEY WITHIN CITY, PER DROP CONSTANT ROUTE

N370.50



BUS JOURNEY INTERCITY, STATE ROUTE, CHARGE PER PERSON

N4333.33



AIR FARE CHARGE FOR SPECIFIED ROUTES SINGLE JOURNEY

N49000.00



JOURNEY BY MOTORCYCLE (OKADA) PER DROP

N72.50



WATER TRANSPORT: WATER WAY PASSENGER TRANSPORTATION

N250.45

JANUARY 2018



BUS JOURNEY
WITHIN CITY,
PER DROP
CONSTANT ROUTE

N380.00



BUS JOURNEY INTERCITY, STATE ROUTE, CHARGE PER PERSON

N5625.00



AIR FARE CHARGE FOR SPECIFIED ROUTES SINGLE JOURNEY

N49000.00



JOURNEY BY MOTORCYCLE (OKADA) PER DROP

N90.00



WATER TRANSPORT: WATER WAY PASSENGER TRANSPORTATION

N250.00

YoY % & MoM %



BUS JOURNEY
WITHIN CITY,
PER DROP
CONSTANT ROUTE

YoY % = 43.88 MoM % = -2.50



BUS JOURNEY
INTERCITY,
STATE ROUTE,
CHARGE PER PERSON

YoY % = -5.11 MoM % = -22.96



AIR FARE CHARGE FOR SPECIFIED ROUTES SINGLE JOURNEY

YoY % = 40.00MoM % = 0.00



JOURNEY BY MOTORCYCLE (OKADA) PER DROP

YoY % = -12.30 MoM % = -19.44



WATER TRANSPORT: WATER WAY PASSENGER TRANSPORTATION

YoY % = 13.45

MoM % = 0.18

Average Transport Fare by Categories -Adamawa State



FEBRUARY 2018



BUS JOURNEY WITHIN CITY, PER DROP CONSTANT ROUTE

N185.00



BUS JOURNEY INTERCITY, STATE ROUTE, CHARGE PER PERSON

N3250.00



AIR FARE CHARGE FOR SPECIFIED ROUTES SINGLE JOURNEY

N36200.00



JOURNEY BY MOTORCYCLE (OKADA) PER DROP

N80.00



WATER TRANSPORT: WATER WAY PASSENGER TRANSPORTATION

N450.00

JANUARY 2018



BUS JOURNEY WITHIN CITY, PER DROP CONSTANT ROUTE

N200.00



BUS JOURNEY INTERCITY, STATE ROUTE, CHARGE PER PERSON

N3358.57



AIR FARE CHARGE FOR SPECIFIED ROUTES SINGLE JOURNEY

N36200.00



JOURNEY BY MOTORCYCLE (OKADA) PER DROP

N90.00



WATER TRANSPORT: WATER WAY PASSENGER TRANSPORTATION

N450.00

YoY % & MoM %



BUS JOURNEY
WITHIN CITY,
PER DROP
CONSTANT ROUTE

YoY % = -7.50 MoM % = -7.50



BUS JOURNEY
INTERCITY,
STATE ROUTE,
CHARGE PER PERSON

YoY % = -2.99 MoM % = -3.23



AIR FARE CHARGE FOR SPECIFIED ROUTES SINGLE JOURNEY

YoY % = 3.43 MoM % = 0.00



JOURNEY BY MOTORCYCLE (OKADA) PER DROP

YoY % = 13.56 MoM % = -11.11



WATER TRANSPORT: WATER WAY PASSENGER TRANSPORTATION

YoY % = 6.50 MoM % = 0.00

Average Transport Fare by Categories -Akwa Ibom State



FEBRUARY 2018



BUS JOURNEY WITHIN CITY, PER DROP CONSTANT ROUTE

N175.58



BUS JOURNEY INTERCITY, STATE ROUTE, CHARGE PER PERSON

N1500.00



AIR FARE CHARGE FOR SPECIFIED ROUTES SINGLE JOURNEY

N36000.00



JOURNEY BY MOTORCYCLE (OKADA) PER DROP

N159.00



WATER TRANSPORT: WATER WAY PASSENGER TRANSPORTATION

N1400.00

JANUARY 2018



BUS JOURNEY
WITHIN CITY,
PER DROP
CONSTANT ROUTE

N208.00



BUS JOURNEY INTERCITY, STATE ROUTE, CHARGE PER PERSON

N1685.71



AIR FARE CHARGE FOR SPECIFIED ROUTES SINGLE JOURNEY

N37000.00



JOURNEY BY MOTORCYCLE (OKADA) PER DROP

N158.33



WATER TRANSPORT: WATER WAY PASSENGER TRANSPORTATION

N1566.67

YoY % & MoM %



BUS JOURNEY
WITHIN CITY,
PER DROP
CONSTANT ROUTE

YoY % = 17.05 MoM % = -15.59



BUS JOURNEY
INTERCITY,
STATE ROUTE,
CHARGE PER PERSON

YoY % = 71.43 MoM % = -11.02



AIR FARE CHARGE FOR SPECIFIED ROUTES SINGLE JOURNEY

YoY % = 2.86 MoM % = -2.70



JOURNEY BY MOTORCYCLE (OKADA) PER DROP

YoY % = 15.94 MoM % = 0.42



WATER TRANSPORT: WATER WAY PASSENGER TRANSPORTATION

YoY % = 3.70 MoM % = -10.64

Average Transport Fare by Categories-Anambra State



FEBRUARY 2018



BUS JOURNEY WITHIN CITY, PER DROP CONSTANT ROUTE

N96.25



BUS JOURNEY INTERCITY, STATE ROUTE, CHARGE PER PERSON

N1466.86



AIR FARE CHARGE FOR SPECIFIED ROUTES SINGLE JOURNEY

N39500



JOURNEY BY MOTORCYCLE (OKADA) PER DROP

N100.00



WATER TRANSPORT: WATER WAY PASSENGER TRANSPORTATION

N450.00

JANUARY 2018



BUS JOURNEY
WITHIN CITY,
PER DROP
CONSTANT ROUTE

N112.67



BUS JOURNEY INTERCITY, STATE ROUTE, CHARGE PER PERSON

N1486.67



AIR FARE CHARGE FOR SPECIFIED ROUTES SINGLE JOURNEY

N39500



JOURNEY BY MOTORCYCLE (OKADA) PER DROP

N118.67



WATER TRANSPORT: WATER WAY PASSENGER TRANSPORTATION

N450.00

YoY % & MoM %



BUS JOURNEY
WITHIN CITY,
PER DROP
CONSTANT ROUTE

YoY % = 3.80 MoM % = -14.57



BUS JOURNEY
INTERCITY,
STATE ROUTE,
CHARGE PER PERSON

YoY % = 70.75 MoM % = -1.33



AIR FARE CHARGE FOR SPECIFIED ROUTES SINGLE JOURNEY

YoY % = 45.47 MoM % = 0.00



JOURNEY BY MOTORCYCLE (OKADA) PER DROP

YoY % = -3.51 MoM % = -15.73



WATER TRANSPORT: WATER WAY PASSENGER TRANSPORTATION

YoY % = -3.13

MoM % = 0.00

Average Transport Fare by Categories -Bauchi State



FEBRUARY 2018



BUS JOURNEY WITHIN CITY, PER DROP CONSTANT ROUTE

N85.00



BUS JOURNEY INTERCITY, STATE ROUTE, CHARGE PER PERSON

N1358.57



AIR FARE CHARGE FOR SPECIFIED ROUTES SINGLE JOURNEY

N35700.00



JOURNEY BY MOTORCYCLE (OKADA) PER DROP

N55.56



WATER TRANSPORT: WATER WAY PASSENGER TRANSPORTATION

N420.00

JANUARY 2018



BUS JOURNEY
WITHIN CITY,
PER DROP
CONSTANT ROUTE

N96.67



BUS JOURNEY INTERCITY, STATE ROUTE, CHARGE PER PERSON

N1407.14



AIR FARE CHARGE FOR SPECIFIED ROUTES SINGLE JOURNEY

N35000.00



JOURNEY BY MOTORCYCLE (OKADA) PER DROP

N65.00



WATER TRANSPORT: WATER WAY PASSENGER TRANSPORTATION

N420.00

YoY % & MoM %



BUS JOURNEY
WITHIN CITY,
PER DROP
CONSTANT ROUTE

YoY % = -15.00 MoM % = -12.07



BUS JOURNEY
INTERCITY,
STATE ROUTE,
CHARGE PER PERSON

YoY % = 59.83 MoM % = -3.45



AIR FARE CHARGE FOR SPECIFIED ROUTES SINGLE JOURNEY

YoY % = 2.00 MoM % = 2.00



JOURNEY BY MOTORCYCLE (OKADA) PER DROP

YoY % = -16.67 MoM % = -14.5



WATER TRANSPORT: WATER WAY PASSENGER TRANSPORTATION

YoY % = -0.02

MoM % = 0.00

Average Transport Fare by Categories-Bayelsa State



FEBRUARY 2018



BUS JOURNEY WITHIN CITY, PER DROP CONSTANT ROUTE

N170.00



BUS JOURNEY INTERCITY, STATE ROUTE, CHARGE PER PERSON

N1216.67



AIR FARE CHARGE FOR SPECIFIED ROUTES SINGLE JOURNEY

N34093.27



JOURNEY BY MOTORCYCLE (OKADA) PER DROP

N196.25



WATER TRANSPORT: WATER WAY PASSENGER TRANSPORTATION

N1840.00

JANUARY 2018



BUS JOURNEY
WITHIN CITY,
PER DROP
CONSTANT ROUTE

N175.00



BUS JOURNEY INTERCITY, STATE ROUTE, CHARGE PER PERSON

N1122.73



AIR FARE CHARGE FOR SPECIFIED ROUTES SINGLE JOURNEY

N34093.27



JOURNEY BY MOTORCYCLE (OKADA) PER DROP

N193.75



WATER TRANSPORT: WATER WAY PASSENGER TRANSPORTATION

N1962.50

YoY % & MoM %



BUS JOURNEY
WITHIN CITY,
PER DROP
CONSTANT ROUTE

YoY % = 33.41 MoM % = -2.86



BUS JOURNEY
INTERCITY,
STATE ROUTE,
CHARGE PER PERSON

YoY % = 20.33 MoM % = 8.37



AIR FARE CHARGE FOR SPECIFIED ROUTES SINGLE JOURNEY

YoY % = 15.57 MoM % = 0.00



JOURNEY BY MOTORCYCLE (OKADA) PER DROP

YoY % = 30.83 MoM % = 1.29



WATER TRANSPORT: WATER WAY PASSENGER TRANSPORTATION

YoY % = -4.83

MoM % = -6.24

Average Transport Fare by Categories-Benue State



FEBRUARY 2018



BUS JOURNEY WITHIN CITY, PER DROP CONSTANT ROUTE

N187.50



BUS JOURNEY INTERCITY, STATE ROUTE, CHARGE PER PERSON

N2569.23



AIR FARE CHARGE FOR SPECIFIED ROUTES SINGLE JOURNEY

N39500.00



JOURNEY BY MOTORCYCLE (OKADA) PER DROP

N101.43



WATER TRANSPORT: WATER WAY PASSENGER TRANSPORTATION

N385.00

JANUARY 2018



BUS JOURNEY
WITHIN CITY,
PER DROP
CONSTANT ROUTE

N220.00



BUS JOURNEY INTERCITY, STATE ROUTE, CHARGE PER PERSON

N2871.43



AIR FARE CHARGE FOR SPECIFIED ROUTES SINGLE JOURNEY

N40000.00



JOURNEY BY MOTORCYCLE (OKADA) PER DROP

N120.75



WATER TRANSPORT: WATER WAY PASSENGER TRANSPORTATION

N450.00

YoY % & MoM %



BUS JOURNEY
WITHIN CITY,
PER DROP
CONSTANT ROUTE

YoY % = 41.51 MoM % = -14.77



BUS JOURNEY
INTERCITY,
STATE ROUTE,
CHARGE PER PERSON

YoY % = 36.53 MoM % = -10.52



AIR FARE CHARGE FOR SPECIFIED ROUTES SINGLE JOURNEY

YoY % = 36.92 MoM % = -1.25



JOURNEY BY MOTORCYCLE (OKADA) PER DROP

YoY % = -7.79 MoM % = -16.00



WATER TRANSPORT: WATER WAY PASSENGER TRANSPORTATION

YoY % = -20.62

MoM % = -14.44

Average Transport Fare by Categories-Borno State



FEBRUARY 2018



BUS JOURNEY WITHIN CITY, PER DROP CONSTANT ROUTE

N125.22



BUS JOURNEY INTERCITY, STATE ROUTE, CHARGE PER PERSON

N2700.00



AIR FARE CHARGE FOR SPECIFIED ROUTES SINGLE JOURNEY

N32000.00



JOURNEY BY MOTORCYCLE (OKADA) PER DROP

N75.00



WATER TRANSPORT: WATER WAY PASSENGER TRANSPORTATION

N152.00

JANUARY 2018



BUS JOURNEY
WITHIN CITY,
PER DROP
CONSTANT ROUTE

N120.00



BUS JOURNEY INTERCITY, STATE ROUTE, CHARGE PER PERSON

N3000.00



AIR FARE CHARGE FOR SPECIFIED ROUTES SINGLE JOURNEY

N33500.00



JOURNEY BY MOTORCYCLE (OKADA) PER DROP

N80.00



WATER TRANSPORT: WATER WAY PASSENGER TRANSPORTATION

N152.00

YoY % & MoM %



BUS JOURNEY
WITHIN CITY,
PER DROP
CONSTANT ROUTE

YoY % = 82.14 MoM % = 4.35



BUS JOURNEY
INTERCITY,
STATE ROUTE,
CHARGE PER PERSON

YoY % = 15.71 MoM % = -10.00



AIR FARE CHARGE FOR SPECIFIED ROUTES SINGLE JOURNEY

YoY % = -10.81 MoM % = -4.48



JOURNEY BY MOTORCYCLE (OKADA) PER DROP

YoY % = 0.00 MoM % = -6.25



WATER TRANSPORT: WATER WAY PASSENGER TRANSPORTATION

YoY % = 28.93 MoM % = 0.00

Average Transport Fare by Categories -Cross River State



FEBRUARY 2018



BUS JOURNEY WITHIN CITY, PER DROP CONSTANT ROUTE

N275.00



BUS JOURNEY INTERCITY, STATE ROUTE, CHARGE PER PERSON

N1261.11



AIR FARE CHARGE FOR SPECIFIED ROUTES SINGLE JOURNEY

N31600.00



JOURNEY BY MOTORCYCLE (OKADA) PER DROP

N165.79



WATER TRANSPORT: WATER WAY PASSENGER TRANSPORTATION

N1183.33

JANUARY 2018



BUS JOURNEY WITHIN CITY, PER DROP CONSTANT ROUTE

N303.57



BUS JOURNEY INTERCITY, STATE ROUTE, CHARGE PER PERSON

N1307.50



AIR FARE CHARGE FOR SPECIFIED ROUTES SINGLE JOURNEY

N35000.00



JOURNEY BY MOTORCYCLE (OKADA) PER DROP

N150.50



WATER TRANSPORT: WATER WAY PASSENGER TRANSPORTATION

N1877.78

YoY % & MoM %



BUS JOURNEY
WITHIN CITY,
PER DROP
CONSTANT ROUTE

YoY % = 23.13 MoM % = -9.41



BUS JOURNEY
INTERCITY,
STATE ROUTE,
CHARGE PER PERSON

YoY % = -4.22 MoM % = -3.55



AIR FARE CHARGE FOR SPECIFIED ROUTES SINGLE JOURNEY

YoY % = -11.63 MoM % = -9.71



JOURNEY BY MOTORCYCLE (OKADA) PER DROP

YoY % = 56.58 MoM % = 10.16



WATER TRANSPORT: WATER WAY PASSENGER TRANSPORTATION

YoY % = -30.39 MoM % = -36.98

Average Transport Fare by Categories-Delta State



FEBRUARY 2018



BUS JOURNEY WITHIN CITY, PER DROP CONSTANT ROUTE

N133.64



BUS JOURNEY INTERCITY, STATE ROUTE, CHARGE PER PERSON

N1250.00



AIR FARE CHARGE FOR SPECIFIED ROUTES SINGLE JOURNEY

N35000.00



JOURNEY BY MOTORCYCLE (OKADA) PER DROP

N78.33



WATER TRANSPORT: WATER WAY PASSENGER TRANSPORTATION

N1521.67

JANUARY 2018



BUS JOURNEY
WITHIN CITY,
PER DROP
CONSTANT ROUTE

N155.56



BUS JOURNEY INTERCITY, STATE ROUTE, CHARGE PER PERSON

N1358.33



AIR FARE CHARGE FOR SPECIFIED ROUTES SINGLE JOURNEY

N36000.00



JOURNEY BY MOTORCYCLE (OKADA) PER DROP

N94.17



WATER TRANSPORT: WATER WAY PASSENGER TRANSPORTATION

N1651.23

YoY % & MoM %



BUS JOURNEY
WITHIN CITY,
PER DROP
CONSTANT ROUTE

YoY % = -3.78 MoM % = -14.09



BUS JOURNEY
INTERCITY,
STATE ROUTE,
CHARGE PER PERSON

YoY % = 23.87 MoM % = -7.98



AIR FARE CHARGE FOR SPECIFIED ROUTES SINGLE JOURNEY

YoY % = 0.00 MoM % = -2.78



JOURNEY BY MOTORCYCLE (OKADA) PER DROP

YoY % = -4.26 MoM % = -16.81



WATER TRANSPORT: WATER WAY PASSENGER TRANSPORTATION

YoY % = -6.84

MoM % = -7.85

Average Transport Fare by Categories -Ebonyi State



FEBRUARY 2018



BUS JOURNEY WITHIN CITY, PER DROP CONSTANT ROUTE

N185.00



BUS JOURNEY INTERCITY, STATE ROUTE, CHARGE PER PERSON

N1585.71



AIR FARE CHARGE FOR SPECIFIED ROUTES SINGLE JOURNEY

N33000.00



JOURNEY BY MOTORCYCLE (OKADA) PER DROP

N154.29



WATER TRANSPORT: WATER WAY PASSENGER TRANSPORTATION

N400.00

JANUARY 2018



BUS JOURNEY
WITHIN CITY,
PER DROP
CONSTANT ROUTE

N200.00



BUS JOURNEY INTERCITY, STATE ROUTE, CHARGE PER PERSON

N1816.67



AIR FARE CHARGE FOR SPECIFIED ROUTES SINGLE JOURNEY

N33000.00



JOURNEY BY MOTORCYCLE (OKADA) PER DROP

N191.67



WATER TRANSPORT: WATER WAY PASSENGER TRANSPORTATION

N400.00

YoY % & MoM %



BUS JOURNEY
WITHIN CITY,
PER DROP
CONSTANT ROUTE

YoY % = 5.71 MoM % = -7.50



BUS JOURNEY
INTERCITY,
STATE ROUTE,
CHARGE PER PERSON

YoY % = 111.43 MoM % = -12.71



AIR FARE CHARGE FOR SPECIFIED ROUTES SINGLE JOURNEY

YoY % = 22.22 MoM % = 0.00



JOURNEY BY MOTORCYCLE (OKADA) PER DROP

YoY % = 32.24 MoM % = -19.50



WATER TRANSPORT: WATER WAY PASSENGER TRANSPORTATION

YoY % = 14.29 MoM % = 0.00

Average Transport Fare by Categories-Edo State



FEBRUARY 2018



BUS JOURNEY WITHIN CITY, PER DROP CONSTANT ROUTE

N195.45



BUS JOURNEY INTERCITY, STATE ROUTE, CHARGE PER PERSON

N1578.57



AIR FARE CHARGE FOR SPECIFIED ROUTES SINGLE JOURNEY

N40300.00



JOURNEY BY MOTORCYCLE (OKADA) PER DROP

N160.00



WATER TRANSPORT: WATER WAY PASSENGER TRANSPORTATION

N1000.00

JANUARY 2018



BUS JOURNEY
WITHIN CITY,
PER DROP
CONSTANT ROUTE

N236.25



BUS JOURNEY INTERCITY, STATE ROUTE, CHARGE PER PERSON

N1962.50



AIR FARE CHARGE FOR SPECIFIED ROUTES SINGLE JOURNEY

N41000.00



JOURNEY BY MOTORCYCLE (OKADA) PER DROP

N174.17



WATER TRANSPORT: WATER WAY PASSENGER TRANSPORTATION

N1000.00

YoY % & MoM %



BUS JOURNEY
WITHIN CITY,
PER DROP
CONSTANT ROUTE

YoY % = 54.82 MoM % = -17.27



BUS JOURNEY
INTERCITY,
STATE ROUTE,
CHARGE PER PERSON

YoY % = 78.71 MoM % = -19.56



AIR FARE CHARGE FOR SPECIFIED ROUTES SINGLE JOURNEY

YoY % = 0.75 MoM % = -1.71



JOURNEY BY MOTORCYCLE (OKADA) PER DROP

YoY % = 6.08 MoM % = -8.13



WATER TRANSPORT: WATER WAY PASSENGER TRANSPORTATION

YoY % = 12.34

MoM % = 0.00

Average Transport Fare by Categories-Ekiti State



FEBRUARY 2018



BUS JOURNEY WITHIN CITY, PER DROP CONSTANT ROUTE

N225.83



BUS JOURNEY INTERCITY, STATE ROUTE, CHARGE PER PERSON

N2061.54



AIR FARE CHARGE FOR SPECIFIED ROUTES SINGLE JOURNEY

N27000.00



JOURNEY BY MOTORCYCLE (OKADA) PER DROP

N60.47



WATER TRANSPORT: WATER WAY PASSENGER TRANSPORTATION

N450.00

JANUARY 2018



BUS JOURNEY
WITHIN CITY,
PER DROP
CONSTANT ROUTE

N224.00



BUS JOURNEY INTERCITY, STATE ROUTE, CHARGE PER PERSON

N2054.55



AIR FARE CHARGE FOR SPECIFIED ROUTES SINGLE JOURNEY

N27000.00



JOURNEY BY MOTORCYCLE (OKADA) PER DROP

N83.53



WATER TRANSPORT: WATER WAY PASSENGER TRANSPORTATION

N500.00

YoY % & MoM %



BUS JOURNEY
WITHIN CITY,
PER DROP
CONSTANT ROUTE

YoY % = 80.19 MoM % = 0.82



BUS JOURNEY
INTERCITY,
STATE ROUTE,
CHARGE PER PERSON

YoY % = 51.18 MoM % = 0.34



AIR FARE CHARGE FOR SPECIFIED ROUTES SINGLE JOURNEY

YoY % = 13.20 MoM % = 0.00



JOURNEY BY MOTORCYCLE (OKADA) PER DROP

YoY % = 12.67 MoM % = -27.61



WATER TRANSPORT: WATER WAY PASSENGER TRANSPORTATION

YoY % = -6.75 MoM % = -10.00

Average Transport Fare by Categories -Enugu State



FEBRUARY 2018



BUS JOURNEY WITHIN CITY, PER DROP CONSTANT ROUTE

N137.62



BUS JOURNEY INTERCITY, STATE ROUTE, CHARGE PER PERSON

N1086.11



AIR FARE CHARGE FOR SPECIFIED ROUTES SINGLE JOURNEY

N32500.00



JOURNEY BY MOTORCYCLE (OKADA) PER DROP

N138.10



WATER TRANSPORT: WATER WAY PASSENGER TRANSPORTATION

N520.00

JANUARY 2018



BUS JOURNEY WITHIN CITY, PER DROP CONSTANT ROUTE

N159.44



BUS JOURNEY INTERCITY, STATE ROUTE, CHARGE PER PERSON

N1150.00



AIR FARE CHARGE FOR SPECIFIED ROUTES SINGLE JOURNEY

N33500.00



JOURNEY BY MOTORCYCLE (OKADA) PER DROP

N150.00



WATER TRANSPORT: WATER WAY PASSENGER TRANSPORTATION

N520.00

YoY % & MoM %



BUS JOURNEY
WITHIN CITY,
PER DROP
CONSTANT ROUTE

YoY % = 74.45 MoM % = -13.69



BUS JOURNEY
INTERCITY,
STATE ROUTE,
CHARGE PER PERSON

YoY % = 3.06 MoM % = -5.56



AIR FARE CHARGE FOR SPECIFIED ROUTES SINGLE JOURNEY

YoY % = 1.56 MoM % = -2.99



JOURNEY BY MOTORCYCLE (OKADA) PER DROP

YoY % = 5.02 MoM % = -7.94



WATER TRANSPORT: WATER WAY PASSENGER TRANSPORTATION

YoY % = -5.62

MoM % = 0.00

Average Transport Fare by Categories-Gombe State



FEBRUARY 2018



BUS JOURNEY WITHIN CITY, PER DROP CONSTANT ROUTE

N150.00



BUS JOURNEY INTERCITY, STATE ROUTE, CHARGE PER PERSON

N1500.00



AIR FARE CHARGE FOR SPECIFIED ROUTES SINGLE JOURNEY

N35000.00



JOURNEY BY MOTORCYCLE (OKADA) PER DROP

N85.00



WATER TRANSPORT: WATER WAY PASSENGER TRANSPORTATION

N180.00

JANUARY 2018



BUS JOURNEY
WITHIN CITY,
PER DROP
CONSTANT ROUTE

N156.25



BUS JOURNEY INTERCITY, STATE ROUTE, CHARGE PER PERSON

N1607.50



AIR FARE CHARGE FOR SPECIFIED ROUTES SINGLE JOURNEY

N36500.00



JOURNEY BY MOTORCYCLE (OKADA) PER DROP

N86.25



WATER TRANSPORT: WATER WAY PASSENGER TRANSPORTATION

N180.00

YoY % & MoM %



BUS JOURNEY
WITHIN CITY,
PER DROP
CONSTANT ROUTE

YoY % = 80.00 MoM % = -4.00



BUS JOURNEY
INTERCITY,
STATE ROUTE,
CHARGE PER PERSON

YoY % = 44.58 MoM % = -6.69



AIR FARE CHARGE FOR SPECIFIED ROUTES SINGLE JOURNEY

YoY % = 4.48 MoM % = -4.11



JOURNEY BY MOTORCYCLE (OKADA) PER DROP

YoY % = 29.66 MoM % = -1.45



WATER TRANSPORT: WATER WAY PASSENGER TRANSPORTATION

YoY % = 20.00

MoM % = 0.00

Average Transport Fare by Categories -Imo State



FEBRUARY 2018



BUS JOURNEY WITHIN CITY, PER DROP CONSTANT ROUTE

N161.43



BUS JOURNEY INTERCITY, STATE ROUTE, CHARGE PER PERSON

N2170.50



AIR FARE CHARGE FOR SPECIFIED ROUTES SINGLE JOURNEY

N32026.28



JOURNEY BY MOTORCYCLE (OKADA) PER DROP

N138.50



WATER TRANSPORT: WATER WAY PASSENGER TRANSPORTATION

N530.00

JANUARY 2018



BUS JOURNEY
WITHIN CITY,
PER DROP
CONSTANT ROUTE

N172.38



BUS JOURNEY INTERCITY, STATE ROUTE, CHARGE PER PERSON

N2007.78



AIR FARE CHARGE FOR SPECIFIED ROUTES SINGLE JOURNEY

N32026.28



JOURNEY BY MOTORCYCLE (OKADA) PER DROP

N150.00



WATER TRANSPORT: WATER WAY PASSENGER TRANSPORTATION

N530.00

YoY % & MoM %



BUS JOURNEY
WITHIN CITY,
PER DROP
CONSTANT ROUTE

YoY % = 40.84 MoM % = -6.35



BUS JOURNEY
INTERCITY,
STATE ROUTE,
CHARGE PER PERSON

YoY % = 146.88 MoM % = 8.10



AIR FARE CHARGE FOR SPECIFIED ROUTES SINGLE JOURNEY

YoY % = 8.20 MoM % = 0.00



JOURNEY BY MOTORCYCLE (OKADA) PER DROP

YoY % = -4.48 MoM % = -7.67



WATER TRANSPORT: WATER WAY PASSENGER TRANSPORTATION

YoY % = 17.55 MoM % = 0.00

Average Transport Fare by Categories-Jigawa State



FEBRUARY 2018



BUS JOURNEY WITHIN CITY, PER DROP CONSTANT ROUTE

N149.00



BUS JOURNEY INTERCITY, STATE ROUTE, CHARGE PER PERSON

N1266.67



AIR FARE CHARGE FOR SPECIFIED ROUTES SINGLE JOURNEY

N40000.00



JOURNEY BY MOTORCYCLE (OKADA) PER DROP

N53.57



WATER TRANSPORT: WATER WAY PASSENGER TRANSPORTATION

N550.00

JANUARY 2018



BUS JOURNEY
WITHIN CITY,
PER DROP
CONSTANT ROUTE

N160.67



BUS JOURNEY INTERCITY, STATE ROUTE, CHARGE PER PERSON

N1305.00



AIR FARE CHARGE FOR SPECIFIED ROUTES SINGLE JOURNEY

N40000.00



JOURNEY BY MOTORCYCLE (OKADA) PER DROP

N68.82



WATER TRANSPORT: WATER WAY PASSENGER TRANSPORTATION

N550.00

YoY % & MoM %



BUS JOURNEY
WITHIN CITY,
PER DROP
CONSTANT ROUTE

YoY % = -6.88 MoM % = -7.26



BUS JOURNEY
INTERCITY,
STATE ROUTE,
CHARGE PER PERSON

YoY % = 29.49 MoM % = -2.94



AIR FARE CHARGE FOR SPECIFIED ROUTES SINGLE JOURNEY

YoY % = 0.00 MoM % = 0.00



JOURNEY BY MOTORCYCLE (OKADA) PER DROP

YoY % = -30.36 MoM % = -22.16



WATER TRANSPORT: WATER WAY PASSENGER TRANSPORTATION

YoY % = -6.07

MoM % = 0.00

Average Transport Fare by Categories -Kaduna State



FEBRUARY 2018



BUS JOURNEY WITHIN CITY, PER DROP CONSTANT ROUTE

N166.00



BUS JOURNEY INTERCITY, STATE ROUTE, CHARGE PER PERSON

N1625.00



AIR FARE CHARGE FOR SPECIFIED ROUTES SINGLE JOURNEY

N31000.00



JOURNEY BY MOTORCYCLE (OKADA) PER DROP

N79.29



WATER TRANSPORT: WATER WAY PASSENGER TRANSPORTATION

N320.00

JANUARY 2018



BUS JOURNEY
WITHIN CITY,
PER DROP
CONSTANT ROUTE

N171.86



BUS JOURNEY INTERCITY, STATE ROUTE, CHARGE PER PERSON

N1853.85



AIR FARE CHARGE FOR SPECIFIED ROUTES SINGLE JOURNEY

N31000.00



JOURNEY BY MOTORCYCLE (OKADA) PER DROP

N88.67



WATER TRANSPORT: WATER WAY PASSENGER TRANSPORTATION

N320.00

YoY % & MoM %



BUS JOURNEY
WITHIN CITY,
PER DROP
CONSTANT ROUTE

YoY % = 6.71 MoM % = -3.41



BUS JOURNEY
INTERCITY,
STATE ROUTE,
CHARGE PER PERSON

YoY % = 35.42 MoM % = -12.34



AIR FARE CHARGE FOR SPECIFIED ROUTES SINGLE JOURNEY

YoY % = 33.00 MoM % = 0.00



JOURNEY BY MOTORCYCLE (OKADA) PER DROP

YoY % = 13.27 MoM % = -10.58



WATER TRANSPORT: WATER WAY PASSENGER TRANSPORTATION

YoY % = -0.17 MoM % = 0.00

Average Transport Fare by Categories -Kano State



FEBRUARY 2018



BUS JOURNEY WITHIN CITY, PER DROP CONSTANT ROUTE

N192.43



BUS JOURNEY INTERCITY, STATE ROUTE, CHARGE PER PERSON

N1375.00



AIR FARE CHARGE FOR SPECIFIED ROUTES SINGLE JOURNEY

N32000.00



JOURNEY BY MOTORCYCLE (OKADA) PER DROP

N63.50



WATER TRANSPORT: WATER WAY PASSENGER TRANSPORTATION

N380.00

JANUARY 2018



BUS JOURNEY
WITHIN CITY,
PER DROP
CONSTANT ROUTE

N195.00



BUS JOURNEY INTERCITY, STATE ROUTE, CHARGE PER PERSON

N1395.69



AIR FARE CHARGE FOR SPECIFIED ROUTES SINGLE JOURNEY

N32000.00



JOURNEY BY MOTORCYCLE (OKADA) PER DROP

N75.00



WATER TRANSPORT: WATER WAY PASSENGER TRANSPORTATION

N380.00

YoY % & MoM %



BUS JOURNEY
WITHIN CITY,
PER DROP
CONSTANT ROUTE

YoY % = 60.36 MoM % = -1.32



BUS JOURNEY
INTERCITY,
STATE ROUTE,
CHARGE PER PERSON

YoY % = 61.76 MoM % = -1.48



AIR FARE CHARGE FOR SPECIFIED ROUTES SINGLE JOURNEY

YoY % = 26.85 MoM % = 0.00



JOURNEY BY MOTORCYCLE (OKADA) PER DROP

YoY % = -28.56 MoM % = -15.33



WATER TRANSPORT: WATER WAY PASSENGER TRANSPORTATION

YoY % = 2.44

MoM % = 0.00

Average Transport Fare by Categories-Katsina State



FEBRUARY 2018



BUS JOURNEY WITHIN CITY, PER DROP CONSTANT ROUTE

N173.33



BUS JOURNEY INTERCITY, STATE ROUTE, CHARGE PER PERSON

N1136.36



AIR FARE CHARGE FOR SPECIFIED ROUTES SINGLE JOURNEY

N25200.00



JOURNEY BY MOTORCYCLE (OKADA) PER DROP

N62.50



WATER TRANSPORT: WATER WAY PASSENGER TRANSPORTATION

N500.00

JANUARY 2018



BUS JOURNEY WITHIN CITY, PER DROP CONSTANT ROUTE

N175.00



BUS JOURNEY INTERCITY, STATE ROUTE, CHARGE PER PERSON

N1114.29



AIR FARE CHARGE FOR SPECIFIED ROUTES SINGLE JOURNEY

N26000.00



JOURNEY BY MOTORCYCLE (OKADA) PER DROP

N70.00



WATER TRANSPORT: WATER WAY PASSENGER TRANSPORTATION

N550.00

YoY % & MoM %



BUS JOURNEY
WITHIN CITY,
PER DROP
CONSTANT ROUTE

YoY % = 38.67 MoM % = -0.95



BUS JOURNEY
INTERCITY,
STATE ROUTE,
CHARGE PER PERSON

YoY % = 19.62 MoM % = 1.98



AIR FARE CHARGE FOR SPECIFIED ROUTES SINGLE JOURNEY

YoY % = 20.00 MoM % = -3.08



JOURNEY BY MOTORCYCLE (OKADA) PER DROP

YoY % = 7.42 MoM % = -10.71



WATER TRANSPORT: WATER WAY PASSENGER TRANSPORTATION

YoY % = 2.98

MoM % = -9.09

Average Transport Fare by Categories-Kebbi State



FEBRUARY 2018



BUS JOURNEY WITHIN CITY, PER DROP CONSTANT ROUTE

N230.00



BUS JOURNEY INTERCITY, STATE ROUTE, CHARGE PER PERSON

N1731.25



AIR FARE CHARGE FOR SPECIFIED ROUTES SINGLE JOURNEY

N30000.00



JOURNEY BY MOTORCYCLE (OKADA) PER DROP

N76.44



WATER TRANSPORT: WATER WAY PASSENGER TRANSPORTATION

N270.00

JANUARY 2018



BUS JOURNEY
WITHIN CITY,
PER DROP
CONSTANT ROUTE

N233.33



BUS JOURNEY INTERCITY, STATE ROUTE, CHARGE PER PERSON

N1825.00



AIR FARE CHARGE FOR SPECIFIED ROUTES SINGLE JOURNEY

N30000.00



JOURNEY BY MOTORCYCLE (OKADA) PER DROP

N98.42



WATER TRANSPORT: WATER WAY PASSENGER TRANSPORTATION

N270.00

YoY % & MoM %



BUS JOURNEY
WITHIN CITY,
PER DROP
CONSTANT ROUTE

YoY % = 155.56

MoM % = -1.43



BUS JOURNEY
INTERCITY,
STATE ROUTE,
CHARGE PER PERSON

YoY % = 38.50 MoM % = -5.14



AIR FARE CHARGE FOR SPECIFIED ROUTES SINGLE JOURNEY

YoY % = 7.14 MoM % = 0.00



JOURNEY BY MOTORCYCLE (OKADA) PER DROP

YoY % = 26.17 MoM % = -22.33



WATER TRANSPORT: WATER WAY PASSENGER TRANSPORTATION

YoY % = 22.73

MoM % = 0.00

Average Transport Fare by Categories -Kogi State



FEBRUARY 2018



BUS JOURNEY WITHIN CITY, PER DROP CONSTANT ROUTE

N150.00



BUS JOURNEY INTERCITY, STATE ROUTE, CHARGE PER PERSON

N2000.00



AIR FARE CHARGE FOR SPECIFIED ROUTES SINGLE JOURNEY

N26000.00



JOURNEY BY MOTORCYCLE (OKADA) PER DROP

N111.25



WATER TRANSPORT: WATER WAY PASSENGER TRANSPORTATION

N350.00

JANUARY 2018



BUS JOURNEY
WITHIN CITY,
PER DROP
CONSTANT ROUTE

N180.00



BUS JOURNEY INTERCITY, STATE ROUTE, CHARGE PER PERSON

N1980.33



AIR FARE CHARGE FOR SPECIFIED ROUTES SINGLE JOURNEY

N26000.00



JOURNEY BY MOTORCYCLE (OKADA) PER DROP

N120.00



WATER TRANSPORT: WATER WAY PASSENGER TRANSPORTATION

N400.00

YoY % & MoM %



BUS JOURNEY
WITHIN CITY,
PER DROP
CONSTANT ROUTE

YoY % = 47.06 MoM % = -16.67



BUS JOURNEY
INTERCITY,
STATE ROUTE,
CHARGE PER PERSON

YoY % = 20.00 MoM % = 0.99



AIR FARE CHARGE FOR SPECIFIED ROUTES SINGLE JOURNEY

YoY % = 18.18 MoM % = 0.00



JOURNEY BY MOTORCYCLE (OKADA) PER DROP

YoY % = 5.95 MoM % = -7.29



WATER TRANSPORT: WATER WAY PASSENGER TRANSPORTATION

YoY % = 0.00 MoM % = -12.50

Average Transport Fare by Categories -Kwara State



FEBRUARY 2018



BUS JOURNEY WITHIN CITY, PER DROP CONSTANT ROUTE

N150.00



BUS JOURNEY INTERCITY, STATE ROUTE, CHARGE PER PERSON

N2000.00



AIR FARE CHARGE FOR SPECIFIED ROUTES SINGLE JOURNEY

N28000.00



JOURNEY BY MOTORCYCLE (OKADA) PER DROP

N97.44



WATER TRANSPORT: WATER WAY PASSENGER TRANSPORTATION

N550.00

JANUARY 2018



BUS JOURNEY
WITHIN CITY,
PER DROP
CONSTANT ROUTE

N170.00



BUS JOURNEY INTERCITY, STATE ROUTE, CHARGE PER PERSON

N2107.14



AIR FARE CHARGE FOR SPECIFIED ROUTES SINGLE JOURNEY

N30000.00



JOURNEY BY MOTORCYCLE (OKADA) PER DROP

N106.67



WATER TRANSPORT: WATER WAY PASSENGER TRANSPORTATION

N550.00

YoY % & MoM %



BUS JOURNEY
WITHIN CITY,
PER DROP
CONSTANT ROUTE

YoY % = 25.00 MoM % = -11.76



BUS JOURNEY
INTERCITY,
STATE ROUTE,
CHARGE PER PERSON

YoY % = 11.11 MoM % = -5.08



AIR FARE CHARGE FOR SPECIFIED ROUTES SINGLE JOURNEY

YoY % = -20.00 MoM % = -6.67



JOURNEY BY MOTORCYCLE (OKADA) PER DROP

YoY % = 59.45 MoM % = -8.65



WATER TRANSPORT: WATER WAY PASSENGER TRANSPORTATION

YoY % = 10.00 MoM % = 0.00

Average Transport Fare by Categories-Lagos State



FEBRUARY 2018



BUS JOURNEY WITHIN CITY, PER DROP CONSTANT ROUTE

N210.18



BUS JOURNEY INTERCITY, STATE ROUTE, CHARGE PER PERSON

N2193.75



AIR FARE CHARGE FOR SPECIFIED ROUTES SINGLE JOURNEY

N40500.00



JOURNEY BY MOTORCYCLE (OKADA) PER DROP

N125.00



WATER TRANSPORT: WATER WAY PASSENGER TRANSPORTATION

N500.00

JANUARY 2018



BUS JOURNEY
WITHIN CITY,
PER DROP
CONSTANT ROUTE

N217.62



BUS JOURNEY INTERCITY, STATE ROUTE, CHARGE PER PERSON

N2535.00



AIR FARE CHARGE FOR SPECIFIED ROUTES SINGLE JOURNEY

N40500.00



JOURNEY BY MOTORCYCLE (OKADA) PER DROP

N130.35



WATER TRANSPORT: WATER WAY PASSENGER TRANSPORTATION

N566.67

YoY % & MoM %



BUS JOURNEY
WITHIN CITY,
PER DROP
CONSTANT ROUTE

YoY % = 46.43

MoM % = -3.42



BUS JOURNEY
INTERCITY,
STATE ROUTE,
CHARGE PER PERSON

YoY % = 9.29 MoM % = -13.46



AIR FARE CHARGE FOR SPECIFIED ROUTES SINGLE JOURNEY

YoY % = 35.00 MoM % = 0.00



JOURNEY BY MOTORCYCLE (OKADA) PER DROP

YoY % = 2.94 MoM % = -4.10



WATER TRANSPORT: WATER WAY PASSENGER TRANSPORTATION

YoY % = 0.00

MoM % = -11.76

Average Transport Fare by Categories -Nasarawa State



FEBRUARY 2018



BUS JOURNEY WITHIN CITY, PER DROP CONSTANT ROUTE

N235.00



BUS JOURNEY INTERCITY, STATE ROUTE, CHARGE PER PERSON

N1371.43



AIR FARE CHARGE FOR SPECIFIED ROUTES SINGLE JOURNEY

N26000.00



JOURNEY BY MOTORCYCLE (OKADA) PER DROP

N109.23



WATER TRANSPORT: WATER WAY PASSENGER TRANSPORTATION

N400.00

JANUARY 2018



BUS JOURNEY WITHIN CITY, PER DROP CONSTANT ROUTE

N240.00



BUS JOURNEY INTERCITY, STATE ROUTE, CHARGE PER PERSON

N1356.46



AIR FARE CHARGE FOR SPECIFIED ROUTES SINGLE JOURNEY

N26000.00



JOURNEY BY MOTORCYCLE (OKADA) PER DROP

N110.69



WATER TRANSPORT: WATER WAY PASSENGER TRANSPORTATION

N400.00

YoY % & MoM %



BUS JOURNEY
WITHIN CITY,
PER DROP
CONSTANT ROUTE

YoY % = 127.42 MoM % = -2.08



BUS JOURNEY
INTERCITY,
STATE ROUTE,
CHARGE PER PERSON

YoY % = 39.94 MoM % = 1.10



AIR FARE CHARGE FOR SPECIFIED ROUTES SINGLE JOURNEY

YoY % = -1.89 MoM % = 0.00



JOURNEY BY MOTORCYCLE (OKADA) PER DROP

YoY % = 53.61 MoM % = -1.32



WATER TRANSPORT: WATER WAY PASSENGER TRANSPORTATION

YoY % = 14.29

MoM % = 0.00

Average Transport Fare by Categories-Niger State



FEBRUARY 2018



BUS JOURNEY WITHIN CITY, PER DROP CONSTANT ROUTE

N141.67



BUS JOURNEY INTERCITY, STATE ROUTE, CHARGE PER PERSON

N1280.00



AIR FARE CHARGE FOR SPECIFIED ROUTES SINGLE JOURNEY

N30000.00



JOURNEY BY MOTORCYCLE (OKADA) PER DROP

N69.00



WATER TRANSPORT: WATER WAY PASSENGER TRANSPORTATION

N320.00

JANUARY 2018



BUS JOURNEY
WITHIN CITY,
PER DROP
CONSTANT ROUTE

N154.44



BUS JOURNEY INTERCITY, STATE ROUTE, CHARGE PER PERSON

N1300.00



AIR FARE CHARGE FOR SPECIFIED ROUTES SINGLE JOURNEY

N30000.00



JOURNEY BY MOTORCYCLE (OKADA) PER DROP

N73.89



WATER TRANSPORT: WATER WAY PASSENGER TRANSPORTATION

N320.00

YoY % & MoM %



BUS JOURNEY
WITHIN CITY,
PER DROP
CONSTANT ROUTE

YoY % = 31.78 MoM % = -8.27



BUS JOURNEY
INTERCITY,
STATE ROUTE,
CHARGE PER PERSON

YoY % = -45.24 MoM % = -1.54



AIR FARE CHARGE FOR SPECIFIED ROUTES SINGLE JOURNEY

YoY % = 12.03 MoM % = 0.00



JOURNEY BY MOTORCYCLE (OKADA) PER DROP

YoY % = 18.97 MoM % = -6.62



WATER TRANSPORT: WATER WAY PASSENGER TRANSPORTATION

YoY % = 28.69

MoM % = 0.00

Average Transport Fare by Categories-Ogun State



FEBRUARY 2018



BUS JOURNEY WITHIN CITY, PER DROP CONSTANT ROUTE

N157.00



BUS JOURNEY INTERCITY, STATE ROUTE, CHARGE PER PERSON

N2346.67



AIR FARE CHARGE FOR SPECIFIED ROUTES SINGLE JOURNEY

N30000.00



JOURNEY BY MOTORCYCLE (OKADA) PER DROP

N174.72



WATER TRANSPORT: WATER WAY PASSENGER TRANSPORTATION

N750.00

JANUARY 2018



BUS JOURNEY
WITHIN CITY,
PER DROP
CONSTANT ROUTE

N160.00



BUS JOURNEY INTERCITY, STATE ROUTE, CHARGE PER PERSON

N2562.50



AIR FARE CHARGE FOR SPECIFIED ROUTES SINGLE JOURNEY

N30000.00



JOURNEY BY MOTORCYCLE (OKADA) PER DROP

N180.00



WATER TRANSPORT: WATER WAY PASSENGER TRANSPORTATION

N900.00

YoY % & MoM %



BUS JOURNEY
WITHIN CITY,
PER DROP
CONSTANT ROUTE

YoY % = 23.14

MoM % = -1.88



BUS JOURNEY
INTERCITY,
STATE ROUTE,
CHARGE PER PERSON

YoY % = 80.51 MoM % = -8.42



AIR FARE CHARGE FOR SPECIFIED ROUTES SINGLE JOURNEY

YoY % = 13.21 MoM % = 0.00



JOURNEY BY MOTORCYCLE (OKADA) PER DROP

YoY % = 111.07 MoM % = -2.93



WATER TRANSPORT: WATER WAY PASSENGER TRANSPORTATION

YoY % = 57.89 MoM % = -16.67

Average Transport Fare by Categories-Ondo State



FEBRUARY 2018



BUS JOURNEY WITHIN CITY, PER DROP CONSTANT ROUTE

N144.17



BUS JOURNEY INTERCITY, STATE ROUTE, CHARGE PER PERSON

N1829.41



AIR FARE CHARGE FOR SPECIFIED ROUTES SINGLE JOURNEY

N30000.00



JOURNEY BY MOTORCYCLE (OKADA) PER DROP

N194.78



WATER TRANSPORT: WATER WAY PASSENGER TRANSPORTATION

N800.00

JANUARY 2018



BUS JOURNEY WITHIN CITY, PER DROP CONSTANT ROUTE

N152.00



BUS JOURNEY INTERCITY, STATE ROUTE, CHARGE PER PERSON

N1911.11



AIR FARE CHARGE FOR SPECIFIED ROUTES SINGLE JOURNEY

N30000.00



JOURNEY BY MOTORCYCLE (OKADA) PER DROP

N200.76



WATER TRANSPORT: WATER WAY PASSENGER TRANSPORTATION

N750.00

YoY % & MoM %



BUS JOURNEY
WITHIN CITY,
PER DROP
CONSTANT ROUTE

YoY % = 76.20 MoM % = -5.15



BUS JOURNEY
INTERCITY,
STATE ROUTE,
CHARGE PER PERSON

YoY % = 17.73 MoM % = -4.27



AIR FARE CHARGE FOR SPECIFIED ROUTES SINGLE JOURNEY

YoY % = 15.38 MoM % = 0.00



JOURNEY BY MOTORCYCLE (OKADA) PER DROP

YoY % = 54.73 MoM % = -2.98



WATER TRANSPORT: WATER WAY PASSENGER TRANSPORTATION

YoY % = 33.33

MoM % = 6.67

Average Transport Fare by Categories -Osun State



FEBRUARY 2018



BUS JOURNEY WITHIN CITY, PER DROP CONSTANT ROUTE

N144.17



BUS JOURNEY INTERCITY, STATE ROUTE, CHARGE PER PERSON

N1529.41



AIR FARE CHARGE FOR SPECIFIED ROUTES SINGLE JOURNEY

N25714.88



JOURNEY BY MOTORCYCLE (OKADA) PER DROP

N104.78



WATER TRANSPORT: WATER WAY PASSENGER TRANSPORTATION

N470.00

JANUARY 2018



BUS JOURNEY
WITHIN CITY,
PER DROP
CONSTANT ROUTE

N152.73



BUS JOURNEY INTERCITY, STATE ROUTE, CHARGE PER PERSON

N1675.00



AIR FARE CHARGE FOR SPECIFIED ROUTES SINGLE JOURNEY

N25714.88



JOURNEY BY MOTORCYCLE (OKADA) PER DROP

N125.05



WATER TRANSPORT: WATER WAY PASSENGER TRANSPORTATION

N490.00

YoY % & MoM %



BUS JOURNEY
WITHIN CITY,
PER DROP
CONSTANT ROUTE

YoY % = 37.30

MoM % = -5.61



BUS JOURNEY
INTERCITY,
STATE ROUTE,
CHARGE PER PERSON

YoY % = 6.12 MoM % = 6.12



AIR FARE CHARGE FOR SPECIFIED ROUTES SINGLE JOURNEY

YoY % = 7.14 MoM % = 0.00



JOURNEY BY MOTORCYCLE (OKADA) PER DROP

YoY % = -8.00 MoM % = -16.21



WATER TRANSPORT: WATER WAY PASSENGER TRANSPORTATION

YoY % = -2.77

MoM % = -4.08

Average Transport Fare by Categories-Oyo State



FEBRUARY 2018



BUS JOURNEY WITHIN CITY, PER DROP CONSTANT ROUTE

N174.62



BUS JOURNEY INTERCITY, STATE ROUTE, CHARGE PER PERSON

N1635.00



AIR FARE CHARGE FOR SPECIFIED ROUTES SINGLE JOURNEY

N25000.00



JOURNEY BY MOTORCYCLE (OKADA) PER DROP

N70.53



WATER TRANSPORT: WATER WAY PASSENGER TRANSPORTATION

N450.00

JANUARY 2018



BUS JOURNEY
WITHIN CITY,
PER DROP
CONSTANT ROUTE

N185.00



BUS JOURNEY INTERCITY, STATE ROUTE, CHARGE PER PERSON

N1693.75



AIR FARE CHARGE FOR SPECIFIED ROUTES SINGLE JOURNEY

N30000.00



JOURNEY BY MOTORCYCLE (OKADA) PER DROP

N92.22



WATER TRANSPORT: WATER WAY PASSENGER TRANSPORTATION

N450.00

YoY % & MoM %



BUS JOURNEY
WITHIN CITY,
PER DROP
CONSTANT ROUTE

YoY % = 15.02 MoM % = -5.61



BUS JOURNEY
INTERCITY,
STATE ROUTE,
CHARGE PER PERSON

YoY % = 54.98 MoM % = -3.47



AIR FARE CHARGE FOR SPECIFIED ROUTES SINGLE JOURNEY

YoY % = -16.67 MoM % = -16.67



JOURNEY BY MOTORCYCLE (OKADA) PER DROP

YoY % = 14.81 MoM % = -23.53



WATER TRANSPORT: WATER WAY PASSENGER TRANSPORTATION

YoY % = -1.29 MoM % = 0.00

Average Transport Fare by Categories -Plateau State



FEBRUARY 2018



BUS JOURNEY WITHIN CITY, PER DROP CONSTANT ROUTE

N105.00



BUS JOURNEY INTERCITY, STATE ROUTE, CHARGE PER PERSON

N1966.67



AIR FARE CHARGE FOR SPECIFIED ROUTES SINGLE JOURNEY

N36000.00



JOURNEY BY MOTORCYCLE (OKADA) PER DROP

N86.43



WATER TRANSPORT: WATER WAY PASSENGER TRANSPORTATION

N320.00

JANUARY 2018



BUS JOURNEY
WITHIN CITY,
PER DROP
CONSTANT ROUTE

N120.25



BUS JOURNEY INTERCITY, STATE ROUTE, CHARGE PER PERSON

N1950.00



AIR FARE CHARGE FOR SPECIFIED ROUTES SINGLE JOURNEY

N36000.00



JOURNEY BY MOTORCYCLE (OKADA) PER DROP

N90.67



WATER TRANSPORT: WATER WAY PASSENGER TRANSPORTATION

N320.00

YoY % & MoM %



BUS JOURNEY
WITHIN CITY,
PER DROP
CONSTANT ROUTE

YoY % = 33.64 MoM % = -12.68



BUS JOURNEY
INTERCITY,
STATE ROUTE,
CHARGE PER PERSON

YoY % = 40.48 MoM % = 0.85



AIR FARE CHARGE FOR SPECIFIED ROUTES SINGLE JOURNEY

YoY % = 40.90 MoM % = 0.00



JOURNEY BY MOTORCYCLE (OKADA) PER DROP

YoY % = 37.50 MoM % = -4.67



WATER TRANSPORT: WATER WAY PASSENGER TRANSPORTATION

YoY % = 28.75 MoM % = 0.00

Average Transport Fare by Categories-River State



FEBRUARY 2018



BUS JOURNEY WITHIN CITY, PER DROP CONSTANT ROUTE

N156.67



BUS JOURNEY INTERCITY, STATE ROUTE, CHARGE PER PERSON

N1727.27



AIR FARE CHARGE FOR SPECIFIED ROUTES SINGLE JOURNEY

N30500.00



JOURNEY BY MOTORCYCLE (OKADA) PER DROP

N194.74



WATER TRANSPORT: WATER WAY PASSENGER TRANSPORTATION

N2050.00

JANUARY 2018



BUS JOURNEY
WITHIN CITY,
PER DROP
CONSTANT ROUTE

N141.67



BUS JOURNEY INTERCITY, STATE ROUTE, CHARGE PER PERSON

N1863.33



AIR FARE CHARGE FOR SPECIFIED ROUTES SINGLE JOURNEY

N30500.00



JOURNEY BY MOTORCYCLE (OKADA) PER DROP

N200.12



WATER TRANSPORT: WATER WAY PASSENGER TRANSPORTATION

N2100.00

YoY % & MoM %



BUS JOURNEY
WITHIN CITY,
PER DROP
CONSTANT ROUTE

YoY % = 29.21 MoM % = 10.59



BUS JOURNEY
INTERCITY,
STATE ROUTE,
CHARGE PER PERSON

YoY % = 13.57 MoM % = -7.30



AIR FARE CHARGE FOR SPECIFIED ROUTES SINGLE JOURNEY

YoY % = 8.93 MoM % = 0.00



JOURNEY BY MOTORCYCLE (OKADA) PER DROP

YoY % = 27.70 MoM % = -2.69



WATER TRANSPORT: WATER WAY PASSENGER TRANSPORTATION

YoY % = 53.75 MoM % = -2.38

Average Transport Fare by Categories-Sokoto State



FEBRUARY 2018



BUS JOURNEY WITHIN CITY, PER DROP CONSTANT ROUTE

N135.00



BUS JOURNEY INTERCITY, STATE ROUTE, CHARGE PER PERSON

N2050.00



AIR FARE CHARGE FOR SPECIFIED ROUTES SINGLE JOURNEY

N29666.67



JOURNEY BY MOTORCYCLE (OKADA) PER DROP

N98.25



WATER TRANSPORT: WATER WAY PASSENGER TRANSPORTATION

N450.53

JANUARY 2018



BUS JOURNEY
WITHIN CITY,
PER DROP
CONSTANT ROUTE

N135.00



BUS JOURNEY INTERCITY, STATE ROUTE, CHARGE PER PERSON

N1840.00



AIR FARE CHARGE FOR SPECIFIED ROUTES SINGLE JOURNEY

N30000.00



JOURNEY BY MOTORCYCLE (OKADA) PER DROP

N120.00



WATER TRANSPORT: WATER WAY PASSENGER TRANSPORTATION

N450.53

YoY % & MoM %



BUS JOURNEY
WITHIN CITY,
PER DROP
CONSTANT ROUTE

YoY % = 35.00 MoM % = 0.00



BUS JOURNEY
INTERCITY,
STATE ROUTE,
CHARGE PER PERSON

YoY % = 39.77 MoM % = 11.41



AIR FARE CHARGE FOR SPECIFIED ROUTES SINGLE JOURNEY

YoY % = 2.30 MoM % = -1.11



JOURNEY BY MOTORCYCLE (OKADA) PER DROP

YoY % = 33,98 MoM % = -18.13



WATER TRANSPORT: WATER WAY PASSENGER TRANSPORTATION

YoY % = -4.34 MoM % = 0.00

Average Transport Fare by Categories -Taraba State



FEBRUARY 2018



BUS JOURNEY WITHIN CITY, PER DROP CONSTANT ROUTE

N150.00



BUS JOURNEY INTERCITY, STATE ROUTE, CHARGE PER PERSON

N1766.67



AIR FARE CHARGE FOR SPECIFIED ROUTES SINGLE JOURNEY

N26000.00



JOURNEY BY MOTORCYCLE (OKADA) PER DROP

N130.00



WATER TRANSPORT: WATER WAY PASSENGER TRANSPORTATION

N430.00

JANUARY 2018



BUS JOURNEY WITHIN CITY, PER DROP CONSTANT ROUTE

N160.00



BUS JOURNEY INTERCITY, STATE ROUTE, CHARGE PER PERSON

N1785.22



AIR FARE CHARGE FOR SPECIFIED ROUTES SINGLE JOURNEY

N26000.00



JOURNEY BY MOTORCYCLE (OKADA) PER DROP

N140.55



WATER TRANSPORT: WATER WAY PASSENGER TRANSPORTATION

N430.00

YoY % & MoM %



BUS JOURNEY
WITHIN CITY,
PER DROP
CONSTANT ROUTE

YoY % = 50.00 MoM % = -6.25



BUS JOURNEY
INTERCITY,
STATE ROUTE,
CHARGE PER PERSON

YoY % = 20.45 MoM % = -1.04



AIR FARE CHARGE FOR SPECIFIED ROUTES SINGLE JOURNEY

YoY % = -25.71 MoM % = 0.00



JOURNEY BY MOTORCYCLE (OKADA) PER DROP

YoY % = 24.66 MoM % = -7.50



WATER TRANSPORT: WATER WAY PASSENGER TRANSPORTATION

YoY % = -2.35 MoM % = 0.00

MOM % = 0.00

Average Transport Fare by Categories-Yobe State



FEBRUARY 2018



BUS JOURNEY WITHIN CITY, PER DROP CONSTANT ROUTE

N150.00



BUS JOURNEY INTERCITY, STATE ROUTE, CHARGE PER PERSON

N950.00



AIR FARE CHARGE FOR SPECIFIED ROUTES SINGLE JOURNEY

N30000.00



JOURNEY BY MOTORCYCLE (OKADA) PER DROP

N115.00



WATER TRANSPORT: WATER WAY PASSENGER TRANSPORTATION

N350.00

JANUARY 2018



BUS JOURNEY
WITHIN CITY,
PER DROP
CONSTANT ROUTE

N170.00



BUS JOURNEY INTERCITY, STATE ROUTE, CHARGE PER PERSON

N1150.00



AIR FARE CHARGE FOR SPECIFIED ROUTES SINGLE JOURNEY

N30000.98



JOURNEY BY MOTORCYCLE (OKADA) PER DROP

N120.00



WATER TRANSPORT: WATER WAY PASSENGER TRANSPORTATION

N350.00

YoY % & MoM %



BUS JOURNEY
WITHIN CITY,
PER DROP
CONSTANT ROUTE

YoY % = 150.00 MoM % = -11.76



BUS JOURNEY
INTERCITY,
STATE ROUTE,
CHARGE PER PERSON

YoY % = -15.56 MoM % = -17.39



AIR FARE CHARGE FOR SPECIFIED ROUTES SINGLE JOURNEY

YoY % = 12.85 MoM % = 0.00



JOURNEY BY MOTORCYCLE (OKADA) PER DROP

YoY % = 52.22 MoM % = -4.17



WATER TRANSPORT: WATER WAY PASSENGER TRANSPORTATION

YoY % = 2.79 MoM % = 0.00

Average Transport Fare by Categories -Zamfara State



FEBRUARY 2018



BUS JOURNEY WITHIN CITY, PER DROP CONSTANT ROUTE

N160.00



BUS JOURNEY INTERCITY, STATE ROUTE, CHARGE PER PERSON

N1173.33



AIR FARE CHARGE FOR SPECIFIED ROUTES SINGLE JOURNEY

N30000.00



JOURNEY BY MOTORCYCLE (OKADA) PER DROP

N80.53



WATER TRANSPORT: WATER WAY PASSENGER TRANSPORTATION

N350.00

JANUARY 2018



BUS JOURNEY
WITHIN CITY,
PER DROP
CONSTANT ROUTE

N158.33



BUS JOURNEY INTERCITY, STATE ROUTE, CHARGE PER PERSON

N1250.00



AIR FARE CHARGE FOR SPECIFIED ROUTES SINGLE JOURNEY

N30000.00



JOURNEY BY MOTORCYCLE (OKADA) PER DROP

N80.00



WATER TRANSPORT: WATER WAY PASSENGER TRANSPORTATION

N350.00

YoY % & MoM %



BUS JOURNEY
WITHIN CITY,
PER DROP
CONSTANT ROUTE

YoY % = 69.41 MoM % = 1.05



BUS JOURNEY
INTERCITY,
STATE ROUTE,
CHARGE PER PERSON

YoY % = -1.12 MoM % = -6.13



AIR FARE CHARGE FOR SPECIFIED ROUTES SINGLE JOURNEY

YoY % = 24.74 MoM % = 0.00



JOURNEY BY MOTORCYCLE (OKADA) PER DROP

YoY % = 48.87 MoM % = 0.66



WATER TRANSPORT: WATER WAY PASSENGER TRANSPORTATION

YoY % = 10.95 MoM % = 0.00

Methodology

Field work is done solely by over 700 NBS Staff in all States of the federation supported by supervisors who are monitored by internal and external observers.

Fuel Prices are collected across all the 774 local governments across all States and the FCT from over 10,000 respondents and locations and reflect actual prices households state they actually bought those fuels together with the prices reportedly sold by the fuel suppliers.

The average of all these prices is then reported for each state and the average for the country is the average for the state.

NBS audit team subsequently conducts randomly selected verification of prices recorded.

Acknowledgements/Contacts

Acknowledgements

We acknowledge our technical partners, Proshare in the design, concept and production of this publication.



Contact Us

@nigerianstat

III NBSNigeria

www.nigerianstat.gov.ng

- Head Office Address Plot 762, Independence Avenue, Central Business District, FCT, Abuja Nigeria.
- +234 803 386 5388
- feedback@nigerianstat.gov.ng