



Report Date: March 2019

Data Source: National Bureau of Statistics (NBS)

Contents

Executive Summary	1
Average Transport Fare Across States	
-States Bus Journey Within City, Per Drop Constant Route	2
-States Bus Journey Intercity, State Route, Charge per person	3
-Air Fare Charge for Specified Routes Single Journey	4
-Journey by Motorcycle (Okada) Per Drop	5
-Waterway Passenger Transport	6
Average Transport Fare by Categories - All States	
Abia	
Abuja	
Adamawa	
Akwa Ibom	
Anambra	
Bauchi	
Bayelsa	
Benue	
Borno	
Cross River	
Delta	
Ebonyi	
Edo CLIA:	
Ekiti	
Enugu Combo	
Gombe Imo	
	24
Jigawa Kaduna	. 24
Kano	
Katsina	
Kebbi	
Kogi	
Kwara	30
Lagos	
Nassarawa	-
Niger	
Ogun	
Ondo	35
Osun	. 36
Оуо	. 37
Plateau	.38
Rivers	
Sokoto	
Taraba	
Yobe	
Zamfara	43
Mothodology	
Methodology	44
Acknowledgment and Contact	45

Executive Summary

The Transport fare watch report for February 2019 covers the following categories namely bus journey within the city per drop constant route; bus journey intercity, state route, charge per person; air fare charge for specified routes single journey; journey by motorcycle (Okada) per drop; and water way passenger transport.

Average fare paid by commuters for bus journey within the city increased by 1.43% month-on-month and by 3.33% year-on-year to N177.57 in February 2019 from N175.07 in January 2019. States with highest bus journey fare within city were Abuja FCT (N295.00), Cross River (N283.33) and Zamfara (N285.00) while States with lowest bus journey fare within city were Rivers (N131.67), Abia (N129.90) and Bauchi (N94.04).

Average fare paid by commuters for bus journey intercity increased by 0.43% month-on-month and by decreased -12.45% year-on-year to N1,548.01 in February 2019 from N1,541.38 in January 2019. States with highest bus journey fare intercity were Abuja FCT (N4,000.00), Adamawa (N2,385.71) and Borno (N2,300.00) while States with lowest bus journey fare within city were Nasarawa (N154.55), Bayelsa (N920.00) and Enugu (N935.29).

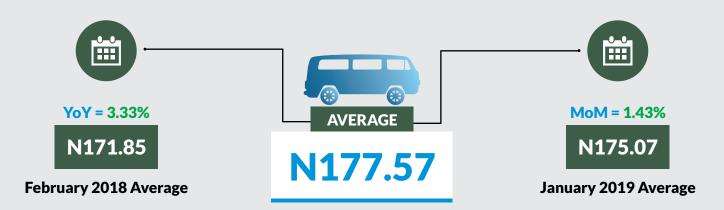
Average fare paid by air passengers for specified routes single journey increased by 0.72% month-on-month and decreased by -5.79% year-on-year to N30,681.93 in February 2019 from N30,463.86 in January 2019. States with highest air fare were Kwara (N35,000.00), Abuja FCT (N36,000.00) and Jigawa (N35,000.00) while States with lowest air fare were Oyo (N25,000.00), Katsina (N25,000.00), and Taraba (N25,500.00).

Average fare paid by commuters for journey by motorcycle per drop increased by 1.40% month-on-month and 4.94% year-on-year to N115.36 in February 2019 from N113.76 in January 2019. States with highest journey fare by motorcycle per drop were Kogi (N193.63), Ondo (N189.05) and Lagos (N188.89) while states with lowest journey fare by motorcycle per drop were Adamawa (N50.00) Kebbi (N60.67) and Jigawa (N57.78).

Average fare paid by passengers for water way passenger transport increased by 2.16% month-on-month and decreased by -7.89% year-on-year to N548.76 in February 2019 from N537.14 in January 2019. States with highest fare by water way passenger transport were Bayelsa (N1,925.50), Rivers (N1,813.33) and Delta (N1,466.66) while states with lowest fare by water way passenger transport were Borno (N120.00), Niger (N200.00) and Gombe (N170.00).

Average Transport Fare Across States -Bus Journey Within City, Per Drop Constant Route

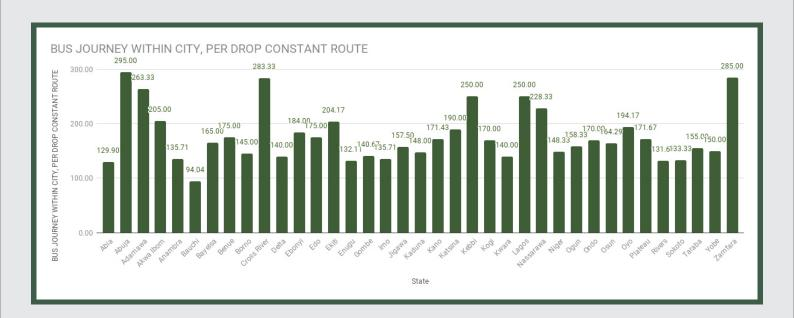




STATES WITH THE HIGHEST AVERAGE PRICES IN FEBRUARY 2019

	Feb -19	YoY %	MoM %
ABUJA FCT	N295.00	-20.38%	-1.75%
ZAMFARA	N285.00	78.13%	-5.64%
CROSS RIVER	N283.33	3.03%	-7.92%


	Feb -19	YoY %	MoM %
RIVERS	N131.67	-15.96%	3.27%
ABIA	N129.90	-42.32%	7.26%
BAUCHI	N94.04	10.64%	-4.31%



Average Transport Fare Across States

-Bus Journey Intercity, State Route, Charge Per Person

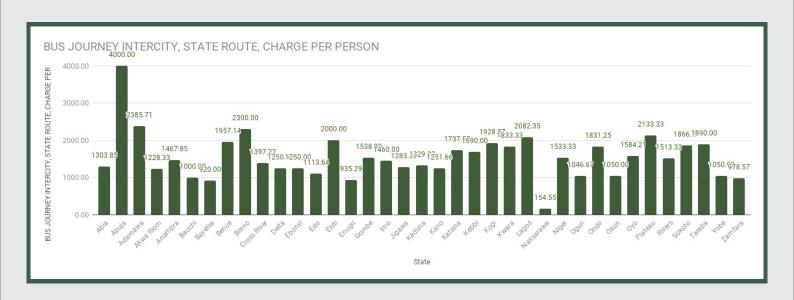




STATES WITH THE HIGHEST AVERAGE PRICES IN FEBRUARY 2019

	Feb -19	YoY %	MoM %
ABUJA FCT	N4000.00	-7.69%	-2.44%
ADAMAWA	N2385.71	-26.59%	4.18%
BORNO	N2300.00	-14.81%	6.98%

	Feb -19	YoY %	MoM %
ENUGU	N935.29	-13.89%	-8.88%
BAYELSA	N920.00	-24.38%	-8.33%
NASARAWA	N154.55	-88.73%	5.37%



Average Transport Fare Across States -Air Fare Charge For Specified Routes Single Journey

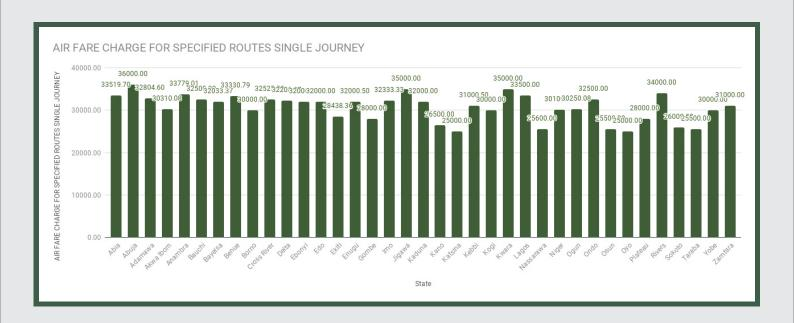




STATES WITH THE HIGHEST AVERAGE PRICES IN FEBRUARY 2019


	Feb -19	YoY%	MoM%
ABUJA FCT	N36,000.00	-26.53%	2.86%
JIGAWA	N35,000.00	-12.50%	-6.67%
KWARA	N35,000.00	25.00%	7.69%

	Feb -19	YoY%	MoM%
TARABA	N25,500.00	-1.92%	-1.92%
KATSINA	N25,000.00	-0.79%	0.00%
ОУО	N25,000.00	0.00%	4.16%



Average Transport Fare Across States -Journey by Motorcycle (Okada) Per Drop





STATES WITH THE HIGHEST AVERAGE PRICES IN FEBRUARY 2019

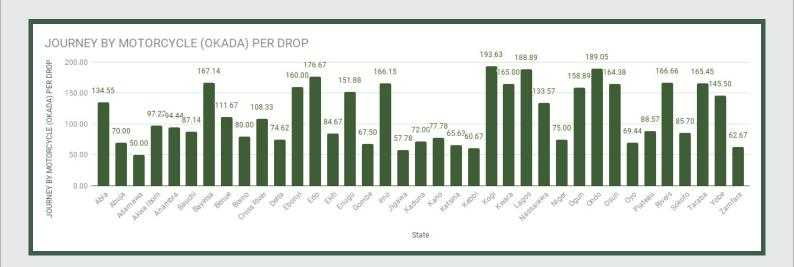
Feb -19 YoY% MoM%

KOGI N193.63 74.05% 2.90%

ONDO N189.05 -2.94% 2.44%

LAGOS N188.89 51.11% 8.48%

	Feb -19	YoY%	MoM%
KEBBI	N60.67	-20.64%	10.05%
,			
JIGAWA	N57.78	7.85%	-5.37%
,			
ADAMAWA	N50.00	-37.50%	-0.07%



Average Transport Fare Across States-Waterway Passenger Transport

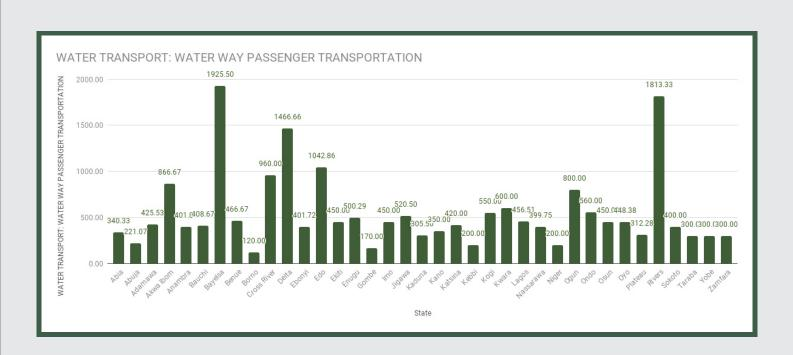




STATES WITH THE HIGHEST AVERAGE PRICES IN FEBRUARY 2019

	Feb -19	YoY%	MoM%
BAYELSA	N1925.50	4.65%	-1.27%
RIVERS	N1813.33	-11.54%	4.62%
DELTA	N1466.66	-3.61%	3.18%

	Feb -19	YoY%	МоМ%
NIGER	N200.00	-37.50%	7.96%
GOMBE	N170.00	-5.56%	-5.71%
BORNO	N120.00	-21.05%	6.58%



Average Transport Fare by Categories -Abia State



FEBRUARY 2019



BUS JOURNEY WITHIN CITY, PER DROP CONSTANT ROUTE

N129.90



BUS JOURNEY INTERCITY, STATE ROUTE, CHARGE PER PERSON

N1303.85



AIR FARE CHARGE FOR SPECIFIED ROUTES SINGLE JOURNEY

N33519.70



JOURNEY BY MOTORCYCLE (OKADA) PER DROP

N134.55



WATER TRANSPORT: WATER WAY PASSENGER TRANSPORTATION

N340.33

JANUARY 2019



BUS JOURNEY WITHIN CITY, PER DROP CONSTANT ROUTE

N121.11



BUS JOURNEY INTERCITY, STATE ROUTE, CHARGE PER PERSON

N1289.47



AIR FARE CHARGE FOR SPECIFIED ROUTES SINGLE JOURNEY

N32152.65



JOURNEY BY MOTORCYCLE (OKADA) PER DROP

N136.50



WATER TRANSPORT: WATER WAY PASSENGER TRANSPORTATION

N325.55

YoY % & MoM %



BUS JOURNEY WITHIN CITY, PER DROP CONSTANT ROUTE

YoY % = -42.32

MoM % = 7.26



BUS JOURNEY INTERCITY, STATE ROUTE, CHARGE PER PERSON

YoY % = -17.30

MoM % = 1.11



AIR FARE CHARGE FOR SPECIFIED ROUTES SINGLE JOURNEY

YoY % = -4.23

MoM % = 4.25



JOURNEY BY MOTORCYCLE (OKADA) PER DROP

YoY % = -10.40

MoM % = -1.43



WATER TRANSPORT: WATER WAY PASSENGER TRANSPORTATION

YoY % = -2.76

MoM % = 4.54

Average Transport Fare by Categories -Abuja FCT



FEBRUARY 2019



BUS JOURNEY WITHIN CITY, PER DROP CONSTANT ROUTE

N295.00



BUS JOURNEY INTERCITY, STATE ROUTE, CHARGE PER PERSON

N4000.00



AIR FARE CHARGE FOR SPECIFIED ROUTES SINGLE JOURNEY

N36000.00



JOURNEY BY MOTORCYCLE (OKADA) PER DROP

N70.00



WATER TRANSPORT: WATER WAY PASSENGER TRANSPORTATION

N221.07

JANUARY 2019



BUS JOURNEY WITHIN CITY, PER DROP CONSTANT ROUTE

N300.27



BUS JOURNEY INTERCITY, STATE ROUTE, CHARGE PER PERSON

N4100.00



AIR FARE CHARGE FOR SPECIFIED ROUTES SINGLE JOURNEY

N35000.00



JOURNEY BY MOTORCYCLE (OKADA) PER DROP

N70.33



WATER TRANSPORT: WATER WAY PASSENGER TRANSPORTATION

N215.37

YoY % & MoM %



BUS JOURNEY WITHIN CITY, PER DROP CONSTANT ROUTE

YoY % = -20.38

MoM % = -1.75



BUS JOURNEY INTERCITY, STATE ROUTE, CHARGE PER PERSON

YoY % = -7.69

MoM % = -2.44



AIR FARE CHARGE FOR SPECIFIED ROUTES SINGLE JOURNEY

YoY % = -26.53

MoM % = 2.86



JOURNEY BY MOTORCYCLE (OKADA) PER DROP

YoY % = -3.45

MoM % = -0.47



WATER TRANSPORT: WATER WAY PASSENGER TRANSPORTATION

YoY % = -11.73

MoM % = 2.65

Average Transport Fare by Categories -Adamawa State



FEBRUARY 2019



BUS JOURNEY WITHIN CITY, PER DROP CONSTANT ROUTE

N263.33



BUS JOURNEY INTERCITY, STATE ROUTE, CHARGE PER PERSON

N2385.71



AIR FARE CHARGE FOR SPECIFIED ROUTES SINGLE JOURNEY

N32804.60



JOURNEY BY MOTORCYCLE (OKADA) PER DROP

N50.00



WATER TRANSPORT: WATER WAY PASSENGER TRANSPORTATION

N425.53

JANUARY 2019



BUS JOURNEY WITHIN CITY, PER DROP CONSTANT ROUTE

N255.00



BUS JOURNEY INTERCITY, STATE ROUTE, CHARGE PER PERSON

N2290.00



AIR FARE CHARGE FOR SPECIFIED ROUTES SINGLE JOURNEY

N32159.22



JOURNEY BY MOTORCYCLE (OKADA) PER DROP

N50.03



WATER TRANSPORT: WATER WAY PASSENGER TRANSPORTATION

N415.85

YoY % & MoM %



BUS JOURNEY WITHIN CITY, PER DROP CONSTANT ROUTE

YoY % = 42.34 MoM % = 3.27



BUS JOURNEY INTERCITY, STATE ROUTE, CHARGE PER PERSON

YoY % = -26.59 MoM % = 4.18



AIR FARE CHARGE FOR SPECIFIED ROUTES SINGLE JOURNEY

YoY % = -9.38 MoM % = 2.01



JOURNEY BY MOTORCYCLE (OKADA) PER DROP

YoY % = -37.50 MoM % = -0.07



WATER TRANSPORT: WATER WAY PASSENGER TRANSPORTATION

YoY % = -5.44

MoM % = 2.33

Average Transport Fare by Categories -Akwa Ibom State



FEBRUARY 2019



BUS JOURNEY WITHIN CITY, **PER DROP CONSTANT ROUTE**

N205.00



BUS JOURNEY INTERCITY, STATE ROUTE, **CHARGE PER PERSON**

N1228.33



AIR FARE CHARGE FOR SPECIFIED ROUTES SINGLE JOURNEY

N30310.08



JOURNEY BY MOTORCYCLE (OKADA) PER DROP

N97.22



WATER TRANSPORT: WATER WAY PASSENGER TRANSPORTATION

N866.67

JANUARY 2019



BUS JOURNEY WITHIN CITY, **PER DROP CONSTANT ROUTE**

N215.00



BUS JOURNEY INTERCITY, STATE ROUTE. **CHARGE PER PERSON**

N1212.50



AIR FARE CHARGE FOR SPECIFIED ROUTES SINGLE JOURNEY

N29652.31



JOURNEY BY MOTORCYCLE (OKADA) **PER DROP**

N93.33



WATER TRANSPORT: **WATER WAY PASSENGER TRANSPORTATION**

N955.00

YoY % & MoM %



BUS JOURNEY WITHIN CITY. **PER DROP CONSTANT ROUTE**

YoY % = 16.76

MoM % = -4.65



BUS JOURNEY INTERCITY. STATE ROUTE. **CHARGE PER PERSON**

YoY % = -18.11 MoM % = 1.31



AIR FARE CHARGE FOR SPECIFIED ROUTES SINGLE JOURNEY

YoY % = -15.81 MoM % = 2.22



JOURNEY BY MOTORCYCLE (OKADA) **PER DROP**

YoY % = -38.85 MoM % = 4.17



WATER TRANSPORT: **WATER WAY PASSENGER TRANSPORTATION**

YoY % = -38.10

MoM % = -9.25

Average Transport Fare by Categories - Anambra State



FEBRUARY 2019



BUS JOURNEY WITHIN CITY, PER DROP CONSTANT ROUTE

N135.71



BUS JOURNEY INTERCITY, STATE ROUTE, CHARGE PER PERSON

N1467.85



AIR FARE CHARGE FOR SPECIFIED ROUTES SINGLE JOURNEY

N33779.01



JOURNEY BY MOTORCYCLE (OKADA) PER DROP

N94.44



WATER TRANSPORT: WATER WAY PASSENGER TRANSPORTATION

N401.84

JANUARY 2019



BUS JOURNEY WITHIN CITY, PER DROP CONSTANT ROUTE

N128.50



BUS JOURNEY INTERCITY, STATE ROUTE, CHARGE PER PERSON

N1495.00



AIR FARE CHARGE FOR SPECIFIED ROUTES SINGLE JOURNEY

N33695.03



JOURNEY BY MOTORCYCLE (OKADA) PER DROP

N95.83



WATER TRANSPORT: WATER WAY PASSENGER TRANSPORTATION

N398.26

YoY % & MoM %



BUS JOURNEY WITHIN CITY, PER DROP CONSTANT ROUTE

YoY % = 41.00 MoM % = 5.61



BUS JOURNEY INTERCITY, STATE ROUTE, CHARGE PER PERSON

YoY % = 0.07 MoM % = -1.82



AIR FARE CHARGE FOR SPECIFIED ROUTES SINGLE JOURNEY

YoY % = -14.48 MoM % = 0.25



JOURNEY BY MOTORCYCLE (OKADA) PER DROP

YoY % = -5.56 MoM % = -1.45



WATER TRANSPORT: WATER WAY PASSENGER TRANSPORTATION

YoY % = -10.70

MoM % = 0.90

Average Transport Fare by Categories -Bauchi State



FEBRUARY 2019



BUS JOURNEY WITHIN CITY, PER DROP CONSTANT ROUTE

N94.04



BUS JOURNEY INTERCITY, STATE ROUTE, CHARGE PER PERSON

N1000.00



AIR FARE CHARGE FOR SPECIFIED ROUTES SINGLE JOURNEY

N32500.00



JOURNEY BY MOTORCYCLE (OKADA) PER DROP

N87.14



WATER TRANSPORT: WATER WAY PASSENGER TRANSPORTATION

N408.67

JANUARY 2019



BUS JOURNEY WITHIN CITY, PER DROP CONSTANT ROUTE

N98.28



BUS JOURNEY INTERCITY, STATE ROUTE, CHARGE PER PERSON

N958.33



AIR FARE CHARGE FOR SPECIFIED ROUTES SINGLE JOURNEY

N32000.35



JOURNEY BY MOTORCYCLE (OKADA) PER DROP

N80.00



WATER TRANSPORT: WATER WAY PASSENGER TRANSPORTATION

N395.26

YoY % & MoM %



BUS JOURNEY WITHIN CITY, PER DROP CONSTANT ROUTE

YoY % = 10.64 MoM % = -4.31 BUS JOURNEY

INTERCITY, STATE ROUTE, CHARGE PER PERSON

> YoY % = -26.39 MoM % = 4.35



AIR FARE CHARGE FOR SPECIFIED ROUTES SINGLE JOURNEY

YoY % = -8.96 MoM % = 1.56



JOURNEY BY MOTORCYCLE (OKADA) PER DROP

YoY % = 56.86 MoM % = 8.93



WATER TRANSPORT: WATER WAY PASSENGER TRANSPORTATION

YoY % = -2.70

MoM % = 3.39

Average Transport Fare by Categories -Bayelsa State



FEBRUARY 2019



BUS JOURNEY WITHIN CITY, **PER DROP CONSTANT ROUTE**

N165.00



BUS JOURNEY INTERCITY, STATE ROUTE, **CHARGE PER PERSON**

N920.00



AIR FARE CHARGE FOR SPECIFIED ROUTES SINGLE JOURNEY

N32033.37



JOURNEY BY MOTORCYCLE (OKADA) PER DROP

N167.14



WATER TRANSPORT: WATER WAY PASSENGER TRANSPORTATION

N1925.50

JANUARY 2019



BUS JOURNEY WITHIN CITY, **PER DROP CONSTANT ROUTE**

N176.67



COMMODITY_PRICE_INDICES_AND_TERMS_OF_TRADE_Q4_2018.pdf BUS JOURNEY AIR FARE CHARGE JOURNEY BY INTERCITY, STATE ROUTE. **CHARGE PER PERSON**

N1003.64



FOR SPECIFIED ROUTES SINGLE JOURNEY

N31950.29



MOTORCYCLE (OKADA) PER DROP

N175.25



WATER TRANSPORT: **WATER WAY PASSENGER TRANSPORTATION**

N1950.32

YoY % & MoM %



BUS JOURNEY WITHIN CITY. **PER DROP CONSTANT ROUTE**

YoY % = -2.94 MoM % = -6.60



BUS JOURNEY INTERCITY. STATE ROUTE. **CHARGE PER PERSON**

YoY % = -24.38 MoM % = -8.33



AIR FARE CHARGE FOR SPECIFIED ROUTES SINGLE JOURNEY

YoY % = -6.04 MoM % = 0.26



JOURNEY BY MOTORCYCLE (OKADA) **PER DROP**

YoY % = -14.83 MoM % = -4.63



WATER TRANSPORT: **WATER WAY PASSENGER TRANSPORTATION**

YoY % = 4.65

MoM % = -1.27

Average Transport Fare by Categories -Benue State



FEBRUARY 2019



BUS JOURNEY WITHIN CITY, PER DROP CONSTANT ROUTE

N175.00



BUS JOURNEY INTERCITY, STATE ROUTE, CHARGE PER PERSON

N1957.14



AIR FARE CHARGE FOR SPECIFIED ROUTES SINGLE JOURNEY

N33330.79



JOURNEY BY MOTORCYCLE (OKADA) PER DROP

N111.67



WATER TRANSPORT: WATER WAY PASSENGER TRANSPORTATION

N466.67

JANUARY 2019



BUS JOURNEY WITHIN CITY, PER DROP CONSTANT ROUTE

N154.29



BUS JOURNEY INTERCITY, STATE ROUTE, CHARGE PER PERSON

N1937.50



AIR FARE CHARGE FOR SPECIFIED ROUTES SINGLE JOURNEY

N33200.25



JOURNEY BY MOTORCYCLE (OKADA) PER DROP

N96.88



WATER TRANSPORT: WATER WAY PASSENGER TRANSPORTATION

N425.00

YoY % & MoM %



BUS JOURNEY WITHIN CITY, PER DROP CONSTANT ROUTE

YoY % = -6.67 MoM % = 13.43



BUS JOURNEY INTERCITY, STATE ROUTE, CHARGE PER PERSON

YoY % = -23.82 MoM % = 1.01



AIR FARE CHARGE FOR SPECIFIED ROUTES SINGLE JOURNEY

YoY % = -15.62 MoM % = 0.39



JOURNEY BY MOTORCYCLE (OKADA) PER DROP

YoY % = 10.09 MoM % = 15.27



WATER TRANSPORT: WATER WAY PASSENGER TRANSPORTATION

YoY % = 21.21

MoM % = 9.80

Average Transport Fare by Categories -Borno State



FEBRUARY 2019



BUS JOURNEY WITHIN CITY, PER DROP CONSTANT ROUTE

N145.00



BUS JOURNEY INTERCITY, STATE ROUTE, CHARGE PER PERSON

N2300.00



AIR FARE CHARGE FOR SPECIFIED ROUTES SINGLE JOURNEY

N30000.00



JOURNEY BY MOTORCYCLE (OKADA) PER DROP

N80.00



WATER TRANSPORT: WATER WAY PASSENGER TRANSPORTATION

N120.00

JANUARY 2019



BUS JOURNEY WITHIN CITY, PER DROP CONSTANT ROUTE

N138.33



BUS JOURNEY INTERCITY, STATE ROUTE, CHARGE PER PERSON

N2150.00



AIR FARE CHARGE FOR SPECIFIED ROUTES SINGLE JOURNEY

N29600.48



JOURNEY BY MOTORCYCLE (OKADA) PER DROP

N74.03



WATER TRANSPORT: WATER WAY PASSENGER TRANSPORTATION

N112.59

YoY % & MoM %



BUS JOURNEY WITHIN CITY, PER DROP CONSTANT ROUTE

YoY % = 15.79 MoM % = 4.82



BUS JOURNEY INTERCITY, STATE ROUTE, CHARGE PER PERSON

YoY % = -14.81 MoM % = 6.98



AIR FARE CHARGE FOR SPECIFIED ROUTES SINGLE JOURNEY

YoY % = -6.25 MoM % = 1.35



JOURNEY BY MOTORCYCLE (OKADA) PER DROP

YoY % = 6.67 MoM % = 8.06



WATER TRANSPORT: WATER WAY PASSENGER TRANSPORTATION

YoY % = -21.05

MoM % = 6.58

Average Transport Fare by Categories-Cross River State



FEBRUARY 2019



BUS JOURNEY WITHIN CITY, PER DROP CONSTANT ROUTE

N283.33



BUS JOURNEY INTERCITY, STATE ROUTE, CHARGE PER PERSON

N1397.22



AIR FARE CHARGE FOR SPECIFIED ROUTES SINGLE JOURNEY

N32525.00



JOURNEY BY MOTORCYCLE (OKADA) PER DROP

N108.33



WATER TRANSPORT: WATER WAY PASSENGER TRANSPORTATION

N960.00

JANUARY 2019



BUS JOURNEY WITHIN CITY, PER DROP CONSTANT ROUTE

N307.69



BUS JOURNEY INTERCITY, STATE ROUTE, CHARGE PER PERSON

N1386.67



AIR FARE CHARGE FOR SPECIFIED ROUTES SINGLE JOURNEY

N31100.95



JOURNEY BY MOTORCYCLE (OKADA) PER DROP

N123.68



WATER TRANSPORT: WATER WAY PASSENGER TRANSPORTATION

N985.71

YoY % & MoM %



BUS JOURNEY WITHIN CITY, PER DROP CONSTANT ROUTE

YoY % = 3.03 MoM % = -7.92



BUS JOURNEY INTERCITY, STATE ROUTE, CHARGE PER PERSON

> YoY % = 10.79 MoM % = 0.76



AIR FARE CHARGE FOR SPECIFIED ROUTES SINGLE JOURNEY

YoY % = 2.93 MoM % = 4.58



JOURNEY BY MOTORCYCLE (OKADA) PER DROP

YoY % = -34.66 MoM % = -12.41



WATER TRANSPORT: WATER WAY PASSENGER TRANSPORTATION

YoY % = -18.87

MoM % = -2.61

Average Transport Fare by Categories-Delta State



FEBRUARY 2019



BUS JOURNEY WITHIN CITY, PER DROP CONSTANT ROUTE

N140.00



BUS JOURNEY INTERCITY, STATE ROUTE, CHARGE PER PERSON

N1250.00



AIR FARE CHARGE FOR SPECIFIED ROUTES SINGLE JOURNEY

N32206.27



JOURNEY BY MOTORCYCLE (OKADA) PER DROP

N74.62



WATER TRANSPORT: WATER WAY PASSENGER TRANSPORTATION

N1466.66

JANUARY 2019



BUS JOURNEY WITHIN CITY, PER DROP CONSTANT ROUTE

N133.64



BUS JOURNEY INTERCITY, STATE ROUTE, CHARGE PER PERSON

N1250.00



AIR FARE CHARGE FOR SPECIFIED ROUTES SINGLE JOURNEY

N32200.15



JOURNEY BY MOTORCYCLE (OKADA) PER DROP

N75.00



WATER TRANSPORT: WATER WAY PASSENGER TRANSPORTATION

N1421.43

YoY % & MoM %



BUS JOURNEY WITHIN CITY, PER DROP CONSTANT ROUTE

YoY % = 4.76 MoM % = 4.76



BUS JOURNEY INTERCITY, STATE ROUTE, CHARGE PER PERSON

> YoY % = 0.00 MoM % = 0.00



AIR FARE CHARGE FOR SPECIFIED ROUTES SINGLE JOURNEY

YoY % = -7.98 MoM % = 0.02



JOURNEY BY MOTORCYCLE (OKADA) PER DROP

YoY % = -4.75 MoM % = -0.51



WATER TRANSPORT: WATER WAY PASSENGER TRANSPORTATION

YoY % = -3.61

MoM % = 3.18

Average Transport Fare by Categories -Ebonyi State



FEBRUARY 2019



BUS JOURNEY WITHIN CITY, PER DROP CONSTANT ROUTE

N184.00



BUS JOURNEY INTERCITY, STATE ROUTE, CHARGE PER PERSON

N1250.00



AIR FARE CHARGE FOR SPECIFIED ROUTES SINGLE JOURNEY

N32000.00



JOURNEY BY MOTORCYCLE (OKADA) PER DROP

N160.00



WATER TRANSPORT: WATER WAY PASSENGER TRANSPORTATION

N401.72

JANUARY 2019



BUS JOURNEY WITHIN CITY, PER DROP CONSTANT ROUTE

N194.00



BUS JOURNEY INTERCITY, STATE ROUTE, CHARGE PER PERSON

N1114.29



AIR FARE CHARGE FOR SPECIFIED ROUTES SINGLE JOURNEY

N32000.00



JOURNEY BY MOTORCYCLE (OKADA) PER DROP

N165.71



WATER TRANSPORT: WATER WAY PASSENGER TRANSPORTATION

N389.75

YoY % & MoM %



BUS JOURNEY WITHIN CITY, PER DROP CONSTANT ROUTE

YoY % = -0.54 MoM % = -5.15



BUS JOURNEY INTERCITY, STATE ROUTE, CHARGE PER PERSON

YoY % = -21.17 MoM % = 12.18



AIR FARE CHARGE FOR SPECIFIED ROUTES SINGLE JOURNEY

YoY % = -3.03 MoM % = 0.00



JOURNEY BY MOTORCYCLE (OKADA) PER DROP

YoY % = 3.70 MoM % = -3.45



WATER TRANSPORT: WATER WAY PASSENGER TRANSPORTATION

YoY % = 0.43

MoM % = 3.07

Average Transport Fare by Categories -Edo State



FEBRUARY 2019



BUS JOURNEY WITHIN CITY, PER DROP CONSTANT ROUTE

N175.00



BUS JOURNEY INTERCITY, STATE ROUTE, CHARGE PER PERSON

N1113.64



AIR FARE CHARGE FOR SPECIFIED ROUTES SINGLE JOURNEY

N32000.00



JOURNEY BY MOTORCYCLE (OKADA) PER DROP

N176.67



WATER TRANSPORT: WATER WAY PASSENGER TRANSPORTATION

N1042.86

JANUARY 2019



BUS JOURNEY WITHIN CITY, PER DROP CONSTANT ROUTE

N172.73



BUS JOURNEY INTERCITY, STATE ROUTE, CHARGE PER PERSON

N1083.33



AIR FARE CHARGE FOR SPECIFIED ROUTES SINGLE JOURNEY

N32500.00



JOURNEY BY MOTORCYCLE (OKADA) PER DROP

N172.00



WATER TRANSPORT: WATER WAY PASSENGER TRANSPORTATION

N985.33

YoY % & MoM %



BUS JOURNEY WITHIN CITY, PER DROP CONSTANT ROUTE

YoY % = -10.47

MoM % = 1.32



BUS JOURNEY INTERCITY, STATE ROUTE, CHARGE PER PERSON

YoY % = -29.45 MoM <u>% = 2.80</u>



AIR FARE CHARGE FOR SPECIFIED ROUTES SINGLE JOURNEY

YoY % = -20.60 MoM % = -1.54



JOURNEY BY MOTORCYCLE (OKADA) PER DROP

YoY % = 10.42 MoM % = 2.71



WATER TRANSPORT: WATER WAY PASSENGER TRANSPORTATION

YoY % = 4.29

MoM % = 5.84

Average Transport Fare by Categories-Ekiti State



FEBRUARY 2019



BUS JOURNEY WITHIN CITY, PER DROP CONSTANT ROUTE

N204.17



BUS JOURNEY INTERCITY, STATE ROUTE, CHARGE PER PERSON

N2000.00



AIR FARE CHARGE FOR SPECIFIED ROUTES SINGLE JOURNEY

N28438.36



JOURNEY BY MOTORCYCLE (OKADA) PER DROP

N84.67



WATER TRANSPORT: WATER WAY PASSENGER TRANSPORTATION

N450.00

JANUARY 2019



BUS JOURNEY WITHIN CITY, PER DROP CONSTANT ROUTE

N200.00



BUS JOURNEY INTERCITY, STATE ROUTE, CHARGE PER PERSON

N2187.50



AIR FARE CHARGE FOR SPECIFIED ROUTES SINGLE JOURNEY

N29800.25



JOURNEY BY MOTORCYCLE (OKADA) PER DROP

N86.00



WATER TRANSPORT: WATER WAY PASSENGER TRANSPORTATION

N432.03

YoY % & MoM %



BUS JOURNEY WITHIN CITY, PER DROP CONSTANT ROUTE

YoY % = -9.59

MoM % = 2.08



BUS JOURNEY INTERCITY, STATE ROUTE, CHARGE PER PERSON

YoY % = -2.99 MoM % = -8.57



AIR FARE CHARGE FOR SPECIFIED ROUTES SINGLE JOURNEY

YoY % = 5.33 MoM <u>% = -4.57</u>



JOURNEY BY MOTORCYCLE (OKADA) PER DROP

YoY % = 40.01 MoM % = -1.55



WATER TRANSPORT: WATER WAY PASSENGER TRANSPORTATION

YoY % = 0.00

MoM % = 4.16

Average Transport Fare by Categories -Enugu State



FEBRUARY 2019



BUS JOURNEY WITHIN CITY, PER DROP CONSTANT ROUTE

N132.11



BUS JOURNEY INTERCITY, STATE ROUTE, CHARGE PER PERSON

N935.29



AIR FARE CHARGE FOR SPECIFIED ROUTES SINGLE JOURNEY

N32000.50



JOURNEY BY MOTORCYCLE (OKADA) PER DROP

N151.88



WATER TRANSPORT: WATER WAY PASSENGER TRANSPORTATION

N500.29

JANUARY 2019



BUS JOURNEY WITHIN CITY, PER DROP CONSTANT ROUTE

N125.24



BUS JOURNEY INTERCITY, STATE ROUTE, CHARGE PER PERSON

N1026.43



AIR FARE CHARGE FOR SPECIFIED ROUTES SINGLE JOURNEY

N32000.38



JOURNEY BY MOTORCYCLE (OKADA) PER DROP

N156.19



WATER TRANSPORT: WATER WAY PASSENGER TRANSPORTATION

N501.29

YoY % & MoM %



BUS JOURNEY WITHIN CITY, PER DROP CONSTANT ROUTE

YoY % = -4.01 MoM % = 5.48



BUS JOURNEY INTERCITY, STATE ROUTE, CHARGE PER PERSON

YoY % = -13.89 MoM % = -8.88



AIR FARE CHARGE FOR SPECIFIED ROUTES SINGLE JOURNEY

YoY % = -1.54 MoM % = 0.00



JOURNEY BY MOTORCYCLE (OKADA) PER DROP

YoY % = 9.98 MoM % = -2.76



WATER TRANSPORT: WATER WAY PASSENGER TRANSPORTATION

YoY % = -3.79

MoM % = -0.20

Average Transport Fare by Categories-Gombe State



FEBRUARY 2019



BUS JOURNEY WITHIN CITY, PER DROP CONSTANT ROUTE

N140.67



BUS JOURNEY INTERCITY, STATE ROUTE, CHARGE PER PERSON

N1538.80



AIR FARE CHARGE FOR SPECIFIED ROUTES SINGLE JOURNEY

N28000.00



JOURNEY BY MOTORCYCLE (OKADA) PER DROP

N67.50



WATER TRANSPORT: WATER WAY PASSENGER TRANSPORTATION

N170.00

JANUARY 2019



BUS JOURNEY WITHIN CITY, PER DROP CONSTANT ROUTE

N153.57



BUS JOURNEY INTERCITY, STATE ROUTE, CHARGE PER PERSON

N1461.76



AIR FARE CHARGE FOR SPECIFIED ROUTES SINGLE JOURNEY

N27505.35



JOURNEY BY MOTORCYCLE (OKADA) PER DROP

N63.68



WATER TRANSPORT: WATER WAY PASSENGER TRANSPORTATION

N180.30

YoY % & MoM %



BUS JOURNEY WITHIN CITY, PER DROP CONSTANT ROUTE

YoY % = -6.22

MoM % = -8.40



BUS JOURNEY INTERCITY, STATE ROUTE, CHARGE PER PERSON

> YoY % = 2.59 MoM % = 5.27



AIR FARE CHARGE FOR SPECIFIED ROUTES SINGLE JOURNEY

YoY % = -20.00 MoM % = 1.80



JOURNEY BY MOTORCYCLE (OKADA) PER DROP

YoY % = -20.59 MoM % = 5.99



WATER TRANSPORT: WATER WAY PASSENGER TRANSPORTATION

YoY % = -5.56

MoM % = -5.71

Average Transport Fare by Categories -Imo State



FEBRUARY 2019



BUS JOURNEY WITHIN CITY, PER DROP CONSTANT ROUTE

N135.71



BUS JOURNEY INTERCITY, STATE ROUTE, CHARGE PER PERSON

N1460.00



AIR FARE CHARGE FOR SPECIFIED ROUTES SINGLE JOURNEY

N32333.33



JOURNEY BY MOTORCYCLE (OKADA) PER DROP

N166.15



WATER TRANSPORT: WATER WAY PASSENGER TRANSPORTATION

N450.00

JANUARY 2019



BUS JOURNEY WITHIN CITY, PER DROP CONSTANT ROUTE

N134.38



BUS JOURNEY INTERCITY, STATE ROUTE, CHARGE PER PERSON

N1516.67



AIR FARE CHARGE FOR SPECIFIED ROUTES SINGLE JOURNEY

N32500.09



JOURNEY BY MOTORCYCLE (OKADA) PER DROP

N173.08



WATER TRANSPORT: WATER WAY PASSENGER TRANSPORTATION

N422.55

YoY % & MoM %



BUS JOURNEY WITHIN CITY, PER DROP CONSTANT ROUTE

YoY % = -15.93 MoM % = 1.00



BUS JOURNEY INTERCITY, STATE ROUTE, CHARGE PER PERSON

YoY % = -32.73 MoM % = -3.74



AIR FARE CHARGE FOR SPECIFIED ROUTES SINGLE JOURNEY

YoY % = 0.96 MoM % = -0.51



JOURNEY BY MOTORCYCLE (OKADA) PER DROP

YoY % = 19.97 MoM % = -4.00



WATER TRANSPORT: WATER WAY PASSENGER TRANSPORTATION

YoY % = -15.09

MoM % = 6.50

Average Transport Fare by Categories -Jigawa State



FEBRUARY 2019



BUS JOURNEY WITHIN CITY, PER DROP CONSTANT ROUTE

N157.50



BUS JOURNEY INTERCITY, STATE ROUTE, CHARGE PER PERSON

N1283.89



AIR FARE CHARGE FOR SPECIFIED ROUTES SINGLE JOURNEY

N35000.00



JOURNEY BY MOTORCYCLE (OKADA) PER DROP

N57.78



WATER TRANSPORT: WATER WAY PASSENGER TRANSPORTATION

N520.50

JANUARY 2019



BUS JOURNEY WITHIN CITY, PER DROP CONSTANT ROUTE

N150.20



BUS JOURNEY INTERCITY, STATE ROUTE, CHARGE PER PERSON

N1155.00



AIR FARE CHARGE FOR SPECIFIED ROUTES SINGLE JOURNEY

N37500.125



JOURNEY BY MOTORCYCLE (OKADA) PER DROP

N61.05



WATER TRANSPORT: WATER WAY PASSENGER TRANSPORTATION

N495.58

YoY % & MoM %



BUS JOURNEY WITHIN CITY, PER DROP CONSTANT ROUTE

YoY % = 5.70 MoM % = 4.86



BUS JOURNEY INTERCITY, STATE ROUTE, CHARGE PER PERSON

YoY % = 1.36 MoM % = 11.16



AIR FARE CHARGE FOR SPECIFIED ROUTES SINGLE JOURNEY

YoY % = -12.50 MoM % = -6.67



JOURNEY BY MOTORCYCLE (OKADA) PER DROP

YoY % = 7.85 MoM % = -5.37



WATER TRANSPORT: WATER WAY PASSENGER TRANSPORTATION

YoY % = -5.36

MoM % = 5.03

Average Transport Fare by Categories -Kaduna State



FEBRUARY 2019



BUS JOURNEY WITHIN CITY, PER DROP CONSTANT ROUTE

N148.00



BUS JOURNEY INTERCITY, STATE ROUTE, CHARGE PER PERSON

N1329.23



AIR FARE CHARGE FOR SPECIFIED ROUTES SINGLE JOURNEY

N32000.00



JOURNEY BY MOTORCYCLE (OKADA) PER DROP

N72.00



WATER TRANSPORT: WATER WAY PASSENGER TRANSPORTATION

N305.50

JANUARY 2019



BUS JOURNEY WITHIN CITY, PER DROP CONSTANT ROUTE

N130.33



BUS JOURNEY INTERCITY, STATE ROUTE, CHARGE PER PERSON

N1359.09



AIR FARE CHARGE FOR SPECIFIED ROUTES SINGLE JOURNEY

N31090.15



JOURNEY BY MOTORCYCLE (OKADA) PER DROP

N73.46



WATER TRANSPORT: WATER WAY PASSENGER TRANSPORTATION

N300.02

YoY % & MoM %



BUS JOURNEY WITHIN CITY, PER DROP CONSTANT ROUTE

YoY % = -10.84

MoM % = 13.55



BUS JOURNEY INTERCITY, STATE ROUTE, CHARGE PER PERSON

YoY % = -18.20 MoM % = -2.20



AIR FARE CHARGE FOR SPECIFIED ROUTES SINGLE JOURNEY

YoY % = 3.23 MoM % = 2.93



JOURNEY BY MOTORCYCLE (OKADA) PER DROP

YoY % = -9.19 MoM % = -1.99



WATER TRANSPORT: WATER WAY PASSENGER TRANSPORTATION

YoY % = -4.53

MoM % = 1.83

Average Transport Fare by Categories -Kano State



FEBRUARY 2019



BUS JOURNEY WITHIN CITY, PER DROP CONSTANT ROUTE

N171.43



BUS JOURNEY INTERCITY, STATE ROUTE, CHARGE PER PERSON

N1251.66



AIR FARE CHARGE FOR SPECIFIED ROUTES SINGLE JOURNEY

N26500.00



JOURNEY BY MOTORCYCLE (OKADA) PER DROP

N77.78



WATER TRANSPORT: WATER WAY PASSENGER TRANSPORTATION

N350.00

JANUARY 2019



BUS JOURNEY WITHIN CITY, PER DROP CONSTANT ROUTE

N155.00



BUS JOURNEY INTERCITY, STATE ROUTE, CHARGE PER PERSON

N1203.33



AIR FARE CHARGE FOR SPECIFIED ROUTES SINGLE JOURNEY

N28100.00



JOURNEY BY MOTORCYCLE (OKADA) PER DROP

N70.59



WATER TRANSPORT: WATER WAY PASSENGER TRANSPORTATION

N331.02

YoY % & MoM %



BUS JOURNEY WITHIN CITY, PER DROP CONSTANT ROUTE

YoY % = -10.91 MoM % = 10.60



BUS JOURNEY INTERCITY, STATE ROUTE, CHARGE PER PERSON

YoY % = -8.97 MoM % = 4.02



AIR FARE CHARGE FOR SPECIFIED ROUTES SINGLE JOURNEY

YoY % = -17.19 MoM % = -5.69



JOURNEY BY MOTORCYCLE (OKADA) PER DROP

YoY % = 22.48 MoM % = 10.18



WATER TRANSPORT: WATER WAY PASSENGER TRANSPORTATION

YoY % = -7.89

MoM % = 5.73

Average Transport Fare by Categories -Katsina State



FEBRUARY 2019



BUS JOURNEY WITHIN CITY, PER DROP CONSTANT ROUTE

N190.00



BUS JOURNEY INTERCITY, STATE ROUTE, CHARGE PER PERSON

N1737.50



AIR FARE CHARGE FOR SPECIFIED ROUTES SINGLE JOURNEY

N25000.00



JOURNEY BY MOTORCYCLE (OKADA) PER DROP

N65.63



WATER TRANSPORT: WATER WAY PASSENGER TRANSPORTATION

N420.00

JANUARY 2019



BUS JOURNEY WITHIN CITY, PER DROP CONSTANT ROUTE

N200.00



BUS JOURNEY INTERCITY, STATE ROUTE, CHARGE PER PERSON

N1600.00



AIR FARE CHARGE FOR SPECIFIED ROUTES SINGLE JOURNEY

N25000.00



JOURNEY BY MOTORCYCLE (OKADA) PER DROP

N65.00



WATER TRANSPORT: WATER WAY PASSENGER TRANSPORTATION

N401.25

YoY % & MoM %



BUS JOURNEY WITHIN CITY, PER DROP CONSTANT ROUTE

YoY % = 9.62 MoM % = -5.00



BUS JOURNEY INTERCITY, STATE ROUTE, CHARGE PER PERSON

YoY % = 52.90 MoM % = 8.59



AIR FARE CHARGE FOR SPECIFIED ROUTES SINGLE JOURNEY

YoY % = -0.79 MoM % = 0.00



JOURNEY BY MOTORCYCLE (OKADA) PER DROP

YoY % = 5.00 MoM % = 0.96



WATER TRANSPORT: WATER WAY PASSENGER TRANSPORTATION

YoY % = -16.00 MoM % 4.67

Average Transport Fare by Categories -Kebbi State



FEBRUARY 2019



BUS JOURNEY WITHIN CITY, PER DROP CONSTANT ROUTE

N250.00



BUS JOURNEY INTERCITY, STATE ROUTE, CHARGE PER PERSON

N1690.00



AIR FARE CHARGE FOR SPECIFIED ROUTES SINGLE JOURNEY

N31000.50



JOURNEY BY MOTORCYCLE (OKADA) PER DROP

N60.67



WATER TRANSPORT: WATER WAY PASSENGER TRANSPORTATION

N200.00

JANUARY 2019



BUS JOURNEY WITHIN CITY, PER DROP CONSTANT ROUTE

N245.95



BUS JOURNEY INTERCITY, STATE ROUTE, CHARGE PER PERSON

N1728.57



AIR FARE CHARGE FOR SPECIFIED ROUTES SINGLE JOURNEY

N30300.174



JOURNEY BY MOTORCYCLE (OKADA) PER DROP

N55.13



WATER TRANSPORT: WATER WAY PASSENGER TRANSPORTATION

N202.38

YoY % & MoM %



BUS JOURNEY WITHIN CITY, PER DROP CONSTANT ROUTE

YoY % = 8.70 MoM % = 1.65



BUS JOURNEY INTERCITY, STATE ROUTE, CHARGE PER PERSON

YoY % = -2.38 MoM % = -2.23



AIR FARE CHARGE FOR SPECIFIED ROUTES SINGLE JOURNEY

YoY % = 3.34 MoM % = 2.31



JOURNEY BY MOTORCYCLE (OKADA) PER DROP

YoY % = -20.64 MoM % = 10.05



WATER TRANSPORT: WATER WAY PASSENGER TRANSPORTATION

YoY % = -25.93

MoM % = -1.18

Average Transport Fare by Categories -Kogi State



FEBRUARY 2019



BUS JOURNEY WITHIN CITY, PER DROP CONSTANT ROUTE

N170.00



BUS JOURNEY INTERCITY, STATE ROUTE, CHARGE PER PERSON

N1928.57



AIR FARE CHARGE FOR SPECIFIED ROUTES SINGLE JOURNEY

N30000.00



JOURNEY BY MOTORCYCLE (OKADA) PER DROP

N193.63



WATER TRANSPORT: WATER WAY PASSENGER TRANSPORTATION

N550.00

JANUARY 2019



BUS JOURNEY WITHIN CITY, PER DROP CONSTANT ROUTE

N180.94



BUS JOURNEY INTERCITY, STATE ROUTE, CHARGE PER PERSON

N1933.33



AIR FARE CHARGE FOR SPECIFIED ROUTES SINGLE JOURNEY

N29500.33



JOURNEY BY MOTORCYCLE (OKADA) PER DROP

N188.18



WATER TRANSPORT: WATER WAY PASSENGER TRANSPORTATION

N450.00

YoY % & MoM %



BUS JOURNEY WITHIN CITY, PER DROP CONSTANT ROUTE

YoY % = 13.33 MoM <u>%</u> = <u>-6.05</u>



BUS JOURNEY INTERCITY, STATE ROUTE, CHARGE PER PERSON

YoY % = -3.57 MoM % = -0.25



AIR FARE CHARGE FOR SPECIFIED ROUTES SINGLE JOURNEY

YoY % = 15.38 MoM % = 1.69



JOURNEY BY MOTORCYCLE (OKADA) PER DROP

YoY % = 74.05 MoM % = 2.90



WATER TRANSPORT: WATER WAY PASSENGER TRANSPORTATION

YoY % = 57.14 MoM % = 22.22

Average Transport Fare by Categories -Kwara State



FEBRUARY 2019



BUS JOURNEY WITHIN CITY, **PER DROP CONSTANT ROUTE**

N140.00



BUS JOURNEY INTERCITY, STATE ROUTE, **CHARGE PER PERSON**

N1833.33



AIR FARE CHARGE FOR SPECIFIED ROUTES SINGLE JOURNEY

N35000.00



JOURNEY BY MOTORCYCLE (OKADA) PER DROP

N165.00



WATER TRANSPORT: WATER WAY PASSENGER TRANSPORTATION

N600.00

JANUARY 2019



BUS JOURNEY WITHIN CITY, **PER DROP CONSTANT ROUTE**

N143.33



BUS JOURNEY INTERCITY, STATE ROUTE. **CHARGE PER PERSON**

N1985.71



AIR FARE CHARGE FOR SPECIFIED ROUTES SINGLE JOURNEY

N32500.00



JOURNEY BY MOTORCYCLE (OKADA) **PER DROP**

N153.64



WATER TRANSPORT: **WATER WAY PASSENGER TRANSPORTATION**

N555.12

YoY % & MoM %



BUS JOURNEY WITHIN CITY. **PER DROP CONSTANT ROUTE**

YoY % = -6.67 MoM % = -2.33

YoY % = -8.33

BUS JOURNEY

INTERCITY.

STATE ROUTE.

CHARGE PER PERSON

MoM % = -7.69



AIR FARE CHARGE FOR SPECIFIED ROUTES SINGLE JOURNEY

YoY % = 25.00

MoM % = 7.69



JOURNEY BY MOTORCYCLE (OKADA) **PER DROP**

YoY % = 69.33

MoM % = 7.40



WATER TRANSPORT: **WATER WAY PASSENGER TRANSPORTATION**

YoY % = 9.09

MoM % = 8.08

Average Transport Fare by Categories-Lagos State



FEBRUARY 2019



BUS JOURNEY WITHIN CITY, PER DROP CONSTANT ROUTE

N250.00



BUS JOURNEY INTERCITY, STATE ROUTE, CHARGE PER PERSON

N2082.35



AIR FARE CHARGE FOR SPECIFIED ROUTES SINGLE JOURNEY

N33500.00



JOURNEY BY MOTORCYCLE (OKADA) PER DROP

N188.89



WATER TRANSPORT: WATER WAY PASSENGER TRANSPORTATION

N456.51

JANUARY 2019



BUS JOURNEY WITHIN CITY, PER DROP CONSTANT ROUTE

N235.79



BUS JOURNEY INTERCITY, STATE ROUTE, CHARGE PER PERSON

N2105.56



AIR FARE CHARGE FOR SPECIFIED ROUTES SINGLE JOURNEY

N33500.00



JOURNEY BY MOTORCYCLE (OKADA) PER DROP

N174.12



WATER TRANSPORT: WATER WAY PASSENGER TRANSPORTATION

N433.33

YoY % & MoM %



BUS JOURNEY WITHIN CITY, PER DROP CONSTANT ROUTE

YoY % = 18.95 MoM % = 6.03



BUS JOURNEY INTERCITY, STATE ROUTE, CHARGE PER PERSON

YoY % = -5.08 MoM % = -1.10



AIR FARE CHARGE FOR SPECIFIED ROUTES SINGLE JOURNEY

YoY % = -17.28 MoM % = 0.00



JOURNEY BY MOTORCYCLE (OKADA) PER DROP

YoY % = 51.11 MoM % = 8.48



WATER TRANSPORT: WATER WAY PASSENGER TRANSPORTATION

YoY % = -8.70 MoM % = 5.35

Average Transport Fare by Categories -Nasarawa State



FEBRUARY 2019



BUS JOURNEY WITHIN CITY, PER DROP CONSTANT ROUTE

N228.33



BUS JOURNEY INTERCITY, STATE ROUTE, CHARGE PER PERSON

N154.55



AIR FARE CHARGE FOR SPECIFIED ROUTES SINGLE JOURNEY

N25600.00



JOURNEY BY MOTORCYCLE (OKADA) PER DROP

N133.57



WATER TRANSPORT: WATER WAY PASSENGER TRANSPORTATION

N399.75

JANUARY 2019



BUS JOURNEY WITHIN CITY, PER DROP CONSTANT ROUTE

N233.33



BUS JOURNEY INTERCITY, STATE ROUTE, CHARGE PER PERSON

N146.67



AIR FARE CHARGE FOR SPECIFIED ROUTES SINGLE JOURNEY

N25000.32



JOURNEY BY MOTORCYCLE (OKADA) PER DROP

N122.50



WATER TRANSPORT: WATER WAY PASSENGER TRANSPORTATION

N389.25

YoY % & MoM %



BUS JOURNEY WITHIN CITY, PER DROP CONSTANT ROUTE

YoY % = -2.84 MoM % = -2.14



BUS JOURNEY INTERCITY, STATE ROUTE, CHARGE PER PERSON

YoY % = -88.73 MoM % = 5.37



AIR FARE CHARGE FOR SPECIFIED ROUTES SINGLE JOURNEY

YoY % = -1.54 MoM % = 2.40



JOURNEY BY MOTORCYCLE (OKADA) PER DROP

YoY % = 22.28 MoM % = 9.04



WATER TRANSPORT: WATER WAY PASSENGER TRANSPORTATION

YoY % = -0.06 MoM % = 2.70

Average Transport Fare by Categories-Niger State



FEBRUARY 2019



BUS JOURNEY WITHIN CITY, PER DROP CONSTANT ROUTE

N148.33



BUS JOURNEY INTERCITY, STATE ROUTE, CHARGE PER PERSON

N1533.33



AIR FARE CHARGE FOR SPECIFIED ROUTES SINGLE JOURNEY

N30100.00



JOURNEY BY MOTORCYCLE (OKADA) PER DROP

N75.00



WATER TRANSPORT: WATER WAY PASSENGER TRANSPORTATION

N200.00

JANUARY 2019



BUS JOURNEY WITHIN CITY, PER DROP CONSTANT ROUTE

N150.00



BUS JOURNEY INTERCITY, STATE ROUTE, CHARGE PER PERSON

N1488.89



AIR FARE CHARGE FOR SPECIFIED ROUTES SINGLE JOURNEY

N30590.321



JOURNEY BY MOTORCYCLE (OKADA) PER DROP

N77.78



WATER TRANSPORT: WATER WAY PASSENGER TRANSPORTATION

N185.25

YoY % & MoM %



BUS JOURNEY WITHIN CITY, PER DROP CONSTANT ROUTE

YoY % = 4.71 MoM <u>% = -1.11</u>



BUS JOURNEY INTERCITY, STATE ROUTE, CHARGE PER PERSON

> YoY % = 19.79 MoM % = 2.99



AIR FARE CHARGE FOR SPECIFIED ROUTES SINGLE JOURNEY

YoY % = 0.33 MoM % = -1.60



JOURNEY BY MOTORCYCLE (OKADA) PER DROP

YoY % = 8.70 MoM % = -3.57



WATER TRANSPORT: WATER WAY PASSENGER TRANSPORTATION

YoY % = -37.50

MoM % = 7.96

Average Transport Fare by Categories-Ogun State



FEBRUARY 2019



BUS JOURNEY WITHIN CITY, PER DROP CONSTANT ROUTE

N158.33



BUS JOURNEY INTERCITY, STATE ROUTE, CHARGE PER PERSON

N1046.67



AIR FARE CHARGE FOR SPECIFIED ROUTES SINGLE JOURNEY

N30250.08



JOURNEY BY MOTORCYCLE (OKADA) PER DROP

N158.89



WATER TRANSPORT: WATER WAY PASSENGER TRANSPORTATION

N800.00

JANUARY 2019



BUS JOURNEY WITHIN CITY, PER DROP CONSTANT ROUTE

N155.20



BUS JOURNEY INTERCITY, STATE ROUTE, CHARGE PER PERSON

N993.33



AIR FARE CHARGE FOR SPECIFIED ROUTES SINGLE JOURNEY

N29850.251



JOURNEY BY MOTORCYCLE (OKADA) PER DROP

N162.33



WATER TRANSPORT: WATER WAY PASSENGER TRANSPORTATION

N800.85

YoY % & MoM %



BUS JOURNEY WITHIN CITY, PER DROP CONSTANT ROUTE

YoY % = 0.85 MoM % = 2.02



BUS JOURNEY INTERCITY, STATE ROUTE, CHARGE PER PERSON

YoY % = -55.40 MoM % = 5.37



AIR FARE CHARGE FOR SPECIFIED ROUTES SINGLE JOURNEY

YoY % = 0.83 MoM % = 1.34



JOURNEY BY MOTORCYCLE (OKADA) PER DROP

YoY % = -9.06 MoM % = -2.12



WATER TRANSPORT: WATER WAY PASSENGER TRANSPORTATION

YoY % = 6.67

MoM % = -0.11

Average Transport Fare by Categories -Ondo State



FEBRUARY 2019



BUS JOURNEY WITHIN CITY, PER DROP CONSTANT ROUTE

N170.00



BUS JOURNEY INTERCITY, STATE ROUTE, CHARGE PER PERSON

N1831.25



AIR FARE CHARGE FOR SPECIFIED ROUTES SINGLE JOURNEY

N32500.00



JOURNEY BY MOTORCYCLE (OKADA) PER DROP

N189.05



WATER TRANSPORT: WATER WAY PASSENGER TRANSPORTATION

N560.00

JANUARY 2019



BUS JOURNEY WITHIN CITY, PER DROP CONSTANT ROUTE

N158.18



BUS JOURNEY INTERCITY, STATE ROUTE, CHARGE PER PERSON

N1821.43



AIR FARE CHARGE FOR SPECIFIED ROUTES SINGLE JOURNEY

N32005.85



JOURNEY BY MOTORCYCLE (OKADA) PER DROP

N184.55



WATER TRANSPORT: WATER WAY PASSENGER TRANSPORTATION

N515.20

YoY % & MoM %



BUS JOURNEY WITHIN CITY, PER DROP CONSTANT ROUTE

YoY % = 17.92 MoM % = 7.47



BUS JOURNEY INTERCITY, STATE ROUTE, CHARGE PER PERSON

> YoY % = 0.10 MoM % = 0.54



AIR FARE CHARGE FOR SPECIFIED ROUTES SINGLE JOURNEY

YoY % = 8.33 MoM % = 1.54



JOURNEY BY MOTORCYCLE (OKADA) PER DROP

YoY % = -2.94 MoM % = 2.44



WATER TRANSPORT: WATER WAY PASSENGER TRANSPORTATION

YoY % = -30.00

MoM % = 8.70

Average Transport Fare by Categories -Osun State



FEBRUARY 2019



BUS JOURNEY WITHIN CITY, PER DROP CONSTANT ROUTE

N164.29



BUS JOURNEY INTERCITY, STATE ROUTE, CHARGE PER PERSON

N1050.00



AIR FARE CHARGE FOR SPECIFIED ROUTES SINGLE JOURNEY

N25500.00



JOURNEY BY MOTORCYCLE (OKADA) PER DROP

N164.38



WATER TRANSPORT: WATER WAY PASSENGER TRANSPORTATION

N450.00

JANUARY 2019



BUS JOURNEY WITHIN CITY, PER DROP CONSTANT ROUTE

N142.73



BUS JOURNEY INTERCITY, STATE ROUTE, CHARGE PER PERSON

N1105.56



AIR FARE CHARGE FOR SPECIFIED ROUTES SINGLE JOURNEY

N25310.25



JOURNEY BY MOTORCYCLE (OKADA) PER DROP

N162.02



WATER TRANSPORT: WATER WAY PASSENGER TRANSPORTATION

N458.39

YoY % & MoM %



BUS JOURNEY WITHIN CITY, PER DROP CONSTANT ROUTE

YoY % = 13.96 MoM % = 15.10



BUS JOURNEY INTERCITY, STATE ROUTE, CHARGE PER PERSON

YoY % = -31.35 MoM % = -5.03



AIR FARE CHARGE FOR SPECIFIED ROUTES SINGLE JOURNEY

YoY % = -0.84 MoM % = -0.75



JOURNEY BY MOTORCYCLE (OKADA) PER DROP

YoY % = 56.87 MoM % = 1.45



WATER TRANSPORT: WATER WAY PASSENGER TRANSPORTATION

YoY % = -4.26

MoM % = -1.83

Average Transport Fare by Categories -Oyo State



FEBRUARY 2019



BUS JOURNEY WITHIN CITY, PER DROP CONSTANT ROUTE

N194.17



BUS JOURNEY INTERCITY, STATE ROUTE, CHARGE PER PERSON

N1584.21



AIR FARE CHARGE FOR SPECIFIED ROUTES SINGLE JOURNEY

N25000.00



JOURNEY BY MOTORCYCLE (OKADA) PER DROP

N69.44



WATER TRANSPORT: WATER WAY PASSENGER TRANSPORTATION

N448.38

JANUARY 2019



BUS JOURNEY WITHIN CITY, PER DROP CONSTANT ROUTE

N167.50



BUS JOURNEY INTERCITY, STATE ROUTE, CHARGE PER PERSON

N1575.00



AIR FARE CHARGE FOR SPECIFIED ROUTES SINGLE JOURNEY

N24000.91



JOURNEY BY MOTORCYCLE (OKADA) PER DROP

N63.53



WATER TRANSPORT: WATER WAY PASSENGER TRANSPORTATION

N430.25

YoY % & MoM %



BUS JOURNEY WITHIN CITY, PER DROP CONSTANT ROUTE

YoY % = 11.20 MoM % = 15.92



BUS JOURNEY INTERCITY, STATE ROUTE, CHARGE PER PERSON

> YoY % = -3.11 MoM % = 0.58



AIR FARE CHARGE FOR SPECIFIED ROUTES SINGLE JOURNEY

YoY % = 0.00 MoM % = 4.16



JOURNEY BY MOTORCYCLE (OKADA) PER DROP

YoY % = -1.53 MoM % = 9.31



WATER TRANSPORT: WATER WAY PASSENGER TRANSPORTATION

YoY % = -0.36 MoM % = 4.21

Average Transport Fare by Categories -Plateau State



FEBRUARY 2019



BUS JOURNEY WITHIN CITY, PER DROP CONSTANT ROUTE

N171.67



BUS JOURNEY INTERCITY, STATE ROUTE, CHARGE PER PERSON

N2133.33



AIR FARE CHARGE FOR SPECIFIED ROUTES SINGLE JOURNEY

N28000.00



JOURNEY BY MOTORCYCLE (OKADA) PER DROP

N88.57



WATER TRANSPORT: WATER WAY PASSENGER TRANSPORTATION

N312.28

JANUARY 2019



BUS JOURNEY WITHIN CITY, PER DROP CONSTANT ROUTE

N171.33



BUS JOURNEY INTERCITY, STATE ROUTE, CHARGE PER PERSON

N2140.00



AIR FARE CHARGE FOR SPECIFIED ROUTES SINGLE JOURNEY

N28000.03



JOURNEY BY MOTORCYCLE (OKADA) PER DROP

N85.88



WATER TRANSPORT: WATER WAY PASSENGER TRANSPORTATION

N309.12

YoY % & MoM %



BUS JOURNEY WITHIN CITY, PER DROP CONSTANT ROUTE

YoY % = 63.49 MoM % = 0.19



BUS JOURNEY INTERCITY, STATE ROUTE, CHARGE PER PERSON

YoY % = 8.47 MoM % = -0.31



AIR FARE CHARGE FOR SPECIFIED ROUTES SINGLE JOURNEY

YoY % = -22.22 MoM % = 0.00



JOURNEY BY MOTORCYCLE (OKADA) PER DROP

YoY % = 2.48 MoM % = 3.13



WATER TRANSPORT: WATER WAY PASSENGER TRANSPORTATION

YoY % = -2.41

MoM % = 1.02

Average Transport Fare by Categories -Rivers State



FEBRUARY 2019



BUS JOURNEY WITHIN CITY, PER DROP CONSTANT ROUTE

N131.67



BUS JOURNEY INTERCITY, STATE ROUTE, CHARGE PER PERSON

N1513.33



AIR FARE CHARGE FOR SPECIFIED ROUTES SINGLE JOURNEY

N34000.00



JOURNEY BY MOTORCYCLE (OKADA) PER DROP

N166.66



WATER TRANSPORT: WATER WAY PASSENGER TRANSPORTATION

N1813.33

JANUARY 2019



BUS JOURNEY WITHIN CITY, PER DROP CONSTANT ROUTE

N127.50



BUS JOURNEY INTERCITY, STATE ROUTE, CHARGE PER PERSON

N1537.50



AIR FARE CHARGE FOR SPECIFIED ROUTES SINGLE JOURNEY

N32005.85



JOURNEY BY MOTORCYCLE (OKADA) PER DROP

N177.86



WATER TRANSPORT: WATER WAY PASSENGER TRANSPORTATION

N1733.33

YoY % & MoM %



BUS JOURNEY WITHIN CITY, PER DROP CONSTANT ROUTE

YoY % = -15.96

MoM % = 3.27



BUS JOURNEY INTERCITY, STATE ROUTE, CHARGE PER PERSON

YoY % = -12.39 MoM % = -1.57



AIR FARE CHARGE FOR SPECIFIED ROUTES SINGLE JOURNEY

YoY % = 11.48 MoM % = 6.23



JOURNEY BY MOTORCYCLE (OKADA) PER DROP

YoY % = -14.42 MoM % = -6.30



WATER TRANSPORT: WATER WAY PASSENGER TRANSPORTATION

YoY % = -11.54

MoM % = 4.62

Average Transport Fare by Categories-Sokoto State



FEBRUARY 2019



BUS JOURNEY WITHIN CITY, PER DROP CONSTANT ROUTE

N133.33



BUS JOURNEY INTERCITY, STATE ROUTE, CHARGE PER PERSON

N1866.67



AIR FARE CHARGE FOR SPECIFIED ROUTES SINGLE JOURNEY

N26000.00



JOURNEY BY MOTORCYCLE (OKADA) PER DROP

N85.70



WATER TRANSPORT: WATER WAY PASSENGER TRANSPORTATION

N400.00

JANUARY 2019



BUS JOURNEY WITHIN CITY, PER DROP CONSTANT ROUTE

N129.33



BUS JOURNEY INTERCITY, STATE ROUTE, CHARGE PER PERSON

N1831.02



AIR FARE CHARGE FOR SPECIFIED ROUTES SINGLE JOURNEY

N28000.14



JOURNEY BY MOTORCYCLE (OKADA) PER DROP

N75.57



WATER TRANSPORT: WATER WAY PASSENGER TRANSPORTATION

N387.29

YoY % & MoM %



BUS JOURNEY WITHIN CITY, PER DROP CONSTANT ROUTE

YoY % = -1.23 MoM % = 3.09



BUS JOURNEY INTERCITY, STATE ROUTE, CHARGE PER PERSON

> YoY % = -8.94 MoM % = 1.95



AIR FARE CHARGE FOR SPECIFIED ROUTES SINGLE JOURNEY

YoY % = -12.36 MoM % = -7.14



JOURNEY BY MOTORCYCLE (OKADA) PER DROP

YoY % = -12.77 MoM % = 13.40



WATER TRANSPORT: WATER WAY PASSENGER TRANSPORTATION

YoY % = -11.22

MoM % = 3.28

Average Transport Fare by Categories -Taraba State



FEBRUARY 2019



BUS JOURNEY WITHIN CITY, PER DROP CONSTANT ROUTE

N155.00



BUS JOURNEY INTERCITY, STATE ROUTE, CHARGE PER PERSON

N1890.00



AIR FARE CHARGE FOR SPECIFIED ROUTES SINGLE JOURNEY

N25500.00



JOURNEY BY MOTORCYCLE (OKADA) PER DROP

N165.45



WATER TRANSPORT: WATER WAY PASSENGER TRANSPORTATION

N300.00

JANUARY 2019



BUS JOURNEY WITHIN CITY, PER DROP CONSTANT ROUTE

N145.00



BUS JOURNEY INTERCITY, STATE ROUTE, CHARGE PER PERSON

N1887.50



AIR FARE CHARGE FOR SPECIFIED ROUTES SINGLE JOURNEY

N26000.33



JOURNEY BY MOTORCYCLE (OKADA) PER DROP

N162.00



WATER TRANSPORT: WATER WAY PASSENGER TRANSPORTATION

N389.99

YoY % & MoM %



BUS JOURNEY WITHIN CITY, PER DROP CONSTANT ROUTE

YoY % = 3.33 MoM % = 6.90



BUS JOURNEY
INTERCITY,
STATE ROUTE,
CHARGE PER PERSON

YoY % = 6.98 MoM % = 0.13



AIR FARE CHARGE FOR SPECIFIED ROUTES SINGLE JOURNEY

YoY % = -1.92 MoM % = -1.92



JOURNEY BY MOTORCYCLE (OKADA) PER DROP

YoY % = 27.27 MoM % = 2.13



WATER TRANSPORT: WATER WAY PASSENGER TRANSPORTATION

YoY % = -30.23

MoM % = -23.07

Average Transport Fare by Categories -Yobe State



FEBRUARY 2019



BUS JOURNEY WITHIN CITY, PER DROP CONSTANT ROUTE

N150.00



BUS JOURNEY INTERCITY, STATE ROUTE, CHARGE PER PERSON

N1050.00



AIR FARE CHARGE FOR SPECIFIED ROUTES SINGLE JOURNEY

N30000.00



JOURNEY BY MOTORCYCLE (OKADA) PER DROP

N145.50



WATER TRANSPORT: WATER WAY PASSENGER TRANSPORTATION

N300.00

JANUARY 2019



BUS JOURNEY WITHIN CITY, PER DROP CONSTANT ROUTE

N145.20



BUS JOURNEY INTERCITY, STATE ROUTE, CHARGE PER PERSON

N1005.25



AIR FARE CHARGE FOR SPECIFIED ROUTES SINGLE JOURNEY

N29000.01



JOURNEY BY MOTORCYCLE (OKADA) PER DROP

N144.02



WATER TRANSPORT: WATER WAY PASSENGER TRANSPORTATION

N309.18

YoY % & MoM %



BUS JOURNEY WITHIN CITY, PER DROP CONSTANT ROUTE

YoY % = 0.00 MoM % = 3.31



BUS JOURNEY INTERCITY, STATE ROUTE, CHARGE PER PERSON

YoY % = 10.53 MoM % = 4.45



AIR FARE CHARGE FOR SPECIFIED ROUTES SINGLE JOURNEY

YoY % = 0.00 MoM % = 3.45



JOURNEY BY MOTORCYCLE (OKADA) PER DROP

YoY % = 26.52 MoM % = 1.03



WATER TRANSPORT: WATER WAY PASSENGER TRANSPORTATION

YoY % = -14.29

MoM % = -2.97

Average Transport Fare by Categories -Zamfara State



FEBRUARY 2019



BUS JOURNEY WITHIN CITY, PER DROP CONSTANT ROUTE

N285.00



BUS JOURNEY INTERCITY, STATE ROUTE, CHARGE PER PERSON

N978.57



AIR FARE CHARGE FOR SPECIFIED ROUTES SINGLE JOURNEY

N31000.00



JOURNEY BY MOTORCYCLE (OKADA) PER DROP

N62.67



WATER TRANSPORT: WATER WAY PASSENGER TRANSPORTATION

N300.00

JANUARY 2019



BUS JOURNEY WITHIN CITY, PER DROP CONSTANT ROUTE

N302.03



BUS JOURNEY INTERCITY, STATE ROUTE, CHARGE PER PERSON

N965.32



AIR FARE CHARGE FOR SPECIFIED ROUTES SINGLE JOURNEY

N30890.2



JOURNEY BY MOTORCYCLE (OKADA) PER DROP

N62.35



WATER TRANSPORT: WATER WAY PASSENGER TRANSPORTATION

N285.91

YoY % & MoM %



BUS JOURNEY WITHIN CITY, PER DROP CONSTANT ROUTE

YoY % = 78.13 MoM % = -5.64



BUS JOURNEY INTERCITY, STATE ROUTE, CHARGE PER PERSON

YoY % = -16.60 MoM % = 1.37



AIR FARE CHARGE FOR SPECIFIED ROUTES SINGLE JOURNEY

YoY % = 3.33 MoM % = 0.36



JOURNEY BY MOTORCYCLE (OKADA) PER DROP

YoY % = -22.18 MoM % = 0.50



WATER TRANSPORT: WATER WAY PASSENGER TRANSPORTATION

YoY % = -14.29

MoM % = 4.93

Methodology

Field work is done solely by over 700 NBS Staff in all States of the federation supported by supervisors who are monitored by internal and external observers.

Fuel Prices are collected across all the 774 local governments across all States and the FCT from over 10,000 respondents and locations and reflect actual prices households state they actually bought those fuels together with the prices reportedly sold by the fuel suppliers.

The average of all these prices is then reported for each state and the average for the country is the average for the state.

NBS audit team subsequently conducts randomly selected verification of prices recorded.

Acknowledgements/Contacts

Acknowledgements

We acknowledge our technical partners, Proshare in the design, concept and production of this publication.



Contact Us

@nigerianstat

f NBSNigeria

www.nigerianstat.gov.ng

Head Office Address
Plot 762,Independence Avenue, Ce

Plot 762,IndependenceAvenue,Central Business District,FCT, Abuja Nigeria.

- +234 803 386 5388
- feedback@nigerianstat.gov.ng