



Report Date: February 2018

Data Source: National Bureau of Statistics (NBS)

Contents

| Executive Summary | . 1 |
|---|------|
| Average Transport Fare Across States | |
| -States Bus Journey Within City, Per Drop Constant Route | 2 |
| -States Bus Journey Intercity, State Route, Charge per person | 3 |
| -Air Fare Charge for Specified Routes Single Journey | |
| | |
| -Journey by Motorcycle (Okada) Per Drop | |
| -Waterway Passenger Transport | 6 |
| Average Transport Fare by Categories - All States | 7 |
| Abia Abia | |
| Abuja Adamawa | |
| Adamawa Akwa Ibom | 10 |
| Anambra | |
| Bauchi | |
| Bayelsa | |
| Benue | |
| Borno | |
| Cross River | . 16 |
| Delta | |
| Ebonyi | |
| Edo | |
| Ekiti | |
| Епиди | . 21 |
| Gombe | 22 |
| lmo | 23 |
| Jigawa | 24 |
| Kaduna | 25 |
| Kano | |
| Katsina | |
| Keboi | |
| Kogi | |
| Kwara | |
| Lagos | |
| Nassarawa | |
| Niger | |
| Ogun Oodo | |
| Ondo Osun | |
| Osun Oyo | |
| Plateau | |
| Rivers | 39 |
| Sokoto | |
| Тагаbа | |
| Yabe | |
| Zamfara | 400 |
| | |
| Methodology | 44 |
| | -+- |
| Acknowledgment and Contact | 45 |

Executive Summary

The Transport fare watch report for January 2018 covers the following categories namely bus journey within the city per drop constant route; bus journey intercity, state route, charge per person; air fare charge for specified routes single journey; journey by motorcycle (Okada) per drop; and water way passenger transport.

Average fare paid by commuters for bus journey within the city increased by 7.31% month-on-month and 49.69% year-on-year to N183.86 in January 2018 from N171.34 in December 2017. States with highest bus journey fare within city were Abuja FCT (N380), Cross River (N303.57) and Abia (N250.00) while States with lowest bus journey fare within city were Bauchi (N96.67), Anambra (N112.67) and Borno (N120.00).

Average fare paid by commuters for bus journey intercity increased by 10.11% month-on-month and 32.09% year-on-year to N1,889.69 in January 2018 from N1,716.26 in December 2017. States with highest bus journey fare intercity were Abuja FCT (N5,625.00), Adamawa (N3,358.57) and Borno (N3,000.00) while States with lowest bus journey fare within city were Yobe (N1.150.00). Bayelsa (N1,122.73) and Katsina (N1,114.29).

Average fare paid by air passengers for specified routes single journey decreased by 0.99% month-on-month and increased 7.34% year-on-year to N33,055.01 in January 2018 from N33,386.09 in December 2017. States with highest air fare were Abuja FCT (N49,000.00), Edo (N41,000.00) and Lagos (N40,500.00) while States with lowest air fare were Osun (N25,714.89). Taraba (N26,000.00) and Nasarawa (N26,000.00).

Average fare paid by commuters for journey by motorcycle per drop increased by 6.97% month-on-month and 27.37% year-on-year to N120.01 in January 2018 from N112.19 in December 2017. States with highest journey fare by motorcycle per drop were Ondo (N200.76), Rivers (N200.12) and Bayelsa (N193.75) while states with lowest journey fare by motorcycle per drop were Bauchi (N65.00), Jigawa (N68.82) and Katsina (N70.00).

Average fare paid by passengers for water way passenger transport increased by 1.03% month-on-month and 7.65% year-on-year to N638.04 in January 2018 from N631.55 in December 2017. States with highest fare by water way passenger transport were Bayelsa (N1,962.50), Rivers (N2,100.00) and Cross Rivers (N1,877.78) while states with lowest fare by water way passenger transport were Abuja FCT (N250.00), Gombe (N180.00) and Borno (N152.00).

Average Transport Fare Across States -Bus Journey Within City, Per Drop Constant Route





YoY = 49.69%

N122.83

January 2017 Average



N183.86



MoM = 7.31%

N171.34

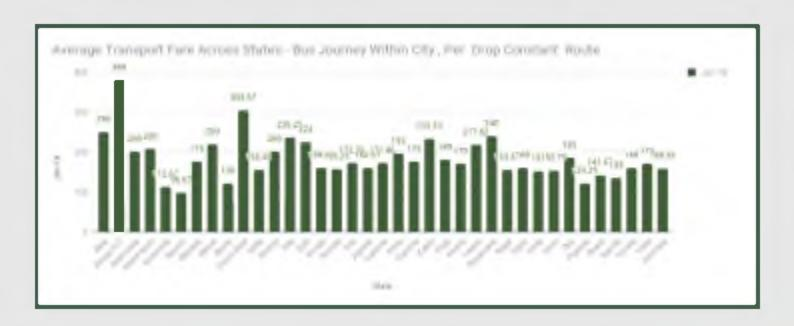
December 2017 Average

STATES WITH THE HIGHEST AVERAGE PRICES IN JANUARY 2018

| | Jan-18 | YoY % | МоМ % |
|----------------|---------|-------|-------|
| ABUJA FCT | N380.00 | 30.79 | 1.16 |
| CROSS RIVER | N303.57 | 44.56 | 25.07 |
| ABIA | N250.00 | 91.34 | 17.65 |

STATES WITH THE LOWEST AVERAGE PRICES IN JANUARY 2018

| | Jan-18 | YoY % | MoM % |
|---------|---------|--------|-------|
| BORNO | N120.00 | 140.00 | 13.51 |
| ANAMBRA | N112.67 | 12.67 | 10.23 |
| BAUCHI | N96.67 | 38.10 | 20.83 |



Average Transport Fare Across States

-Bus Journey Intercity, State Route, Charge Per Person



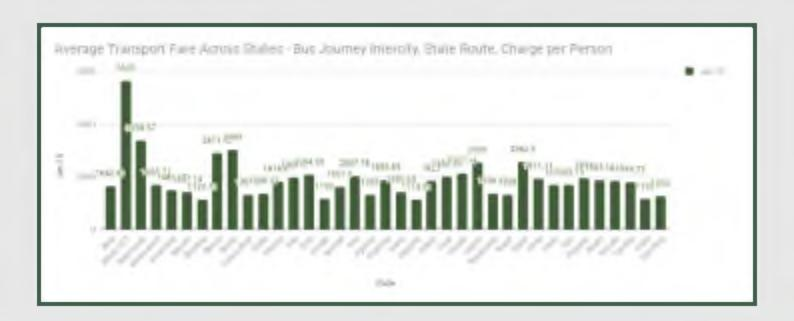


STATES WITH THE HIGHEST AVERAGE PRICES IN JANUARY 2018

| Jan - 18 | YoY % | MoM % |
|----------|----------------------|----------------------------------|
| N5625.00 | 13.41 | 12.07 |
| | | |
| N3358.57 | -4.05 | 3.57 |
| | | |
| N3000.00 | 42.86 | 16.50 |
| | N5625.00 N3358.57 | N5625.00 13.41 N3358.57 -4.05 |

STATES WITH THE LOWEST AVERAGE PRICES IN JANUARY 2018

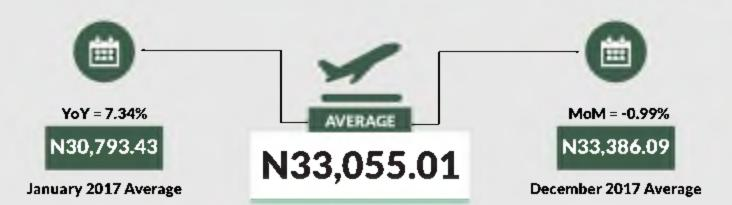
| | Jan - 18 | YoY % | MoM % |
|---------|----------|-------|-------|
| YOBE | N1150.00 | -6.76 | 15.00 |
| BAYELSA | N1122.73 | 32.09 | 3.71 |
| KATSINA | N1114.29 | 50.00 | 3.82 |



Average Transport Fare Across States

-Air Fare Charge For Specified Routes Single Journey





STATES WITH THE HIGHEST AVERAGE PRICES IN JANUARY 2018

| | Jan-18 | YoY% | MoM% |
|-----------|-----------|-------|-------|
| ABUJA FCT | N49000.00 | 40.00 | -1.01 |
| | | | |
| EDO | N41000.00 | 2.50 | 0.00 |
| | | | |
| LAGOS | N40500.00 | 35.00 | 3.82 |
| LAGOS | N40500.00 | 35.00 | 3.82 |

STATES WITH THE LOWEST AVERAGE PRICES IN JANUARY 2018

| | Jan - 18 | YoY% | МоМ% |
|----------|-----------|--------|--------|
| NASARAWA | N26000.00 | | -3.70 |
| TARABA | N26000.00 | -25.71 | -10.34 |
| OSUN | N25714.89 | | -7.15 |



Average Transport Fare Across States -Journey by Motorcycle (Okada) Per Drop





YoY = 27.37%

N94.22

January 2017 Average



N120.01



MoM = 6.97%

N112.19

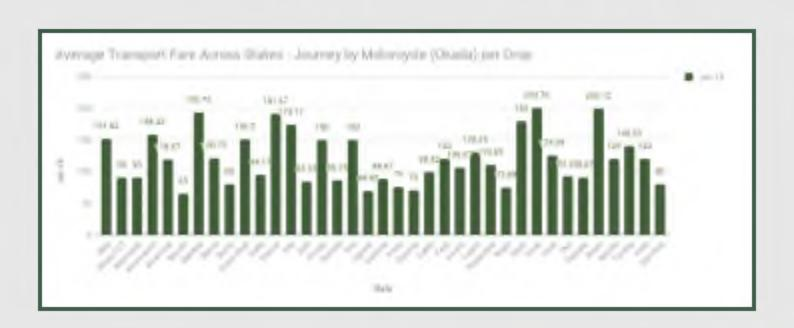
December 2017 Average

STATES WITH THE HIGHEST AVERAGE PRICES IN JANUARY 2018

| | Jan - 18 | YoY% | MoM% |
|---------|----------|--------|------|
| ONDO | N200.76 | 58.74 | 1.57 |
| | | | |
| RIVERS | N200.12 | 30.08 | 3.00 |
| | | | |
| BAYELSA | N193.75 | 202.73 | 1.97 |

STATES WITH THE LOWEST AVERAGE PRICES IN JANUARY 2018

| | Jan - 18 | YoY% | МоМ% |
|---------|----------|--------|-------|
| KATSINA | N70.00 | 18.18 | 14.75 |
| JIGAWA | N68.82 | -9.10 | 5.88 |
| BAUCHI | N65.00 | -56.67 | 8.33 |



Average Transport Fare Across States - Waterway Passenger Transport



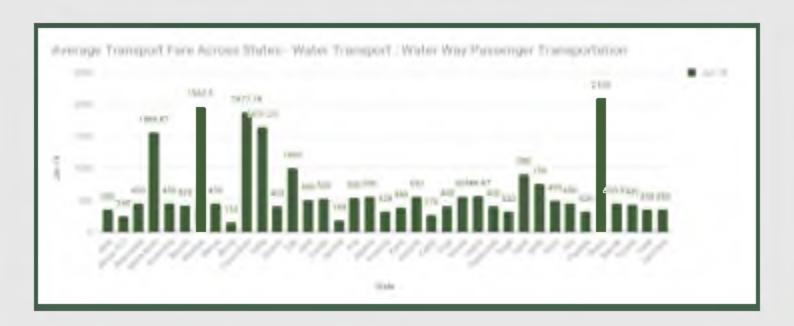


STATES WITH THE HIGHEST AVERAGE PRICES IN JANUARY 2018

| | Jan - 18 | YoY% | MoM% |
|-----------------|----------|--------|---------|
| RIVERS | N2100.00 | 36.96 | 2.44 |
| BAYELSA | N1962.50 | 378.57 | -10.07% |
| CROSS RIVERS | N1877.78 | 7.25% | 2.42% |

STATES WITH THE LOWEST AVERAGE PRICES IN JANUARY 2018

| | Jan -18 | YoY% | МоМ% |
|-----------|---------|-------|-------|
| ABUJA FCT | N250.00 | 13.35 | -0.64 |
| GOMBE | N180.00 | 20.00 | 0.85 |
| BORNO | N152.00 | 29.73 | 1.33 |



Average Transport Fare by Categories - Abia State



JANUARY 2018



BUS JOURNEY WITHIN CITY, PER DROP CONSTANT ROUTE

N250.00



BUS JOURNEY INTERCITY, STATE ROUTE, CHARGE PER PERSON

N1642.86



AIR FARE CHARGE FOR SPECIFIED ROUTES SINGLE JOURNEY

N35000.00



JOURNEY BY MOTORCYCLE (OKADA) PER DROP

N151.82



WATER TRANSPORT: WATER WAY PASSENGER TRANSPORTATION

N350.00

DECEMBER 2017



BUS JOURNEY WITHIN CITY, PER DROP CONSTANT ROUTE

N212.50



BUS JOURNEY INTERCITY, STATE ROUTE, CHARGE PER PERSON

N1556.82



AIR FARE CHARGE FOR SPECIFIED ROUTES SINGLE JOURNEY

N33451.36



JOURNEY BY MOTORCYCLE (OKADA) PER DROP

N142.94



WATER TRANSPORT: WATER WAY PASSENGER TRANSPORTATION

N343.89

YoY % & MoM %



BUS JOURNEY WITHIN CITY. PER DROP CONSTANT ROUTE

YoY % = 91.34 MoM % = 17.65



BUS JOURNEY INTERCITY. STATE ROUTE, CHARGE PER PERSON

YoY % = 176.89 MoM % = 5.53



AIR FARE CHARGE FOR SPECIFIED ROUTES SINGLE JOURNEY

YoY % = 4.28 MoM % = 4.63



JOURNEY BY MOTORCYCLE (OKADA) PER DROP

YoY % = -2.30 MoM % = 6.21



WATER TRANSPORT: WATER WAY PASSENGER TRANSPORTATION

YoY % = -5.70 MoM % = 1.78

Average Transport Fare by Categories - Abuja FCT



JANUARY 2018



BUS JOURNEY WITHIN CITY, PER DROP CONSTANT ROUTE





BUS JOURNEY INTERCITY, STATE ROUTE, CHARGE PER PERSON

N5625.00



AIR FARE CHARGE FOR SPECIFIED ROUTES SINGLE JOURNEY

N49000.00



JOURNEY BY MOTORCYCLE (OKADA) PER DROP

N90.00



WATER TRANSPORT: WATER WAY PASSENGER TRANSPORTATION

N250.00

DECEMBER 2017



BUS JOURNEY WITHIN CITY, PER DROP CONSTANT ROUTE

N355.63



BUS JOURNEY INTERCITY, STATE ROUTE, CHARGE PER PERSON

N5019.23



AIR FARE CHARGE FOR SPECIFIED ROUTES SINGLE JOURNEY

N49000.00



JOURNEY BY MOTORCYCLE (OKADA) PER DROP

N83.08



WATER TRANSPORT: WATER WAY PASSENGER TRANSPORTATION

N231.62

YoY % & MoM %



BUS JOURNEY WITHIN CITY, PER DROP CONSTANT ROUTE

YoY % = 30.79 MoM % = 6.85



BUS JOURNEY INTERCITY. STATE ROUTE, CHARGE PER PERSON

YoY % = 13.41 MoM % = 12.07



AIR FARE CHARGE FOR SPECIFIED ROUTES SINGLE JOURNEY

YoY % = 40.00 MoM % = 0.00



JOURNEY BY MOTORCYCLE (OKADA) PER DROP

YoY % = 9.09 MoM % = 8.33



WATER TRANSPORT: WATER WAY PASSENGER TRANSPORTATION

YoY % = 13.35 MoM % = 7.93

Average Transport Fare by Categories -Adamawa State



JANUARY 2018



BUS JOURNEY WITHIN CITY, PER DROP CONSTANT ROUTE





BUS JOURNEY INTERCITY, STATE ROUTE, CHARGE PER PERSON

N3358.57



AIR FARE CHARGE FOR SPECIFIED ROUTES SINGLE JOURNEY

N36200.00



JOURNEY BY MOTORCYCLE (OKADA) PER DROP

N90.00



WATER TRANSPORT: WATER WAY PASSENGER TRANSPORTATION

N450.00

DECEMBER 2017



BUS JOURNEY WITHIN CITY, PER DROP CONSTANT ROUTE

N180.00



BUS JOURNEY INTERCITY, STATE ROUTE, CHARGE PER PERSON

N3242.86



AIR FARE CHARGE FOR SPECIFIED ROUTES SINGLE JOURNEY

N36000.00



JOURNEY BY MOTORCYCLE (OKADA) PER DROP

N80.00



WATER TRANSPORT: WATER WAY PASSENGER TRANSPORTATION

N400.00

YoY % & MoM %



BUS JOURNEY WITHIN CITY, PER DROP CONSTANT ROUTE

YoY % = 0.00 MoM % = 11.11



BUS JOURNEY INTERCITY. STATE ROUTE, CHARGE PER PERSON

> YoY % = -4.05 MoM % = 3.57



AIR FARE CHARGE FOR SPECIFIED ROUTES SINGLE JOURNEY

YoY % = -3.98 MoM % = 0.56



JOURNEY BY MOTORCYCLE (OKADA) PER DROP

YoY % = 27.57 MoM % = 12.50



WATER TRANSPORT: WATER WAY PASSENGER TRANSPORTATION

YoY % = 7.00 MoM % = 12.50

Average Transport Fare by Categories -Akwa Ibom State



JANUARY 2018



BUS JOURNEY WITHIN CITY, PER DROP CONSTANT ROUTE





BUS JOURNEY INTERCITY, STATE ROUTE, CHARGE PER PERSON

N1685.71



AIR FARE CHARGE FOR SPECIFIED ROUTES SINGLE JOURNEY

N37000.00



JOURNEY BY MOTORCYCLE (OKADA) PER DROP

N158.33



WATER TRANSPORT: WATER WAY PASSENGER TRANSPORTATION

N1566.67

DECEMBER 2017



BUS JOURNEY WITHIN CITY, PER DROP CONSTANT ROUTE

N183.33



BUS JOURNEY INTERCITY, STATE ROUTE, CHARGE PER PERSON

N1666.67



AIR FARE CHARGE FOR SPECIFIED ROUTES SINGLE JOURNEY

N37000.00



JOURNEY BY MOTORCYCLE (OKADA) PER DROP

N152.22



WATER TRANSPORT: WATER WAY PASSENGER TRANSPORTATION

N1500.00

YoY % & MoM %



BUS JOURNEY WITHIN CITY. PER DROP CONSTANT ROUTE

YoY % = 56.98 MoM % = 13.45



BUS JOURNEY INTERCITY. STATE ROUTE, CHARGE PER PERSON

YoY % = 87.30 MoM % = 1.14



AIR FARE CHARGE FOR SPECIFIED ROUTES SINGLE JOURNEY

YoY % = 5.71 MoM % = 0.00



JOURNEY BY MOTORCYCLE (OKADA) PER DROP

YoY % = -0.26 MoM % = 4.01



WATER TRANSPORT: WATER WAY PASSENGER TRANSPORTATION

YoY % = 16.05 MoM % = 4.44

Average Transport Fare by Categories - Anambra State



JANUARY 2018



BUS JOURNEY WITHIN CITY, PER DROP CONSTANT ROUTE

N112.67



BUS JOURNEY INTERCITY, STATE ROUTE, CHARGE PER PERSON

N1486.67



AIR FARE CHARGE FOR SPECIFIED ROUTES SINGLE JOURNEY

N39500



JOURNEY BY MOTORCYCLE (OKADA) PER DROP

N118.67



WATER TRANSPORT: WATER WAY PASSENGER TRANSPORTATION

N450.00

DECEMBER 2017



BUS JOURNEY WITHIN CITY, PER DROP CONSTANT ROUTE

N102.21



BUS JOURNEY INTERCITY, STATE ROUTE, CHARGE PER PERSON

N1431.97



AIR FARE CHARGE FOR SPECIFIED ROUTES SINGLE JOURNEY

N39109.87



JOURNEY BY MOTORCYCLE (OKADA) PER DROP

N102.74



WATER TRANSPORT: WATER WAY PASSENGER TRANSPORTATION

N444.48

YoY % & MoM %



BUS JOURNEY WITHIN CITY. PER DROP CONSTANT ROUTE

YoY % = 12.67 MoM % = 10.23



BUS JOURNEY INTERCITY. STATE ROUTE, CHARGE PER PERSON

YoY % = 65.19 MoM % = 3.82



AIR FARE CHARGE FOR SPECIFIED ROUTES SINGLE JOURNEY

YoY % = 45.47 MoM % = 1.00



JOURNEY BY MOTORCYCLE (OKADA) PER DROP

YoY % = 7.88 MoM % = 15.50



WATER TRANSPORT: WATER WAY PASSENGER TRANSPORTATION

YoY % = -3.09

MoM % = 1.24

Average Transport Fare by Categories -Bauchi State



JANUARY 2018



BUS JOURNEY WITHIN CITY, PER DROP CONSTANT ROUTE

N96.67



BUS JOURNEY INTERCITY, STATE ROUTE, CHARGE PER PERSON

N1407.14



AIR FARE CHARGE FOR SPECIFIED ROUTES SINGLE JOURNEY

N35000.00



JOURNEY BY MOTORCYCLE (OKADA) PER DROP

N65.00



WATER TRANSPORT: WATER WAY PASSENGER TRANSPORTATION

N420.00

DECEMBER 2017



BUS JOURNEY WITHIN CITY, PER DROP CONSTANT ROUTE

N80.00



BUS JOURNEY INTERCITY, STATE ROUTE, CHARGE PER PERSON

N1340.00



AIR FARE CHARGE FOR SPECIFIED ROUTES SINGLE JOURNEY

N35000.00



JOURNEY BY MOTORCYCLE (OKADA) PER DROP

N60.00



WATER TRANSPORT: WATER WAY PASSENGER TRANSPORTATION

N413.19

YoY % & MoM %



BUS JOURNEY WITHIN CITY. PER DROP CONSTANT ROUTE

YoY % = 38.10 MoM % =20.83



BUS JOURNEY INTERCITY. STATE ROUTE, CHARGE PER PERSON

> YoY % = 65.55 MoM % = 5.01



AIR FARE CHARGE FOR SPECIFIED ROUTES SINGLE JOURNEY

YoY % = 37.69 MoM % = 0.00



JOURNEY BY MOTORCYCLE (OKADA) PER DROP

YoY % = 1.56 MoM % = 8.33



WATER TRANSPORT: WATER WAY PASSENGER TRANSPORTATION

YoY % = 2.42 MoM % = 1.65

Average Transport Fare by Categories -Bayelsa State



JANUARY 2018



BUS JOURNEY WITHIN CITY, PER DROP CONSTANT ROUTE





BUS JOURNEY INTERCITY, STATE ROUTE, CHARGE PER PERSON

N1122.73



AIR FARE CHARGE FOR SPECIFIED ROUTES SINGLE JOURNEY

N34093.27



JOURNEY BY MOTORCYCLE (OKADA) PER DROP

N193.75



WATER TRANSPORT: WATER WAY PASSENGER TRANSPORTATION

N1962.50

DECEMBER 2017



BUS JOURNEY WITHIN CITY, PER DROP CONSTANT ROUTE

N150.00



BUS JOURNEY INTERCITY, STATE ROUTE, CHARGE PER PERSON

N1082.57



AIR FARE CHARGE FOR SPECIFIED ROUTES SINGLE JOURNEY

N34093.27



JOURNEY BY MOTORCYCLE (OKADA) PER DROP

N190.00



WATER TRANSPORT: WATER WAY PASSENGER TRANSPORTATION

N1822.22

YoY % & MoM %



BUS JOURNEY WITHIN CITY. PER DROP CONSTANT ROUTE

YoY % = 15.57 MoM % = 16.67



BUS JOURNEY INTERCITY. STATE ROUTE, CHARGE PER PERSON

> YoY % = -2.97 MoM % = 3.71



AIR FARE CHARGE FOR SPECIFIED ROUTES SINGLE JOURNEY

YoY % = 15.57 MoM % = 0.00



JOURNEY BY MOTORCYCLE (OKADA) PER DROP

YoY % = 29.17 MoM % = 1.97



WATER TRANSPORT: WATER WAY PASSENGER TRANSPORTATION

YoY % = -11.94 MoM % = 7.70

Average Transport Fare by Categories -Benue State



JANUARY 2018



BUS JOURNEY WITHIN CITY, PER DROP CONSTANT ROUTE





BUS JOURNEY INTERCITY, STATE ROUTE, CHARGE PER PERSON

N2871.43



AIR FARE CHARGE FOR SPECIFIED ROUTES SINGLE JOURNEY

N40000.00



JOURNEY BY MOTORCYCLE (OKADA) PER DROP

N120.75



WATER TRANSPORT: WATER WAY PASSENGER TRANSPORTATION

N450.00

DECEMBER 2017



BUS JOURNEY WITHIN CITY, PER DROP CONSTANT ROUTE

N212.00



BUS JOURNEY INTERCITY, STATE ROUTE, CHARGE PER PERSON

N2803.85



AIR FARE CHARGE FOR SPECIFIED ROUTES SINGLE JOURNEY

N39758.11



JOURNEY BY MOTORCYCLE (OKADA) PER DROP

N118.57



WATER TRANSPORT: WATER WAY PASSENGER TRANSPORTATION

N400.00

YoY % & MoM %



BUS JOURNEY WITHIN CITY. PER DROP CONSTANT ROUTE

YoY % = 72.55 MoM % = 3.77



BUS JOURNEY INTERCITY. STATE ROUTE, CHARGE PER PERSON

> YoY % = 74.03 MoM % = 2.41



AIR FARE CHARGE FOR SPECIFIED ROUTES SINGLE JOURNEY

YoY % = 38.65 MoM % = 0.61



JOURNEY BY MOTORCYCLE (OKADA) PER DROP

YoY % = 3.77 MoM % = 1.84



WATER TRANSPORT: WATER WAY PASSENGER TRANSPORTATION

YoY % = -10.00 MoM % = 12.50

Average Transport Fare by Categories -Borno State



JANUARY 2018



BUS JOURNEY WITHIN CITY, PER DROP CONSTANT ROUTE





BUS JOURNEY INTERCITY, STATE ROUTE, CHARGE PER PERSON

N3000.00



AIR FARE CHARGE FOR SPECIFIED ROUTES SINGLE JOURNEY

N33500.00



JOURNEY BY MOTORCYCLE (OKADA) PER DROP

N80.00



WATER TRANSPORT: WATER WAY PASSENGER TRANSPORTATION

N152.00

DECEMBER 2017



BUS JOURNEY WITHIN CITY, PER DROP CONSTANT ROUTE

N105.71



BUS JOURNEY INTERCITY, STATE ROUTE, CHARGE PER PERSON

N2975.00



AIR FARE CHARGE FOR SPECIFIED ROUTES SINGLE JOURNEY

N33500.00



JOURNEY BY MOTORCYCLE (OKADA) PER DROP

N70.80



WATER TRANSPORT: WATER WAY PASSENGER TRANSPORTATION

N150.00

YoY % & MoM %



BUS JOURNEY WITHIN CITY. PER DROP CONSTANT ROUTE

YoY % = 140.00 MoM % = 13.51



BUS JOURNEY INTERCITY. STATE ROUTE, CHARGE PER PERSON

> YoY % = 42.86 MoM % = 0.84



AIR FARE CHARGE FOR SPECIFIED ROUTES SINGLE JOURNEY

YoY % = -6.63 MoM % = 0.00



JOURNEY BY MOTORCYCLE (OKADA) PER DROP

YoY % = 0.00 MoM % = 12.99



WATER TRANSPORT: WATER WAY PASSENGER TRANSPORTATION

YoY % = 29.73 MoM % = 1.33

Average Transport Fare by Categories - Cross River State



JANUARY 2018



BUS JOURNEY WITHIN CITY, PER DROP CONSTANT ROUTE

N303.57



BUS JOURNEY INTERCITY, STATE ROUTE, CHARGE PER PERSON

N1307.50



AIR FARE CHARGE FOR SPECIFIED ROUTES SINGLE JOURNEY

N35000.00



JOURNEY BY MOTORCYCLE (OKADA) PER DROP

N150.50



WATER TRANSPORT: WATER WAY PASSENGER TRANSPORTATION

N1877.78

DECEMBER 2017



BUS JOURNEY WITHIN CITY, PER DROP CONSTANT ROUTE

N242.73



BUS JOURNEY INTERCITY, STATE ROUTE, CHARGE PER PERSON

N1284.62



AIR FARE CHARGE FOR SPECIFIED ROUTES SINGLE JOURNEY

N35000.00



JOURNEY BY MOTORCYCLE (OKADA) PER DROP

N147.86



WATER TRANSPORT: WATER WAY PASSENGER TRANSPORTATION

N1833.33

YoY % & MoM %



BUS JOURNEY WITHIN CITY. PER DROP CONSTANT ROUTE

YoY % = 44.56 MoM % = 25.07



BUS JOURNEY INTERCITY. STATE ROUTE, CHARGE PER PERSON

> YoY % = 10.81 MoM % = 1.78



AIR FARE CHARGE FOR SPECIFIED ROUTES SINGLE JOURNEY

YoY % = -2.12 MoM % = 0.00



JOURNEY BY MOTORCYCLE (OKADA) PER DROP

YoY % = 29.74 MoM % = 1.79



WATER TRANSPORT: WATER WAY PASSENGER TRANSPORTATION

YoY % = 7.25 MoM % = 2.42

Average Transport Fare by Categories - Delta State



JANUARY 2018



BUS JOURNEY WITHIN CITY, PER DROP CONSTANT ROUTE

N155.56



BUS JOURNEY INTERCITY, STATE ROUTE, CHARGE PER PERSON

N1358.33



AIR FARE CHARGE FOR SPECIFIED ROUTES SINGLE JOURNEY

N36000.00



JOURNEY BY MOTORCYCLE (OKADA) PER DROP

N94.17



WATER TRANSPORT: WATER WAY PASSENGER TRANSPORTATION

N1651.23

DECEMBER 2017



BUS JOURNEY WITHIN CITY, PER DROP CONSTANT ROUTE

N145.00



BUS JOURNEY INTERCITY, STATE ROUTE, CHARGE PER PERSON

N1318.18



AIR FARE CHARGE FOR SPECIFIED ROUTES SINGLE JOURNEY

N35000.00



JOURNEY BY MOTORCYCLE (OKADA) PER DROP

N74.55



WATER TRANSPORT: WATER WAY PASSENGER TRANSPORTATION

N1571.43

YoY % & MoM %



BUS JOURNEY WITHIN CITY. PER DROP CONSTANT ROUTE

YoY % = 1.45 MoM % = 7.28



BUS JOURNEY INTERCITY. STATE ROUTE, CHARGE PER PERSON

> YoY % = 22.37 MoM % = 3.05



AIR FARE CHARGE FOR SPECIFIED ROUTES SINGLE JOURNEY

YoY % = 0.28 MoM % = 2.86



JOURNEY BY MOTORCYCLE (OKADA) PER DROP

YoY % = 17.71 MoM % = 26.32



WATER TRANSPORT: WATER WAY PASSENGER TRANSPORTATION

YoY % = -9.93 MoM % = 5.08

Average Transport Fare by Categories - Ebonyi State



JANUARY 2018



BUS JOURNEY WITHIN CITY, PER DROP CONSTANT ROUTE





BUS JOURNEY INTERCITY, STATE ROUTE, CHARGE PER PERSON

N1816.67



AIR FARE CHARGE FOR SPECIFIED ROUTES SINGLE JOURNEY

N33000.00



JOURNEY BY MOTORCYCLE (OKADA) PER DROP

N191.67



WATER TRANSPORT: WATER WAY PASSENGER TRANSPORTATION

N400.00

DECEMBER 2017



BUS JOURNEY WITHIN CITY, PER DROP CONSTANT ROUTE

N198.89



BUS JOURNEY INTERCITY, STATE ROUTE, CHARGE PER PERSON

N1725.00



AIR FARE CHARGE FOR SPECIFIED ROUTES SINGLE JOURNEY

N32000.00



JOURNEY BY MOTORCYCLE (OKADA) PER DROP

N187.00



WATER TRANSPORT: WATER WAY PASSENGER TRANSPORTATION

N390.24

YoY % & MoM %



BUS JOURNEY WITHIN CITY. PER DROP CONSTANT ROUTE

YoY % = 65.63 MoM % = 0.56



BUS JOURNEY INTERCITY. STATE ROUTE, CHARGE PER PERSON

YoY % = 159.52 MoM % = 5.31



AIR FARE CHARGE FOR SPECIFIED ROUTES SINGLE JOURNEY

YoY % = 20.00 MoM % = 3.13



JOURNEY BY MOTORCYCLE (OKADA) PER DROP


YoY % = 69.83 MoM % = 2.50



WATER TRANSPORT: WATER WAY PASSENGER TRANSPORTATION

YoY % = 14.29 MoM % = 2.50

Average Transport Fare by Categories -Edo State



JANUARY 2018



BUS JOURNEY WITHIN CITY, PER DROP CONSTANT ROUTE

N236.25



BUS JOURNEY INTERCITY, STATE ROUTE, CHARGE PER PERSON

N1962.50



AIR FARE CHARGE FOR SPECIFIED ROUTES SINGLE JOURNEY

N41000.00



JOURNEY BY MOTORCYCLE (OKADA) PER DROP

N174.17



WATER TRANSPORT: WATER WAY PASSENGER TRANSPORTATION

N1000.00

DECEMBER 2017



BUS JOURNEY WITHIN CITY, PER DROP CONSTANT ROUTE

N200.00



BUS JOURNEY INTERCITY, STATE ROUTE, CHARGE PER PERSON

N1866.92



AIR FARE CHARGE FOR SPECIFIED ROUTES SINGLE JOURNEY

N41000.00



JOURNEY BY MOTORCYCLE (OKADA) PER DROP

N160.00



WATER TRANSPORT: WATER WAY PASSENGER TRANSPORTATION

N900.21

YoY % & MoM %



BUS JOURNEY WITHIN CITY. PER DROP CONSTANT ROUTE

YoY % = 89.00 MoM % = 18.13



BUS JOURNEY INTERCITY. STATE ROUTE, CHARGE PER PERSON

YoY % = 102.32 MoM % = 5.12



AIR FARE CHARGE FOR SPECIFIED ROUTES SINGLE JOURNEY

YoY % = 2.50 MoM % = 0.00



JOURNEY BY MOTORCYCLE (OKADA) PER DROP

YoY % = 12.61 MoM % = 8.85



WATER TRANSPORT: WATER WAY PASSENGER TRANSPORTATION

YoY % = 5.17 MoM % = 11.09

Average Transport Fare by Categories -Ekiti State



JANUARY 2018



BUS JOURNEY WITHIN CITY, PER DROP CONSTANT ROUTE





BUS JOURNEY INTERCITY, STATE ROUTE, CHARGE PER PERSON

N2054.55



AIR FARE CHARGE FOR SPECIFIED ROUTES SINGLE JOURNEY

N27000.00



JOURNEY BY MOTORCYCLE (OKADA) PER DROP

N83.53



WATER TRANSPORT: WATER WAY PASSENGER TRANSPORTATION

N500.00

DECEMBER 2017



BUS JOURNEY WITHIN CITY, PER DROP CONSTANT ROUTE

N217.22



BUS JOURNEY INTERCITY, STATE ROUTE, CHARGE PER PERSON

N1786.00



AIR FARE CHARGE FOR SPECIFIED ROUTES SINGLE JOURNEY

N25602.04



JOURNEY BY MOTORCYCLE (OKADA) PER DROP

N56.15



WATER TRANSPORT: WATER WAY PASSENGER TRANSPORTATION

N497.49

YoY % & MoM %



BUS JOURNEY WITHIN CITY. PER DROP CONSTANT ROUTE

YoY % = 75.92 MoM % = 3.12



BUS JOURNEY INTERCITY. STATE ROUTE, CHARGE PER PERSON

YoY % = 37.80 MoM % = 15.04



AIR FARE CHARGE FOR SPECIFIED ROUTES SINGLE JOURNEY

YoY % = 13.20 MoM % = 5.46



JOURNEY BY MOTORCYCLE (OKADA) PER DROP

YoY % = 55.00 MoM % = 48.75



WATER TRANSPORT: WATER WAY PASSENGER TRANSPORTATION

YoY % = 3.44 MoM % = 0.50

Average Transport Fare by Categories - Enugu State



JANUARY 2018



BUS JOURNEY WITHIN CITY, PER DROP CONSTANT ROUTE





BUS JOURNEY INTERCITY, STATE ROUTE, CHARGE PER PERSON

N1150.00



AIR FARE CHARGE FOR SPECIFIED ROUTES SINGLE JOURNEY

N33500.00



JOURNEY BY MOTORCYCLE (OKADA) PER DROP

N150.00



WATER TRANSPORT: WATER WAY PASSENGER TRANSPORTATION

N520.00

DECEMBER 2017



BUS JOURNEY WITHIN CITY, PER DROP CONSTANT ROUTE

N134.78



BUS JOURNEY INTERCITY, STATE ROUTE, CHARGE PER PERSON

N1063.35



AIR FARE CHARGE FOR SPECIFIED ROUTES SINGLE JOURNEY

N33500.00



JOURNEY BY MOTORCYCLE (OKADA) PER DROP

N125.56



WATER TRANSPORT: WATER WAY PASSENGER TRANSPORTATION

N500.00

YoY % & MoM %



BUS JOURNEY WITHIN CITY. PER DROP CONSTANT ROUTE

YoY % = 116.39 MoM % = 18.30



BUS JOURNEY INTERCITY. STATE ROUTE, CHARGE PER PERSON

> YoY % = 9.20 MoM % = 8.15



AIR FARE CHARGE FOR SPECIFIED ROUTES SINGLE JOURNEY

YoY % = -2.90 MoM % = 0.00



JOURNEY BY MOTORCYCLE (OKADA) PER DROP

YoY % = 29.31 MoM % = 19.47



WATER TRANSPORT: WATER WAY PASSENGER TRANSPORTATION

YoY % = -5.53 MoM % = 4.00

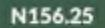
Average Transport Fare by Categories -Gombe State



JANUARY 2018



BUS JOURNEY WITHIN CITY, PER DROP CONSTANT ROUTE





BUS JOURNEY INTERCITY, STATE ROUTE, CHARGE PER PERSON

N1607.50



AIR FARE CHARGE FOR SPECIFIED ROUTES SINGLE JOURNEY

N5000.00



JOURNEY BY MOTORCYCLE (OKADA) PER DROP

N86.25



WATER TRANSPORT: WATER WAY PASSENGER TRANSPORTATION

N180.00

DECEMBER 2017



BUS JOURNEY WITHIN CITY, PER DROP CONSTANT ROUTE

N150.00



BUS JOURNEY INTERCITY, STATE ROUTE, CHARGE PER PERSON

N1516.67



AIR FARE CHARGE FOR SPECIFIED ROUTES SINGLE JOURNEY

N35000.00



JOURNEY BY MOTORCYCLE (OKADA) PER DROP

N78.57



WATER TRANSPORT: WATER WAY PASSENGER TRANSPORTATION

N170.48

YoY % & MoM %



BUS JOURNEY WITHIN CITY. PER DROP CONSTANT ROUTE

YoY % = 56.42 MoM % = 4.17



BUS JOURNEY INTERCITY, STATE ROUTE, CHARGE PER PERSON

> YoY % = 19.07 MoM % = 5.99



AIR FARE CHARGE FOR SPECIFIED ROUTES SINGLE JOURNEY

YoY % = 8.95 MoM % = 4.29



JOURNEY BY MOTORCYCLE (OKADA) PER DROP

YoY % = 11.29 MoM % = 9.77



WATER TRANSPORT: WATER WAY PASSENGER TRANSPORTATION

YoY % = 20.00 MoM % = 5.59

Average Transport Fare by Categories -Imo State



JANUARY 2018



BUS JOURNEY WITHIN CITY, PER DROP CONSTANT ROUTE

N172.38



BUS JOURNEY INTERCITY, STATE ROUTE, CHARGE PER PERSON

N2007.78



AIR FARE CHARGE FOR SPECIFIED ROUTES SINGLE JOURNEY

N32026.28



JOURNEY BY MOTORCYCLE (OKADA) PER DROP

N150.00



WATER TRANSPORT: WATER WAY PASSENGER TRANSPORTATION

N530.00

DECEMBER 2017



BUS JOURNEY WITHIN CITY, PER DROP CONSTANT ROUTE

N160.00



BUS JOURNEY INTERCITY, STATE ROUTE, CHARGE PER PERSON

N1977.78



AIR FARE CHARGE FOR SPECIFIED ROUTES SINGLE JOURNEY

N32000.68



JOURNEY BY MOTORCYCLE (OKADA) PER DROP

N130.18



WATER TRANSPORT: WATER WAY PASSENGER TRANSPORTATION

N500.00

YoY % & MoM %



BUS JOURNEY WITHIN CITY. PER DROP CONSTANT ROUTE

YoY % = 63.20 MoM % =7.74



BUS JOURNEY INTERCITY. STATE ROUTE, CHARGE PER PERSON

YoY % = 105.57 MoM % = 1.52



AIR FARE CHARGE FOR SPECIFIED ROUTES SINGLE JOURNEY

YoY % = 8.20 MoM % = 0.08



JOURNEY BY MOTORCYCLE (OKADA) PER DROP

YoY % = 13.33 MoM % = 15.23



WATER TRANSPORT: WATER WAY PASSENGER TRANSPORTATION

YoY % = 17.58 MoM % = 6.00

Average Transport Fare by Categories - Jigawa State



JANUARY 2018



BUS JOURNEY WITHIN CITY, PER DROP CONSTANT ROUTE





BUS JOURNEY INTERCITY, STATE ROUTE, CHARGE PER PERSON

N1305.00



AIR FARE CHARGE FOR SPECIFIED ROUTES SINGLE JOURNEY

N40000.00



JOURNEY BY MOTORCYCLE (OKADA) PER DROP

N68.82



WATER TRANSPORT: WATER WAY PASSENGER TRANSPORTATION

N550.00

DECEMBER 2017



BUS JOURNEY WITHIN CITY, PER DROP CONSTANT ROUTE

N150.00



BUS JOURNEY INTERCITY, STATE ROUTE, CHARGE PER PERSON

N1200.00



AIR FARE CHARGE FOR SPECIFIED ROUTES SINGLE JOURNEY

N40000.00



JOURNEY BY MOTORCYCLE (OKADA) PER DROP

N65.00



WATER TRANSPORT: WATER WAY PASSENGER TRANSPORTATION

N500.00

YoY % & MoM %



BUS JOURNEY WITHIN CITY. PER DROP CONSTANT ROUTE

YoY % = 7.11 MoM % = 0.42



BUS JOURNEY INTERCITY, STATE ROUTE, CHARGE PER PERSON

YoY % = 8.75 MoM % = 34.16



AIR FARE CHARGE FOR SPECIFIED ROUTES SINGLE JOURNEY

YoY % = 0.00 MoM % = 6.66



JOURNEY BY MOTORCYCLE (OKADA) PER DROP

YoY % = 5.88 MoM % = -9.10



WATER TRANSPORT: WATER WAY PASSENGER TRANSPORTATION

YoY % = 10.00 MoM % = -5.17

Average Transport Fare by Categories - Kaduna State



JANUARY 2018



BUS JOURNEY WITHIN CITY, PER DROP CONSTANT ROUTE

N171.86



BUS JOURNEY INTERCITY, STATE ROUTE, CHARGE PER PERSON

N1853.85



AIR FARE CHARGE FOR SPECIFIED ROUTES SINGLE JOURNEY

N31000.00



JOURNEY BY MOTORCYCLE (OKADA) PER DROP

N88.67



WATER TRANSPORT: WATER WAY PASSENGER TRANSPORTATION

N320.00

DECEMBER 2017



BUS JOURNEY WITHIN CITY, PER DROP CONSTANT ROUTE

N150.00



BUS JOURNEY INTERCITY, STATE ROUTE, CHARGE PER PERSON

N1709.09



AIR FARE CHARGE FOR SPECIFIED ROUTES SINGLE JOURNEY

N30000.00



JOURNEY BY MOTORCYCLE (OKADA) PER DROP

N80.00



WATER TRANSPORT: WATER WAY PASSENGER TRANSPORTATION

N315.00

YoY % & MoM %



BUS JOURNEY WITHIN CITY. PER DROP CONSTANT ROUTE

YoY % = -1.80 MoM % = 14.57



BUS JOURNEY INTERCITY. STATE ROUTE, CHARGE PER PERSON

> YoY % = 55.67 MoM % = 8.47



AIR FARE CHARGE FOR SPECIFIED ROUTES SINGLE JOURNEY

YoY % = 33.00 MoM % = 3.33



JOURNEY BY MOTORCYCLE (OKADA) PER DROP

YoY % = 58.33 MoM % = 10.83



WATER TRANSPORT: WATER WAY PASSENGER TRANSPORTATION

YoY % = 6.67 MoM % = 1.59

Average Transport Fare by Categories - Kano State



JANUARY 2018



BUS JOURNEY WITHIN CITY, PER DROP CONSTANT ROUTE

N195.00



BUS JOURNEY INTERCITY, STATE ROUTE, CHARGE PER PERSON

N1395.69



AIR FARE CHARGE FOR SPECIFIED ROUTES SINGLE JOURNEY

N32000.00



JOURNEY BY MOTORCYCLE (OKADA) PER DROP

N75.00



WATER TRANSPORT: WATER WAY PASSENGER TRANSPORTATION

N380.00

DECEMBER 2017



BUS JOURNEY WITHIN CITY, PER DROP CONSTANT ROUTE

N185.00



BUS JOURNEY INTERCITY, STATE ROUTE, CHARGE PER PERSON

N1343.75



AIR FARE CHARGE FOR SPECIFIED ROUTES SINGLE JOURNEY

N32000.00



JOURNEY BY MOTORCYCLE (OKADA) PER DROP

N70.71



WATER TRANSPORT: WATER WAY PASSENGER TRANSPORTATION

N360.00

YoY % & MoM %



BUS JOURNEY WITHIN CITY. PER DROP CONSTANT ROUTE

YoY % = 47.17 MoM % = 5.41



BUS JOURNEY INTERCITY. STATE ROUTE, CHARGE PER PERSON

> YoY % = 61.61 MoM % = 3.86



AIR FARE CHARGE FOR SPECIFIED ROUTES SINGLE JOURNEY

YoY % = 26.85 MoM % = 0.00



JOURNEY BY MOTORCYCLE (OKADA) PER DROP

YoY % = -5.34 MoM % = 6.06



WATER TRANSPORT: WATER WAY PASSENGER TRANSPORTATION

YoY % = 2.47 MoM % = 5.56

Average Transport Fare by Categories -Katsina State



JANUARY 2018



BUS JOURNEY WITHIN CITY, PER DROP CONSTANT ROUTE





BUS JOURNEY INTERCITY, STATE ROUTE, CHARGE PER PERSON

N1114.29



AIR FARE CHARGE FOR SPECIFIED ROUTES SINGLE JOURNEY

N26000.00



JOURNEY BY MOTORCYCLE (OKADA) PER DROP

N70.00



WATER TRANSPORT: WATER WAY PASSENGER TRANSPORTATION

N550.00

DECEMBER 2017



BUS JOURNEY WITHIN CITY, PER DROP CONSTANT ROUTE

N150.00



BUS JOURNEY INTERCITY, STATE ROUTE, CHARGE PER PERSON

N1073.33



AIR FARE CHARGE FOR SPECIFIED ROUTES SINGLE JOURNEY

N25000.00



JOURNEY BY MOTORCYCLE (OKADA) PER DROP

N61.00



WATER TRANSPORT: WATER WAY PASSENGER TRANSPORTATION

N500.00

YoY % & MoM %



BUS JOURNEY WITHIN CITY. PER DROP CONSTANT ROUTE

YoY % = 75.00 MoM % = 16.67



BUS JOURNEY INTERCITY. STATE ROUTE, CHARGE PER PERSON

> YoY % = 50.00 MoM % = 3.82



AIR FARE CHARGE FOR SPECIFIED ROUTES SINGLE JOURNEY

YoY % = 37.56 MoM % = 4.00



JOURNEY BY MOTORCYCLE (OKADA) PER DROP

YoY % = 18.18 MoM % = 14.75



WATER TRANSPORT: WATER WAY PASSENGER TRANSPORTATION

YoY % = 13.78 MoM % = 10.00

Average Transport Fare by Categories -Kebbi State



JANUARY 2018



BUS JOURNEY WITHIN CITY, PER DROP CONSTANT ROUTE





BUS JOURNEY INTERCITY, STATE ROUTE, CHARGE PER PERSON

N1825.00



AIR FARE CHARGE FOR SPECIFIED ROUTES SINGLE JOURNEY

N30000.00



JOURNEY BY MOTORCYCLE (OKADA) PER DROP

N98.42



WATER TRANSPORT: WATER WAY PASSENGER TRANSPORTATION

N270.00

DECEMBER 2017



BUS JOURNEY WITHIN CITY, PER DROP CONSTANT ROUTE

N200.00



BUS JOURNEY INTERCITY, STATE ROUTE, CHARGE PER PERSON

N1762.50



AIR FARE CHARGE FOR SPECIFIED ROUTES SINGLE JOURNEY

N30000.00



JOURNEY BY MOTORCYCLE (OKADA) PER DROP

N74.29



WATER TRANSPORT: WATER WAY PASSENGER TRANSPORTATION

N250.00

YoY % & MoM %



BUS JOURNEY WITHIN CITY. PER DROP CONSTANT ROUTE

YoY % = 129.51 MoM % = 16.67



BUS JOURNEY INTERCITY. STATE ROUTE, CHARGE PER PERSON

> YoY % = 43.14 MoM % = 3.55



AIR FARE CHARGE FOR SPECIFIED ROUTES SINGLE JOURNEY

YoY % = 20.00 MoM % = 0.00



JOURNEY BY MOTORCYCLE (OKADA) PER DROP

YoY % = 52.89 MoM % = 32.49



WATER TRANSPORT: WATER WAY PASSENGER TRANSPORTATION

YoY % = 8,00 MoM % = 8,00

Average Transport Fare by Categories -Kogi State



JANUARY 2018



BUS JOURNEY WITHIN CITY, PER DROP CONSTANT ROUTE





BUS JOURNEY INTERCITY, STATE ROUTE, CHARGE PER PERSON

N1980.33



AIR FARE CHARGE FOR SPECIFIED ROUTES SINGLE JOURNEY

N26000.00



JOURNEY BY MOTORCYCLE (OKADA) PER DROP

N120.00



WATER TRANSPORT: WATER WAY PASSENGER TRANSPORTATION

N400.00

DECEMBER 2017



BUS JOURNEY WITHIN CITY, PER DROP CONSTANT ROUTE

N173.19



BUS JOURNEY INTERCITY, STATE ROUTE, CHARGE PER PERSON

N1940.00



AIR FARE CHARGE FOR SPECIFIED ROUTES SINGLE JOURNEY

N25000.00



JOURNEY BY MOTORCYCLE (OKADA) PER DROP

N110.00



WATER TRANSPORT: WATER WAY PASSENGER TRANSPORTATION

N350.00

YoY % & MoM %



BUS JOURNEY WITHIN CITY, PER DROP CONSTANT ROUTE

YoY % = 80.00 MoM % = 3.93



BUS JOURNEY INTERCITY. STATE ROUTE, CHARGE PER PERSON

> YoY % = 18.82 MoM % = 2.08



AIR FARE CHARGE FOR SPECIFIED ROUTES SINGLE JOURNEY

YoY % = 18.18 MoM % = 4.00



JOURNEY BY MOTORCYCLE (OKADA) PER DROP

YoY % = 62.16 MoM % = 9.09



WATER TRANSPORT: WATER WAY PASSENGER TRANSPORTATION

YoY % = 33.33 MoM % = 14.29

Average Transport Fare by Categories - Kwara State



JANUARY 2018



BUS JOURNEY WITHIN CITY, PER DROP CONSTANT ROUTE





BUS JOURNEY INTERCITY, STATE ROUTE, CHARGE PER PERSON

N2107.14



AIR FARE CHARGE FOR SPECIFIED ROUTES SINGLE JOURNEY

N30000.00



JOURNEY BY MOTORCYCLE (OKADA) PER DROP

N106.67



WATER TRANSPORT: WATER WAY PASSENGER TRANSPORTATION

N550.00

DECEMBER 2017



BUS JOURNEY WITHIN CITY, PER DROP CONSTANT ROUTE

N156.67



BUS JOURNEY INTERCITY, STATE ROUTE, CHARGE PER PERSON

N2015.00



AIR FARE CHARGE FOR SPECIFIED ROUTES SINGLE JOURNEY

N28000.00



JOURNEY BY MOTORCYCLE (OKADA) PER DROP

N100.56



WATER TRANSPORT: WATER WAY PASSENGER TRANSPORTATION

N500.00

YoY % & MoM %



BUS JOURNEY WITHIN CITY. PER DROP CONSTANT ROUTE

YoY % = 36.00 MoM % = 8.51



BUS JOURNEY INTERCITY. STATE ROUTE, CHARGE PER PERSON

> YoY % = 17.01 MoM % = 4.57



AIR FARE CHARGE FOR SPECIFIED ROUTES SINGLE JOURNEY

YoY % = -14.29 MoM % =7.14



JOURNEY BY MOTORCYCLE (OKADA) PER DROP

YoY % = 55.56 MoM % = 6.08



WATER TRANSPORT: WATER WAY PASSENGER TRANSPORTATION

YoY % = 10.00 MoM % = 10.00

Average Transport Fare by Categories -Lagos State



JANUARY 2018



BUS JOURNEY WITHIN CITY, PER DROP CONSTANT ROUTE

N217.62



BUS JOURNEY INTERCITY, STATE ROUTE, CHARGE PER PERSON

N2535.00



AIR FARE CHARGE FOR SPECIFIED ROUTES SINGLE JOURNEY

N40500.00



JOURNEY BY MOTORCYCLE (OKADA) PER DROP

N130.35



WATER TRANSPORT: WATER WAY PASSENGER TRANSPORTATION

N566.67

DECEMBER 2017



BUS JOURNEY WITHIN CITY, PER DROP CONSTANT ROUTE

N206.42



BUS JOURNEY INTERCITY, STATE ROUTE, CHARGE PER PERSON

N2406.35



AIR FARE CHARGE FOR SPECIFIED ROUTES SINGLE JOURNEY

N39008.91



JOURNEY BY MOTORCYCLE (OKADA) PER DROP

N122.41



WATER TRANSPORT: WATER WAY PASSENGER TRANSPORTATION

N513.29

YoY % & MoM %



BUS JOURNEY WITHIN CITY. PER DROP CONSTANT ROUTE

YoY % = 44.51 MoM % = 5.42



BUS JOURNEY INTERCITY, STATE ROUTE, CHARGE PER PERSON

> YoY % = 14.85 MoM % = 5.35



AIR FARE CHARGE FOR SPECIFIED ROUTES SINGLE JOURNEY

YoY % = 35.00 MoM % = 3.82



JOURNEY BY MOTORCYCLE (OKADA) PER DROP

YoY % = 8.62 MoM % =6.48



WATER TRANSPORT: WATER WAY PASSENGER TRANSPORTATION

YoY % = 13.33 MoM % = 10.40

Average Transport Fare by Categories -Nasarawa State



JANUARY 2018



BUS JOURNEY WITHIN CITY, PER DROP CONSTANT ROUTE

N240.00



BUS JOURNEY INTERCITY, STATE ROUTE, CHARGE PER PERSON

N1356.46



AIR FARE CHARGE FOR SPECIFIED ROUTES SINGLE JOURNEY

N26000.00



JOURNEY BY MOTORCYCLE (OKADA) PER DROP

N110.69



WATER TRANSPORT: WATER WAY PASSENGER TRANSPORTATION

N400.00

DECEMBER 2017



BUS JOURNEY WITHIN CITY, PER DROP CONSTANT ROUTE

N233.33



BUS JOURNEY INTERCITY, STATE ROUTE, CHARGE PER PERSON

N1247.73



AIR FARE CHARGE FOR SPECIFIED ROUTES SINGLE JOURNEY

N25000.00



JOURNEY BY MOTORCYCLE (OKADA) PER DROP

N106.36



WATER TRANSPORT: WATER WAY PASSENGER TRANSPORTATION

N380.00

YoY % & MoM %



BUS JOURNEY WITHIN CITY. PER DROP CONSTANT ROUTE

YoY % = 60.00 MoM % = 2.86



BUS JOURNEY INTERCITY. STATE ROUTE, CHARGE PER PERSON

> YoY % = 42.79 MoM % = 8.71



AIR FARE CHARGE FOR SPECIFIED ROUTES SINGLE JOURNEY

YoY % = -1.89 MoM % = 4.00



JOURNEY BY MOTORCYCLE (OKADA) PER DROP

YoY % = 47.59 MoM % = 4.08



WATER TRANSPORT: WATER WAY PASSENGER TRANSPORTATION

YoY % = -11.11 MoM % = 5.26

Average Transport Fare by Categories -Niger State



JANUARY 2018



BUS JOURNEY WITHIN CITY, PER DROP CONSTANT ROUTE





BUS JOURNEY INTERCITY, STATE ROUTE, CHARGE PER PERSON

N1300.00



AIR FARE CHARGE FOR SPECIFIED ROUTES SINGLE JOURNEY

N30000.00



JOURNEY BY MOTORCYCLE (OKADA) PER DROP

N73.89



WATER TRANSPORT: WATER WAY PASSENGER TRANSPORTATION

N320.00

DECEMBER 2017



BUS JOURNEY WITHIN CITY, PER DROP CONSTANT ROUTE

N140.00



BUS JOURNEY INTERCITY, STATE ROUTE, CHARGE PER PERSON

N1127.27



AIR FARE CHARGE FOR SPECIFIED ROUTES SINGLE JOURNEY

N30000.00



JOURNEY BY MOTORCYCLE (OKADA) PER DROP

N55.45



WATER TRANSPORT: WATER WAY PASSENGER TRANSPORTATION

N300.00

YoY % & MoM %



BUS JOURNEY WITHIN CITY. PER DROP CONSTANT ROUTE

YoY % = 54.44 MoM % = 10.32



BUS JOURNEY INTERCITY. STATE ROUTE, CHARGE PER PERSON

YoY % = -28.44 MoM % = 15.32



AIR FARE CHARGE FOR SPECIFIED ROUTES SINGLE JOURNEY

YoY % = 12.03 MoM % = 0.00



JOURNEY BY MOTORCYCLE (OKADA) PER DROP

YoY % = 13.68 MoM % = 33.24



WATER TRANSPORT: WATER WAY PASSENGER TRANSPORTATION

YoY % = 27.72 MoM % = 6.67

Average Transport Fare by Categories -Ogun State



JANUARY 2018



BUS JOURNEY WITHIN CITY, PER DROP CONSTANT ROUTE





BUS JOURNEY INTERCITY, STATE ROUTE, CHARGE PER PERSON

N2562.50



AIR FARE CHARGE FOR SPECIFIED ROUTES SINGLE JOURNEY

N30000.00



JOURNEY BY MOTORCYCLE (OKADA) PER DROP

N180.00



WATER TRANSPORT: WATER WAY PASSENGER TRANSPORTATION

N900.00

DECEMBER 2017



BUS JOURNEY WITHIN CITY, PER DROP CONSTANT ROUTE

N150.00



BUS JOURNEY INTERCITY, STATE ROUTE, CHARGE PER PERSON

N1839.58



AIR FARE CHARGE FOR SPECIFIED ROUTES SINGLE JOURNEY

N30000,00



JOURNEY BY MOTORCYCLE (OKADA) PER DROP

N170.86



WATER TRANSPORT: WATER WAY PASSENGER TRANSPORTATION

N800.00

YoY % & MoM %



BUS JOURNEY WITHIN CITY. PER DROP CONSTANT ROUTE

YoY % = 6.59 MoM % = 6.67



BUS JOURNEY INTERCITY. STATE ROUTE, CHARGE PER PERSON

YoY % = 89.81 MoM % = 39.30



AIR FARE CHARGE FOR SPECIFIED ROUTES SINGLE JOURNEY

YoY % = 13.21 MoM % = 0.00



JOURNEY BY MOTORCYCLE (OKADA) PER DROP

YoY % = 103.77 MoM % = 5.35



WATER TRANSPORT: WATER WAY PASSENGER TRANSPORTATION

YoY % = 80.40 MoM % = 12.50

Average Transport Fare by Categories -Ondo State



JANUARY 2018



BUS JOURNEY WITHIN CITY, PER DROP CONSTANT ROUTE





BUS JOURNEY INTERCITY, STATE ROUTE, CHARGE PER PERSON

N1911.11



AIR FARE CHARGE FOR SPECIFIED ROUTES SINGLE JOURNEY

N30000.00



JOURNEY BY MOTORCYCLE (OKADA) PER DROP

N200.76



WATER TRANSPORT: WATER WAY PASSENGER TRANSPORTATION

N750.00

DECEMBER 2017



BUS JOURNEY WITHIN CITY, PER DROP CONSTANT ROUTE

N143.75



BUS JOURNEY INTERCITY, STATE ROUTE, CHARGE PER PERSON

N1833.33



AIR FARE CHARGE FOR SPECIFIED ROUTES SINGLE JOURNEY

N29000.00



JOURNEY BY MOTORCYCLE (OKADA) PER DROP

N197.67



WATER TRANSPORT: WATER WAY PASSENGER TRANSPORTATION

N650.00

YoY % & MoM %



BUS JOURNEY WITHIN CITY. PER DROP CONSTANT ROUTE

YoY % = 26.09 MoM % = 5.74



BUS JOURNEY INTERCITY, STATE ROUTE, CHARGE PER PERSON

> YoY % = 26.11 MoM % = 4.24



AIR FARE CHARGE FOR SPECIFIED ROUTES SINGLE JOURNEY

YoY % = 13.71 MoM % = 3.45



JOURNEY BY MOTORCYCLE (OKADA) PER DROP

YoY % = 58.74 MoM % = 1.57



WATER TRANSPORT: WATER WAY PASSENGER TRANSPORTATION

YoY % = 31.58 MoM % = 15.38

Average Transport Fare by Categories -Osun State



JANUARY 2018



BUS JOURNEY WITHIN CITY, PER DROP CONSTANT ROUTE

N152.73



BUS JOURNEY INTERCITY, STATE ROUTE, CHARGE PER PERSON

N1675.00



AIR FARE CHARGE FOR SPECIFIED ROUTES SINGLE JOURNEY

N25714.89



JOURNEY BY MOTORCYCLE (OKADA) PER DROP

N125.05



WATER TRANSPORT: WATER WAY PASSENGER TRANSPORTATION

N490.00

DECEMBER 2017



BUS JOURNEY WITHIN CITY, PER DROP CONSTANT ROUTE

N145.71



BUS JOURNEY INTERCITY, STATE ROUTE, CHARGE PER PERSON

N1414.68



AIR FARE CHARGE FOR SPECIFIED ROUTES SINGLE JOURNEY

N25694.33



JOURNEY BY MOTORCYCLE (OKADA) PER DROP

N117.55



WATER TRANSPORT: WATER WAY PASSENGER TRANSPORTATION

N484.49

YoY % & MoM %



BUS JOURNEY WITHIN CITY. PER DROP CONSTANT ROUTE

YoY % = 4.81 MoM % = 4.81



BUS JOURNEY INTERCITY, STATE ROUTE, CHARGE PER PERSON

YoY % = 0.16 MoM % = 18.40



AIR FARE CHARGE FOR SPECIFIED ROUTES SINGLE JOURNEY

YoY % = -0.13 MoM % = 0.08



JOURNEY BY MOTORCYCLE (OKADA) PER DROP

YoY % = 0.10 MoM % = 6.38



WATER TRANSPORT: WATER WAY PASSENGER TRANSPORTATION

YoY % = 0.14 MoM % = 1.14

Average Transport Fare by Categories -Oyo State



JANUARY 2018



BUS JOURNEY WITHIN CITY, PER DROP CONSTANT ROUTE

N185.00



BUS JOURNEY INTERCITY, STATE ROUTE, CHARGE PER PERSON

N1693.75



AIR FARE CHARGE FOR SPECIFIED ROUTES SINGLE JOURNEY

N30000.00



JOURNEY BY MOTORCYCLE (OKADA) PER DROP

N92.22



WATER TRANSPORT: WATER WAY PASSENGER TRANSPORTATION

N450.00

DECEMBER 2017



BUS JOURNEY WITHIN CITY, PER DROP CONSTANT ROUTE

N180.57



BUS JOURNEY INTERCITY, STATE ROUTE, CHARGE PER PERSON

N1500.00



AIR FARE CHARGE FOR SPECIFIED ROUTES SINGLE JOURNEY

N25000.00



JOURNEY BY MOTORCYCLE (OKADA) PER DROP

N80.76



WATER TRANSPORT: WATER WAY PASSENGER TRANSPORTATION

N400.00

YoY % & MoM %



BUS JOURNEY WITHIN CITY. PER DROP CONSTANT ROUTE

YoY % = 28.80 MoM % = 2.45



BUS JOURNEY INTERCITY. STATE ROUTE, CHARGE PER PERSON

YoY % = 72.83 MoM % = 12.92



AIR FARE CHARGE FOR SPECIFIED ROUTES SINGLE JOURNEY

YoY % = 0,00 MoM % = 20.00



JOURNEY BY MOTORCYCLE (OKADA) PER DROP

YoY % = 47.84 MoM % = 14.19



WATER TRANSPORT: WATER WAY PASSENGER TRANSPORTATION

YoY % = -1.28 MoM % = 12.50

Average Transport Fare by Categories -Plateau State



JANUARY 2018



BUS JOURNEY WITHIN CITY, PER DROP CONSTANT ROUTE

N120.25



BUS JOURNEY INTERCITY, STATE ROUTE, CHARGE PER PERSON

N1950.00



AIR FARE CHARGE FOR SPECIFIED ROUTES SINGLE JOURNEY

N36000.00



JOURNEY BY MOTORCYCLE (OKADA) PER DROP

N90.67



WATER TRANSPORT: WATER WAY PASSENGER TRANSPORTATION

N320.00

DECEMBER 2017



BUS JOURNEY WITHIN CITY, PER DROP CONSTANT ROUTE

N114.29



BUS JOURNEY INTERCITY, STATE ROUTE, CHARGE PER PERSON

N1906.25



AIR FARE CHARGE FOR SPECIFIED ROUTES SINGLE JOURNEY

N35000.00



JOURNEY BY MOTORCYCLE (OKADA) PER DROP

N85.00



WATER TRANSPORT: WATER WAY PASSENGER TRANSPORTATION

N300.00

YoY % & MoM %



BUS JOURNEY WITHIN CITY. PER DROP CONSTANT ROUTE

YoY % = 9.32 MoM % = 5.22



BUS JOURNEY INTERCITY. STATE ROUTE, CHARGE PER PERSON

> YoY % = 62.50 MoM % = 2.30



AIR FARE CHARGE FOR SPECIFIED ROUTES SINGLE JOURNEY

YoY % = 40.90 MoM % = 2.86



JOURNEY BY MOTORCYCLE (OKADA) PER DROP

YoY % = 70.00 MoM % = 6.67



WATER TRANSPORT: WATER WAY PASSENGER TRANSPORTATION

YoY % = 30.25 MoM % = 6.67

Average Transport Fare by Categories -River State



JANUARY 2018



BUS JOURNEY WITHIN CITY, PER DROP CONSTANT ROUTE

N141.67



BUS JOURNEY INTERCITY, STATE ROUTE, CHARGE PER PERSON

N1863.33



AIR FARE CHARGE FOR SPECIFIED ROUTES SINGLE JOURNEY

N30500.00



JOURNEY BY MOTORCYCLE (OKADA) PER DROP

N200.12



WATER TRANSPORT: WATER WAY PASSENGER TRANSPORTATION

N2100.00

DECEMBER 2017



BUS JOURNEY WITHIN CITY, PER DROP CONSTANT ROUTE

N135.71



BUS JOURNEY INTERCITY, STATE ROUTE, CHARGE PER PERSON

N1706.25



AIR FARE CHARGE FOR SPECIFIED ROUTES SINGLE JOURNEY

N30000.00



JOURNEY BY MOTORCYCLE (OKADA) PER DROP

N194.29



WATER TRANSPORT: WATER WAY PASSENGER TRANSPORTATION

N2050.00

YoY % & MoM %



BUS JOURNEY WITHIN CITY. PER DROP CONSTANT ROUTE

YoY % = 10.39 MoM % = 4.39



BUS JOURNEY INTERCITY. STATE ROUTE, CHARGE PER PERSON

> YoY % = 21.33 MoM % = 9.21



AIR FARE CHARGE FOR SPECIFIED ROUTES SINGLE JOURNEY

YoY % = 8.93 MoM % = 1.67



JOURNEY BY MOTORCYCLE (OKADA) PER DROP

YoY % = 30.08 MoM % = 3.00



WATER TRANSPORT: WATER WAY PASSENGER TRANSPORTATION

YoY % = 36.96 MoM % = 2.44

Average Transport Fare by Categories -Sokoto State



JANUARY 2018



BUS JOURNEY WITHIN CITY, PER DROP CONSTANT ROUTE





BUS JOURNEY INTERCITY, STATE ROUTE, CHARGE PER PERSON

N1840.00



AIR FARE CHARGE FOR SPECIFIED ROUTES SINGLE JOURNEY

N30000.00



JOURNEY BY MOTORCYCLE (OKADA) PER DROP

N120.00



WATER TRANSPORT: WATER WAY PASSENGER TRANSPORTATION

N450.53

DECEMBER 2017



BUS JOURNEY WITHIN CITY, PER DROP CONSTANT ROUTE

N125.00



BUS JOURNEY INTERCITY, STATE ROUTE, CHARGE PER PERSON

N1580.00



AIR FARE CHARGE FOR SPECIFIED ROUTES SINGLE JOURNEY

N29666.67



JOURNEY BY MOTORCYCLE (OKADA) PER DROP

N100.00



WATER TRANSPORT: WATER WAY PASSENGER TRANSPORTATION

N450.00

YoY % & MoM %



BUS JOURNEY WITHIN CITY. PER DROP CONSTANT ROUTE

YoY % = 80.00 MoM % = 8.00



BUS JOURNEY INTERCITY. STATE ROUTE, CHARGE PER PERSON

YoY % = 15.00 MoM % = 16.46



AIR FARE CHARGE FOR SPECIFIED ROUTES SINGLE JOURNEY

YoY % = 1.69 MoM % = 1.12



JOURNEY BY MOTORCYCLE (OKADA) PER DROP

YoY % = 58.49 MoM % = 20.00



WATER TRANSPORT: WATER WAY PASSENGER TRANSPORTATION

YoY % = -4.30 MoM % = 0.12

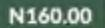
Average Transport Fare by Categories -Taraba State



JANUARY 2018



BUS JOURNEY WITHIN CITY, PER DROP CONSTANT ROUTE





BUS JOURNEY INTERCITY, STATE ROUTE, CHARGE PER PERSON

N1785.22



AIR FARE CHARGE FOR SPECIFIED ROUTES SINGLE JOURNEY

N26000.00



JOURNEY BY MOTORCYCLE (OKADA) PER DROP

N140.55



WATER TRANSPORT: WATER WAY PASSENGER TRANSPORTATION

N430.00

DECEMBER 2017



BUS JOURNEY WITHIN CITY, PER DROP CONSTANT ROUTE

N150.00



BUS JOURNEY INTERCITY, STATE ROUTE, CHARGE PER PERSON

N1762.50



AIR FARE CHARGE FOR SPECIFIED ROUTES SINGLE JOURNEY

N25000.00



JOURNEY BY MOTORCYCLE (OKADA) PER DROP

N129.00



WATER TRANSPORT: WATER WAY PASSENGER TRANSPORTATION

N420.00

YoY % & MoM %



BUS JOURNEY WITHIN CITY. PER DROP CONSTANT ROUTE

YoY % = 113.33 MoM % = 6.67



BUS JOURNEY INTERCITY. STATE ROUTE, CHARGE PER PERSON

> YoY % = 2.34 MoM % = 1.29



AIR FARE CHARGE FOR SPECIFIED ROUTES SINGLE JOURNEY

YoY % = -25.71 MoM % = 4.00



JOURNEY BY MOTORCYCLE (OKADA) PER DROP

YoY % = 40.19 MoM % = 8.95



WATER TRANSPORT: WATER WAY PASSENGER TRANSPORTATION

YoY % = -0.78 MoM % = 2.38

Average Transport Fare by Categories -Yobe State



JANUARY 2018



BUS JOURNEY WITHIN CITY, PER DROP CONSTANT ROUTE





BUS JOURNEY INTERCITY, STATE ROUTE, CHARGE PER PERSON

N1150.00



AIR FARE CHARGE FOR SPECIFIED ROUTES SINGLE JOURNEY

N30000.98



JOURNEY BY MOTORCYCLE (OKADA) PER DROP

N120.00



WATER TRANSPORT: WATER WAY PASSENGER TRANSPORTATION

N350.00

DECEMBER 2017



BUS JOURNEY WITHIN CITY, PER DROP CONSTANT ROUTE

N150.00



BUS JOURNEY INTERCITY, STATE ROUTE, CHARGE PER PERSON

N1000.00



AIR FARE CHARGE FOR SPECIFIED ROUTES SINGLE JOURNEY

N30000.00



JOURNEY BY MOTORCYCLE (OKADA) PER DROP

N100.00



WATER TRANSPORT: WATER WAY PASSENGER TRANSPORTATION

N320.00

YoY % & MoM %



BUS JOURNEY WITHIN CITY. PER DROP CONSTANT ROUTE

YoY % = 161.54 MoM % = 13.33



BUS JOURNEY INTERCITY. STATE ROUTE, CHARGE PER PERSON

YoY % = -6.76 MoM % =15.00



AIR FARE CHARGE FOR SPECIFIED ROUTES SINGLE JOURNEY

YoY % = 12.85 MoM % = 0.00



JOURNEY BY MOTORCYCLE (OKADA) PER DROP

YoY % = 58.84 MoM % = 20.00



WATER TRANSPORT: WATER WAY PASSENGER TRANSPORTATION

YoY % = 2.77 MoM % = 9.38

Average Transport Fare by Categories - Zamfara State



JANUARY 2018



BUS JOURNEY WITHIN CITY, PER DROP CONSTANT ROUTE

N158.33



BUS JOURNEY INTERCITY, STATE ROUTE, CHARGE PER PERSON

N1250.00



AIR FARE CHARGE FOR SPECIFIED ROUTES SINGLE JOURNEY

N30000.00



JOURNEY BY MOTORCYCLE (OKADA) PER DROP

N80.00



WATER TRANSPORT: WATER WAY PASSENGER TRANSPORTATION

N350.00

DECEMBER 2017



BUS JOURNEY WITHIN CITY, PER DROP CONSTANT ROUTE

N150.00



BUS JOURNEY INTERCITY, STATE ROUTE, CHARGE PER PERSON

N1166.67



AIR FARE CHARGE FOR SPECIFIED ROUTES SINGLE JOURNEY

N30000.00



JOURNEY BY MOTORCYCLE (OKADA) PER DROP

N75.00



WATER TRANSPORT: WATER WAY PASSENGER TRANSPORTATION

N330.00

YoY % & MoM %



BUS JOURNEY WITHIN CITY. PER DROP CONSTANT ROUTE

YoY % = 87.85 MoM % = 5.56



BUS JOURNEY INTERCITY. STATE ROUTE, CHARGE PER PERSON

> YoY % = -1.57 MoM % = 7.14



AIR FARE CHARGE FOR SPECIFIED ROUTES SINGLE JOURNEY

YoY % = 25.68 MoM % = 0.00



JOURNEY BY MOTORCYCLE (OKADA) PER DROP

YoY % = 22.52 MoM % = 6.67



WATER TRANSPORT: WATER WAY PASSENGER TRANSPORTATION

YoY % = 12.70 MoM % = 6.06

Methodology

Field work is done solely by over 700 NB5 Staff in all States of the federation supported by supervisors who are monitored by internal and external observers.

Fuel Prices are collected across all the 774 local governments across all States and the FCT from over 10,000 respondents and locations and reflect actual prices households state they actually bought those fuels together with the prices reportedly sold by the fuel suppliers.

The average of all these prices is then reported for each state and the average for the country is the average for the state.

 $NBS \ audit \ teams ubsequently \ conducts \ randomly \ selected \ verification \ of \ prices \ recorded.$

Acknowledgements/Contacts

Acknowledgements

We acknowledge our technical partners. Proshare in the design, concept and production of this publication.



Contact Us

🌌 @nigerianstat

III NBSNigeria

www.nigerianstat.gov.ng

- Head Office Address Plot 762, Independence Avenue, Central Business District, FCT, Abuja Nigeria.
- +234 803 386 5388
- feedback@nigerianstat.gov.ng