



Report Date: February 2021

Data Source: National Bureau of Statistics (NBS)

CONTENTS

Executive Summary	1
Average Transport Fare Across States	
-States Bus Journey Within City, Per Drop Constant Route	2
-States Bus Journey Intercity, State Route, Charge per person · · · · · · · · · · · · · · · · · · ·	3
-Air Fare Charge for Specified Routes Single Journey · · · · · · · · · · · · · · · · · · ·	4
-Journey by Motorcycle (Okada) Per Drop ·····	5
-Waterway Passenger Transport ·····	6
Average Transport Fare by Categories - All States	7
Abia·····	,
Abuja ·····	
Adamawa ·····	-
Akwa Ibom · · · · · · · · · · · · · · · · · · ·	
Anambra····	11
Bauchi · · · · · · · · · · · · · · · · · · ·	12
Bayelsa · · · · · · · · · · · · · · · · · · ·	13
Benue · · · · · · · · · · · · · · · · · · ·	14
Borno·····	15
Cross River	
Delta	
Ebonyi · · · · · · · · · · · · · · · · · · ·	
	19
Ekiti	
Enugu ·····	21
Gombe····	
Imo·····	
Jigawa · · · · · · · · · · · · · · · · · ·	24
Kaduna ····	
Kano····	
Katsina ····	
Kebbi····	28
Kogi·····	29
Kwara ·····	30
Lagos ·····	31
Nassarawa ····	32
Niger	. 33
Ogun	34
Ondo	35
Osun ····	36
Oyo	37
Plateau ····	38
Rivers····	39
Sokoto····	40
Taraba · · · · · · · · · · · · · · · · · ·	41
Yobe · · · · · · · · · · · · · · · · · · ·	42
Zamfara ·····	43
Methodology	44
Acknowledgment and Contact	45

EXECUTIVE SUMMARY

The Transport fare Watch report for January 2021 covers the following categories namely bus journey within the city per drop constant route; bus journey intercity, state route, charge per person; air fare charge for specified routes single journey; journey by motorcycle (Okada) per drop; and water way passenger transport.

Average fare paid by commuters for bus journey within the city decreased by -0.66% month-on-month and increased by 74.75% year-on-year to N352.15 in January 2021 from N354.49 in December 2020. States with highest bus journey fare within city were Zamfara (N600.00), Bauchi (N522.75) and Ekiti (N458.77) while States with lowest bus journey fare within city were Oyo (N189.46), Abia (N205.22) and Borno (N240.79).

Average fare paid by commuters for bus journey intercity decreased by -0.25% month-on-month and increased by 39.55% year-on-year to N2,346.41 in January 2021 from N2,352.19 in December 2020. States with highest bus journey fare intercity were Abuja FCT (N4,482.24), Lagos (N3,300.23) and Sokoto (N3,300.00) while States with lowest bus journey fare within city were Bayelsa (N1,600.45), Bauchi (N1,640.20) and Enugu (N1,687.45).


Average fare paid by air passengers for specified routes single journey increased by 0.02% month-on-month and by 18.27% year-on-year to N36,463.65 in January 2021 from N36,454.59 in December 2020. States with highest air fare were Anambra (N38,600.00), Cross River/Jigawa/Lagos (N38,500.00), Bauchi (N38,400.00) while States with lowest air fare were Akwa Ibom (N32,450.00), Sokoto (N33,700.00), and Gombe (N35,000.00).

Average fare paid by commuters for journey by motorcycle per drop decreased by -11.60% month-on-month and increased by 95.22% year-on-year to N259.33 in January 2021 from N293.36 in December 2020. States with highest journey fare by motorcycle per drop were Taraba (N400.80), Yobe (N400.15) and Rivers (N400.00) while states with lowest journey fare by motorcycle per drop were Adamawa (N84.22), Katsina (N134.90) and Kebbi (N152.05).

Average fare paid by passengers for water way passenger transport increased by 3.68% month-on-month and by 38.58% year-on-year to N786.19 in January 2021 from N758.27 in December 2020. States with highest fare by water way passenger transport were Rivers (N2,280.00), Delta (N2,250.45) and Bayelsa (N2,200.10) while states with lowest fare by water way passenger transport were Borno (N245.10), Gombe (N290.77) and Kebbi (N340.00).

Average Transport Fare Across States
-Bus Journey Within City, Per Drop Constant Route





STATES WITH THE HIGHEST AVERAGE PRICES IN JANUARY 2021

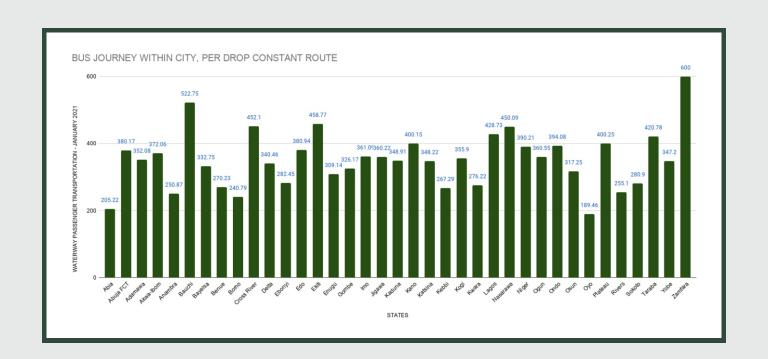
Jan - 21 YoY% MoM%

ZAMFARA N600.00 77.51% -0.08%

BAUCHI N522.75 397.86% -0.67%

EKITI N458.77 91.15% 1.42%

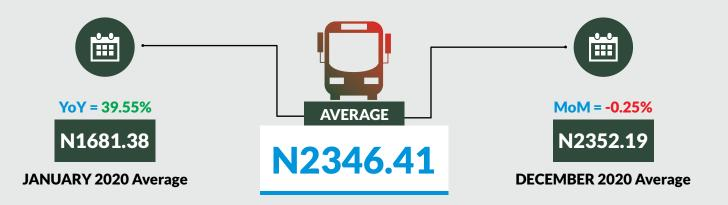
	Jan - 21	YoY %	MoM %
OYO	N189.46	-7.58%	-50.84%
ABIA	N205.22	41.53%	2.35%
BORNO	N240.79	42.48%	-0.96%



Average Transport Fare Across States

-Bus Journey Intercity, State Route, Charge Per Person

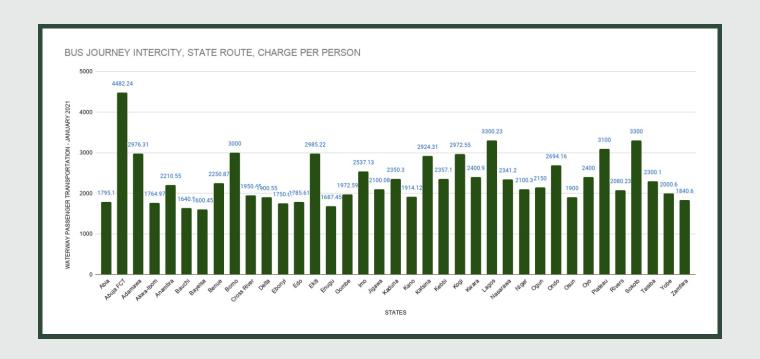




STATES WITH THE HIGHEST AVERAGE PRICES IN JANUARY 2021


	Jan - 21	YoY %	MoM %
ABUJA FCT	N4482.24	5.96%	1.51%
LAGOS	N3300.23	43.49%	1.53%
sокото	N3300.00	68.71%	1.38%

	Jan - 21	YoY %	MoM %
BAYELSA	N1600.45	60.05%	3.21%
BAUCHI	N1640.20	69.97%	2.47%
ENUGU	N1687.45	74.50%	-43.30%



Average Transport Fare Across States
-Air Fare Charge For Specified Routes Single Journey

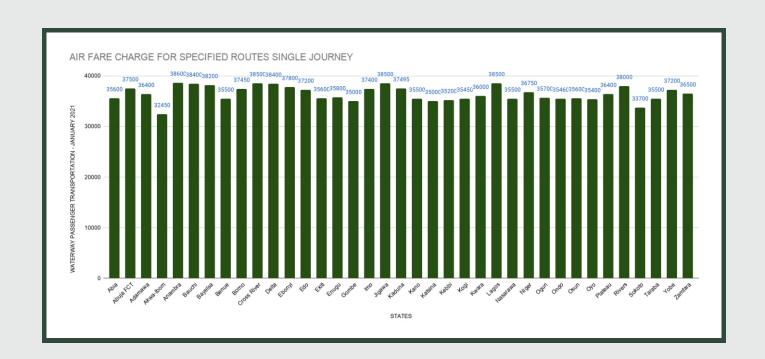




STATES WITH THE HIGHEST AVERAGE PRICES IN JANUARY 2021


	Jan - 21	YoY%	MoM%
ANAMBRA	N38600.00	14.54%	-0.26%
CROSS RIVER	N38500.00	21.45%	0.00%
JIGAWA	N38500.00	8.82%	0.26%

	Jan - 21	YoY%	MoM%
AKWA- IBOM	N32450.00	17.15%	-0.46%
ѕокото	N33700.00	32.94%	0.60%
GOMBE	N35000.00	32.33%	0.72%



Average Transport Fare Across States
-Journey by Motorcycle (Okada) Per Drop

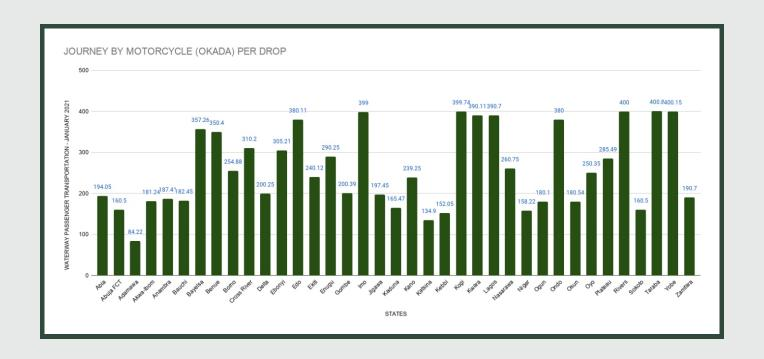




STATES WITH THE HIGHEST AVERAGE PRICES IN JANUARY 2021


	Jan - 21	YoY%	MoM%
TARABA	N400.80	110.95%	1.40%
YOBE	N400.15	122.31%	0.68%
RIVERS	N400.00	53.85%	6.93%

	Jan - 21	YoY%	MoM%
ADAMAWA	N84.22	33.68%	4.75%
KATSINA	N134.90	95.51%	3.57%
KEBBI	N152.05	117.21%	3.97%



Average Transport Fare Across States -Waterway Passenger Transport

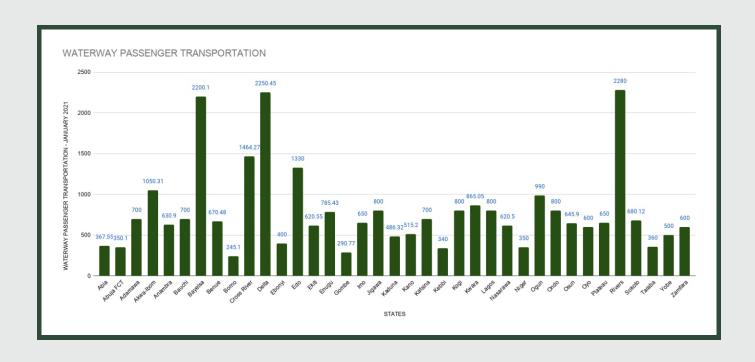




STATES WITH THE HIGHEST AVERAGE PRICES IN JANUARY 2021

	Jan - 21	YoY%	MoM%
RIVERS	N2280.00	26.67%	3.64%
DELTA	N2250.45	19.07%	-2.17%
BAYELSA	N2200.1	18.92%	-1.78%

	Jan - 21	YoY%	MoM%
BORNO	N245.10	81.56%	1.82%
GOMBE	N290.77	46.85%	-0.84%
KEBBI	N340.00	54.55%	-2.76%



Average Transport Fare by Categories -Abia State



JANUARY 2021



BUS JOURNEY WITHIN CITY, PER DROP CONSTANT ROUTE

N205.22



BUS JOURNEY INTERCITY, STATE ROUTE, CHARGE PER PERSON

N1795.10



AIR FARE CHARGE FOR SPECIFIED ROUTES SINGLE JOURNEY

N35600.00



JOURNEY BY MOTORCYCLE (OKADA) PER DROP

N194.05



WATER TRANSPORT: WATER WAY PASSENGER TRANSPORTATION

N367.55

DECEMBER 2020



BUS JOURNEY WITHIN CITY, PER DROP CONSTANT ROUTE

N200.50



BUS JOURNEY INTERCITY, STATE ROUTE, CHARGE PER PERSON

N1780.05



AIR FARE CHARGE FOR SPECIFIED ROUTES SINGLE JOURNEY

N35600.00



JOURNEY BY MOTORCYCLE (OKADA) PER DROP

N190.60



WATER TRANSPORT: WATER WAY PASSENGER TRANSPORTATION

N360.12

YoY % & MoM %



BUS JOURNEY WITHIN CITY, PER DROP CONSTANT ROUTE

YoY % = 41.53 MoM % = 2.35



BUS JOURNEY INTERCITY, STATE ROUTE, CHARGE PER PERSON

YoY % = 28.22 MoM % = 0.85



AIR FARE CHARGE FOR SPECIFIED ROUTES SINGLE JOURNEY

YoY % = 6.11 MoM % = 0.00



JOURNEY BY MOTORCYCLE (OKADA) PER DROP

YoY % = 38.61 MoM % = 1.81



WATER TRANSPORT: WATER WAY PASSENGER TRANSPORTATION

YoY % = 31.27 MoM % = 2.06

Average Transport Fare by Categories -FCT Abuja



JANUARY 2021



BUS JOURNEY WITHIN CITY, PER DROP CONSTANT ROUTE

N380.17



BUS JOURNEY INTERCITY, STATE ROUTE, CHARGE PER PERSON

N4482.24



AIR FARE CHARGE FOR SPECIFIED ROUTES SINGLE JOURNEY

N37500.00



JOURNEY BY MOTORCYCLE (OKADA) PER DROP

N160.50



WATER TRANSPORT: WATER WAY PASSENGER TRANSPORTATION

N350.10

DECEMBER 2020



BUS JOURNEY WITHIN CITY, PER DROP CONSTANT ROUTE

N375.65



BUS JOURNEY INTERCITY, STATE ROUTE, CHARGE PER PERSON

N4415.73



AIR FARE CHARGE FOR SPECIFIED ROUTES SINGLE JOURNEY

N37300.00



JOURNEY BY MOTORCYCLE (OKADA) PER DROP

N156.28



WATER TRANSPORT: WATER WAY PASSENGER TRANSPORTATION

N350.19

YoY % & MoM %



BUS JOURNEY WITHIN CITY, PER DROP CONSTANT ROUTE

YoY % = 22.64 MoM % = 1.20



BUS JOURNEY INTERCITY, STATE ROUTE, CHARGE PER PERSON

YoY % = 5.96 MoM % = 1.51



AIR FARE CHARGE FOR SPECIFIED ROUTES SINGLE JOURNEY

YoY % = 12.07 MoM % = 0.54



JOURNEY BY MOTORCYCLE (OKADA) PER DROP

YoY % = 60.50 MoM % = 2.70



WATER TRANSPORT: WATER WAY PASSENGER TRANSPORTATION

YoY % = 52.22 MoM % = -0.03

Average Transport Fare by Categories -Adamawa State



JANUARY 2021



BUS JOURNEY WITHIN CITY, PER DROP CONSTANT ROUTE

N352.08



BUS JOURNEY INTERCITY, STATE ROUTE, CHARGE PER PERSON

N2976.31



AIR FARE CHARGE FOR SPECIFIED ROUTES SINGLE JOURNEY

N36400.00



JOURNEY BY MOTORCYCLE (OKADA) PER DROP

N84.22



WATER TRANSPORT: WATER WAY PASSENGER TRANSPORTATION

N700.00

DECEMBER 2020



BUS JOURNEY WITHIN CITY, PER DROP CONSTANT ROUTE

N348.43



BUS JOURNEY INTERCITY, STATE ROUTE, CHARGE PER PERSON

N2920.14



AIR FARE CHARGE FOR SPECIFIED ROUTES SINGLE JOURNEY

N36250.00



JOURNEY BY MOTORCYCLE (OKADA) PER DROP

N80.40



WATER TRANSPORT: WATER WAY PASSENGER TRANSPORTATION

N687.00

YoY % & MoM %



BUS JOURNEY WITHIN CITY, PER DROP CONSTANT ROUTE

YoY % = 49.82 MoM % = 1.05



BUS JOURNEY INTERCITY, STATE ROUTE, CHARGE PER PERSON

YoY % = 16.86 MoM % = 1.92



AIR FARE CHARGE FOR SPECIFIED ROUTES SINGLE JOURNEY

YoY % = 8.33 MoM % = 0.41



JOURNEY BY MOTORCYCLE (OKADA) PER DROP

YoY % = 33.68 MoM % = 4.75



WATER TRANSPORT: WATER WAY PASSENGER TRANSPORTATION

YoY % = 45.83 MoM % = 1.89

Average Transport Fare by Categories -Akwa Ibom State



JANUARY 2021



BUS JOURNEY WITHIN CITY, PER DROP CONSTANT ROUTE

N372.06



BUS JOURNEY INTERCITY, STATE ROUTE, CHARGE PER PERSON

N1764.97



AIR FARE CHARGE FOR SPECIFIED ROUTES SINGLE JOURNEY

N32450.00



JOURNEY BY MOTORCYCLE (OKADA) PER DROP

N181.24



WATER TRANSPORT: WATER WAY PASSENGER TRANSPORTATION

N1050.31

DECEMBER 2020



BUS JOURNEY WITHIN CITY, PER DROP CONSTANT ROUTE

N365.20



BUS JOURNEY INTERCITY, STATE ROUTE, CHARGE PER PERSON

N1700.54



AIR FARE CHARGE FOR SPECIFIED ROUTES SINGLE JOURNEY

N32600.00



JOURNEY BY MOTORCYCLE (OKADA) PER DROP

N176.80



WATER TRANSPORT: WATER WAY PASSENGER TRANSPORTATION

N1100.00

YoY % & MoM %



BUS JOURNEY WITHIN CITY, PER DROP CONSTANT ROUTE

YoY % = 58.32 MoM % = 1.88



BUS JOURNEY INTERCITY, STATE ROUTE, CHARGE PER PERSON

YoY % = 30.26 MoM % = 3.79



AIR FARE CHARGE FOR SPECIFIED ROUTES SINGLE JOURNEY

YoY % = 17.15 MoM % = -0.46



JOURNEY BY MOTORCYCLE (OKADA) PER DROP

YoY % = 81.24 MoM % = 2.51



WATER TRANSPORT: WATER WAY PASSENGER TRANSPORTATION

YoY % = 28.09 MoM % = -4.52

Average Transport Fare by Categories -Anambra State



JANUARY 2021



BUS JOURNEY WITHIN CITY, PER DROP CONSTANT ROUTE

N250.87



BUS JOURNEY INTERCITY, STATE ROUTE, CHARGE PER PERSON

N2210.55



AIR FARE CHARGE FOR SPECIFIED ROUTES SINGLE JOURNEY

N38600.00



JOURNEY BY MOTORCYCLE (OKADA) PER DROP

N187.41



WATER TRANSPORT: WATER WAY PASSENGER TRANSPORTATION

N630.90

DECEMBER 2020



BUS JOURNEY WITHIN CITY, PER DROP CONSTANT ROUTE

N242.23



BUS JOURNEY INTERCITY, STATE ROUTE, CHARGE PER PERSON

N2150.39



AIR FARE CHARGE FOR SPECIFIED ROUTES SINGLE JOURNEY

N38700.00



JOURNEY BY MOTORCYCLE (OKADA) PER DROP

N180.14



WATER TRANSPORT: WATER WAY PASSENGER TRANSPORTATION

N650.70

YoY % & MoM %



BUS JOURNEY WITHIN CITY, PER DROP CONSTANT ROUTE

YoY % = 69.51 MoM % = 3.57



BUS JOURNEY INTERCITY, STATE ROUTE, CHARGE PER PERSON

YoY % = 51.41 MoM % = 2.80



AIR FARE CHARGE FOR SPECIFIED ROUTES SINGLE JOURNEY

YoY % = 14.54 MoM % = -0.26



JOURNEY BY MOTORCYCLE (OKADA) PER DROP

YoY % = 87.41 MoM % = 4.04



WATER TRANSPORT: WATER WAY PASSENGER TRANSPORTATION

YoY % = 59.72 MoM % = -3.04

Average Transport Fare by Categories -Bauchi State



JANUARY 2021



BUS JOURNEY WITHIN CITY, PER DROP CONSTANT ROUTE

N522.75



BUS JOURNEY INTERCITY, STATE ROUTE, CHARGE PER PERSON

N1640.20



AIR FARE CHARGE FOR SPECIFIED ROUTES SINGLE JOURNEY

N38400.00



JOURNEY BY MOTORCYCLE (OKADA) PER DROP

N182.45



WATER TRANSPORT: WATER WAY PASSENGER TRANSPORTATION

N700.00

DECEMBER 2020



BUS JOURNEY WITHIN CITY, PER DROP CONSTANT ROUTE

N526.30



BUS JOURNEY INTERCITY, STATE ROUTE, CHARGE PER PERSON

N1600.70



AIR FARE CHARGE FOR SPECIFIED ROUTES SINGLE JOURNEY

N38350.00



JOURNEY BY MOTORCYCLE (OKADA) PER DROP

N178.24



WATER TRANSPORT: WATER WAY PASSENGER TRANSPORTATION

N700.88

YoY % & MoM %



BUS JOURNEY WITHIN CITY, PER DROP CONSTANT ROUTE

YoY % = 397.86 MoM % = -0.67



BUS JOURNEY INTERCITY, STATE ROUTE, CHARGE PER PERSON

YoY % = 69.97 MoM % = 2.47



AIR FARE CHARGE FOR SPECIFIED ROUTES SINGLE JOURNEY

YoY % = 18.15 MoM % = 0.13



JOURNEY BY MOTORCYCLE (OKADA) PER DROP

YoY % = 86.17 MoM % = 2.36



WATER TRANSPORT: WATER WAY PASSENGER TRANSPORTATION

YoY % = 55.56 MoM % = -0.13

Average Transport Fare by Categories -Bayelsa State



JANUARY 2021



BUS JOURNEY WITHIN CITY, PER DROP CONSTANT ROUTE

N332.75



BUS JOURNEY INTERCITY, STATE ROUTE, CHARGE PER PERSON

N1600.45



AIR FARE CHARGE FOR SPECIFIED ROUTES SINGLE JOURNEY

N38200.00



JOURNEY BY MOTORCYCLE (OKADA) PER DROP

N357.26



WATER TRANSPORT: WATER WAY PASSENGER TRANSPORTATION

N2200.1

DECEMBER 2020



BUS JOURNEY WITHIN CITY, PER DROP CONSTANT ROUTE

N337.49



BUS JOURNEY INTERCITY, STATE ROUTE, CHARGE PER PERSON

N1550.73



AIR FARE CHARGE FOR SPECIFIED ROUTES SINGLE JOURNEY

N38000.00



JOURNEY BY MOTORCYCLE (OKADA) PER DROP

N350.71



WATER TRANSPORT: WATER WAY PASSENGER TRANSPORTATION

N2240.00

YoY % & MoM %



BUS JOURNEY WITHIN CITY, PER DROP CONSTANT ROUTE

YoY % = 51.25 MoM % = -1.40



BUS JOURNEY INTERCITY, STATE ROUTE, CHARGE PER PERSON

YoY % = 60.05 MoM % = 3.21



AIR FARE CHARGE FOR SPECIFIED ROUTES SINGLE JOURNEY

YoY % = 18.08 MoM % = 0.53



JOURNEY BY MOTORCYCLE (OKADA) PER DROP

YoY % = 88.03 MoM % = 1.87



WATER TRANSPORT: WATER WAY PASSENGER TRANSPORTATION

YoY % = 18.92 MoM % = -1.78

Average Transport Fare by Categories

-Benue State



JANUARY 2021



BUS JOURNEY WITHIN CITY, PER DROP CONSTANT ROUTE

N270.23



BUS JOURNEY INTERCITY, STATE ROUTE, CHARGE PER PERSON

N2250.87



AIR FARE CHARGE FOR SPECIFIED ROUTES SINGLE JOURNEY

N35500.00



JOURNEY BY MOTORCYCLE (OKADA) PER DROP

N350.40



WATER TRANSPORT: WATER WAY PASSENGER TRANSPORTATION

N670.48

DECEMBER 2020



BUS JOURNEY WITHIN CITY, PER DROP CONSTANT ROUTE

N275.45



BUS JOURNEY INTERCITY, STATE ROUTE, CHARGE PER PERSON

N2300.21



AIR FARE CHARGE FOR SPECIFIED ROUTES SINGLE JOURNEY

N35400.00



JOURNEY BY MOTORCYCLE (OKADA) PER DROP

N334.25



WATER TRANSPORT: WATER WAY PASSENGER TRANSPORTATION

N687.00

YoY % & MoM %



BUS JOURNEY WITHIN CITY, PER DROP CONSTANT ROUTE

YoY % = 51.81 MoM % = -1.90



BUS JOURNEY INTERCITY, STATE ROUTE, CHARGE PER PERSON

YoY % = 5.18 MoM % = -2.15



AIR FARE CHARGE FOR SPECIFIED ROUTES SINGLE JOURNEY

YoY % = 9.70 MoM % = 0.28



JOURNEY BY MOTORCYCLE (OKADA) PER DROP

YoY % = 236.92 MoM % = 4.83



WATER TRANSPORT: WATER WAY PASSENGER TRANSPORTATION

YoY % = 39.68 MoM % = -2.40

Average Transport Fare by Categories -Borno State



JANUARY 2021



BUS JOURNEY WITHIN CITY, PER DROP CONSTANT ROUTE

N240.79



BUS JOURNEY INTERCITY, STATE ROUTE, CHARGE PER PERSON

N3000.00



AIR FARE CHARGE FOR SPECIFIED ROUTES SINGLE JOURNEY

N37450.00



JOURNEY BY MOTORCYCLE (OKADA) PER DROP

N254.88



WATER TRANSPORT: WATER WAY PASSENGER TRANSPORTATION

N245.10

DECEMBER 2020



BUS JOURNEY WITHIN CITY, PER DROP CONSTANT ROUTE

N243.12



BUS JOURNEY INTERCITY, STATE ROUTE, CHARGE PER PERSON

N2940.30



AIR FARE CHARGE FOR SPECIFIED ROUTES SINGLE JOURNEY

N38000.00



JOURNEY BY MOTORCYCLE (OKADA) PER DROP

N250.48



WATER TRANSPORT: WATER WAY PASSENGER TRANSPORTATION

N240.73

YoY % & MoM %



BUS JOURNEY WITHIN CITY, PER DROP CONSTANT ROUTE

YoY % = 42.48 MoM % = -0.96



BUS JOURNEY INTERCITY, STATE ROUTE, CHARGE PER PERSON

YoY % = 20.00 MoM % = 2.03



AIR FARE CHARGE FOR SPECIFIED ROUTES SINGLE JOURNEY

YoY % = 19.27 MoM % = -1.45



JOURNEY BY MOTORCYCLE (OKADA) PER DROP

YoY % = 136.00 MoM % = 1.76



WATER TRANSPORT: WATER WAY PASSENGER TRANSPORTATION

YoY % = 81.56 MoM % = 1.82

Average Transport Fare by Categories -Cross river State



JANUARY 2021



BUS JOURNEY WITHIN CITY, PER DROP CONSTANT ROUTE

N452.10



BUS JOURNEY INTERCITY, STATE ROUTE, CHARGE PER PERSON

N1950.45



AIR FARE CHARGE FOR SPECIFIED ROUTES SINGLE JOURNEY

N38500.00



JOURNEY BY MOTORCYCLE (OKADA) PER DROP

N310.20



WATER TRANSPORT: WATER WAY PASSENGER TRANSPORTATION

N1464.27

DECEMBER 2020



BUS JOURNEY WITHIN CITY, PER DROP CONSTANT ROUTE

N458.07



BUS JOURNEY INTERCITY, STATE ROUTE, CHARGE PER PERSON

N1950.67



AIR FARE CHARGE FOR SPECIFIED ROUTES SINGLE JOURNEY

N38500.00



JOURNEY BY MOTORCYCLE (OKADA) PER DROP

N305.70



WATER TRANSPORT: WATER WAY PASSENGER TRANSPORTATION

N1435.20

YoY % & MoM %



BUS JOURNEY WITHIN CITY, PER DROP CONSTANT ROUTE

YoY % = 46.79 MoM % = -1.30



BUS JOURNEY INTERCITY, STATE ROUTE, CHARGE PER PERSON

YoY % = 40.32 MoM % = -0.01



AIR FARE CHARGE FOR SPECIFIED ROUTES SINGLE JOURNEY

YoY % = 21.45 MoM % = 0.00



JOURNEY BY MOTORCYCLE (OKADA) PER DROP

YoY % = 121.57 MoM % = 1.47



WATER TRANSPORT: WATER WAY PASSENGER TRANSPORTATION

YoY % = 50.96 MoM % = 2.03

Average Transport Fare by Categories -Delta State



JANUARY 2021



BUS JOURNEY WITHIN CITY, PER DROP CONSTANT ROUTE

N340.46



BUS JOURNEY INTERCITY, STATE ROUTE, CHARGE PER PERSON

N1900.55



AIR FARE CHARGE FOR SPECIFIED ROUTES SINGLE JOURNEY

N38400.00



JOURNEY BY MOTORCYCLE (OKADA) PER DROP

N200.25



WATER TRANSPORT: WATER WAY PASSENGER TRANSPORTATION

N2250.45

DECEMBER 2020



BUS JOURNEY WITHIN CITY, PER DROP CONSTANT ROUTE

N337.92



BUS JOURNEY INTERCITY, STATE ROUTE, CHARGE PER PERSON

N1925.48



AIR FARE CHARGE FOR SPECIFIED ROUTES SINGLE JOURNEY

N38000.00



JOURNEY BY MOTORCYCLE (OKADA) PER DROP

N198.82



WATER TRANSPORT: WATER WAY PASSENGER TRANSPORTATION

N2300.35

YoY % & MoM %



BUS JOURNEY WITHIN CITY, PER DROP CONSTANT ROUTE

YoY % = 106.34 MoM % = 0.75



BUS JOURNEY INTERCITY, STATE ROUTE, CHARGE PER PERSON

YoY % = 53.27 MoM % = -1.29



AIR FARE CHARGE FOR SPECIFIED ROUTES SINGLE JOURNEY

YoY % = 17.07 MoM % = 1.05



JOURNEY BY MOTORCYCLE (OKADA) PER DROP

YoY % = 125.00 MoM % = 0.72



WATER TRANSPORT: WATER WAY PASSENGER TRANSPORTATION

YoY % = 19.07 MoM % = -2.17

Average Transport Fare by Categories -Ebonyi State



JANUARY 2021



BUS JOURNEY WITHIN CITY, PER DROP CONSTANT ROUTE

N282.45



BUS JOURNEY INTERCITY, STATE ROUTE, CHARGE PER PERSON

N1750.67



AIR FARE CHARGE FOR SPECIFIED ROUTES SINGLE JOURNEY

N37800.00



JOURNEY BY MOTORCYCLE (OKADA) PER DROP

N305.21



WATER TRANSPORT: WATER WAY PASSENGER TRANSPORTATION

N400.00

DECEMBER 2020



BUS JOURNEY WITHIN CITY, PER DROP CONSTANT ROUTE

N290.34



BUS JOURNEY INTERCITY, STATE ROUTE, CHARGE PER PERSON

N1758.21



AIR FARE CHARGE FOR SPECIFIED ROUTES SINGLE JOURNEY

N37755.00



JOURNEY BY MOTORCYCLE (OKADA) PER DROP

N300.57



WATER TRANSPORT: WATER WAY PASSENGER TRANSPORTATION

N400.60

YoY % & MoM %



BUS JOURNEY WITHIN CITY, PER DROP CONSTANT ROUTE

YoY % = 45.59 MoM % = -2.72



BUS JOURNEY INTERCITY, STATE ROUTE, CHARGE PER PERSON

YoY % = 36.77 MoM % = -0.43



AIR FARE CHARGE FOR SPECIFIED ROUTES SINGLE JOURNEY

YoY % = 16.31 MoM % = 0.12



JOURNEY BY MOTORCYCLE (OKADA) PER DROP

YoY % = 64.09 MoM % = 1.54



WATER TRANSPORT: WATER WAY PASSENGER TRANSPORTATION

YoY % = 100.00 MoM % = -0.15

Average Transport Fare by Categories -Edo State



JANUARY 2021



BUS JOURNEY WITHIN CITY, PER DROP CONSTANT ROUTE

N380.94



BUS JOURNEY INTERCITY, STATE ROUTE, CHARGE PER PERSON

N1785.61



AIR FARE CHARGE FOR SPECIFIED ROUTES SINGLE JOURNEY

N37200.00



JOURNEY BY MOTORCYCLE (OKADA) PER DROP

N380.11



WATER TRANSPORT: WATER WAY PASSENGER TRANSPORTATION

N1330.00

DECEMBER 2020



BUS JOURNEY WITHIN CITY, PER DROP CONSTANT ROUTE

N385.67



BUS JOURNEY INTERCITY, STATE ROUTE, CHARGE PER PERSON

N1740.12



AIR FARE CHARGE FOR SPECIFIED ROUTES SINGLE JOURNEY

N37000.00



JOURNEY BY MOTORCYCLE (OKADA) PER DROP

N376.25



WATER TRANSPORT: WATER WAY PASSENGER TRANSPORTATION

N1300.60

YoY % & MoM %



BUS JOURNEY WITHIN CITY, PER DROP CONSTANT ROUTE

YoY % = 111.63 MoM % = -1.23



BUS JOURNEY INTERCITY, STATE ROUTE, CHARGE PER PERSON

YoY % = 50.05 MoM % = 2.61



AIR FARE CHARGE FOR SPECIFIED ROUTES SINGLE JOURNEY

YoY % = 17.72 MoM % = 0.54



JOURNEY BY MOTORCYCLE (OKADA) PER DROP

YoY % = 111.17 MoM % = 1.03



WATER TRANSPORT: WATER WAY PASSENGER TRANSPORTATION

YoY % = 47.78 MoM % = 2.26

Average Transport Fare by Categories -Ekiti State



JANUARY 2021



BUS JOURNEY WITHIN CITY, PER DROP CONSTANT ROUTE

N458.77



BUS JOURNEY INTERCITY, STATE ROUTE, CHARGE PER PERSON

N2985.22



AIR FARE CHARGE FOR SPECIFIED ROUTES SINGLE JOURNEY

N35600.00



JOURNEY BY MOTORCYCLE (OKADA) PER DROP

N240.12



WATER TRANSPORT: WATER WAY PASSENGER TRANSPORTATION

N620.55

DECEMBER 2020



BUS JOURNEY WITHIN CITY, PER DROP CONSTANT ROUTE

N452.36



BUS JOURNEY INTERCITY, STATE ROUTE, CHARGE PER PERSON

N2976.12



AIR FARE CHARGE FOR SPECIFIED ROUTES SINGLE JOURNEY

N35680.00



JOURNEY BY MOTORCYCLE (OKADA) PER DROP

N235.11



WATER TRANSPORT: WATER WAY PASSENGER TRANSPORTATION

N622.05

YoY % & MoM %



BUS JOURNEY WITHIN CITY, PER DROP CONSTANT ROUTE

YoY % = 91.15 MoM % = 1.42



BUS JOURNEY INTERCITY, STATE ROUTE, CHARGE PER PERSON

YoY % = 29.79 MoM % = 0.31



AIR FARE CHARGE FOR SPECIFIED ROUTES SINGLE JOURNEY

YoY % = 25.35 MoM % = -0.22



JOURNEY BY MOTORCYCLE (OKADA) PER DROP

YoY % = 147.55 MoM % = 2.13



WATER TRANSPORT: WATER WAY PASSENGER TRANSPORTATION

YoY % = 37.90 MoM % = -0.24

Average Transport Fare by Categories

-Enugu State



JANUARY 2021



BUS JOURNEY WITHIN CITY, PER DROP CONSTANT ROUTE

N309.14



BUS JOURNEY INTERCITY, STATE ROUTE, CHARGE PER PERSON

N1687.45



AIR FARE CHARGE FOR SPECIFIED ROUTES SINGLE JOURNEY

N35800.00



JOURNEY BY MOTORCYCLE (OKADA) PER DROP

N290.25



WATER TRANSPORT: WATER WAY PASSENGER TRANSPORTATION

N785.43

DECEMBER 2020



BUS JOURNEY WITHIN CITY, PER DROP CONSTANT ROUTE

N300.29



BUS JOURNEY INTERCITY, STATE ROUTE, CHARGE PER PERSON

N1670.26



AIR FARE CHARGE FOR SPECIFIED ROUTES SINGLE JOURNEY

N37500.00



JOURNEY BY MOTORCYCLE (OKADA) PER DROP

N295.03



WATER TRANSPORT: WATER WAY PASSENGER TRANSPORTATION

N760.21

YoY % & MoM %



BUS JOURNEY WITHIN CITY, PER DROP CONSTANT ROUTE

YoY % = 81.85 MoM % = 2.95



BUS JOURNEY INTERCITY, STATE ROUTE, CHARGE PER PERSON

YoY % = 74.50 MoM % = 1.03



AIR FARE CHARGE FOR SPECIFIED ROUTES SINGLE JOURNEY

YoY % = 9.48 MoM % = -4.53



JOURNEY BY MOTORCYCLE (OKADA) PER DROP

YoY % = 79.17 MoM % = -1.62



WATER TRANSPORT: WATER WAY PASSENGER TRANSPORTATION

YoY % = 30.91 MoM % = 3.32

Average Transport Fare by Categories-Gombe State



JANUARY 2021



BUS JOURNEY WITHIN CITY, PER DROP CONSTANT ROUTE

N326.17



BUS JOURNEY INTERCITY, STATE ROUTE, CHARGE PER PERSON

N1972.59



AIR FARE CHARGE FOR SPECIFIED ROUTES SINGLE JOURNEY

N35000.00



JOURNEY BY MOTORCYCLE (OKADA) PER DROP

N200.39



WATER TRANSPORT: WATER WAY PASSENGER TRANSPORTATION

N290.77

DECEMBER 2020



BUS JOURNEY WITHIN CITY, PER DROP CONSTANT ROUTE

N310.24



BUS JOURNEY INTERCITY, STATE ROUTE, CHARGE PER PERSON

N1975.03



AIR FARE CHARGE FOR SPECIFIED ROUTES SINGLE JOURNEY

N34750.00



JOURNEY BY MOTORCYCLE (OKADA) PER DROP

N197.45



WATER TRANSPORT: WATER WAY PASSENGER TRANSPORTATION

N293.24

YoY % & MoM %



BUS JOURNEY WITHIN CITY, PER DROP CONSTANT ROUTE

YoY % = 103.86 MoM % = 5.13



BUS JOURNEY INTERCITY, STATE ROUTE, CHARGE PER PERSON

YoY % = 24.45 MoM % = -0.12



AIR FARE CHARGE FOR SPECIFIED ROUTES SINGLE JOURNEY

YoY % = 32.33 MoM % = 0.72



JOURNEY BY MOTORCYCLE (OKADA) PER DROP

YoY % = 110.94 MoM % = 1.49



WATER TRANSPORT: WATER WAY PASSENGER TRANSPORTATION

YoY % = 46.85 MoM % = -0.84

Average Transport Fare by Categories -Imo State



JANUARY 2021



BUS JOURNEY WITHIN CITY, PER DROP CONSTANT ROUTE

N361.09



BUS JOURNEY INTERCITY, STATE ROUTE, CHARGE PER PERSON

N2537.13



AIR FARE CHARGE FOR SPECIFIED ROUTES SINGLE JOURNEY

N37400.00



JOURNEY BY MOTORCYCLE (OKADA) PER DROP

N399.00



WATER TRANSPORT: WATER WAY PASSENGER TRANSPORTATION

N650.00

DECEMBER 2020



BUS JOURNEY WITHIN CITY, PER DROP CONSTANT ROUTE

N328.20



BUS JOURNEY INTERCITY, STATE ROUTE, CHARGE PER PERSON

N2500.31



AIR FARE CHARGE FOR SPECIFIED ROUTES SINGLE JOURNEY

N37500.00



JOURNEY BY MOTORCYCLE (OKADA) PER DROP

N397.42



WATER TRANSPORT: WATER WAY PASSENGER TRANSPORTATION

N650.10

YoY % & MoM %



BUS JOURNEY WITHIN CITY, PER DROP CONSTANT ROUTE

YoY % = 128.54 MoM % = 10.02



BUS JOURNEY INTERCITY, STATE ROUTE, CHARGE PER PERSON

YoY % = 60.58 MoM % = 1.47



AIR FARE CHARGE FOR SPECIFIED ROUTES SINGLE JOURNEY

YoY % = 14.90 MoM % = -0.27



JOURNEY BY MOTORCYCLE (OKADA) PER DROP

YoY % = 121.67 MoM % = 0.40



WATER TRANSPORT: WATER WAY PASSENGER TRANSPORTATION

YoY % = 30.00 MoM % = -0.02

Average Transport Fare by Categories -Jigawa State



JANUARY 2021



BUS JOURNEY WITHIN CITY, PER DROP CONSTANT ROUTE

N360.22



BUS JOURNEY INTERCITY, STATE ROUTE, CHARGE PER PERSON

N2100.08



AIR FARE CHARGE FOR SPECIFIED ROUTES SINGLE JOURNEY

N38500.00



JOURNEY BY MOTORCYCLE (OKADA) PER DROP

N197.45



WATER TRANSPORT: WATER WAY PASSENGER TRANSPORTATION

N800.00

DECEMBER 2020



BUS JOURNEY WITHIN CITY, PER DROP CONSTANT ROUTE

N355.21



BUS JOURNEY INTERCITY, STATE ROUTE, CHARGE PER PERSON

N2050.30



AIR FARE CHARGE FOR SPECIFIED ROUTES SINGLE JOURNEY

N38400.00



JOURNEY BY MOTORCYCLE (OKADA) PER DROP

N190.10



WATER TRANSPORT: WATER WAY PASSENGER TRANSPORTATION

N825.06

YoY % & MoM %



BUS JOURNEY WITHIN CITY, PER DROP CONSTANT ROUTE

YoY % = 125.14 MoM % = 1.41



BUS JOURNEY INTERCITY, STATE ROUTE, CHARGE PER PERSON

YoY % = 50.01 MoM % = 2.43



AIR FARE CHARGE FOR SPECIFIED ROUTES SINGLE JOURNEY

YoY % = 8.82 MoM % = 0.26



JOURNEY BY MOTORCYCLE (OKADA) PER DROP

YoY % = 182.07 MoM % = 3.87



WATER TRANSPORT: WATER WAY PASSENGER TRANSPORTATION

YoY % = 60.00 MoM % = -3.04

Average Transport Fare by Categories -Kaduna State



JANUARY 2021



BUS JOURNEY WITHIN CITY, PER DROP CONSTANT ROUTE

N348.91



BUS JOURNEY INTERCITY, STATE ROUTE, CHARGE PER PERSON

N2350.30



AIR FARE CHARGE FOR SPECIFIED ROUTES SINGLE JOURNEY

N37495.00



JOURNEY BY MOTORCYCLE (OKADA) PER DROP

N165.47



WATER TRANSPORT: WATER WAY PASSENGER TRANSPORTATION

N486.32

DECEMBER 2020



BUS JOURNEY WITHIN CITY, PER DROP CONSTANT ROUTE

N350.87



BUS JOURNEY INTERCITY, STATE ROUTE, CHARGE PER PERSON

N2300.93



AIR FARE CHARGE FOR SPECIFIED ROUTES SINGLE JOURNEY

N37450.00



JOURNEY BY MOTORCYCLE (OKADA) PER DROP

N170.60



WATER TRANSPORT: WATER WAY PASSENGER TRANSPORTATION

N450.10

YoY % & MoM %



BUS JOURNEY WITHIN CITY, PER DROP CONSTANT ROUTE

YoY % = 79.85 MoM % = -0.56



BUS JOURNEY INTERCITY, STATE ROUTE, CHARGE PER PERSON

YoY % = 71.55 MoM % = 2.15



AIR FARE CHARGE FOR SPECIFIED ROUTES SINGLE JOURNEY

YoY % = 15.37 MoM % = 0.12



JOURNEY BY MOTORCYCLE (OKADA) PER DROP

YoY % = 76.03 MoM % = -3.01



WATER TRANSPORT: WATER WAY PASSENGER TRANSPORTATION

YoY % = 62.11 MoM % = 8.05

Average Transport Fare by Categories -Kano State



JANUARY 2021



BUS JOURNEY WITHIN CITY, PER DROP CONSTANT ROUTE

N400.15



BUS JOURNEY INTERCITY, STATE ROUTE, CHARGE PER PERSON

N1914.12



AIR FARE CHARGE FOR SPECIFIED ROUTES SINGLE JOURNEY

N35500.00



JOURNEY BY MOTORCYCLE (OKADA) PER DROP

N239.25



WATER TRANSPORT: WATER WAY PASSENGER TRANSPORTATION

N515.20

DECEMBER 2020



BUS JOURNEY WITHIN CITY, PER DROP CONSTANT ROUTE

N389.74



BUS JOURNEY INTERCITY, STATE ROUTE, CHARGE PER PERSON

N1876.33



AIR FARE CHARGE FOR SPECIFIED ROUTES SINGLE JOURNEY

N35600.00



JOURNEY BY MOTORCYCLE (OKADA) PER DROP

N235.55



WATER TRANSPORT: WATER WAY PASSENGER TRANSPORTATION

N520.10

YoY % & MoM %



BUS JOURNEY WITHIN CITY, PER DROP CONSTANT ROUTE

YoY % = 103.12 MoM % = 2.67



BUS JOURNEY INTERCITY, STATE ROUTE, CHARGE PER PERSON

YoY % = 65.01 MoM % = 2.01



AIR FARE CHARGE FOR SPECIFIED ROUTES SINGLE JOURNEY

YoY % = 39.43 MoM % = -0.28



JOURNEY BY MOTORCYCLE (OKADA) PER DROP

YoY % = 165.83 MoM % = 1.57



WATER TRANSPORT: WATER WAY PASSENGER TRANSPORTATION

YoY % = 43.11 MoM % = -0.94

Average Transport Fare by Categories -Katsina State



JANUARY 2021



BUS JOURNEY WITHIN CITY, PER DROP CONSTANT ROUTE

N348.22



BUS JOURNEY INTERCITY, STATE ROUTE, CHARGE PER PERSON

N2924.31



AIR FARE CHARGE FOR SPECIFIED ROUTES SINGLE JOURNEY

N35000.00



JOURNEY BY MOTORCYCLE (OKADA) PER DROP

N134.90



WATER TRANSPORT: WATER WAY PASSENGER TRANSPORTATION

N700.00

DECEMBER 2020



BUS JOURNEY WITHIN CITY, PER DROP CONSTANT ROUTE

N340.23



BUS JOURNEY INTERCITY, STATE ROUTE, CHARGE PER PERSON

N2900.40



AIR FARE CHARGE FOR SPECIFIED ROUTES SINGLE JOURNEY

N35500.00



JOURNEY BY MOTORCYCLE (OKADA) PER DROP

N130.25



WATER TRANSPORT: WATER WAY PASSENGER TRANSPORTATION

N680.17

YoY % & MoM %



BUS JOURNEY WITHIN CITY, PER DROP CONSTANT ROUTE

YoY % = 69.86 MoM % = 2.35



BUS JOURNEY INTERCITY, STATE ROUTE, CHARGE PER PERSON

YoY % = 59.80 MoM % = 0.82



AIR FARE CHARGE FOR SPECIFIED ROUTES SINGLE JOURNEY

YoY % = 41.93 MoM % = -1.41



JOURNEY BY MOTORCYCLE (OKADA) PER DROP

YoY % = 95.51 MoM % = 3.57



WATER TRANSPORT: WATER WAY PASSENGER TRANSPORTATION

YoY % = 62.79 MoM % = 2.92

Average Transport Fare by Categories -Kebbi State



JANUARY 2021



BUS JOURNEY WITHIN CITY, PER DROP CONSTANT ROUTE

N267.29



BUS JOURNEY INTERCITY, STATE ROUTE, CHARGE PER PERSON

N2357.10



AIR FARE CHARGE FOR SPECIFIED ROUTES SINGLE JOURNEY

N35200.00



JOURNEY BY MOTORCYCLE (OKADA) PER DROP

N152.05



WATER TRANSPORT: WATER WAY PASSENGER TRANSPORTATION

N340.00

DECEMBER 2020



BUS JOURNEY WITHIN CITY, PER DROP CONSTANT ROUTE

N250.15



BUS JOURNEY INTERCITY, STATE ROUTE, CHARGE PER PERSON

N2350.22



AIR FARE CHARGE FOR SPECIFIED ROUTES SINGLE JOURNEY

N35000.00



JOURNEY BY MOTORCYCLE (OKADA) PER DROP

N146.25



WATER TRANSPORT: WATER WAY PASSENGER TRANSPORTATION

N349.64

YoY % & MoM %



BUS JOURNEY WITHIN CITY, PER DROP CONSTANT ROUTE

YoY % = 2.80 MoM % = 6.85



BUS JOURNEY INTERCITY, STATE ROUTE, CHARGE PER PERSON

YoY % = 33.17 MoM % = 0.29



AIR FARE CHARGE FOR SPECIFIED ROUTES SINGLE JOURNEY

YoY % = 8.64 MoM % = 0.57



JOURNEY BY MOTORCYCLE (OKADA) PER DROP

YoY % = 117.21 MoM % = 3.97



WATER TRANSPORT: WATER WAY PASSENGER TRANSPORTATION

YoY % = 54.55 MoM % = -2.76

Average Transport Fare by Categories -Kogi State



JANUARY 2021



BUS JOURNEY WITHIN CITY, PER DROP CONSTANT ROUTE

N355.90



BUS JOURNEY INTERCITY, STATE ROUTE, CHARGE PER PERSON

N2972.55



AIR FARE CHARGE FOR SPECIFIED ROUTES SINGLE JOURNEY

N35450.00



JOURNEY BY MOTORCYCLE (OKADA) PER DROP

N399.74



WATER TRANSPORT: WATER WAY PASSENGER TRANSPORTATION

N800.00

DECEMBER 2020



BUS JOURNEY WITHIN CITY, PER DROP CONSTANT ROUTE

N353.28



BUS JOURNEY INTERCITY, STATE ROUTE, CHARGE PER PERSON

N2958.73



AIR FARE CHARGE FOR SPECIFIED ROUTES SINGLE JOURNEY

N35400.00



JOURNEY BY MOTORCYCLE (OKADA) PER DROP

N396.37



WATER TRANSPORT: WATER WAY PASSENGER TRANSPORTATION

N800.07

YoY % & MoM %



BUS JOURNEY WITHIN CITY, PER DROP CONSTANT ROUTE

YoY % = 42.36 MoM % = 0.74



BUS JOURNEY INTERCITY, STATE ROUTE, CHARGE PER PERSON

YoY % = 45.00 MoM % = 0.47



AIR FARE CHARGE FOR SPECIFIED ROUTES SINGLE JOURNEY

YoY % = 12.90 MoM % = 0.14



JOURNEY BY MOTORCYCLE (OKADA) PER DROP

YoY % = 73.80 MoM % = 0.85



WATER TRANSPORT: WATER WAY PASSENGER TRANSPORTATION

YoY % = 48.15 MoM % = -0.01

Average Transport Fare by Categories -Kwara State



JANUARY 2021



BUS JOURNEY WITHIN CITY, PER DROP CONSTANT ROUTE

N276.22



BUS JOURNEY INTERCITY, STATE ROUTE, CHARGE PER PERSON

N2400.90



AIR FARE CHARGE FOR SPECIFIED ROUTES SINGLE JOURNEY

N36000.00



JOURNEY BY MOTORCYCLE (OKADA) PER DROP

N390.11



WATER TRANSPORT: WATER WAY PASSENGER TRANSPORTATION

N865.05

DECEMBER 2020



BUS JOURNEY WITHIN CITY, PER DROP CONSTANT ROUTE

N270.22



BUS JOURNEY INTERCITY, STATE ROUTE, CHARGE PER PERSON

N2300.45



AIR FARE CHARGE FOR SPECIFIED ROUTES SINGLE JOURNEY

N35650.00



JOURNEY BY MOTORCYCLE (OKADA) PER DROP

N393.24



WATER TRANSPORT: WATER WAY PASSENGER TRANSPORTATION

N900.10

YoY % & MoM %



BUS JOURNEY WITHIN CITY, PER DROP CONSTANT ROUTE

YoY % = 75.94 MoM % = 2.22



BUS JOURNEY INTERCITY, STATE ROUTE, CHARGE PER PERSON

YoY % = 29.78 MoM % = 4.37



AIR FARE CHARGE FOR SPECIFIED ROUTES SINGLE JOURNEY

YoY % = 1.98 MoM % = 0.98



JOURNEY BY MOTORCYCLE (OKADA) PER DROP

YoY % = 114.35 MoM % = -0.80



WATER TRANSPORT: WATER WAY PASSENGER TRANSPORTATION

YoY % = 36.23 MoM % = -3.89

Average Transport Fare by Categories -Lagos State



JANUARY 2021



BUS JOURNEY WITHIN CITY, PER DROP CONSTANT ROUTE

N428.73



BUS JOURNEY INTERCITY, STATE ROUTE, CHARGE PER PERSON

N3300.23



AIR FARE CHARGE FOR SPECIFIED ROUTES SINGLE JOURNEY

N38500.00



JOURNEY BY MOTORCYCLE (OKADA) PER DROP

N390.70



WATER TRANSPORT: WATER WAY PASSENGER TRANSPORTATION

N800.00

DECEMBER 2020



BUS JOURNEY WITHIN CITY, PER DROP CONSTANT ROUTE

N420.87



BUS JOURNEY INTERCITY, STATE ROUTE, CHARGE PER PERSON

N3250.60



AIR FARE CHARGE FOR SPECIFIED ROUTES SINGLE JOURNEY

N38550.00



JOURNEY BY MOTORCYCLE (OKADA) PER DROP

N386.90



WATER TRANSPORT: WATER WAY PASSENGER TRANSPORTATION

N799.55

YoY % & MoM %



BUS JOURNEY WITHIN CITY, PER DROP CONSTANT ROUTE

YoY % = 56.47 MoM % = 1.87



BUS JOURNEY INTERCITY, STATE ROUTE, CHARGE PER PERSON

YoY % = 43.49 MoM % = 1.53



AIR FARE CHARGE FOR SPECIFIED ROUTES SINGLE JOURNEY

YoY % = 14.93 MoM % = -0.13



JOURNEY BY MOTORCYCLE (OKADA) PER DROP

YoY % = 95.35 MoM % = 0.98



WATER TRANSPORT: WATER WAY PASSENGER TRANSPORTATION

YoY % = 77.78 MoM % = 0.06

Average Transport Fare by Categories -Nasarawa State



JANUARY 2021



BUS JOURNEY WITHIN CITY, PER DROP CONSTANT ROUTE

N450.09



BUS JOURNEY INTERCITY, STATE ROUTE, CHARGE PER PERSON

N2341.20



AIR FARE CHARGE FOR SPECIFIED ROUTES SINGLE JOURNEY

N35500.00



JOURNEY BY MOTORCYCLE (OKADA) PER DROP

N260.75



WATER TRANSPORT: WATER WAY PASSENGER TRANSPORTATION

N620.50

DECEMBER 2020



BUS JOURNEY WITHIN CITY, PER DROP CONSTANT ROUTE

N450.22



BUS JOURNEY INTERCITY, STATE ROUTE, CHARGE PER PERSON

N2250.60



AIR FARE CHARGE FOR SPECIFIED ROUTES SINGLE JOURNEY

N35500.00



JOURNEY BY MOTORCYCLE (OKADA) PER DROP

N250.14



WATER TRANSPORT: WATER WAY PASSENGER TRANSPORTATION

N635.34

YoY % & MoM %



BUS JOURNEY WITHIN CITY, PER DROP CONSTANT ROUTE

YoY % = 74.45 MoM % = -0.03



BUS JOURNEY INTERCITY, STATE ROUTE, CHARGE PER PERSON

YoY % = 46.42 MoM % = 4.03



AIR FARE CHARGE FOR SPECIFIED ROUTES SINGLE JOURNEY

YoY % = 38.35 MoM % = 0.00



JOURNEY BY MOTORCYCLE (OKADA) PER DROP

YoY % = 86.25 MoM % = 4.24



WATER TRANSPORT: WATER WAY PASSENGER TRANSPORTATION

YoY % = 55.13 MoM % = -2.34

Average Transport Fare by Categories-Niger State



JANUARY 2021



BUS JOURNEY WITHIN CITY, PER DROP CONSTANT ROUTE

N390.21



BUS JOURNEY INTERCITY, STATE ROUTE, CHARGE PER PERSON

N2100.30



AIR FARE CHARGE FOR SPECIFIED ROUTES SINGLE JOURNEY

N36750.00



JOURNEY BY MOTORCYCLE (OKADA) PER DROP

N158.22



WATER TRANSPORT: WATER WAY PASSENGER TRANSPORTATION

N350.00

DECEMBER 2020



BUS JOURNEY WITHIN CITY, PER DROP CONSTANT ROUTE

N386.29



BUS JOURNEY INTERCITY, STATE ROUTE, CHARGE PER PERSON

N2150.64



AIR FARE CHARGE FOR SPECIFIED ROUTES SINGLE JOURNEY

N36700.00



JOURNEY BY MOTORCYCLE (OKADA) PER DROP

N155.67



WATER TRANSPORT: WATER WAY PASSENGER TRANSPORTATION

N350.20

YoY % & MoM %



BUS JOURNEY WITHIN CITY, PER DROP CONSTANT ROUTE

YoY % = 129.54 MoM % = 1.01



BUS JOURNEY INTERCITY, STATE ROUTE, CHARGE PER PERSON

YoY % = 31.93 MoM % = -2.34



AIR FARE CHARGE FOR SPECIFIED ROUTES SINGLE JOURNEY

YoY % = 16.67 MoM % = 0.14



JOURNEY BY MOTORCYCLE (OKADA) PER DROP

YoY % = 68.32 MoM % = 1.64



WATER TRANSPORT: WATER WAY PASSENGER TRANSPORTATION

YoY % = 59.09 MoM % = -0.06

Average Transport Fare by Categories -Ogun State



JANUARY 2021



BUS JOURNEY WITHIN CITY, PER DROP CONSTANT ROUTE

N360.55



BUS JOURNEY INTERCITY, STATE ROUTE, CHARGE PER PERSON

N2150.00



AIR FARE CHARGE FOR SPECIFIED ROUTES SINGLE JOURNEY

N35700.00



JOURNEY BY MOTORCYCLE (OKADA) PER DROP

N180.10



WATER TRANSPORT: WATER WAY PASSENGER TRANSPORTATION

N990.00

DECEMBER 2020



BUS JOURNEY WITHIN CITY, PER DROP CONSTANT ROUTE

N350.08



BUS JOURNEY INTERCITY, STATE ROUTE, CHARGE PER PERSON

N2060.70



AIR FARE CHARGE FOR SPECIFIED ROUTES SINGLE JOURNEY

N35850.00



JOURNEY BY MOTORCYCLE (OKADA) PER DROP

N178.07



WATER TRANSPORT: WATER WAY PASSENGER TRANSPORTATION

N994.30

YoY % & MoM %



BUS JOURNEY WITHIN CITY, PER DROP CONSTANT ROUTE

YoY % = 112.09 MoM % = 2.99



BUS JOURNEY INTERCITY, STATE ROUTE, CHARGE PER PERSON

YoY % = 74.80 MoM % = 4.33



AIR FARE CHARGE FOR SPECIFIED ROUTES SINGLE JOURNEY

YoY % = 15.16 MoM % = -0.42



JOURNEY BY MOTORCYCLE (OKADA) PER DROP

YoY % = -9.95 MoM % = 1.14



WATER TRANSPORT: WATER WAY PASSENGER TRANSPORTATION

YoY % = 23.75 MoM % = -0.43

Average Transport Fare by Categories -Ondo State



JANUARY 2021



BUS JOURNEY WITHIN CITY, PER DROP CONSTANT ROUTE

N394.08



BUS JOURNEY INTERCITY, STATE ROUTE, CHARGE PER PERSON

N2694.16



AIR FARE CHARGE FOR SPECIFIED ROUTES SINGLE JOURNEY

N35460.00



JOURNEY BY MOTORCYCLE (OKADA) PER DROP

N380.00



WATER TRANSPORT: WATER WAY PASSENGER TRANSPORTATION

N800.00

DECEMBER 2020



BUS JOURNEY WITHIN CITY, PER DROP CONSTANT ROUTE

N387.92



BUS JOURNEY INTERCITY, STATE ROUTE, CHARGE PER PERSON

N2654.31



AIR FARE CHARGE FOR SPECIFIED ROUTES SINGLE JOURNEY

N35350.00



JOURNEY BY MOTORCYCLE (OKADA) PER DROP

N370.22



WATER TRANSPORT: WATER WAY PASSENGER TRANSPORTATION

N850.20

YoY % & MoM %



BUS JOURNEY WITHIN CITY, PER DROP CONSTANT ROUTE

YoY % = 116.53 MoM % = 1.59



BUS JOURNEY INTERCITY, STATE ROUTE, CHARGE PER PERSON

YoY % = 41.80 MoM % = 1.50



AIR FARE CHARGE FOR SPECIFIED ROUTES SINGLE JOURNEY

YoY % = 8.61 MoM % = 0.31



JOURNEY BY MOTORCYCLE (OKADA) PER DROP

YoY % = 100.00 MoM % = 2.64



WATER TRANSPORT: WATER WAY PASSENGER TRANSPORTATION

YoY % = 14.29 MoM % = -5.90

Average Transport Fare by Categories -Osun State



JANUARY 2021



BUS JOURNEY WITHIN CITY, PER DROP CONSTANT ROUTE

N317.25



BUS JOURNEY INTERCITY, STATE ROUTE, CHARGE PER PERSON

N1900.00



AIR FARE CHARGE FOR SPECIFIED ROUTES SINGLE JOURNEY

N35600.00



JOURNEY BY MOTORCYCLE (OKADA) PER DROP

N180.54



WATER TRANSPORT: WATER WAY PASSENGER TRANSPORTATION

N645.90

DECEMBER 2020



BUS JOURNEY WITHIN CITY, PER DROP CONSTANT ROUTE

N300.40



BUS JOURNEY INTERCITY, STATE ROUTE, CHARGE PER PERSON

N1920.79



AIR FARE CHARGE FOR SPECIFIED ROUTES SINGLE JOURNEY

N35400.00



JOURNEY BY MOTORCYCLE (OKADA) PER DROP

N290.10



WATER TRANSPORT: WATER WAY PASSENGER TRANSPORTATION

N650.14

YoY % & MoM %



BUS JOURNEY WITHIN CITY, PER DROP CONSTANT ROUTE

YoY % = 78.23 MoM % = 5.61



BUS JOURNEY INTERCITY, STATE ROUTE, CHARGE PER PERSON

YoY % = 58.33 MoM % = -1.08



AIR FARE CHARGE FOR SPECIFIED ROUTES SINGLE JOURNEY

YoY % = 38.58 MoM % = 0.56



JOURNEY BY MOTORCYCLE (OKADA) PER DROP

YoY % = 6.20 MoM % = -37.77



WATER TRANSPORT: WATER WAY PASSENGER TRANSPORTATION

YoY % = 34.00 MoM % = -0.65

Average Transport Fare by Categories -Oyo State



JANUARY 2021



BUS JOURNEY WITHIN CITY, PER DROP CONSTANT ROUTE

N189.46



BUS JOURNEY INTERCITY, STATE ROUTE, CHARGE PER PERSON

N2400.00



AIR FARE CHARGE FOR SPECIFIED ROUTES SINGLE JOURNEY

N35400.00



JOURNEY BY MOTORCYCLE (OKADA) PER DROP

N250.35



WATER TRANSPORT: WATER WAY PASSENGER TRANSPORTATION

N600.00

DECEMBER 2020



BUS JOURNEY WITHIN CITY, PER DROP CONSTANT ROUTE

N385.39



BUS JOURNEY INTERCITY, STATE ROUTE, CHARGE PER PERSON

N2395.13



AIR FARE CHARGE FOR SPECIFIED ROUTES SINGLE JOURNEY

N35350.00



JOURNEY BY MOTORCYCLE (OKADA) PER DROP

N245.10



WATER TRANSPORT: WATER WAY PASSENGER TRANSPORTATION

N600.00

YoY % & MoM %



BUS JOURNEY WITHIN CITY, PER DROP CONSTANT ROUTE

YoY % = -7.58 MoM % = -50.84



BUS JOURNEY INTERCITY, STATE ROUTE, CHARGE PER PERSON

YoY % = 50.00 MoM % = 0.20



AIR FARE CHARGE FOR SPECIFIED ROUTES SINGLE JOURNEY

YoY % = 37.74 MoM % = 0.14



JOURNEY BY MOTORCYCLE (OKADA) PER DROP

YoY % = 205.30 MoM % = 2.14



WATER TRANSPORT: WATER WAY PASSENGER TRANSPORTATION

YoY % = 26.05 MoM % = 0.00

Average Transport Fare by Categories -Plateau State



JANUARY 2021



BUS JOURNEY WITHIN CITY, PER DROP CONSTANT ROUTE

N400.25



BUS JOURNEY INTERCITY, STATE ROUTE, CHARGE PER PERSON

N3100.00



AIR FARE CHARGE FOR SPECIFIED ROUTES SINGLE JOURNEY

N36400.00



JOURNEY BY MOTORCYCLE (OKADA) PER DROP

N285.49



WATER TRANSPORT: WATER WAY PASSENGER TRANSPORTATION

N650.00

DECEMBER 2020



BUS JOURNEY WITHIN CITY, PER DROP CONSTANT ROUTE

N394.55



BUS JOURNEY INTERCITY, STATE ROUTE, CHARGE PER PERSON

N3070.20



AIR FARE CHARGE FOR SPECIFIED ROUTES SINGLE JOURNEY

N36500.00



JOURNEY BY MOTORCYCLE (OKADA) PER DROP

N300.05



WATER TRANSPORT: WATER WAY PASSENGER TRANSPORTATION

N640.20

YoY % & MoM %



BUS JOURNEY WITHIN CITY, PER DROP CONSTANT ROUTE

YoY % = 74.02 MoM % = 1.44



BUS JOURNEY INTERCITY, STATE ROUTE, CHARGE PER PERSON

YoY % = 34.78 MoM % = 0.97



AIR FARE CHARGE FOR SPECIFIED ROUTES SINGLE JOURNEY

YoY % = 30.61 MoM % = -0.27



JOURNEY BY MOTORCYCLE (OKADA) PER DROP

YoY % = 200.52 MoM % = -4.85



WATER TRANSPORT: WATER WAY PASSENGER TRANSPORTATION

YoY % = 75.68 MoM % = 1.53

Average Transport Fare by Categories -Rivers State



JANUARY 2021



BUS JOURNEY WITHIN CITY, PER DROP CONSTANT ROUTE

N255.10



BUS JOURNEY INTERCITY, STATE ROUTE, CHARGE PER PERSON

N2080.23



AIR FARE CHARGE FOR SPECIFIED ROUTES SINGLE JOURNEY

N38000.00



JOURNEY BY MOTORCYCLE (OKADA) PER DROP

N400.00



WATER TRANSPORT: WATER WAY PASSENGER TRANSPORTATION

N2280.00

DECEMBER 2020



BUS JOURNEY WITHIN CITY, PER DROP CONSTANT ROUTE

N245.30



BUS JOURNEY INTERCITY, STATE ROUTE, CHARGE PER PERSON

N2100.15



AIR FARE CHARGE FOR SPECIFIED ROUTES SINGLE JOURNEY

N38250.00



JOURNEY BY MOTORCYCLE (OKADA) PER DROP

N374.08



WATER TRANSPORT: WATER WAY PASSENGER TRANSPORTATION

N2200.00

YoY % & MoM %



BUS JOURNEY WITHIN CITY, PER DROP CONSTANT ROUTE

YoY % = 64.58 MoM % = 4.00



BUS JOURNEY INTERCITY, STATE ROUTE, CHARGE PER PERSON

YoY % = 27.23 MoM % = -0.95



AIR FARE CHARGE FOR SPECIFIED ROUTES SINGLE JOURNEY

YoY % = 7.04 MoM % = -0.65



JOURNEY BY MOTORCYCLE (OKADA) PER DROP

YoY % = 53.85 MoM % = 6.93



WATER TRANSPORT: WATER WAY PASSENGER TRANSPORTATION

YoY % = 26.67 MoM % = 3.64

Average Transport Fare by Categories -Sokoto State



JANUARY 2021



BUS JOURNEY WITHIN CITY, PER DROP CONSTANT ROUTE

N280.90



BUS JOURNEY INTERCITY, STATE ROUTE, CHARGE PER PERSON

N3300.00



AIR FARE CHARGE FOR SPECIFIED ROUTES SINGLE JOURNEY

N33700.00



JOURNEY BY MOTORCYCLE (OKADA) PER DROP

N160.50



WATER TRANSPORT: WATER WAY PASSENGER TRANSPORTATION

N680.12

DECEMBER 2020



BUS JOURNEY WITHIN CITY, PER DROP CONSTANT ROUTE

N300.00



BUS JOURNEY INTERCITY, STATE ROUTE, CHARGE PER PERSON

N3255.20



AIR FARE CHARGE FOR SPECIFIED ROUTES SINGLE JOURNEY

N33500.00



JOURNEY BY MOTORCYCLE (OKADA) PER DROP

N165.20



WATER TRANSPORT: WATER WAY PASSENGER TRANSPORTATION

N650.85

YoY % & MoM %



BUS JOURNEY WITHIN CITY, PER DROP CONSTANT ROUTE

YoY % = 89.80 MoM % = -6.37



BUS JOURNEY INTERCITY, STATE ROUTE, CHARGE PER PERSON

YoY % = 68.71 MoM % = 1.38



AIR FARE CHARGE FOR SPECIFIED ROUTES SINGLE JOURNEY

YoY % = 32.94 MoM % = 0.60



JOURNEY BY MOTORCYCLE (OKADA) PER DROP

YoY % = 65.46 MoM % = -2.85



WATER TRANSPORT: WATER WAY PASSENGER TRANSPORTATION

YoY % = 58.17 MoM % = 4.50

Average Transport Fare by Categories -Taraba State



JANUARY 2021



BUS JOURNEY WITHIN CITY, PER DROP CONSTANT ROUTE

N420.78



BUS JOURNEY INTERCITY, STATE ROUTE, CHARGE PER PERSON

N2300.10



AIR FARE CHARGE FOR SPECIFIED ROUTES SINGLE JOURNEY

N35500.00



JOURNEY BY MOTORCYCLE (OKADA) PER DROP

N400.80



WATER TRANSPORT: WATER WAY PASSENGER TRANSPORTATION

N360.00

DECEMBER 2020



BUS JOURNEY WITHIN CITY, PER DROP CONSTANT ROUTE

N400.15



BUS JOURNEY INTERCITY, STATE ROUTE, CHARGE PER PERSON

N2250.61



AIR FARE CHARGE FOR SPECIFIED ROUTES SINGLE JOURNEY

N35450.00



JOURNEY BY MOTORCYCLE (OKADA) PER DROP

N395.25



WATER TRANSPORT: WATER WAY PASSENGER TRANSPORTATION

N368.70

YoY % & MoM %



BUS JOURNEY WITHIN CITY, PER DROP CONSTANT ROUTE

YoY % = 71.75 MoM % = 5.16



BUS JOURNEY INTERCITY, STATE ROUTE, CHARGE PER PERSON

YoY % = 27.78 MoM % = 2.20



AIR FARE CHARGE FOR SPECIFIED ROUTES SINGLE JOURNEY

YoY % = 34.22 MoM % = 0.14



JOURNEY BY MOTORCYCLE (OKADA) PER DROP

YoY % = 110.95 MoM % = 1.40



WATER TRANSPORT: WATER WAY PASSENGER TRANSPORTATION

YoY % = 4.35 MoM % = -2.36

Average Transport Fare by Categories -Yobe State



JANUARY 2021



BUS JOURNEY WITHIN CITY, PER DROP CONSTANT ROUTE

N347.20



BUS JOURNEY INTERCITY, STATE ROUTE, CHARGE PER PERSON

N2000.60



AIR FARE CHARGE FOR SPECIFIED ROUTES SINGLE JOURNEY

N37200.00



JOURNEY BY MOTORCYCLE (OKADA) PER DROP

N400.15



WATER TRANSPORT: WATER WAY PASSENGER TRANSPORTATION

N500.00

DECEMBER 2020



BUS JOURNEY WITHIN CITY, PER DROP CONSTANT ROUTE

N350.55



BUS JOURNEY INTERCITY, STATE ROUTE, CHARGE PER PERSON

N1955.64



AIR FARE CHARGE FOR SPECIFIED ROUTES SINGLE JOURNEY

N37250.00



JOURNEY BY MOTORCYCLE (OKADA) PER DROP

N397.45



WATER TRANSPORT: WATER WAY PASSENGER TRANSPORTATION

N500.00

YoY % & MoM %



BUS JOURNEY WITHIN CITY, PER DROP CONSTANT ROUTE

YoY % = 117.00 MoM % = -0.96



BUS JOURNEY INTERCITY, STATE ROUTE, CHARGE PER PERSON

YoY % = 55.09 MoM % = 2.30



AIR FARE CHARGE FOR SPECIFIED ROUTES SINGLE JOURNEY

YoY % = 20.00 MoM % = -0.13



JOURNEY BY MOTORCYCLE (OKADA) PER DROP

YoY % = 122.31 MoM % = 0.68



WATER TRANSPORT: WATER WAY PASSENGER TRANSPORTATION

YoY % = 40.85 MoM % = 0.00

Average Transport Fare by Categories -Zamfara State



JANUARY 2021



BUS JOURNEY WITHIN CITY, PER DROP CONSTANT ROUTE

N600.00



BUS JOURNEY INTERCITY, STATE ROUTE, CHARGE PER PERSON

N1840.60



AIR FARE CHARGE FOR SPECIFIED ROUTES SINGLE JOURNEY

N36500.00



JOURNEY BY MOTORCYCLE (OKADA) PER DROP

N190.70



WATER TRANSPORT: WATER WAY PASSENGER TRANSPORTATION

N600.00

DECEMBER 2020



BUS JOURNEY WITHIN CITY, PER DROP CONSTANT ROUTE

N600.50



BUS JOURNEY INTERCITY, STATE ROUTE, CHARGE PER PERSON

N1800.00



AIR FARE CHARGE FOR SPECIFIED ROUTES SINGLE JOURNEY

N36350.00



JOURNEY BY MOTORCYCLE (OKADA) PER DROP

N195.02



WATER TRANSPORT: WATER WAY PASSENGER TRANSPORTATION

N550.40

YoY % & MoM %



BUS JOURNEY WITHIN CITY, PER DROP CONSTANT ROUTE

YoY % = 77.51 MoM % = -0.08



BUS JOURNEY INTERCITY, STATE ROUTE, CHARGE PER PERSON

YoY % = 47.25 MoM % = 2.26



AIR FARE CHARGE FOR SPECIFIED ROUTES SINGLE JOURNEY

YoY % = 12.36 MoM % = 0.41



JOURNEY BY MOTORCYCLE (OKADA) PER DROP

YoY % = 138.38 MoM % = -2.22



WATER TRANSPORT: WATER WAY PASSENGER TRANSPORTATION

YoY % = 71.43 MoM % = 9.01

METHODOLOGY

Field work is done solely by over 700 NBS Staff in all States of the federation supported by supervisors who are monitored by internal and external observers.

Prices are collected across all the 774 local governments across all States and the FCT from over 10,000 respondents and locations and reflect actual prices households state they actually bought those fuels together with the prices reportedly sold by the fuel suppliers.

The average of all these prices is then reported for each state and the average for the country is the average for the state.

NBS audit team subsequently conducts randomly selected verification of prices recorded.

ACKNOWLEDGEMENTS/CONTACTS

Acknowledgements

We acknowledge our technical partners, Proshare in the design, concept and production of this publication.



Contact Us

@nigerianstat

- **F** NBSNigeria
- www.nigerianstat.gov.ng

- Head Office Address
 Plot 762,Independence Avenue, Central
 Business District, FCT, Abuja Nigeria.
- +234 803 386 5388
- feedback@nigerianstat.gov.ng