

# **Transport Fare** Watch

(JULY 2020)

Report Date: August 2020

Data Source: National Bureau of Statistics (NBS)

### CONTENTS

Executive Summary	1
Average Transport Fare Across States	
-States Bus Journey Within City, Per Drop Constant Route	2
-States Bus Journey Intercity, State Route, Charge per person	3
-Air Fare Charge for Specified Routes Single Journey	• 4
-Journey by Motorcycle (Okada) Per Drop	5
-Waterway Passenger Transport	6
Average Transport Fare by Categories - All States	
Abia	7
Abuja	
Adamawa ·····	
Akwa Ibom · · · · · · · · · · · · · · · · · · ·	
Anambra · · · · · · · · · · · · · · · · · · ·	
Bauchi ·····	
Bayelsa ·····	
Benue	
Borno Cross River	
Cross River Delta	
Delta Ebonyi	
Edo	
Ekiti	
	20
Gombe	
Imo	
Jigawa	
Kaduna ·····	
Kano	26
Katsina ·····	27
Kebbi	· 28
Kogi	29
Kwara ·····	30
Lagos ·····	
Nassarawa ·····	
Niger ·····	33
Ogun	34
Ondo · · · · · · · · · · · · · · · · · · ·	
Osun	36
Oyo ······Plateau ······	37 38
Rivers	
Sokoto	
Taraba ·····	40
Yobe ·····	
Zamfara ·····	
Methodology	44
Acknowledgment and Contact	45

#### **EXECUTIVE SUMMARY**

The Transport fare Watch report for July 2020 covers the following categories namely bus journey within the city per drop constant route; bus journey intercity, state route, charge per person; air fare charge for specified routes single journey; journey by motorcycle (Okada) per drop; and water way passenger transport.

Average fare paid by commuters for bus journey within the city increased by 7.62% month-on-month and by 26.41% year-on-year to N247.46 in July 2020 from N229.94 in June 2020. States with highest bus journey fare within city were Zamfara (N500.40), Nassarawa (N358.20) and Cross River (N350.00) while States with lowest bus journey fare within city were Bauchi (N145.10), Rivers (N170.00) and Kebbi (N170.20).

Average fare paid by commuters for bus journey intercity increased by 4.09% month-on-month and by 17.24% year-on-year to N1,898.14 in July 2020 from N1,823.62 in June 2020. States with highest bus journey fare intercity were Abuja FCT (N4,190.00), Sokoto (N2,734.00) and Adamawa (N2,700.00) while States with lowest bus journey fare within city were Bauchi (N1,250.20), Enugu/Kano (N1,260.00) and Bayelsa (N1,283.60).

Average fare paid by air passengers for specified routes single journey increased by 19.09% month-onmonth and increased by 19.79% year-on-year to N36,611.22 in July 2020 from N30,743.65 in June 2020. States with highest air fare were Lagos (N39,600.00), Abuja FCT/Rivers (N39,000.00), Anambra (N38,750.00) while States with lowest air fare were Akwa Ibom (N30,500.00), Sokoto (N32,500.00), and Katsina (N35,000.00).

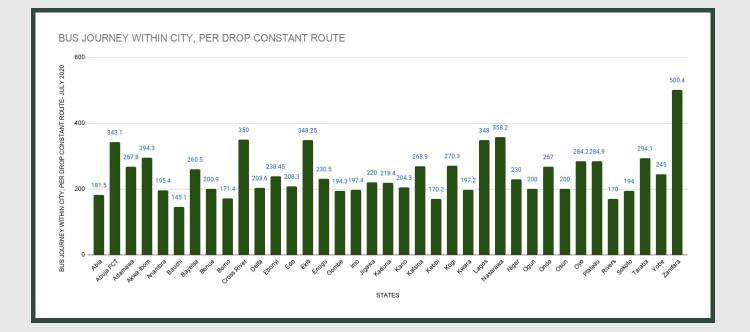
Average fare paid by commuters for journey by motorcycle per drop increased by 9.06% month-on-month and by 45.38% year-on-year to N172.46 in July 2020 from N158.14 in June 2020. States with highest journey fare by motorcycle per drop were Rivers (N294.20), Kogi (N289.60) and Yobe (N264.00) while states with lowest journey fare by motorcycle per drop were Adamawa (N79.00), Katsina (N85.10) and Kebbi (N97.50).

Average fare paid by passengers for water way passenger transport increased by 3.42% month-on-month and by 17.67% year-on-year to N648.26 in July 2020 from N626.81 in June 2020. States with highest fare by water way passenger transport were Delta (N2,000.00), Bayelsa (N1,970.00) and Rivers (N1,941.00) while states with lowest fare by water way passenger transport were Borno (N139.00), Gombe (N199.50) and Abuja FCT (N254.00).


### TRANSPORT FARE WATCH - JULY 2020 Average Transport Fare Across States -Bus Journey Within City , Per Drop Constant Route

<b>YoY = 26.41%</b>	AVERAGE	MoM = 7.62%
N195.76	N247.46	N229.94
JULY 2019 Average	11247.40	JUNE 2020 Average

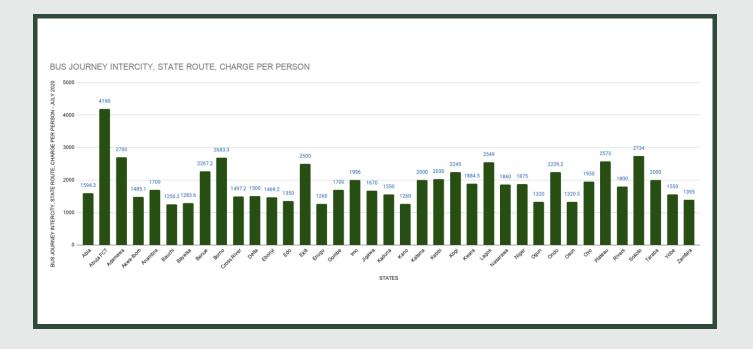
STATES WITH THE HIGHEST AVERAGE PRICES IN JULY 2020			S	TATES WITH T PRICE	THE LOWEST S IN JULY 202		
	July - 20	YoY %	MoM %		July - 20	<b>ΥοΥ %</b>	MoM %
ZAMFARA	N500.40	58.86%	2.75%	BAUCHI	N145.10	49.82%	8.28%
NASARAWA	N358.20	55.74%	17.44%	RIVERS	N170.00	17.24%	4.94%
CROSS RIVER	N350.00	12.90%	7.36%	КЕВВІ	N170.20	-31.92%	11.24%






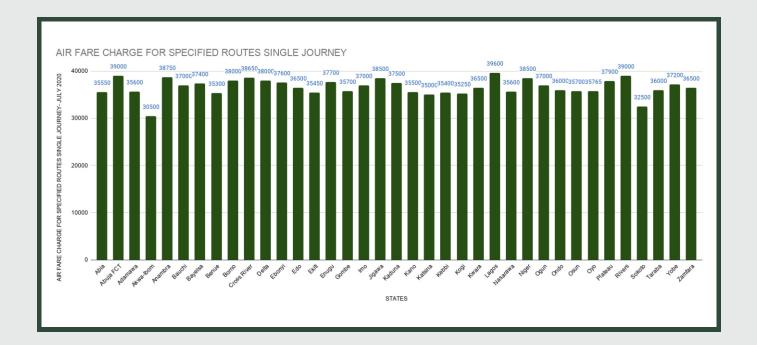


ST	STATES WITH THE HIGHEST AVERAGE PRICES IN JULY 2020				STATES WITH 1 PRICE	THE LOWEST S IN JULY 202	
	July - 20	YoY %	MoM %		July - 20	YoY %	MoM %
ABUJA FCT	N4190.00	0.96%	0.53%	BAUCHI	N1250.20	26.92%	2.22%
		47 700/	00.400/			04.0404	( 700/
SOKOTO	N2734.00	47.78%	20.18%	ENUGU	N1260.00	31.94%	6.78%
ADAMAWA	N2700.00	5.88%	0.93%	KANO	N1260.00	26.00%	1.86%





S	STATES WITH THE HIGHEST AVERAGE PRICES IN JULY 2020			STA	TES WITH TH PRICES	HE LOWEST A	
	July - 20	ΥοΥ%	MoM%		July - 20	ΥοΥ%	MoM%
LAGOS	N39600.00	18.74%	17.86%	AKWA-IBOM	N30500.00	10.71%	10.91%
ABUJA FCT	N39000.00	16.77%	14.71%	ѕокото	N32500.00	28.97%	44.44%
RIVERS	N39000.00	11.11%	11.43%	KATSINA	N35000.00	43.15%	40.00%



JULY 2019 Average

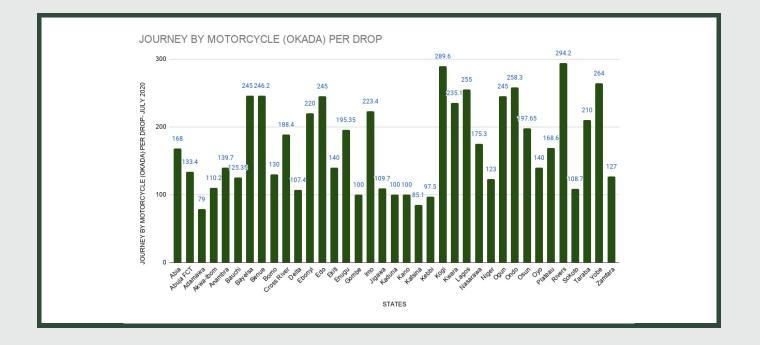
JUNE 2020 Average

#### Average Transport Fare Across States -Journey by Motorcycle (Okada) Per Drop



·		
<b>YoY = 45.38%</b>	AVERAGE	<b>MoM = 9.06%</b>
N118.62	N172.46	N158.14
JULY 2019 Average	111/2.40	JUNE 2020 Average

2	STATES WITH THE HIGHEST AVERAGE PRICES IN JULY 2020			ST		THE LOWEST S IN JULY 202	
	July - 20	ΥοΥ%	MoM%		July - 20	ΥοΥ%	MoM%
RIVERS	N294.20	49.34%	11.44%	ADAMAWA	N79.00	43.64%	5.33%
		50.400/	44.000/		105 40	44.000/	7 700/
KOGI	N289.60	59.12%	11.38%	KATSINA	N85.10	41.83%	7.72%
YOBE	N264.00	76.00%	17.33%	KEBBI	N97.50	50.00%	13.37%

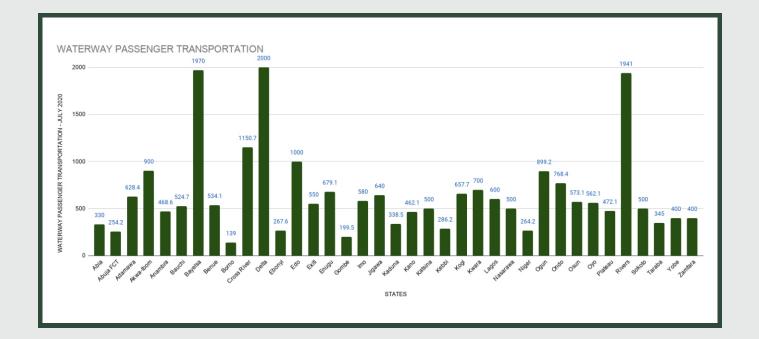


#### Average Transport Fare Across States -Waterway Passenger Transport



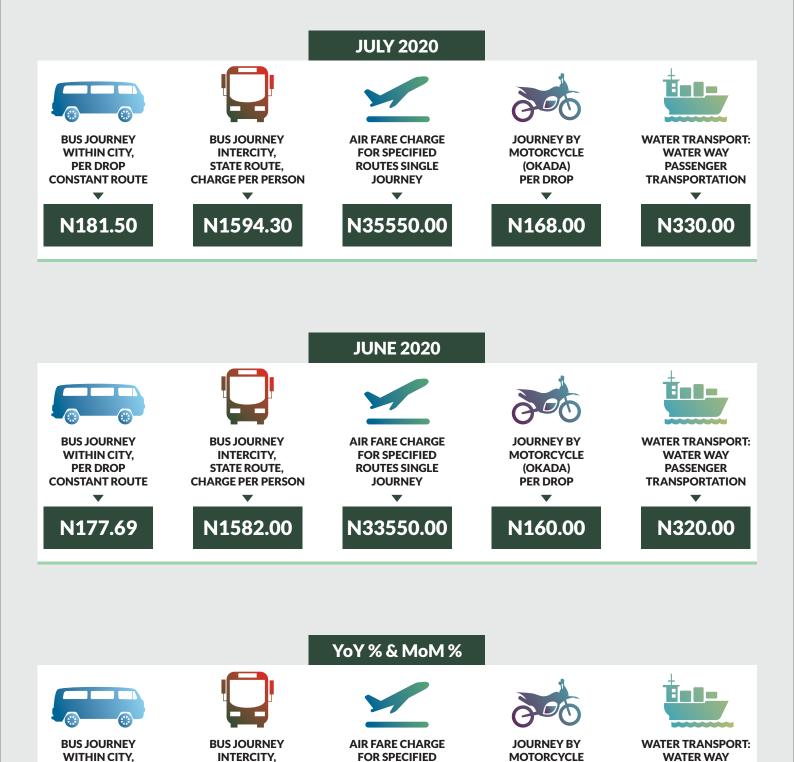
<b>YoY = 17.67%</b>	AVERAGE	<b>MoM = 3.42%</b>
N550.89	N648.26	N626.81
JULY 2019 Average	110-10.20	JUNE 2020 Average

S	STATES WITH THE HIGHEST AVERAGE PRICES IN JULY 2020			ST		THE LOWEST S IN JULY 202	
	July - 20	ΥοΥ%	MoM%		July - 20	ΥοΥ%	MoM%
DELTA	N2000.00	11.73%	1.27%	BORNO	N139.00	6.92%	0.00%
		0.440/	4.00%		NI400 50	40.00%	4 700/
BAYELSA	N1970.00	9.44%	1.39%	GOMBE	N199.50	10.83%	1.79%
RIVERS	N1941.00	9.66%	3.30%	ABUJA FCT	N254.20	15.55%	1.68%



Average Transport Fare by Categories -Abia State





**ROUTES SINGLE** 

JOURNEY

YoY % = 6.92

MoM % = 5.96

(OKADA)

PER DROP

YoY % = 24.44

MoM % = 5.00

PER DROP CONSTANT ROUTE

YoY % = 24.53

MoM % = 2.14

STATE ROUTE,

**CHARGE PER PERSON** 

 $\mathbf{\nabla}$ 

YoY % = 18.27

MoM % = 0.78

PASSENGER

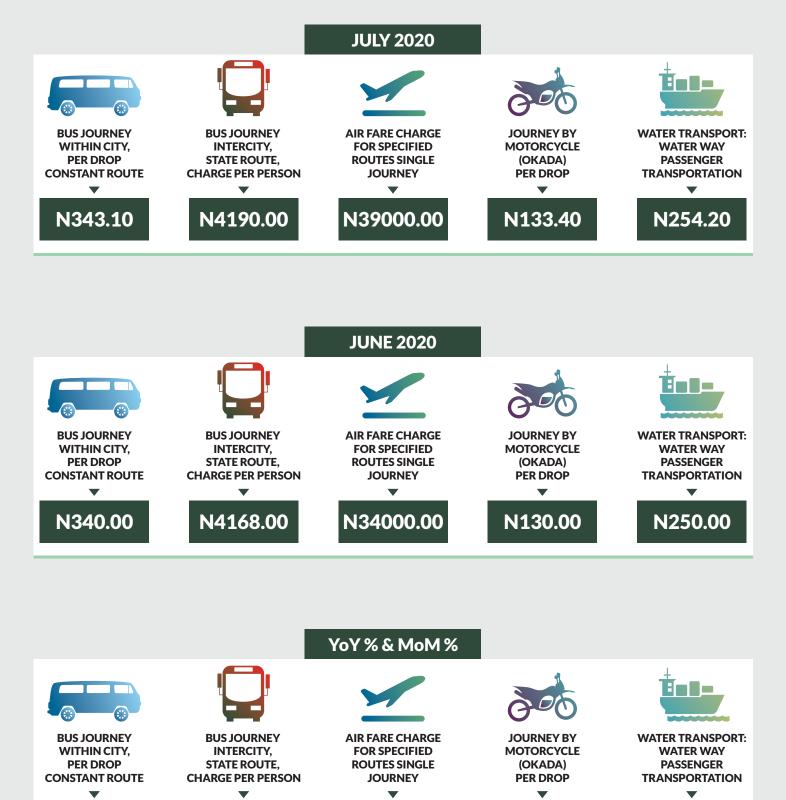
TRANSPORTATION

YoY % = 17.86

MoM % = 3.13

Average Transport Fare by Categories -FCT Abuja





YoY % = 16.77

MoM % = 14.71

YoY % = 33.40

MoM % = 2.62

YoY % = 0.96

MoM % = 0.53

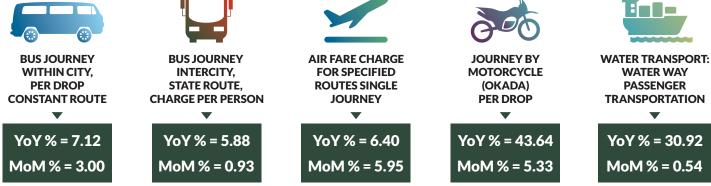
YoY % = 15.55

MoM % = 1.68

Average Transport Fare by Categories -Adamawa State

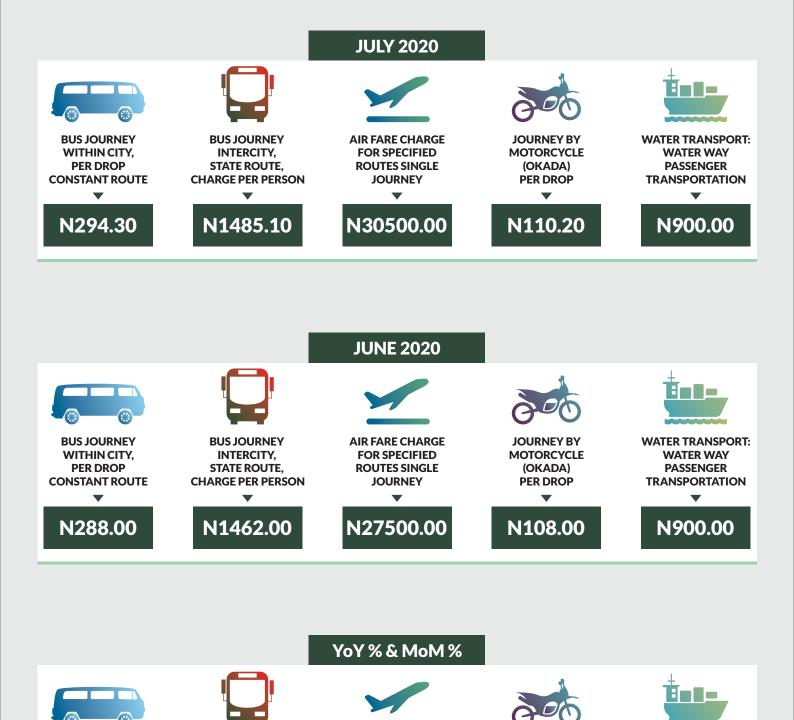






Average Transport Fare by Categories -Akwa Ibom State





**AIR FARE CHARGE** 

FOR SPECIFIED

**ROUTES SINGLE** 

JOURNEY

YoY % = 10.71

MoM % = 10.91

JOURNEY BY

MOTORCYCLE

(OKADA)

PER DROP

YoY % = 16.00

MoM % = 2.04

**BUS JOURNEY** 

INTERCITY,

STATE ROUTE,

**CHARGE PER PERSON** 

 $\mathbf{\nabla}$ 

YoY % = 12.94

MoM % = 1.58

**BUS JOURNEY** 

WITHIN CITY,

PER DROP CONSTANT ROUTE

YoY % = 29.08

MoM % = 2.19

WATER TRANSPORT:

WATER WAY

PASSENGER

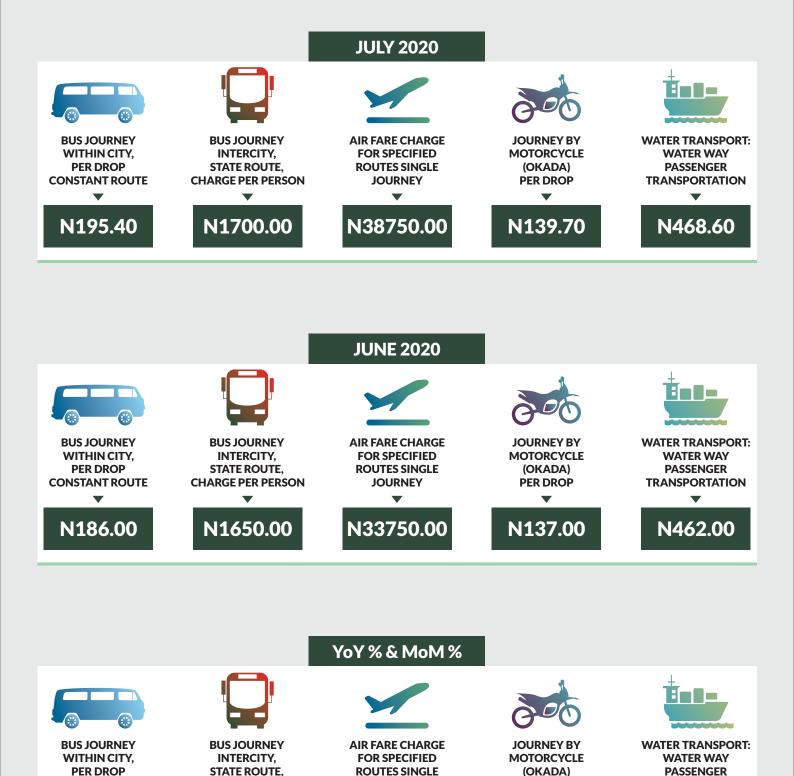
TRANSPORTATION

YoY % = 7.14

MoM % = 0.00

Average Transport Fare by Categories -Anambra State





JOURNEY

YoY % = 15.41

MoM % = 14.81

**CONSTANT ROUTE** 

YoY % = 42.11

MoM % = 5.05

**CHARGE PER PERSON** 

 $\mathbf{\nabla}$ 

YoY % = 18.06

MoM % = 3.03

TRANSPORTATION

YoY % = 21.71

MoM % = 1.43

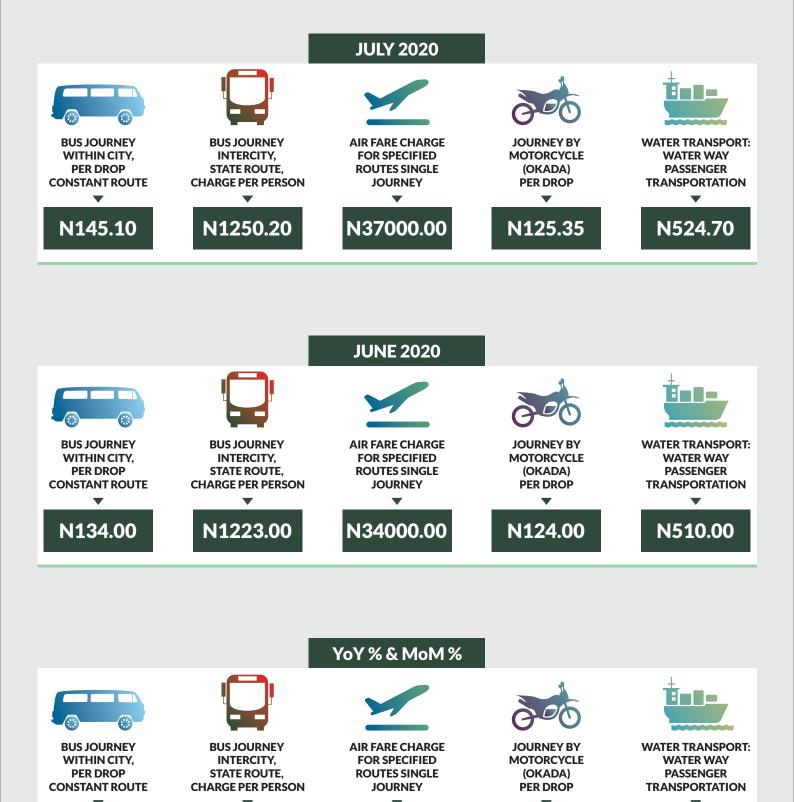
PER DROP

YoY % = 47.05

MoM % = 1.97

Average Transport Fare by Categories -Bauchi State





YoY % = 14.91

MoM % = 8.82

YoY % = 44.08

MoM % = 1.09

YoY % = 49.82

MoM % = 8.28

YoY % = 26.92

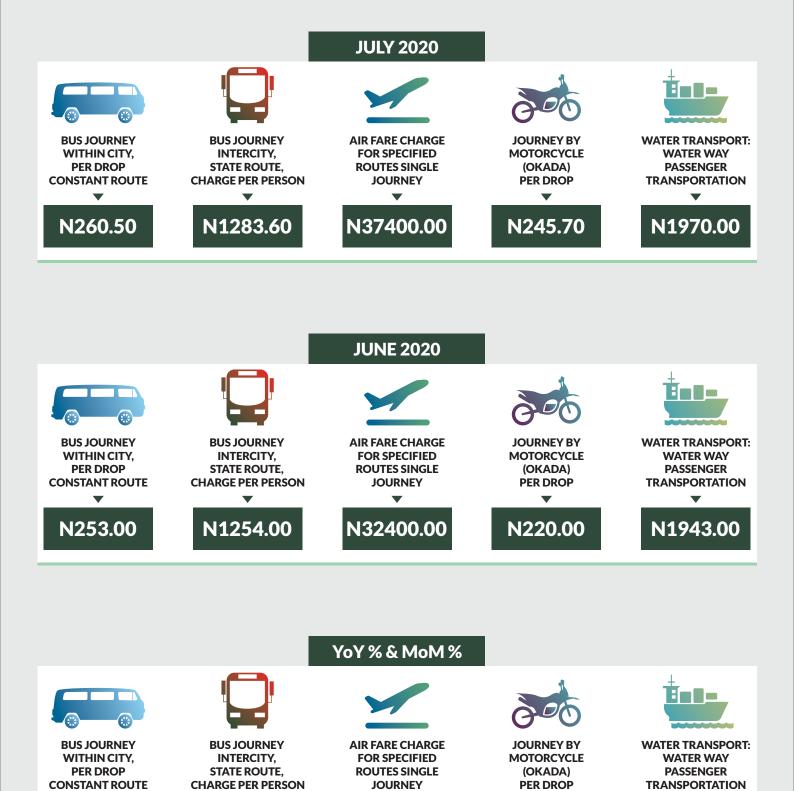
MoM % = 2.22

YoY % = 29.56

MoM % = 2.88

Average Transport Fare by Categories -Bayelsa State





YoY % = 16.35

MoM % = 15.43

YoY % = 40.40

MoM % = 11.68

YoY % = 32.91

MoM % = 2.96

 $\mathbf{\nabla}$ 

YoY % = 28.75

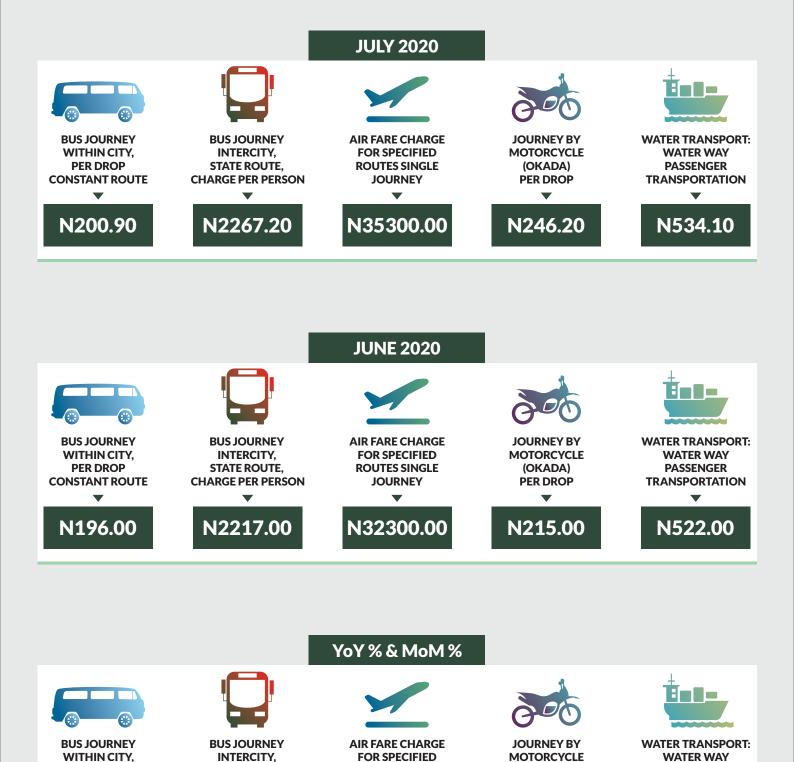
MoM % = 2.36

YoY % = 9.44

MoM % = 1.39

Average Transport Fare by Categories -Benue State





**ROUTES SINGLE** 

JOURNEY

YoY % = 9.29

MoM % = 9.29

(OKADA)

PER DROP

YoY % = 156.46

MoM % = 14.51

PER DROP CONSTANT ROUTE

YoY % = 19.58

MoM % = 2.50

STATE ROUTE,

**CHARGE PER PERSON** 

 $\mathbf{\nabla}$ 

YoY % = 7.96

MoM % = 2.26

PASSENGER

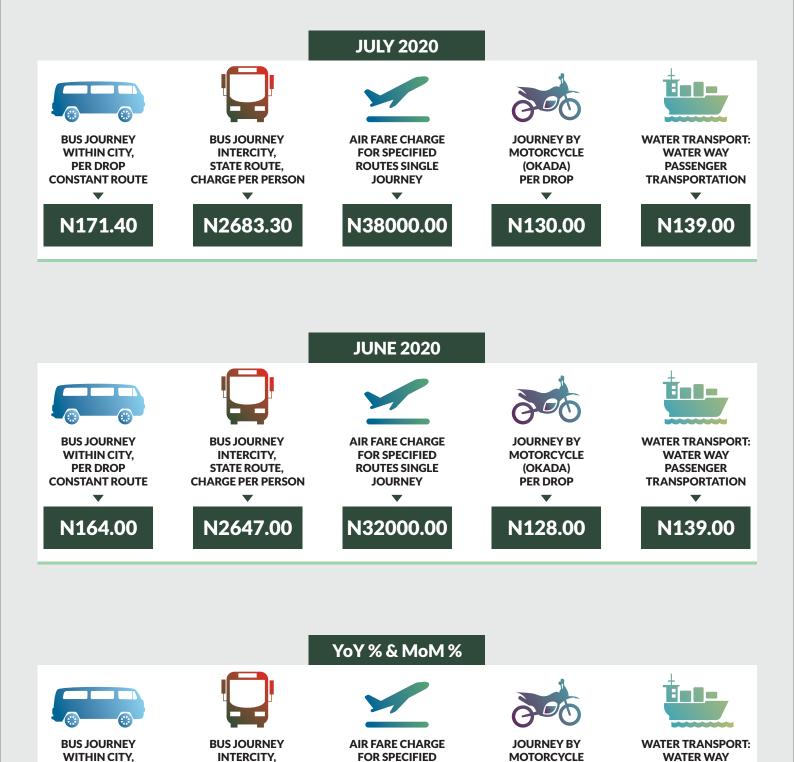
TRANSPORTATION

YoY % = 12.44

MoM % = 2.32

Average Transport Fare by Categories -Borno State





**ROUTES SINGLE** 

JOURNEY

YoY % = 21.79

MoM % = 18.75

(OKADA)

PER DROP

YoY % = 26.21

MoM % = 1.56

PER DROP CONSTANT ROUTE

YoY % = 9.17

MoM % = 4.51

STATE ROUTE,

**CHARGE PER PERSON** 

 $\mathbf{\nabla}$ 

YoY % = 8.20

MoM % = 1.37

PASSENGER

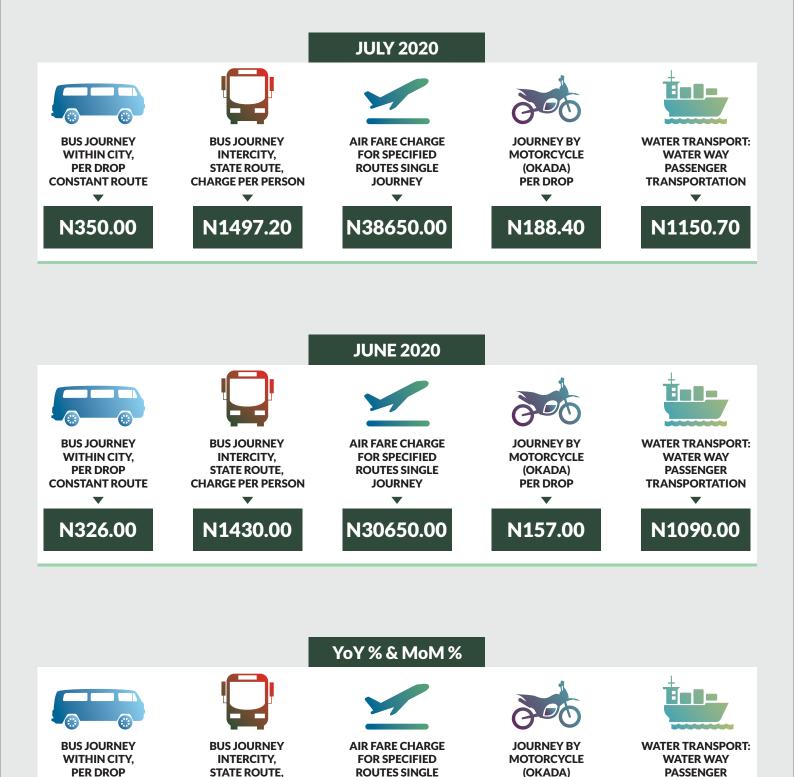
TRANSPORTATION

YoY % = 6.92

MoM % = 0.00

Average Transport Fare by Categories -Cross river State





JOURNEY

YoY % = 22.31

MoM % = 26.10

#### Transport Fare Watch - July 2020

**CONSTANT ROUTE** 

YoY % = 12.90

MoM % = 7.36

**CHARGE PER PERSON** 

 $\mathbf{\nabla}$ 

YoY % = 9.68

MoM % = 4.70

TRANSPORTATION

YoY % = 21.77

MoM % = 5.57

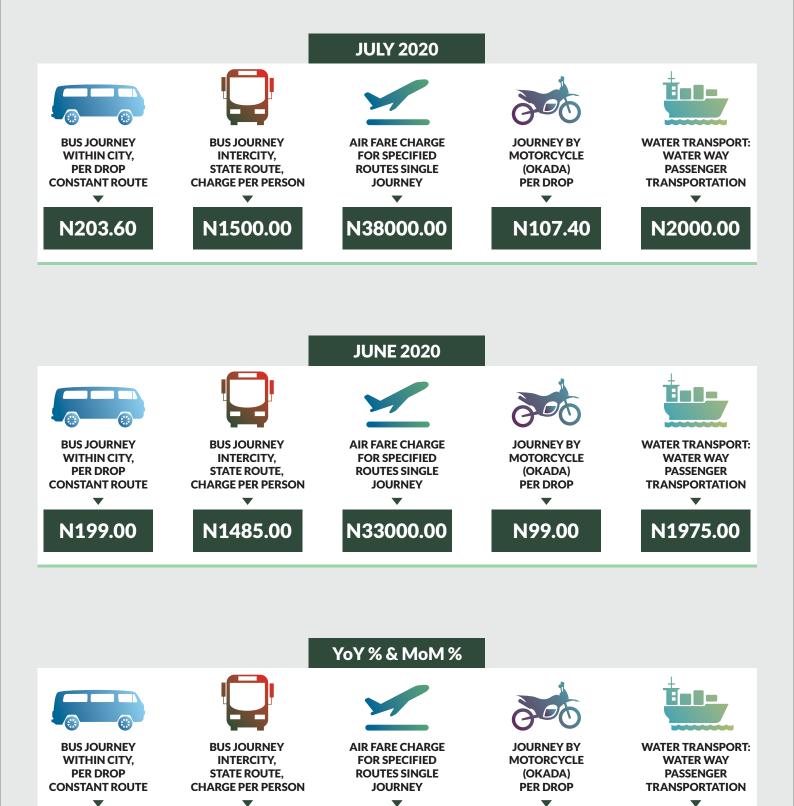
PER DROP

YoY % = 57.00

MoM % = 20.00

Average Transport Fare by Categories -Delta State





YoY % = 17.28

MoM % = 15.15

YoY % = 49.17

MoM % = 8.48

YoY % = 33.07

MoM % = 2.31

YoY % = 22.95

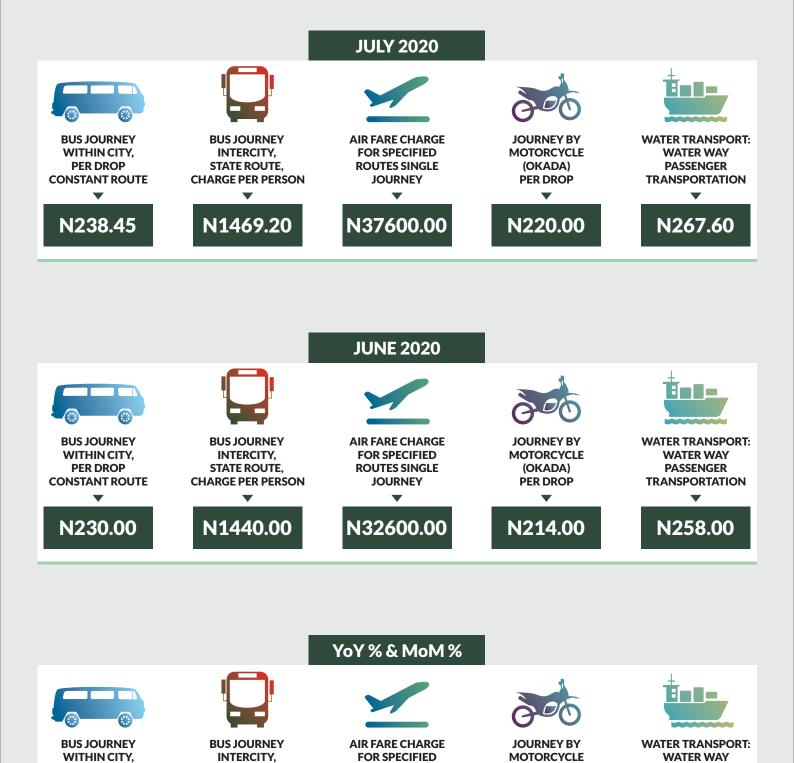
MoM % = 1.01

YoY % = 11.73

MoM % = 1.27

Average Transport Fare by Categories -Ebonyi State





**ROUTES SINGLE** 

JOURNEY

YoY % = 17.13

MoM % = 15.34

(OKADA)

PER DROP

YoY % = 18.92

MoM % = 2.80

PER DROP CONSTANT ROUTE

YoY % = 32.47

MoM % = 3.67

STATE ROUTE,

**CHARGE PER PERSON** 

 $\mathbf{\nabla}$ 

YoY % = 17.07

MoM % = 2.03

PASSENGER

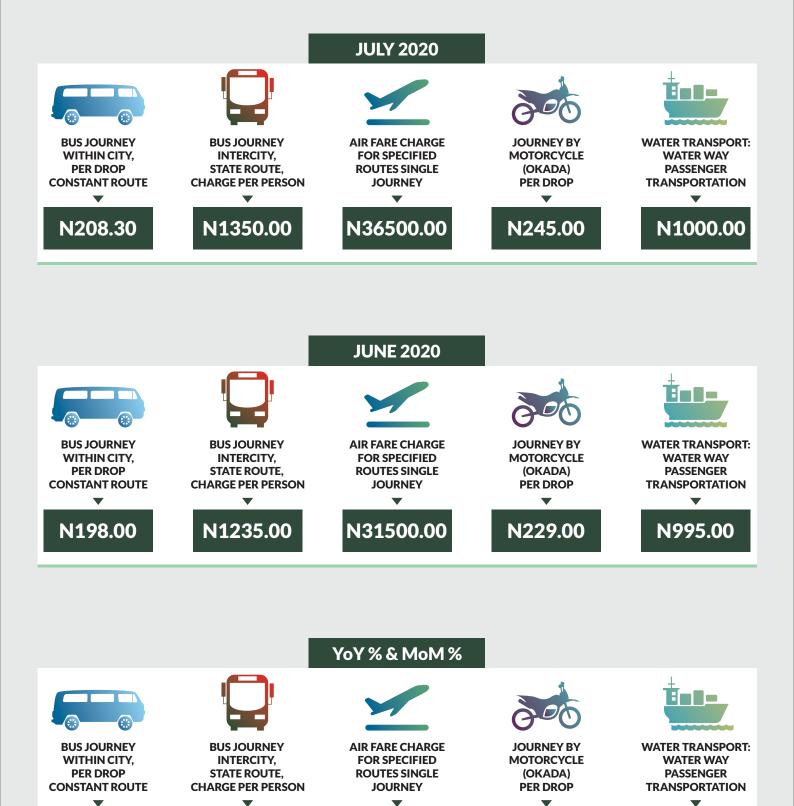
TRANSPORTATION

YoY % = -32.42

MoM % = 3.72

Average Transport Fare by Categories -Edo State





YoY % = 15.87

MoM % = 15.87

YoY % = 44.12

MoM % = 6.99

YoY % = 23.99

MoM % = 5.20

YoY % = 30.43

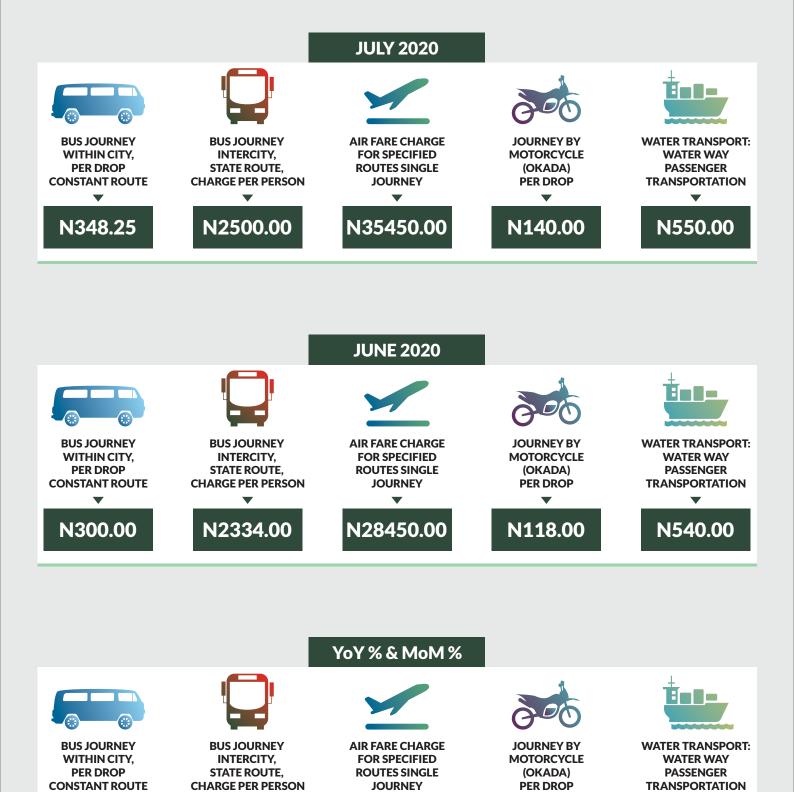
MoM % = 9.31

YoY % = 6.38

MoM % = 0.50

Average Transport Fare by Categories -Ekiti State





YoY % = 25.49

MoM % = 24.60

YoY % = 64.71

MoM % = 18.64

Transport Fare Watch - July 2020

YoY % = 59.75

MoM % = 16.08

 $\mathbf{\nabla}$ 

YoY % = 13.12

MoM % = 7.11

YoY % = 25.00

MoM % = 1.85

Average Transport Fare by Categories -Enugu State





FOR SPECIFIED

**ROUTES SINGLE** 

JOURNEY

YoY % = 16.18

MoM % = 15.29

MOTORCYCLE

(OKADA)

PER DROP

YoY % = 30.23

MoM % = 5.03

BUS JOURNEY WITHIN CITY, PER DROP CONSTANT ROUTE

INTERCITY,

STATE ROUTE,

**CHARGE PER PERSON** 

 $\mathbf{\nabla}$ 

YoY % = 31.94

MoM % = 6.78

YoY % = 53.67 MoM % = 1.54

Transport Fare Watch - July 2020

WATER WAY

PASSENGER

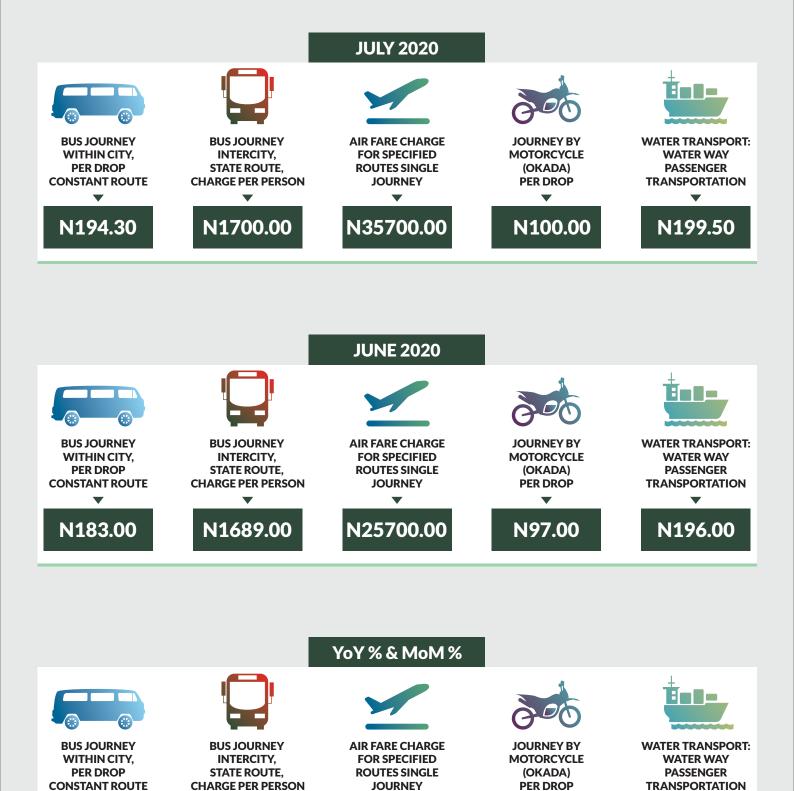
TRANSPORTATION

YoY % = 33.16

MoM % = 4.96

Average Transport Fare by Categories -Gombe State





YoY % = 36.26

MoM % = 38.91

YoY % = 26.58

MoM % = 3.09

#### Transport Fare Watch - July 2020

YoY % = 34.00

MoM % = 6.17

YoY % = 6.25

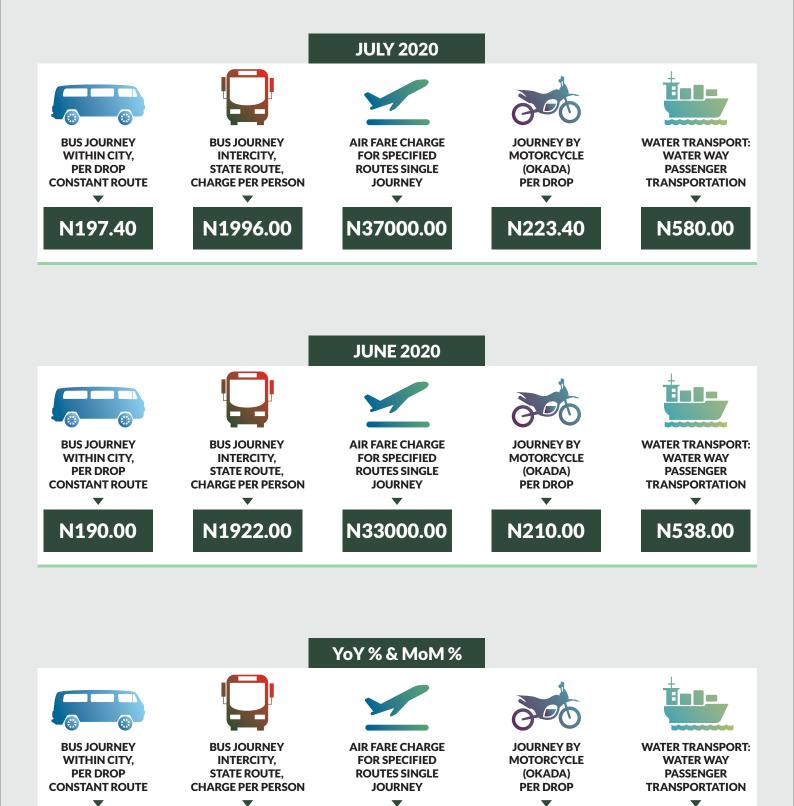
MoM % = 0.65

YoY % = 10.83

MoM % = 1.79

Average Transport Fare by Categories -Imo State





YoY % = 13.67

MoM % = 12.12

YoY % = 39.63

MoM % = 6.38

YoY % = 32.48

MoM % = 3.89

YoY % = 27.95

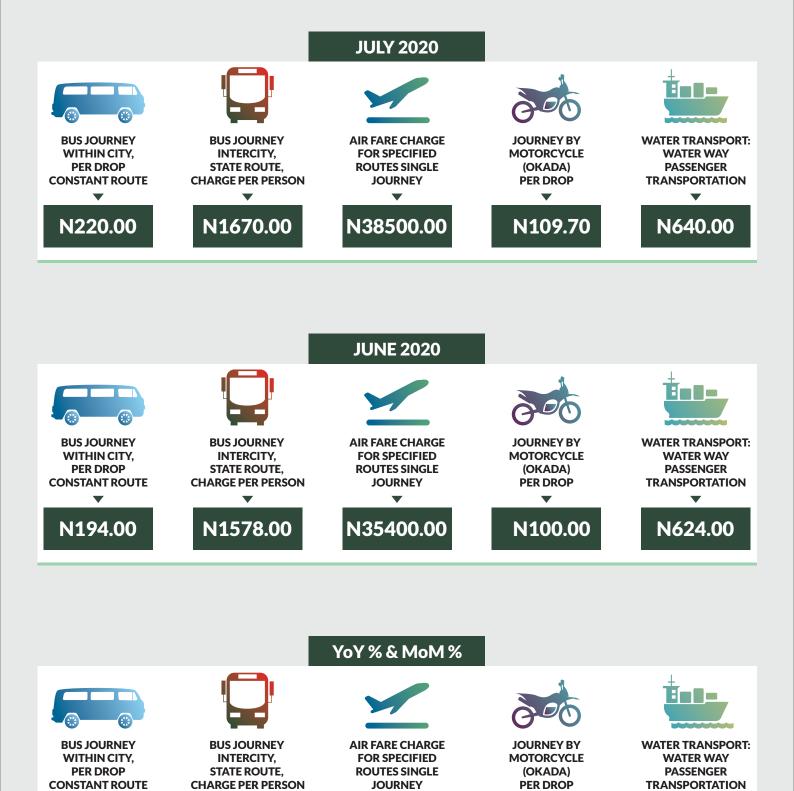
MoM % = 3.85

YoY % = 28.89

MoM % = 7.81

Average Transport Fare by Categories -Jigawa State





YoY % = 9.07

MoM % = 8.76

YoY % = 82.83

MoM % = 9.70

#### Transport Fare Watch - July 2020

YoY % = 48.65

MoM % = 13.40

 $\mathbf{\nabla}$ 

YoY % = 21.01

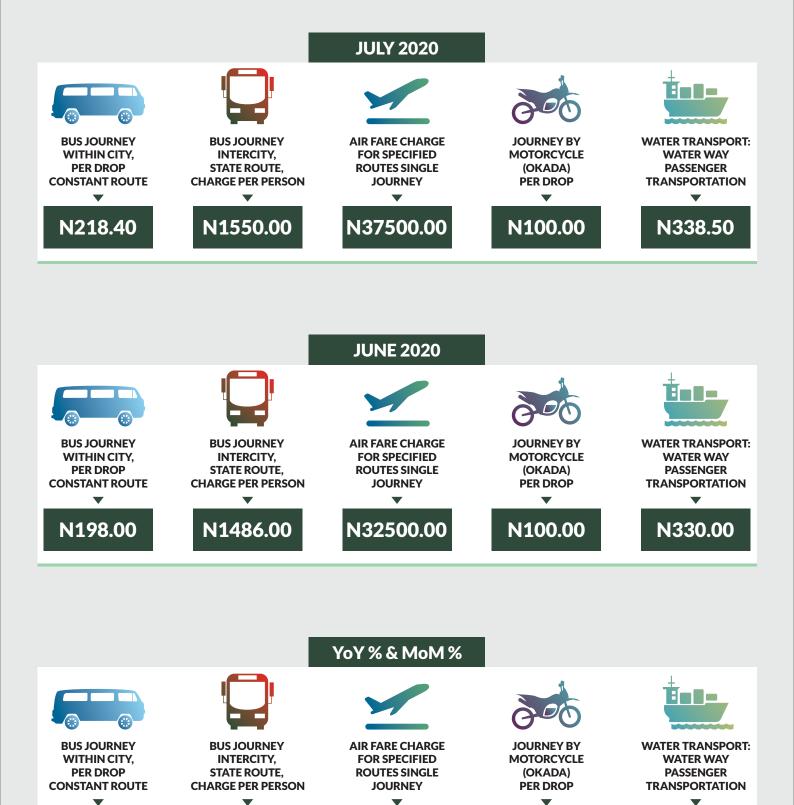
MoM % = 5.83

YoY % = 28.00

MoM % = 2.56

Average Transport Fare by Categories -Kaduna State





YoY % = 15.74

MoM % = 15.38

YoY % = 25.00

MoM % = 0.00

YoY % = 21.33

MoM % = 10.30

YoY % = 13.97

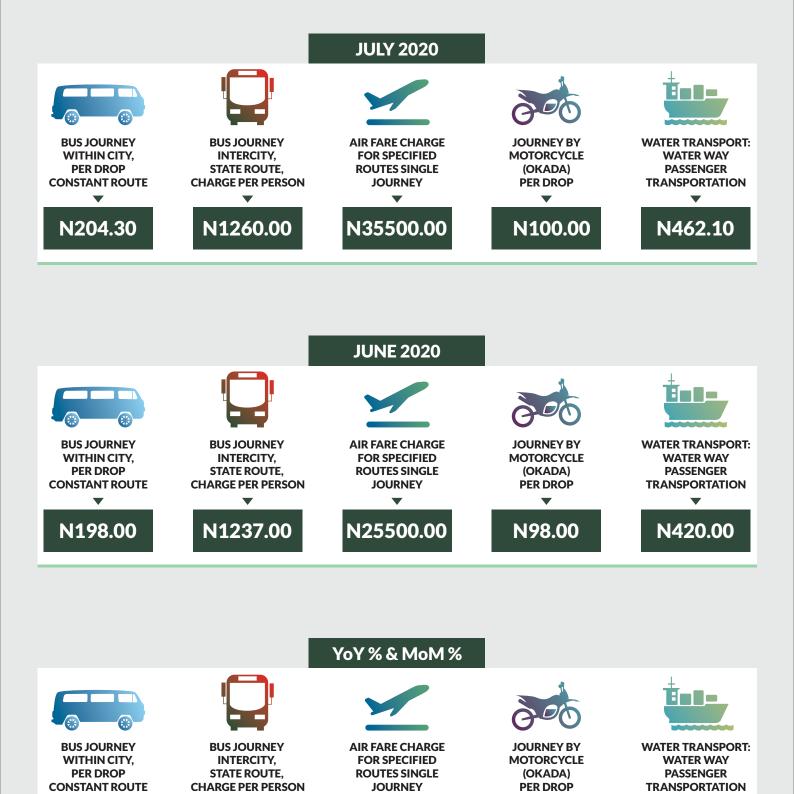
MoM % = 4.31

YoY % = 5.78

MoM % = 2.58

Average Transport Fare by Categories -Kano State





YoY % = 34.47

MoM % = 39.22

YoY % = 31.58

MoM % = 2.04

YoY % = 33.53

MoM % = 3.18

 $\mathbf{\nabla}$ 

YoY % = 26.00

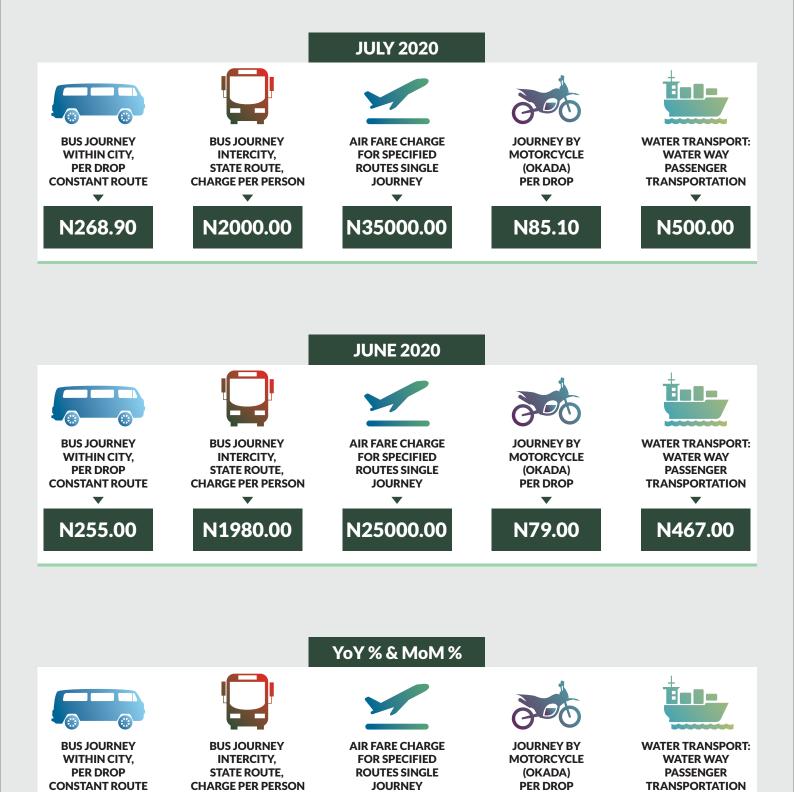
MoM % = 1.86

YoY % = 44.41

MoM % = 10.02

Average Transport Fare by Categories -Katsina State





YoY % = 43.15

MoM % = 40.00

YoY % = 41.83

MoM % = 7.72

Transport Fare Watch - July 2020

YoY % = 37.90

MoM % = 5.45

 $\mathbf{\nabla}$ 

YoY % = 12.36

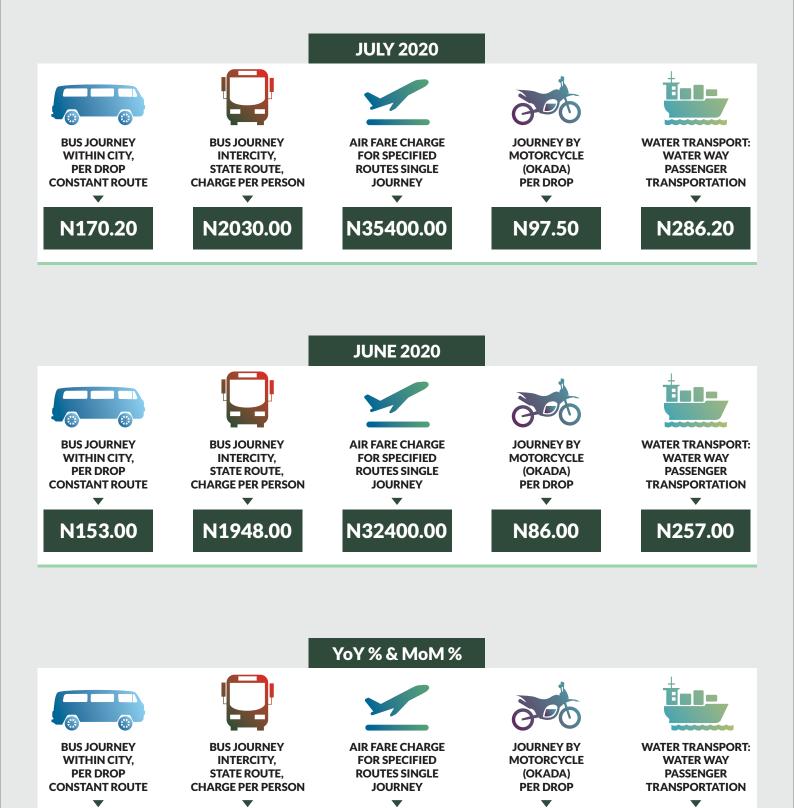
MoM % = 1.01

YoY % = 19.05

MoM % = 7.07

Average Transport Fare by Categories -Kebbi State





YoY % = 12.74

MoM % = 9.26

YoY % = 50.00

MoM % = 13.37

YoY % = -31.92

MoM % = 11.24

YoY % = 20.83

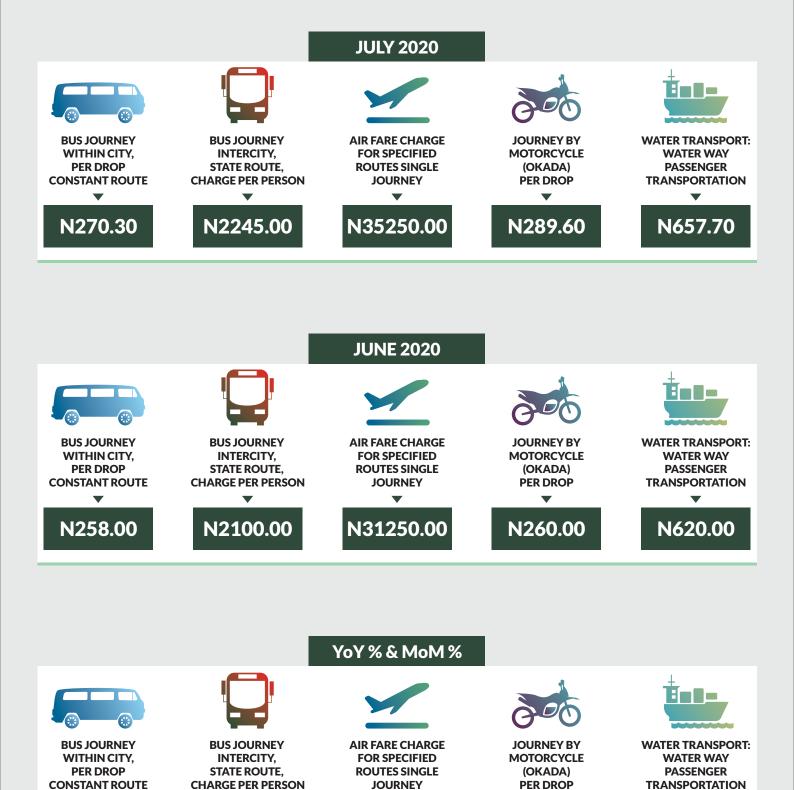
MoM % = 4.21

YoY % = 30.09

MoM % = 11.36

Average Transport Fare by Categories -Kogi State





YoY % = 13.71

MoM % = 12.80

YoY % = 59.12

MoM % = 11.38

Transport Fare Watch - July 2020

YoY % = 36.52

MoM % = 4.77

 $\mathbf{\nabla}$ 

YoY % = 14.54

MoM % = 6.90

YoY % = 25.28

MoM % = 6.08

Average Transport Fare by Categories -Kwara State





FOR SPECIFIED

**ROUTES SINGLE** 

JOURNEY

YoY % = 3.84

MoM % = 8.96

MOTORCYCLE

(OKADA)

PER DROP

YoY % = 38.29

MoM % = 8.34

WITHIN CITY, PER DROP CONSTANT ROUTE

INTERCITY,

STATE ROUTE,

**CHARGE PER PERSON** 

 $\mathbf{\nabla}$ 

YoY % = 3.26

MoM % = 1.05

MoM % = 13.99

Transport Fare Watch - July 2020

WATER WAY

PASSENGER

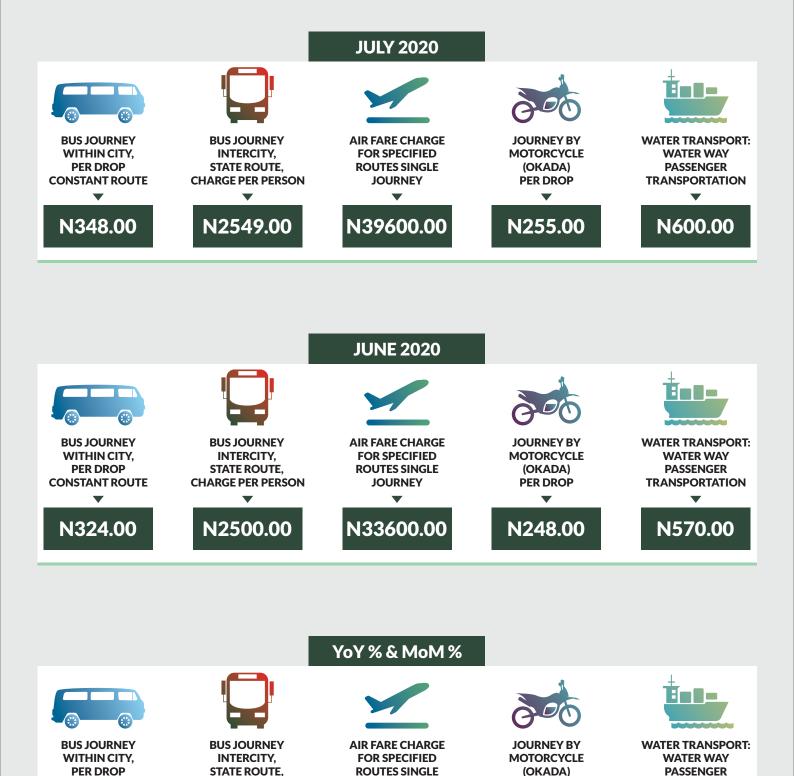
TRANSPORTATION

YoY % = 20.69

MoM % = 0.00

Average Transport Fare by Categories -Lagos State





JOURNEY

YoY % = 18.74

MoM % = 17.86

#### Transport Fare Watch - July 2020

**CONSTANT ROUTE** 

 $\mathbf{\nabla}$ 

YoY % = 39.20

MoM % = 7.41

**CHARGE PER PERSON** 

 $\mathbf{\nabla}$ 

YoY % = 12.54

MoM % = 1.96

TRANSPORTATION

YoY % = 27.66

MoM % = 5.26

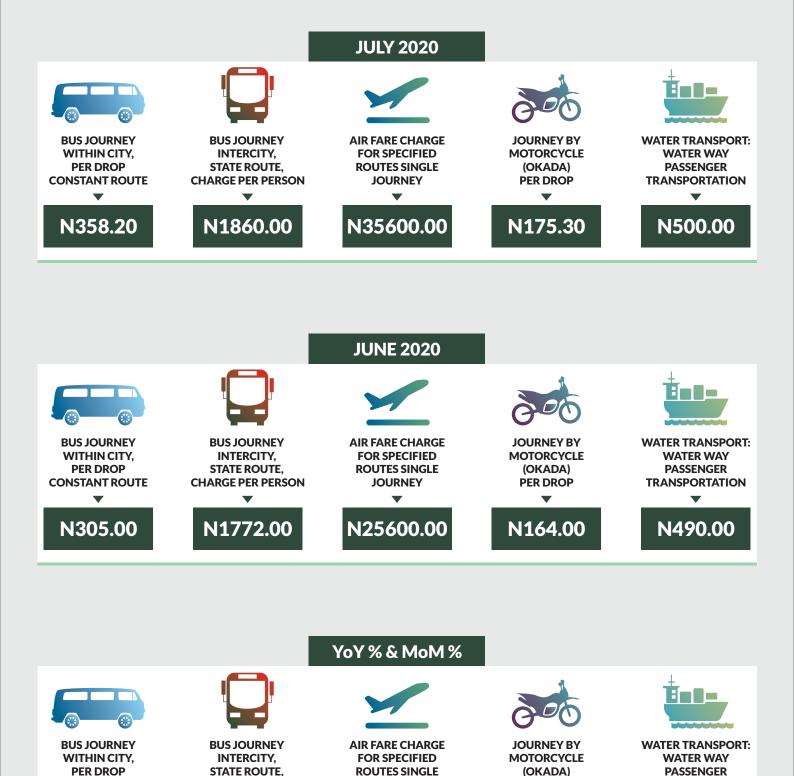
PER DROP

YoY % = 50.00

MoM % = 2.82

Average Transport Fare by Categories -Nasarawa State





JOURNEY

YoY % = 41.27

MoM % = 39.06

**CONSTANT ROUTE** 

**CHARGE PER PERSON** 

YoY % = 22.37

MoM % = 4.97

TRANSPORTATION

YoY % = 26.58

MoM % = 2.04

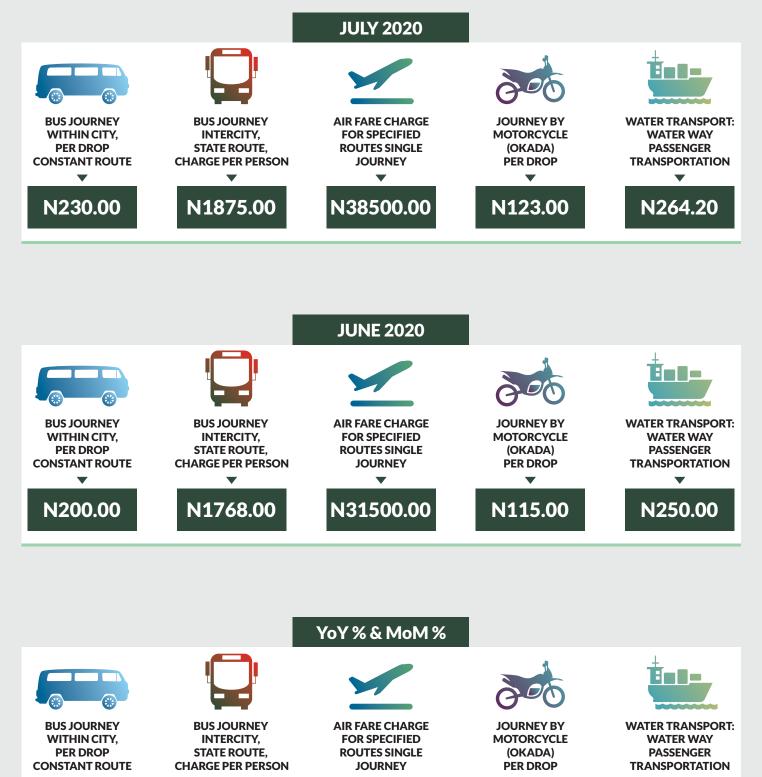
PER DROP

YoY % = 34.85

MoM % = 6.89

Average Transport Fare by Categories -Niger State





YoY % = 26.23

MoM % = 22.22

YoY % = 57.69

MoM % = 6.96

YoY % = 48.39 MoM % = 15.00  $\mathbf{\nabla}$ 

YoY % = 25.00

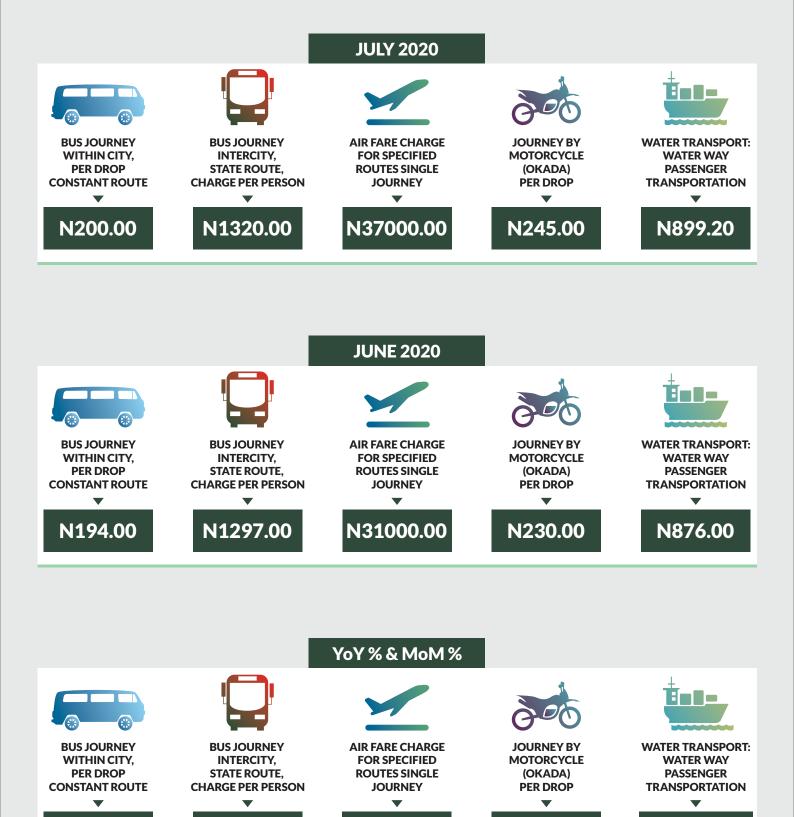
MoM % = 6.05

YoY % = 39.05

MoM % = 5.68

Average Transport Fare by Categories -Ogun State





YoY % = 21.11

MoM % = 19.35

YoY % = 36.11

MoM % = 6.52

YoY % = 25.00

MoM % = 3.09

YoY % = 20.00

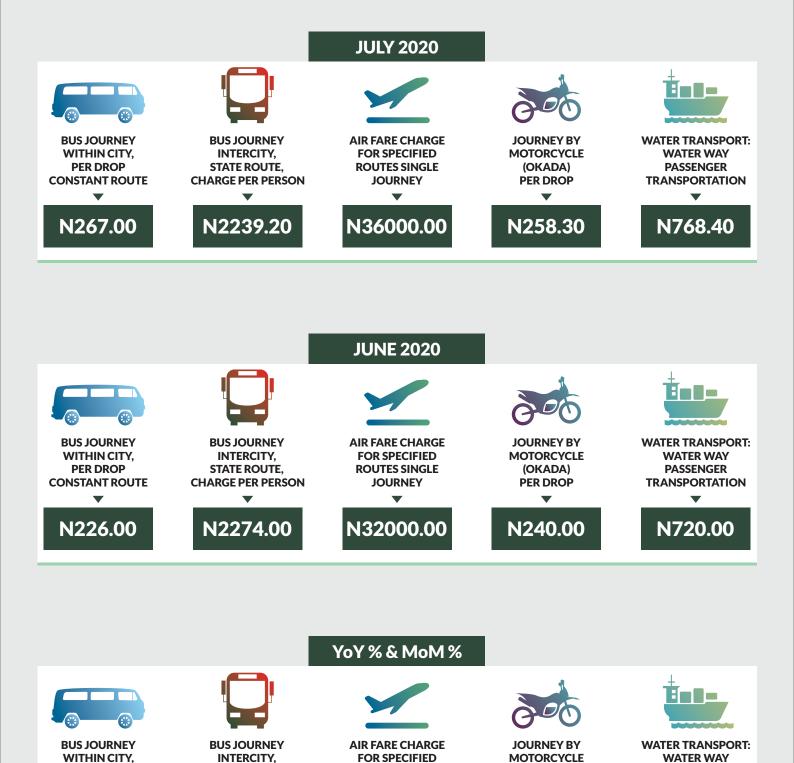
MoM % = 1.77

YoY % = 10.33

MoM % = 2.65

Average Transport Fare by Categories -Ondo State





**ROUTES SINGLE** 

JOURNEY

YoY % = 11.11

MoM % = 12.50

(OKADA)

PER DROP

YoY % = 35.95

MoM % = 7.63

PER DROP CONSTANT ROUTE

YoY % = 60.84

MoM % = 18.14

STATE ROUTE,

**CHARGE PER PERSON** 

 $\mathbf{\nabla}$ 

YoY % = 23.03

MoM % = -1.53

PASSENGER

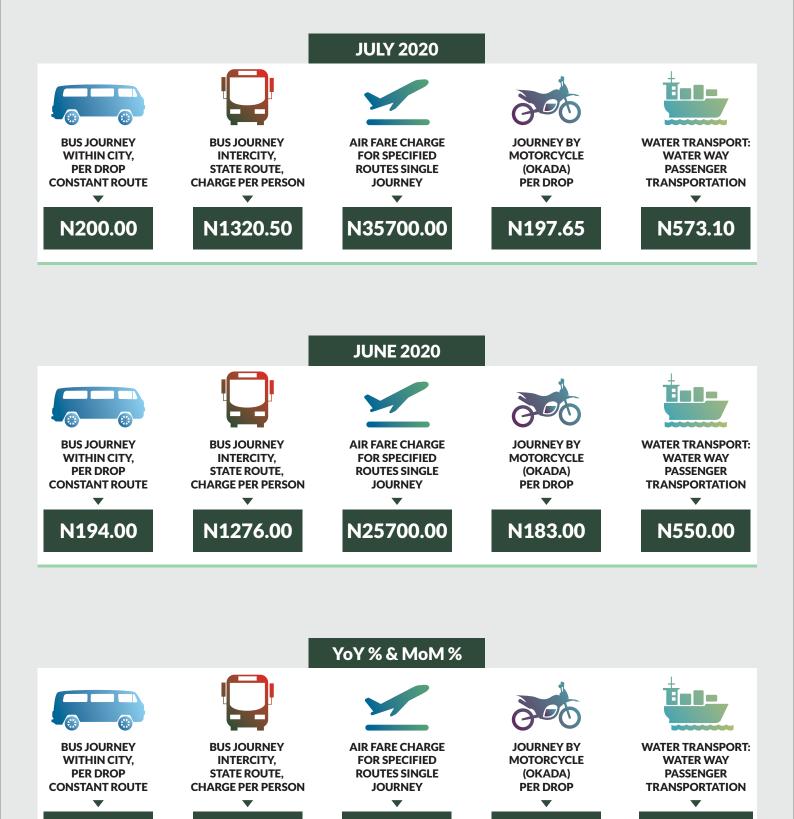
TRANSPORTATION

YoY % = 28.07

MoM % = 6.72

Average Transport Fare by Categories -Osun State





YoY % = 41.67

MoM % = 38.91

YoY % = 22.01

MoM % = 8.01

YoY % = 21.21

MoM % = 3.09

YoY % = 20.05

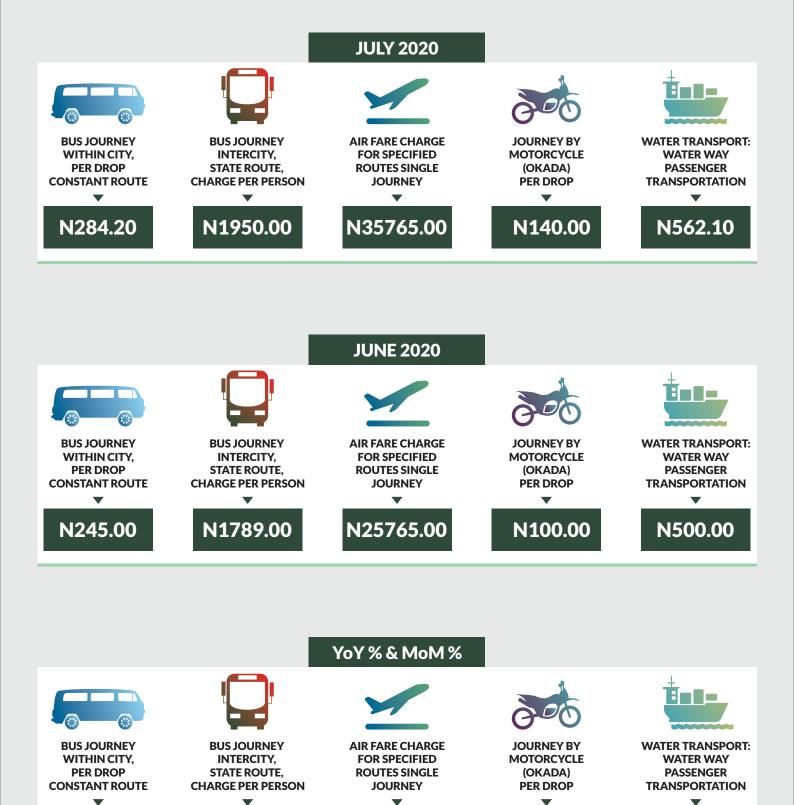
MoM % = 3.49

YoY % = 25.40

MoM % = 4.20

Average Transport Fare by Categories -Oyo State





YoY % = 43.06

MoM % = 38.81

YoY % = 100.00

MoM % = 40.00

YoY % = 57.02

MoM % = 16.00

YoY % = 24.20

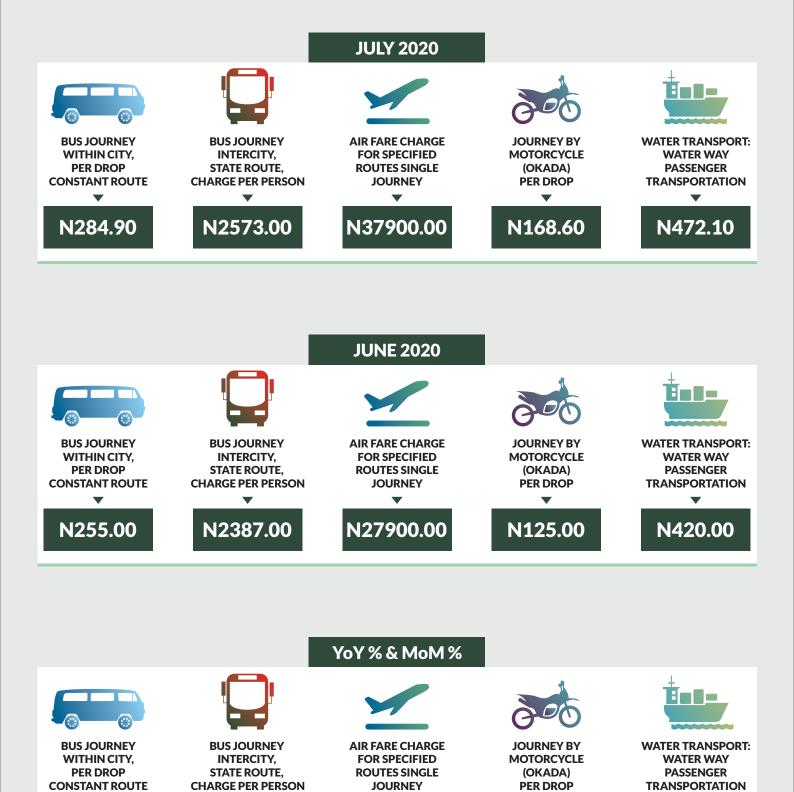
MoM % = 9.00

YoY % = 24.91

MoM % = 12.42

Average Transport Fare by Categories -Plateau State





YoY % = 36.82

MoM % = 35.84

YoY % = 110.75

MoM % = 34.88

#### Transport Fare Watch - July 2020

YoY % = 58.28

MoM % = 11.73

 $\mathbf{\nabla}$ 

YoY % = 16.95

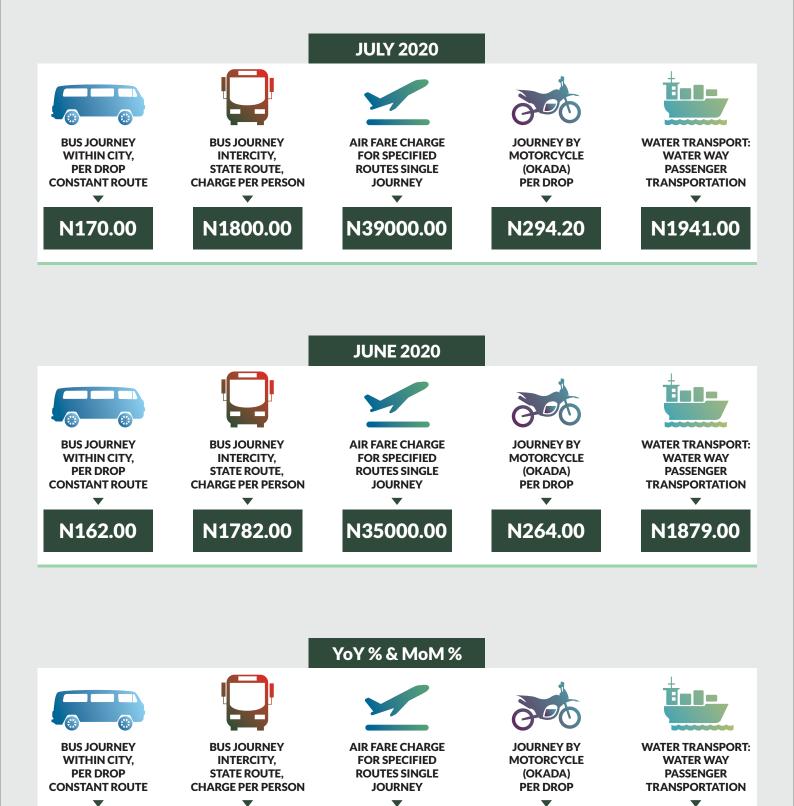
MoM % = 7.79

YoY % = 47.53

MoM % = 12.40

Average Transport Fare by Categories -Rivers State





YoY % = 11.11

MoM % = 11.43

YoY % = 49.34

MoM % = 11.44

YoY % = 17.24

MoM% = 4.94

YoY % = 20.00

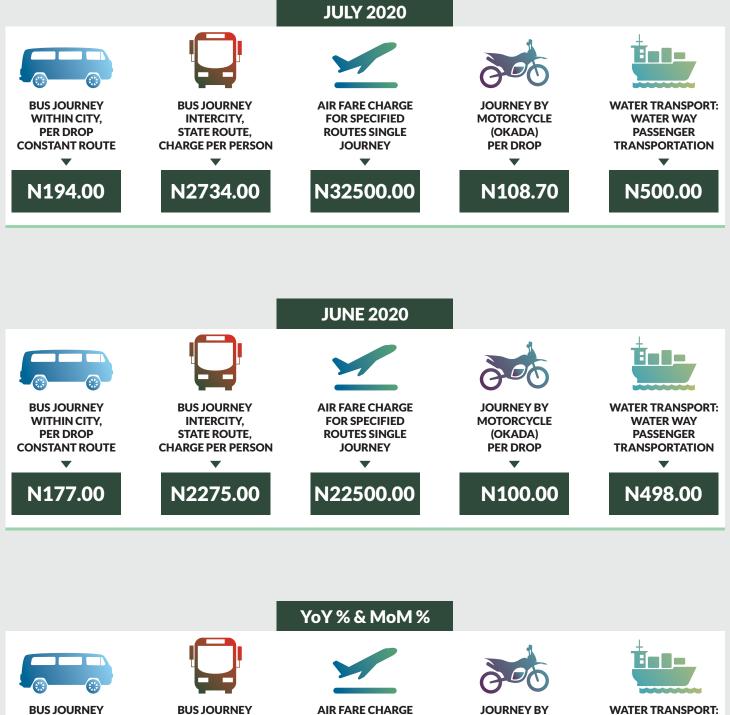
MoM % = 1.01

YoY % = 9.66

MoM % = 3.30

Average Transport Fare by Categories -Sokoto State





FOR SPECIFIED

**ROUTES SINGLE** 

JOURNEY

YoY % = 28.97

MoM % = 44.44

MOTORCYCLE

(OKADA)

PER DROP

YoY % = 20.78

MoM % = 8.70

BUS JOURNEY WITHIN CITY, PER DROP CONSTANT ROUTE VOY % = 43.70

INTERCITY,

STATE ROUTE,

**CHARGE PER PERSON** 

 $\mathbf{\nabla}$ 

YoY % = 47.78

MoM % = 20.18

MoM % = 9.60

Transport Fare Watch - July 2020

WATER WAY

PASSENGER

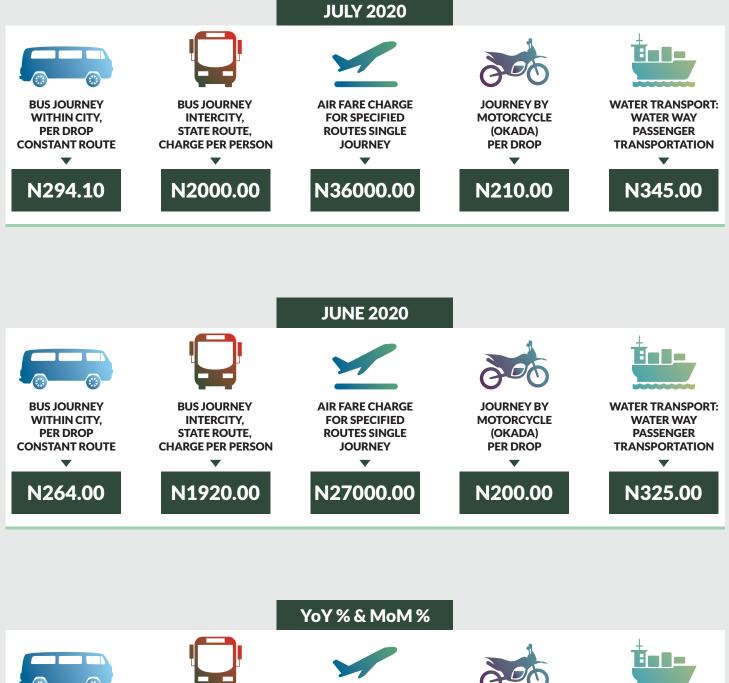
TRANSPORTATION

YoY % = 25.00

MoM % = 0.40

Average Transport Fare by Categories -Taraba State



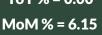


MoM % = 11.40

BUS JOURNEY AIR FARE CI INTERCITY, FOR SPEC STATE ROUTE, ROUTES SI CHARGE PER PERSON JOURN

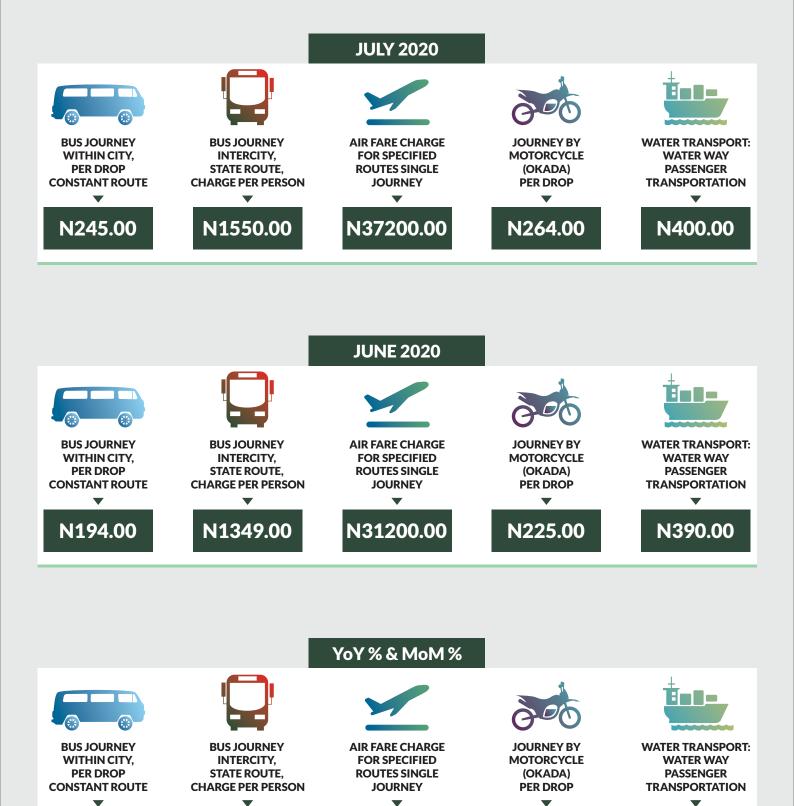
JOURNEY BY MOTORCYCLE (OKADA) PER DROP

WATER TRANSPORT: WATER WAY PASSENGER TRANSPORTATION



Average Transport Fare by Categories -Yobe State





YoY % = 23.59

MoM % = 19.23

YoY % = 76.00

MoM % = 17.33

YoY % = 63.33

MoM % = 26.29

YoY % = 44.86

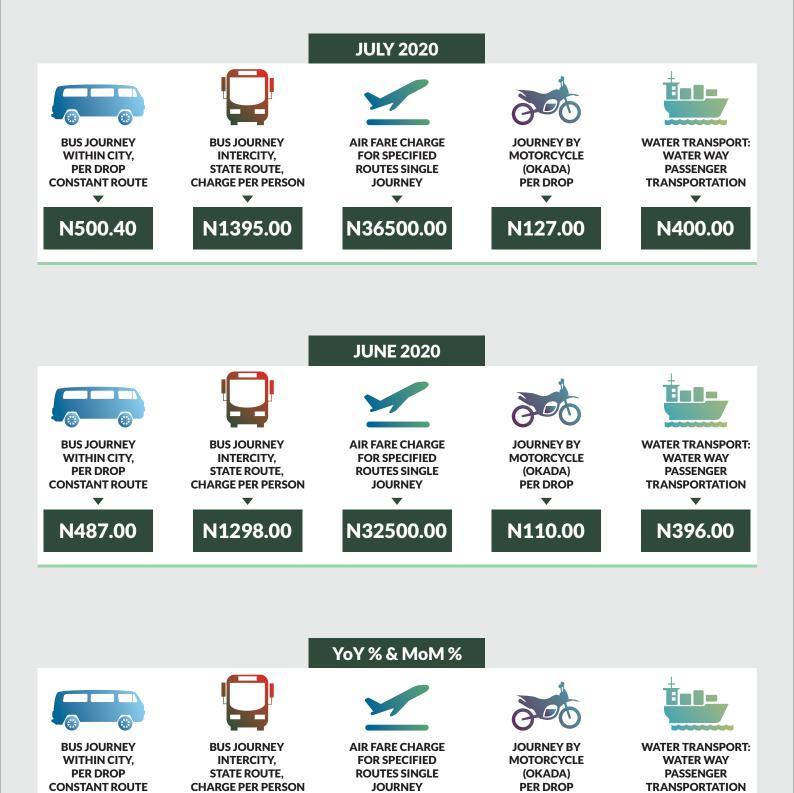
MoM % = 14.90

YoY % = 33.33

MoM % = 2.56

Average Transport Fare by Categories -Zamfara State





YoY % = 13.18

MoM % = 12.31

YoY % = 95.38

MoM % = 15.45

YoY % = 58.86

MoM % = 2.75

 $\mathbf{\nabla}$ 

YoY % = 22.37

MoM % = 7.47

YoY % = 25.00

MoM % = 1.01

#### METHODOLOGY

Field work is done solely by over 700 NBS Staff in all States of the federation supported by supervisors who are monitored by internal and external observers.

Prices are collected across all the 774 local governments across all States and the FCT from over 10,000 respondents and locations and reflect actual prices households state they actually bought those fuels together with the prices reportedly sold by the fuel suppliers.

The average of all these prices is then reported for each state and the average for the country is the average for the state.

NBS audit team subsequently conducts randomly selected verification of prices recorded.

#### ACKNOWLEDGEMENTS/CONTACTS

#### Acknowledgements

We acknowledge our technical partners, Proshare in the design, concept and production of this publication.

## proshare

