



Report Date: June 2021

Data Source: National Bureau of Statistics (NBS)

CONTENTS

Executive Summary	1
Average Transport Fare Across States	
-States Bus Journey Within City, Per Drop Constant Route	2
-States Bus Journey Intercity, State Route, Charge per person · · · · · · · · · · · · · · · · · · ·	3
-Air Fare Charge for Specified Routes Single Journey · · · · · · · · · · · · · · · · · · ·	4
-Journey by Motorcycle (Okada) Per Drop ·····	5
-Waterway Passenger Transport ·····	6
Average Transport Fare by Categories - All States	7
Abia·····	,
Abuja ·····	
Adamawa ·····	-
Akwa Ibom · · · · · · · · · · · · · · · · · · ·	
Anambra····	11
Bauchi · · · · · · · · · · · · · · · · · · ·	12
Bayelsa · · · · · · · · · · · · · · · · · · ·	13
Benue · · · · · · · · · · · · · · · · · · ·	14
Borno·····	15
Cross River	
Delta	
Ebonyi · · · · · · · · · · · · · · · · · · ·	
	19
Ekiti	
Enugu ·····	21
Gombe····	
Imo·····	
Jigawa · · · · · · · · · · · · · · · · · ·	24
Kaduna ····	
Kano····	
Katsina ····	
Kebbi····	28
Kogi·····	29
Kwara ·····	30
Lagos ·····	31
Nassarawa ····	32
Niger	. 33
Ogun	34
Ondo	35
Osun ····	36
Oyo	37
Plateau ····	38
Rivers····	39
Sokoto····	40
Taraba · · · · · · · · · · · · · · · · · ·	41
Yobe · · · · · · · · · · · · · · · · · · ·	42
Zamfara ·····	43
Methodology	44
Acknowledgment and Contact	45

EXECUTIVE SUMMARY

The Transport fare Watch report for May 2021 covers the following categories namely bus journey within the city per drop constant route; bus journey intercity, state route, charge per person; air fare charge for specified routes single journey; journey by motorcycle (Okada) per drop; and water way passenger transport.

Average fare paid by commuters for bus journey within the city increased by 3.36% month-on-month and by 79.39% year-on-year to N399.06 in May 2021 from N386.10 in April 2021. States with highest bus journey fare within city were Zamfara (N643.10), Bauchi (N599.55) and Taraba (N520.38) while States with lowest bus journey fare within city were Oyo (N202.15), Abia (N215.04) and Borno (N269.77).

Average fare paid by commuters for bus journey intercity increased by 1.79% month-on-month and by 38.09% year-on-year to N2,490.60 in May 2021 from N2,446.86 in April 2021. States with highest bus journey fare intercity were Abuja FCT (N4,600.47), Lagos (N3,570.64) and Sokoto (N3,370.24) while States with lowest bus journey fare within city were Bayelsa (N1,780.22), Bauchi (N1,800.06) and Enugu (N1,827.10).

Average fare paid by air passengers for specified routes single journey increased by 0.39% month-on-month and by 18.90% year-on-year to N36,552.70 in May 2021 from N36,409.46 in April 2021. States with highest air fare were Bauchi (N38,600.00), Anambra, Lagos, Rivers (N38,500.00), Abuja FCT (N38,000.00) while States with lowest air fare were Akwa-Ibom (N32,600.00), Sokoto (N33,600.00), and Enugu (N35,400.00).

Average fare paid by commuters for journey by motorcycle per drop increased by 2.30% month-on-month and by 85.83% year-on-year to N282.67 in May 2021 from N276.30 in April 2021. States with highest journey fare by motorcycle per drop were Lagos (N450.17), Yobe (N450.10) and Taraba (N445.17) while states with lowest journey fare by motorcycle per drop were Adamawa (N100.08), Katsina (N165.40) and Abuja FCT (N169.17).

Average fare paid by passengers for water way passenger transport increased by 0.99% month-on-month and by 35.37% year-on-year to N828.35 in May 2021 from N820.23 in April 2021. States with highest fare by water way passenger transport were Delta (N2,450.60), Bayelsa (N2,386.42) and Rivers (N2,295.25) while states with lowest fare by water way passenger transport were Borno (N263.85), Gombe (N320.40) and Kebbi (N360.09).

Average Transport Fare Across States

-Bus Journey Within City, Per Drop Constant Route





STATES WITH THE HIGHEST AVERAGE PRICES IN MAY 2021

	May- 21	YoY %	MoM %
ZAMFARA	N643.10	47.84%	3.67%
BAUCHI	N599.55	361.19%	-0.13%
TARABA	N520.38	100.15%	4.06%


	May- 21	YoY %	MoM %
ОУО	N202.15	-10.95%	1.04%
ABIA	N219.55	36.37%	2.10%
BORNO	N269.77	68.61%	2.40%



Average Transport Fare Across States

-Bus Journey Intercity, State Route, Charge Per Person

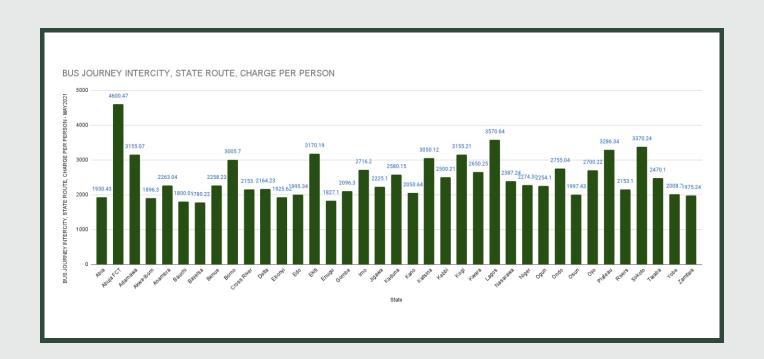




STATES WITH THE HIGHEST AVERAGE PRICES IN MAY 2021

	May- 21	YoY %	MoM %
ABUJA FCT	N4600.47	10.85%	0.14%
LAGOS	N3570.64	45.74%	2.01%
sокото	N3370.24	49.13%	0.90%

	May- 21	YoY %	MoM %
BAYELSA	N1780.22	45.92%	0.89%
BAUCHI	N1800.06	48.15%	1.01%
ENUGU	N1827.10	58.88%	1.48%



Average Transport Fare Across States
-Air Fare Charge For Specified Routes Single Journey

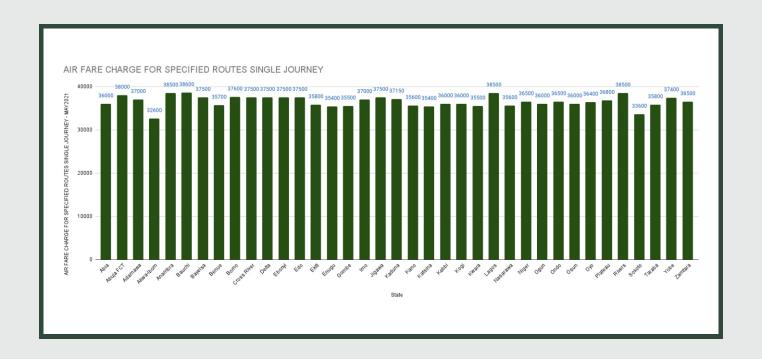




STATES WITH THE HIGHEST AVERAGE PRICES IN MAY 2021

	May- 21	YoY%	MoM%
BAUCHI	N38600.00	13.53%	0.13%
ANAMBRA	N38500.00	14.07%	-0.39%
LAGOS	N38500.00	14.58%	0.26%

	May- 21	YoY%	MoM%
AKWA- IBOM	N32600.00	18.55%	-0.46%
ѕокото	N33600.00	49.33%	0.30%
ENUGU	N35400.00	8.26%	0.57%



Average Transport Fare Across States -Journey by Motorcycle (Okada) Per Drop

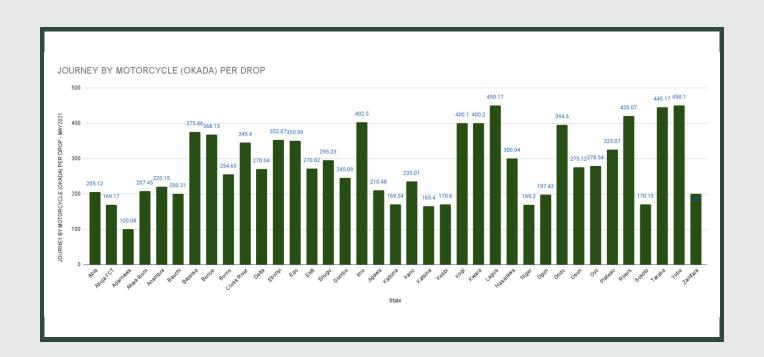




STATES WITH THE HIGHEST AVERAGE PRICES IN MAY 2021


	May- 21	YoY%	MoM%
LAGOS	N450.17	86.02%	3.44%
YOBE	N450.10	100.94%	-1.08%
TARABA	N445.17	139.34%	3.40%

	May- 21	YoY%	MoM%
ADAMAWA	N100.08	33.44%	5.24%
KATSINA	N165.40	126.58%	6.68%
ABUJA FCT	N169.17	45.84%	0.53%



Average Transport Fare Across States -Waterway Passenger Transport

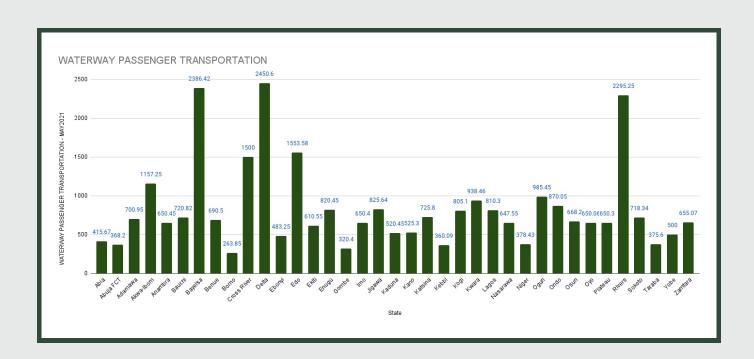




STATES WITH THE HIGHEST AVERAGE PRICES IN MAY 2021

	May- 21	YoY%	MoM%
DELTA	N2450.60	23.77%	2.11%
BAYELSA	N2386.42	24.29%	1.18%
RIVERS	N2295.25	24.74%	-0.21%

	May- 21	YoY%	MoM%
BORNO	N263.85	96.90%	1.43%
GOMBE	N320.40	66.01%	1.52%
KEBBI	N360.09	42.33%	2.69%



Average Transport Fare by Categories -Abia State



MAY 2021



BUS JOURNEY WITHIN CITY, PER DROP CONSTANT ROUTE

N219.55



BUS JOURNEY INTERCITY, STATE ROUTE, CHARGE PER PERSON

N1930.43



AIR FARE CHARGE FOR SPECIFIED ROUTES SINGLE JOURNEY

N36000.00



JOURNEY BY MOTORCYCLE (OKADA) PER DROP

N205.12



WATER TRANSPORT: WATER WAY PASSENGER TRANSPORTATION

N415.67

APRIL 2021



BUS JOURNEY WITHIN CITY, PER DROP CONSTANT ROUTE

N215.04



BUS JOURNEY INTERCITY, STATE ROUTE, CHARGE PER PERSON

N1900.20



AIR FARE CHARGE FOR SPECIFIED ROUTES SINGLE JOURNEY

N35500.00



JOURNEY BY MOTORCYCLE (OKADA) PER DROP

N199.57



WATER TRANSPORT: WATER WAY PASSENGER TRANSPORTATION

N420.15

YoY % & MoM %



BUS JOURNEY WITHIN CITY, PER DROP CONSTANT ROUTE

YoY % = 36.37 MoM % = 2.10



BUS JOURNEY INTERCITY, STATE ROUTE, CHARGE PER PERSON

YoY % = 23.98 MoM % = 1.59



AIR FARE CHARGE FOR SPECIFIED ROUTES SINGLE JOURNEY

YoY % = 7.30 MoM % = 1.41



JOURNEY BY MOTORCYCLE (OKADA) PER DROP

YoY % = 34.95 MoM % = 2.78



WATER TRANSPORT: WATER WAY PASSENGER TRANSPORTATION

YoY % = 38.56 MoM % = -1.07

Average Transport Fare by Categories -FCT Abuja



MAY 2021



BUS JOURNEY WITHIN CITY, PER DROP CONSTANT ROUTE

N421.80



BUS JOURNEY INTERCITY, STATE ROUTE, CHARGE PER PERSON

N4600.47



AIR FARE CHARGE FOR SPECIFIED ROUTES SINGLE JOURNEY

N38000.00



JOURNEY BY MOTORCYCLE (OKADA) PER DROP

N169.17



WATER TRANSPORT: WATER WAY PASSENGER TRANSPORTATION

N368.20

APRIL 2021



BUS JOURNEY WITHIN CITY, PER DROP CONSTANT ROUTE

N400.35



BUS JOURNEY INTERCITY, STATE ROUTE, CHARGE PER PERSON

N4594.21



AIR FARE CHARGE FOR SPECIFIED ROUTES SINGLE JOURNEY

N38000.00



JOURNEY BY MOTORCYCLE (OKADA) PER DROP

N168.27



WATER TRANSPORT: WATER WAY PASSENGER TRANSPORTATION

N356.22

YoY % & MoM %



BUS JOURNEY WITHIN CITY, PER DROP CONSTANT ROUTE

YoY % = 24.79 MoM % = 5.36



BUS JOURNEY INTERCITY, STATE ROUTE, CHARGE PER PERSON

YoY % = 10.85 MoM % = 0.14



AIR FARE CHARGE FOR SPECIFIED ROUTES SINGLE JOURNEY

YoY % = 11.76 MoM % = 0.00



JOURNEY BY MOTORCYCLE (OKADA) PER DROP

YoY % = 45.84 MoM % = 0.53



WATER TRANSPORT: WATER WAY PASSENGER TRANSPORTATION

YoY % = 49.07 MoM % = 3.36

Average Transport Fare by Categories -Adamawa State



MAY 2021



BUS JOURNEY WITHIN CITY, PER DROP CONSTANT ROUTE

N408.30



BUS JOURNEY INTERCITY, STATE ROUTE, CHARGE PER PERSON

N3155.07



AIR FARE CHARGE FOR SPECIFIED ROUTES SINGLE JOURNEY

N37000.00



JOURNEY BY MOTORCYCLE (OKADA) PER DROP

N100.08



WATER TRANSPORT: WATER WAY PASSENGER TRANSPORTATION

N700.95

APRIL 2021



BUS JOURNEY WITHIN CITY, PER DROP CONSTANT ROUTE

N397.83



BUS JOURNEY INTERCITY, STATE ROUTE, CHARGE PER PERSON

N3000.00



AIR FARE CHARGE FOR SPECIFIED ROUTES SINGLE JOURNEY

N36800.00



JOURNEY BY MOTORCYCLE (OKADA) PER DROP

N95.10



WATER TRANSPORT: WATER WAY PASSENGER TRANSPORTATION

N700.18

YoY % & MoM %



BUS JOURNEY WITHIN CITY, PER DROP CONSTANT ROUTE

YoY % = 61.38 MoM % = 2.63



BUS JOURNEY INTERCITY, STATE ROUTE, CHARGE PER PERSON

YoY % = 18.88 MoM % = 5.17



AIR FARE CHARGE FOR SPECIFIED ROUTES SINGLE JOURNEY

YoY % = 10.12 MoM % = 0.54



JOURNEY BY MOTORCYCLE (OKADA) PER DROP

YoY % = 33.44 MoM % = 5.24



WATER TRANSPORT: WATER WAY PASSENGER TRANSPORTATION

YoY % = 16.83 MoM % = 0.11

Average Transport Fare by Categories -Akwa Ibom State



MAY 2021



BUS JOURNEY WITHIN CITY, PER DROP CONSTANT ROUTE

N440.10



BUS JOURNEY INTERCITY, STATE ROUTE, CHARGE PER PERSON

N1896.30



AIR FARE CHARGE FOR SPECIFIED ROUTES SINGLE JOURNEY

N32600.00



JOURNEY BY MOTORCYCLE (OKADA) PER DROP

N207.45



WATER TRANSPORT: WATER WAY PASSENGER TRANSPORTATION

N1157.25

APRIL 2021



BUS JOURNEY WITHIN CITY, PER DROP CONSTANT ROUTE

N425.02



BUS JOURNEY INTERCITY, STATE ROUTE, CHARGE PER PERSON

N1855.00



AIR FARE CHARGE FOR SPECIFIED ROUTES SINGLE JOURNEY

N32750.00



JOURNEY BY MOTORCYCLE (OKADA) PER DROP

N200.00



WATER TRANSPORT: WATER WAY PASSENGER TRANSPORTATION

N1105.64

YoY % & MoM %



BUS JOURNEY WITHIN CITY, PER DROP CONSTANT ROUTE

YoY % = 54.42 MoM % = 3.55



BUS JOURNEY INTERCITY, STATE ROUTE, CHARGE PER PERSON

YoY % = 30.42 MoM % = 2.23



AIR FARE CHARGE FOR SPECIFIED ROUTES SINGLE JOURNEY

YoY % = 18.55 MoM % = -0.46



JOURNEY BY MOTORCYCLE (OKADA) PER DROP

YoY % = 97.57 MoM % = 3.72



WATER TRANSPORT: WATER WAY PASSENGER TRANSPORTATION

YoY % = 28.87 MoM % = 4.67

Average Transport Fare by Categories -Anambra State



MAY 2021



BUS JOURNEY WITHIN CITY, PER DROP CONSTANT ROUTE

N298.24



BUS JOURNEY INTERCITY, STATE ROUTE, CHARGE PER PERSON

N2263.04



AIR FARE CHARGE FOR SPECIFIED ROUTES SINGLE JOURNEY

N38500.00



JOURNEY BY MOTORCYCLE (OKADA) PER DROP

N220.15



WATER TRANSPORT: WATER WAY PASSENGER TRANSPORTATION

N650.45

APRIL 2021



BUS JOURNEY WITHIN CITY, PER DROP CONSTANT ROUTE

N283.21



BUS JOURNEY INTERCITY, STATE ROUTE, CHARGE PER PERSON

N2215.48



AIR FARE CHARGE FOR SPECIFIED ROUTES SINGLE JOURNEY

N38650.00



JOURNEY BY MOTORCYCLE (OKADA) PER DROP

N217.20



WATER TRANSPORT: WATER WAY PASSENGER TRANSPORTATION

N655.78

YoY % & MoM %



BUS JOURNEY WITHIN CITY, PER DROP CONSTANT ROUTE

YoY % = 60.34 MoM % = 5.31



BUS JOURNEY INTERCITY, STATE ROUTE, CHARGE PER PERSON

YoY % = 38.41 MoM % = 2.15



AIR FARE CHARGE FOR SPECIFIED ROUTES SINGLE JOURNEY

YoY % = 14.07 MoM % = -0.39



JOURNEY BY MOTORCYCLE (OKADA) PER DROP

YoY % = 66.78 MoM % = 1.36



WATER TRANSPORT: WATER WAY PASSENGER TRANSPORTATION

YoY % = 42.33 MoM % = -0.81

Average Transport Fare by Categories -Bauchi State



MAY 2021



BUS JOURNEY WITHIN CITY, PER DROP CONSTANT ROUTE

N599.55



BUS JOURNEY INTERCITY, STATE ROUTE, CHARGE PER PERSON

N1800.06



AIR FARE CHARGE FOR SPECIFIED ROUTES SINGLE JOURNEY

N38600.00



JOURNEY BY MOTORCYCLE (OKADA) PER DROP

N200.31



WATER TRANSPORT: WATER WAY PASSENGER TRANSPORTATION

N720.82

APRIL 2021



BUS JOURNEY WITHIN CITY, PER DROP CONSTANT ROUTE

N600.35



BUS JOURNEY INTERCITY, STATE ROUTE, CHARGE PER PERSON

N1782.12



AIR FARE CHARGE FOR SPECIFIED ROUTES SINGLE JOURNEY

N38550.00



JOURNEY BY MOTORCYCLE (OKADA) PER DROP

N190.30



WATER TRANSPORT: WATER WAY PASSENGER TRANSPORTATION

N725.84

YoY % & MoM %



BUS JOURNEY WITHIN CITY, PER DROP CONSTANT ROUTE

YoY % = 361.19 MoM % = -0.13



BUS JOURNEY INTERCITY, STATE ROUTE, CHARGE PER PERSON

YoY % = 48.15 MoM % = 1.01



AIR FARE CHARGE FOR SPECIFIED ROUTES SINGLE JOURNEY

YoY % = 13.53 MoM % = 0.13



JOURNEY BY MOTORCYCLE (OKADA) PER DROP

YoY % = 69.75 MoM % = 5.26



WATER TRANSPORT: WATER WAY PASSENGER TRANSPORTATION

YoY % = 41.34 MoM % = -0.69

Average Transport Fare by Categories -Bayelsa State



MAY 2021



BUS JOURNEY WITHIN CITY, PER DROP CONSTANT ROUTE

N358.37



BUS JOURNEY INTERCITY, STATE ROUTE, CHARGE PER PERSON

N1780.22



AIR FARE CHARGE FOR SPECIFIED ROUTES SINGLE JOURNEY

N37500.00



JOURNEY BY MOTORCYCLE (OKADA) PER DROP

N375.46



WATER TRANSPORT: WATER WAY PASSENGER TRANSPORTATION

N2386.42

APRIL 2021



BUS JOURNEY WITHIN CITY, PER DROP CONSTANT ROUTE

N351.23



BUS JOURNEY INTERCITY, STATE ROUTE, CHARGE PER PERSON

N1764.55



AIR FARE CHARGE FOR SPECIFIED ROUTES SINGLE JOURNEY

N37000.00



JOURNEY BY MOTORCYCLE (OKADA) PER DROP

N364.12



WATER TRANSPORT: WATER WAY PASSENGER TRANSPORTATION

N2358.60

YoY % & MoM %



BUS JOURNEY WITHIN CITY, PER DROP CONSTANT ROUTE

YoY % = 44.50 MoM % = 2.03



BUS JOURNEY INTERCITY, STATE ROUTE, CHARGE PER PERSON

YoY % = 45.92 MoM % = 0.89



AIR FARE CHARGE FOR SPECIFIED ROUTES SINGLE JOURNEY

YoY % = 15.74 MoM % = 1.35



JOURNEY BY MOTORCYCLE (OKADA) PER DROP

YoY % = 73.02 MoM % = 3.11



WATER TRANSPORT: WATER WAY PASSENGER TRANSPORTATION

YoY % = 24.29 MoM % = 1.18

Average Transport Fare by Categories -Benue State



MAY 2021



BUS JOURNEY WITHIN CITY, PER DROP CONSTANT ROUTE

N300.07



BUS JOURNEY INTERCITY, STATE ROUTE, CHARGE PER PERSON

N2258.23



AIR FARE CHARGE FOR SPECIFIED ROUTES SINGLE JOURNEY

N35700.00



JOURNEY BY MOTORCYCLE (OKADA) PER DROP

N368.15



WATER TRANSPORT: WATER WAY PASSENGER TRANSPORTATION

N690.50

APRIL 2021



BUS JOURNEY WITHIN CITY, PER DROP CONSTANT ROUTE

N295.10



BUS JOURNEY INTERCITY, STATE ROUTE, CHARGE PER PERSON

N2235.05



AIR FARE CHARGE FOR SPECIFIED ROUTES SINGLE JOURNEY

N35500.00



JOURNEY BY MOTORCYCLE (OKADA) PER DROP

N360.24



WATER TRANSPORT: WATER WAY PASSENGER TRANSPORTATION

N700.50

YoY % & MoM %



BUS JOURNEY WITHIN CITY, PER DROP CONSTANT ROUTE

YoY % = 56.29 MoM % = 1.68



BUS JOURNEY INTERCITY, STATE ROUTE, CHARGE PER PERSON

YoY % = 2.04 MoM % = 1.04



AIR FARE CHARGE FOR SPECIFIED ROUTES SINGLE JOURNEY

YoY % = 10.53 MoM % = 0.56



JOURNEY BY MOTORCYCLE (OKADA) PER DROP

YoY % = 84.08 MoM % = 2.20



WATER TRANSPORT: WATER WAY PASSENGER TRANSPORTATION

YoY % = 33.30 MoM % = -1.43

Average Transport Fare by Categories-Borno State



MAY 2021



BUS JOURNEY WITHIN CITY, PER DROP CONSTANT ROUTE

N269.77



BUS JOURNEY INTERCITY, STATE ROUTE, CHARGE PER PERSON

N3005.70



AIR FARE CHARGE FOR SPECIFIED ROUTES SINGLE JOURNEY

N37600.00



JOURNEY BY MOTORCYCLE (OKADA) PER DROP

N254.65



WATER TRANSPORT: WATER WAY PASSENGER TRANSPORTATION

N263.85

APRIL 2021



BUS JOURNEY WITHIN CITY, PER DROP CONSTANT ROUTE

N263.45



BUS JOURNEY INTERCITY, STATE ROUTE, CHARGE PER PERSON

N2997.30



AIR FARE CHARGE FOR SPECIFIED ROUTES SINGLE JOURNEY

N37650.00



JOURNEY BY MOTORCYCLE (OKADA) PER DROP

N250.90



WATER TRANSPORT: WATER WAY PASSENGER TRANSPORTATION

N260.14

YoY % & MoM %



BUS JOURNEY WITHIN CITY, PER DROP CONSTANT ROUTE

YoY % = 68.61 MoM % = 2.40



BUS JOURNEY INTERCITY, STATE ROUTE, CHARGE PER PERSON

YoY % = 13.85 MoM % = 0.28



AIR FARE CHARGE FOR SPECIFIED ROUTES SINGLE JOURNEY

YoY % = 17.50 MoM % = -0.13



JOURNEY BY MOTORCYCLE (OKADA) PER DROP

YoY % = 112.21 MoM % = 1.49



WATER TRANSPORT: WATER WAY PASSENGER TRANSPORTATION

YoY % = 96.90 MoM % = 1.43

Average Transport Fare by Categories -Cross river State



MAY 2021



BUS JOURNEY WITHIN CITY, PER DROP CONSTANT ROUTE

N497.64



BUS JOURNEY INTERCITY, STATE ROUTE, CHARGE PER PERSON

N2153.10



AIR FARE CHARGE FOR SPECIFIED ROUTES SINGLE JOURNEY

N37500.00



JOURNEY BY MOTORCYCLE (OKADA) PER DROP

N345.40



WATER TRANSPORT: WATER WAY PASSENGER TRANSPORTATION

N1500.00

APRIL 2021



BUS JOURNEY WITHIN CITY, PER DROP CONSTANT ROUTE

N490.55



BUS JOURNEY INTERCITY, STATE ROUTE, CHARGE PER PERSON

N2100.17



AIR FARE CHARGE FOR SPECIFIED ROUTES SINGLE JOURNEY

N37450.00



JOURNEY BY MOTORCYCLE (OKADA) PER DROP

N325.12



WATER TRANSPORT: WATER WAY PASSENGER TRANSPORTATION

N1500.00

YoY % & MoM %



BUS JOURNEY WITHIN CITY, PER DROP CONSTANT ROUTE

YoY % = 55.51 MoM % = 1.45



BUS JOURNEY INTERCITY, STATE ROUTE, CHARGE PER PERSON

YoY % = 52.16 MoM % = 2.52



AIR FARE CHARGE FOR SPECIFIED ROUTES SINGLE JOURNEY

YoY % = 22.35 MoM % = 0.13



JOURNEY BY MOTORCYCLE (OKADA) PER DROP

YoY % = 122.84 MoM % = 6.24



WATER TRANSPORT: WATER WAY PASSENGER TRANSPORTATION

YoY % = 50.00 MoM % = 0.00

Average Transport Fare by Categories -Delta State



MAY 2021



BUS JOURNEY WITHIN CITY, PER DROP CONSTANT ROUTE

N400.09



BUS JOURNEY INTERCITY, STATE ROUTE, CHARGE PER PERSON

N2164.23



AIR FARE CHARGE FOR SPECIFIED ROUTES SINGLE JOURNEY

N37500.00



JOURNEY BY MOTORCYCLE (OKADA) PER DROP

N270.04



WATER TRANSPORT: WATER WAY PASSENGER TRANSPORTATION

N2450.60

APRIL 2021



BUS JOURNEY WITHIN CITY, PER DROP CONSTANT ROUTE

N397.30



BUS JOURNEY INTERCITY, STATE ROUTE, CHARGE PER PERSON

N2150.06



AIR FARE CHARGE FOR SPECIFIED ROUTES SINGLE JOURNEY

N37300.00



JOURNEY BY MOTORCYCLE (OKADA) PER DROP

N260.28



WATER TRANSPORT: WATER WAY PASSENGER TRANSPORTATION

N2400.00

YoY % & MoM %



BUS JOURNEY WITHIN CITY, PER DROP CONSTANT ROUTE

YoY % = 101.05 MoM % = 0.70



BUS JOURNEY INTERCITY, STATE ROUTE, CHARGE PER PERSON

YoY % = 48.23 MoM % = 0.66



AIR FARE CHARGE FOR SPECIFIED ROUTES SINGLE JOURNEY

YoY % = 13.64 MoM % = 0.54



JOURNEY BY MOTORCYCLE (OKADA) PER DROP

YoY % = 175.55 MoM % = 3.75



WATER TRANSPORT: WATER WAY PASSENGER TRANSPORTATION

YoY % = 23.77 MoM % = 2.11

Average Transport Fare by Categories -Ebonyi State



MAY 2021



BUS JOURNEY WITHIN CITY, PER DROP CONSTANT ROUTE

N325.34



BUS JOURNEY INTERCITY, STATE ROUTE, CHARGE PER PERSON

N1925.62



AIR FARE CHARGE FOR SPECIFIED ROUTES SINGLE JOURNEY

N37500.00



JOURNEY BY MOTORCYCLE (OKADA) PER DROP

N352.07



WATER TRANSPORT: WATER WAY PASSENGER TRANSPORTATION

N483.25

APRIL 2021



BUS JOURNEY WITHIN CITY, PER DROP CONSTANT ROUTE

N305.80



BUS JOURNEY INTERCITY, STATE ROUTE, CHARGE PER PERSON

N1850.31



AIR FARE CHARGE FOR SPECIFIED ROUTES SINGLE JOURNEY

N37650.00



JOURNEY BY MOTORCYCLE (OKADA) PER DROP

N349.88



WATER TRANSPORT: WATER WAY PASSENGER TRANSPORTATION

N476.25

YoY % & MoM %



BUS JOURNEY WITHIN CITY, PER DROP CONSTANT ROUTE

YoY % = 62.67 MoM % = 6.39



BUS JOURNEY INTERCITY, STATE ROUTE, CHARGE PER PERSON

YoY % = 35.13 MoM % = 4.07



AIR FARE CHARGE FOR SPECIFIED ROUTES SINGLE JOURNEY

YoY % = 15.03 MoM % = -0.40



JOURNEY BY MOTORCYCLE (OKADA) PER DROP

YoY % = 69.26 MoM % = 0.63



WATER TRANSPORT: WATER WAY PASSENGER TRANSPORTATION

YoY % = 89.51 MoM % = 1.47

Average Transport Fare by Categories -Edo State



MAY 2021



BUS JOURNEY WITHIN CITY, PER DROP CONSTANT ROUTE

N403.70



BUS JOURNEY INTERCITY, STATE ROUTE, CHARGE PER PERSON

N1995.34



AIR FARE CHARGE FOR SPECIFIED ROUTES SINGLE JOURNEY

N37500.00



JOURNEY BY MOTORCYCLE (OKADA) PER DROP

N350.09



WATER TRANSPORT: WATER WAY PASSENGER TRANSPORTATION

N1553.58

APRIL 2021



BUS JOURNEY WITHIN CITY, PER DROP CONSTANT ROUTE

N394.55



BUS JOURNEY INTERCITY, STATE ROUTE, CHARGE PER PERSON

N1984.35



AIR FARE CHARGE FOR SPECIFIED ROUTES SINGLE JOURNEY

N37300.00



JOURNEY BY MOTORCYCLE (OKADA) PER DROP

N330.15



WATER TRANSPORT: WATER WAY PASSENGER TRANSPORTATION

N1510.08

YoY % & MoM %



BUS JOURNEY WITHIN CITY, PER DROP CONSTANT ROUTE

YoY % = 108.09 MoM % = 2.32



BUS JOURNEY INTERCITY, STATE ROUTE, CHARGE PER PERSON

YoY % = 62.88 MoM % = 0.55



AIR FARE CHARGE FOR SPECIFIED ROUTES SINGLE JOURNEY

YoY % = 19.05 MoM % = 0.54



JOURNEY BY MOTORCYCLE (OKADA) PER DROP

YoY % = 56.29 MoM % = 6.04



WATER TRANSPORT: WATER WAY PASSENGER TRANSPORTATION

YoY % = 60.16 MoM % = 2.88

Average Transport Fare by Categories -Ekiti State



MAY 2021



BUS JOURNEY WITHIN CITY, PER DROP CONSTANT ROUTE

N500.20



BUS JOURNEY INTERCITY, STATE ROUTE, CHARGE PER PERSON

N3170.19



AIR FARE CHARGE FOR SPECIFIED ROUTES SINGLE JOURNEY

N35800.00



JOURNEY BY MOTORCYCLE (OKADA) PER DROP

N270.82



WATER TRANSPORT: WATER WAY PASSENGER TRANSPORTATION

N610.55

APRIL 2021



BUS JOURNEY WITHIN CITY, PER DROP CONSTANT ROUTE

N495.10



BUS JOURNEY INTERCITY, STATE ROUTE, CHARGE PER PERSON

N3050.00



AIR FARE CHARGE FOR SPECIFIED ROUTES SINGLE JOURNEY

N35750.00



JOURNEY BY MOTORCYCLE (OKADA) PER DROP

N264.12



WATER TRANSPORT: WATER WAY PASSENGER TRANSPORTATION

N624.13

YoY % & MoM %



BUS JOURNEY WITHIN CITY, PER DROP CONSTANT ROUTE

YoY % = 73.08 MoM % = 1.03



BUS JOURNEY INTERCITY, STATE ROUTE, CHARGE PER PERSON

YoY % = 36.35 MoM % = 3.94



AIR FARE CHARGE FOR SPECIFIED ROUTES SINGLE JOURNEY

YoY % = 25.83 MoM % = 0.14



JOURNEY BY MOTORCYCLE (OKADA) PER DROP

YoY % = 135.50 MoM % = 2.54



WATER TRANSPORT: WATER WAY PASSENGER TRANSPORTATION

YoY % = 22.11 MoM % = -2.18

Average Transport Fare by Categories -Enugu State



MAY 2021



BUS JOURNEY WITHIN CITY, PER DROP CONSTANT ROUTE

N346.18



BUS JOURNEY INTERCITY, STATE ROUTE, CHARGE PER PERSON

N1827.10



AIR FARE CHARGE FOR SPECIFIED ROUTES SINGLE JOURNEY

N35400.00



JOURNEY BY MOTORCYCLE (OKADA) PER DROP

N295.23



WATER TRANSPORT: WATER WAY PASSENGER TRANSPORTATION

N820.45

APRIL 2021



BUS JOURNEY WITHIN CITY, PER DROP CONSTANT ROUTE

N340.25



BUS JOURNEY INTERCITY, STATE ROUTE, CHARGE PER PERSON

N1800.40



AIR FARE CHARGE FOR SPECIFIED ROUTES SINGLE JOURNEY

N35200.00



JOURNEY BY MOTORCYCLE (OKADA) PER DROP

N290.13



WATER TRANSPORT: WATER WAY PASSENGER TRANSPORTATION

N800.00

YoY % & MoM %



BUS JOURNEY WITHIN CITY, PER DROP CONSTANT ROUTE

YoY % = 57.35 MoM % = 1.74



BUS JOURNEY INTERCITY, STATE ROUTE, CHARGE PER PERSON

YoY % = 58.88 MoM % = 1.48



AIR FARE CHARGE FOR SPECIFIED ROUTES SINGLE JOURNEY

YoY % = 8.26 MoM % = 0.57



JOURNEY BY MOTORCYCLE (OKADA) PER DROP

YoY % = 64.93 MoM % = 1.76



WATER TRANSPORT: WATER WAY PASSENGER TRANSPORTATION

YoY % = 28.20 MoM % = 2.56

Average Transport Fare by Categories-Gombe State



MAY 2021



BUS JOURNEY WITHIN CITY, PER DROP CONSTANT ROUTE

N400.05



BUS JOURNEY INTERCITY, STATE ROUTE, CHARGE PER PERSON

N2096.30



AIR FARE CHARGE FOR SPECIFIED ROUTES SINGLE JOURNEY

N35500.00



JOURNEY BY MOTORCYCLE (OKADA) PER DROP

N245.09



WATER TRANSPORT: WATER WAY PASSENGER TRANSPORTATION

N320.40

APRIL 2021



BUS JOURNEY WITHIN CITY, PER DROP CONSTANT ROUTE

N394.85



BUS JOURNEY INTERCITY, STATE ROUTE, CHARGE PER PERSON

N2070.35



AIR FARE CHARGE FOR SPECIFIED ROUTES SINGLE JOURNEY

N35600.00



JOURNEY BY MOTORCYCLE (OKADA) PER DROP

N230.07



WATER TRANSPORT: WATER WAY PASSENGER TRANSPORTATION

N315.60

YoY % & MoM %



BUS JOURNEY WITHIN CITY, PER DROP CONSTANT ROUTE

YoY % = 122.25 MoM % = 1.32



BUS JOURNEY INTERCITY, STATE ROUTE, CHARGE PER PERSON

YoY % = 24.41 MoM % = 1.25



AIR FARE CHARGE FOR SPECIFIED ROUTES SINGLE JOURNEY

YoY % = 38.13 MoM % = -0.28



JOURNEY BY MOTORCYCLE (OKADA) PER DROP

YoY % = 160.73 MoM % = 6.53



WATER TRANSPORT: WATER WAY PASSENGER TRANSPORTATION

YoY % = 66.01 MoM % = 1.52

Average Transport Fare by Categories -Imo State



MAY 2021



BUS JOURNEY WITHIN CITY, PER DROP CONSTANT ROUTE

N419.57



BUS JOURNEY INTERCITY, STATE ROUTE, CHARGE PER PERSON

N2716.20



AIR FARE CHARGE FOR SPECIFIED ROUTES SINGLE JOURNEY

N37000.00



JOURNEY BY MOTORCYCLE (OKADA) PER DROP

N402.50



WATER TRANSPORT: WATER WAY PASSENGER TRANSPORTATION

N650.40

APRIL 2021



BUS JOURNEY WITHIN CITY, PER DROP CONSTANT ROUTE

N405.61



BUS JOURNEY INTERCITY, STATE ROUTE, CHARGE PER PERSON

N2645.09



AIR FARE CHARGE FOR SPECIFIED ROUTES SINGLE JOURNEY

N36500.00



JOURNEY BY MOTORCYCLE (OKADA) PER DROP

N397.25



WATER TRANSPORT: WATER WAY PASSENGER TRANSPORTATION

N665.20

YoY % & MoM %



BUS JOURNEY WITHIN CITY, PER DROP CONSTANT ROUTE

YoY % = 125.58 MoM % = 3.44



BUS JOURNEY INTERCITY, STATE ROUTE, CHARGE PER PERSON

YoY % = 41.47 MoM % = 2.69



AIR FARE CHARGE FOR SPECIFIED ROUTES SINGLE JOURNEY

YoY % = 12.12 MoM % = 1.37



JOURNEY BY MOTORCYCLE (OKADA) PER DROP

YoY % = 102.26 MoM % = 1.32



WATER TRANSPORT: WATER WAY PASSENGER TRANSPORTATION

YoY % = 21.80 MoM % = -2.22

Average Transport Fare by Categories -Jigawa State



MAY 2021



BUS JOURNEY WITHIN CITY, PER DROP CONSTANT ROUTE

N453.27



BUS JOURNEY INTERCITY, STATE ROUTE, CHARGE PER PERSON

N2225.10



AIR FARE CHARGE FOR SPECIFIED ROUTES SINGLE JOURNEY

N37500.00



JOURNEY BY MOTORCYCLE (OKADA) PER DROP

N210.48



WATER TRANSPORT: WATER WAY PASSENGER TRANSPORTATION

N825.64

APRIL 2021



BUS JOURNEY WITHIN CITY, PER DROP CONSTANT ROUTE

N412.03



BUS JOURNEY INTERCITY, STATE ROUTE, CHARGE PER PERSON

N2200.94



AIR FARE CHARGE FOR SPECIFIED ROUTES SINGLE JOURNEY

N37000.00



JOURNEY BY MOTORCYCLE (OKADA) PER DROP

N205.10



WATER TRANSPORT: WATER WAY PASSENGER TRANSPORTATION

N830.05

YoY % & MoM %



BUS JOURNEY WITHIN CITY, PER DROP CONSTANT ROUTE

YoY % = 138.56 MoM % = 10.01



BUS JOURNEY INTERCITY, STATE ROUTE, CHARGE PER PERSON

YoY % = 45.43 MoM % = 1.10



AIR FARE CHARGE FOR SPECIFIED ROUTES SINGLE JOURNEY

YoY % = 5.93 MoM % = 1.35



JOURNEY BY MOTORCYCLE (OKADA) PER DROP

YoY % = 110.48 MoM % = 2.62



WATER TRANSPORT: WATER WAY PASSENGER TRANSPORTATION

YoY % = 33.17 MoM % = -0.53

Average Transport Fare by Categories -Kaduna State



MAY 2021



BUS JOURNEY WITHIN CITY, PER DROP CONSTANT ROUTE

N392.57



BUS JOURNEY INTERCITY, STATE ROUTE, CHARGE PER PERSON

N2580.15



AIR FARE CHARGE FOR SPECIFIED ROUTES SINGLE JOURNEY

N37150.00



JOURNEY BY MOTORCYCLE (OKADA) PER DROP

N169.54



WATER TRANSPORT: WATER WAY PASSENGER TRANSPORTATION

N520.45

APRIL 2021



BUS JOURNEY WITHIN CITY, PER DROP CONSTANT ROUTE

N380.14



BUS JOURNEY INTERCITY, STATE ROUTE, CHARGE PER PERSON

N2534.03



AIR FARE CHARGE FOR SPECIFIED ROUTES SINGLE JOURNEY

N37000.00



JOURNEY BY MOTORCYCLE (OKADA) PER DROP

N167.82



WATER TRANSPORT: WATER WAY PASSENGER TRANSPORTATION

N506.14

YoY % & MoM %



BUS JOURNEY WITHIN CITY, PER DROP CONSTANT ROUTE

YoY % = 101.32 MoM % = 3.27



BUS JOURNEY INTERCITY, STATE ROUTE, CHARGE PER PERSON

YoY % = 80.18 MoM % = 1.82



AIR FARE CHARGE FOR SPECIFIED ROUTES SINGLE JOURNEY

YoY % = 14.31 MoM % = 0.41



JOURNEY BY MOTORCYCLE (OKADA) PER DROP

YoY % = 71.25 MoM % = 1.02



WATER TRANSPORT: WATER WAY PASSENGER TRANSPORTATION

YoY % = 57.71 MoM % = 2.83

Average Transport Fare by Categories -Kano State



MAY 2021



BUS JOURNEY WITHIN CITY, PER DROP CONSTANT ROUTE

N450.17



BUS JOURNEY INTERCITY, STATE ROUTE, CHARGE PER PERSON

N2050.64



AIR FARE CHARGE FOR SPECIFIED ROUTES SINGLE JOURNEY

N35600.00



JOURNEY BY MOTORCYCLE (OKADA) PER DROP

N235.01



WATER TRANSPORT: WATER WAY PASSENGER TRANSPORTATION

N525.30

APRIL 2021



BUS JOURNEY WITHIN CITY, PER DROP CONSTANT ROUTE

N432.09



BUS JOURNEY INTERCITY, STATE ROUTE, CHARGE PER PERSON

N2065.43



AIR FARE CHARGE FOR SPECIFIED ROUTES SINGLE JOURNEY

N35450.00



JOURNEY BY MOTORCYCLE (OKADA) PER DROP

N240.01



WATER TRANSPORT: WATER WAY PASSENGER TRANSPORTATION

N520.30

YoY % & MoM %



BUS JOURNEY WITHIN CITY, PER DROP CONSTANT ROUTE

YoY % = 132.05 MoM % = 4.18



BUS JOURNEY INTERCITY, STATE ROUTE, CHARGE PER PERSON

YoY % = 66.04 MoM % = -0.72



AIR FARE CHARGE FOR SPECIFIED ROUTES SINGLE JOURNEY

YoY % = 39.61 MoM % = 0.42



JOURNEY BY MOTORCYCLE (OKADA) PER DROP

YoY % = 155.45 MoM % = -2.08



WATER TRANSPORT: WATER WAY PASSENGER TRANSPORTATION

YoY % = 26.58 MoM % = 0.96

Average Transport Fare by Categories -Katsina State



MAY 2021



BUS JOURNEY WITHIN CITY, PER DROP CONSTANT ROUTE

N382.43



BUS JOURNEY INTERCITY, STATE ROUTE, CHARGE PER PERSON

N3050.12



AIR FARE CHARGE FOR SPECIFIED ROUTES SINGLE JOURNEY

N35400.00



JOURNEY BY MOTORCYCLE (OKADA) PER DROP

N165.40



WATER TRANSPORT: WATER WAY PASSENGER TRANSPORTATION

N725.80

APRIL 2021



BUS JOURNEY WITHIN CITY, PER DROP CONSTANT ROUTE

N367.25



BUS JOURNEY INTERCITY, STATE ROUTE, CHARGE PER PERSON

N3000.84



AIR FARE CHARGE FOR SPECIFIED ROUTES SINGLE JOURNEY

N35200.00



JOURNEY BY MOTORCYCLE (OKADA) PER DROP

N155.04



WATER TRANSPORT: WATER WAY PASSENGER TRANSPORTATION

N720.60

YoY % & MoM %



BUS JOURNEY WITHIN CITY, PER DROP CONSTANT ROUTE

YoY % = 54.21 MoM % = 4.13



BUS JOURNEY INTERCITY, STATE ROUTE, CHARGE PER PERSON

YoY % = 54.83 MoM % = 1.64



AIR FARE CHARGE FOR SPECIFIED ROUTES SINGLE JOURNEY

YoY % = 41.60 MoM % = 0.57



JOURNEY BY MOTORCYCLE (OKADA) PER DROP

YoY % = 126.58 MoM % = 6.68



WATER TRANSPORT: WATER WAY PASSENGER TRANSPORTATION

YoY % = 59.87 MoM % = 0.72

Average Transport Fare by Categories -Kebbi State



MAY 2021



BUS JOURNEY WITHIN CITY, PER DROP CONSTANT ROUTE

N340.08



BUS JOURNEY INTERCITY, STATE ROUTE, CHARGE PER PERSON

N2500.21



AIR FARE CHARGE FOR SPECIFIED ROUTES SINGLE JOURNEY

N36000.00



JOURNEY BY MOTORCYCLE (OKADA) PER DROP

N170.60



WATER TRANSPORT: WATER WAY PASSENGER TRANSPORTATION

N360.09

APRIL 2021



BUS JOURNEY WITHIN CITY, PER DROP CONSTANT ROUTE

N320.15



BUS JOURNEY INTERCITY, STATE ROUTE, CHARGE PER PERSON

N2460.32



AIR FARE CHARGE FOR SPECIFIED ROUTES SINGLE JOURNEY

N36000.00



JOURNEY BY MOTORCYCLE (OKADA) PER DROP

N165.40



WATER TRANSPORT: WATER WAY PASSENGER TRANSPORTATION

N350.65

YoY % & MoM %



BUS JOURNEY WITHIN CITY, PER DROP CONSTANT ROUTE

YoY % = 126.72 MoM % = 6.23



BUS JOURNEY INTERCITY, STATE ROUTE, CHARGE PER PERSON

YoY % = 28.48 MoM % = 1.62



AIR FARE CHARGE FOR SPECIFIED ROUTES SINGLE JOURNEY

YoY % = 11.11 MoM % = 0.00



JOURNEY BY MOTORCYCLE (OKADA) PER DROP

YoY % = 108.05 MoM % = 3.14



WATER TRANSPORT: WATER WAY PASSENGER TRANSPORTATION

YoY % = 42.33 MoM % = 2.69

Average Transport Fare by Categories -Kogi State



MAY 2021



BUS JOURNEY WITHIN CITY, PER DROP CONSTANT ROUTE

N382.15



BUS JOURNEY INTERCITY, STATE ROUTE, CHARGE PER PERSON

N3155.21



AIR FARE CHARGE FOR SPECIFIED ROUTES SINGLE JOURNEY

N36000.00



JOURNEY BY MOTORCYCLE (OKADA) PER DROP

N400.10



WATER TRANSPORT: WATER WAY PASSENGER TRANSPORTATION

N805.10

APRIL 2021



BUS JOURNEY WITHIN CITY, PER DROP CONSTANT ROUTE

N364.21



BUS JOURNEY INTERCITY, STATE ROUTE, CHARGE PER PERSON

N3100.88



AIR FARE CHARGE FOR SPECIFIED ROUTES SINGLE JOURNEY

N35500.00



JOURNEY BY MOTORCYCLE (OKADA) PER DROP

N409.78



WATER TRANSPORT: WATER WAY PASSENGER TRANSPORTATION

N810.50

YoY % & MoM %



BUS JOURNEY WITHIN CITY, PER DROP CONSTANT ROUTE

YoY % = 49.86 MoM % = 4.93



BUS JOURNEY INTERCITY, STATE ROUTE, CHARGE PER PERSON

YoY % = 52.06 MoM % = 1.75



AIR FARE CHARGE FOR SPECIFIED ROUTES SINGLE JOURNEY

YoY % = 15.20 MoM % = 1.41



JOURNEY BY MOTORCYCLE (OKADA) PER DROP

YoY % = 66.71 MoM % = -2.36



WATER TRANSPORT: WATER WAY PASSENGER TRANSPORTATION

YoY % = 44.03 MoM % = -0.67

Average Transport Fare by Categories-Kwara State



MAY 2021



BUS JOURNEY WITHIN CITY, PER DROP CONSTANT ROUTE

N300.08



BUS JOURNEY INTERCITY, STATE ROUTE, CHARGE PER PERSON

N2650.25



AIR FARE CHARGE FOR SPECIFIED ROUTES SINGLE JOURNEY

N35500.00



JOURNEY BY MOTORCYCLE (OKADA) PER DROP

N400.20



WATER TRANSPORT: WATER WAY PASSENGER TRANSPORTATION

N938.46

APRIL 2021



BUS JOURNEY WITHIN CITY, PER DROP CONSTANT ROUTE

N297.25



BUS JOURNEY INTERCITY, STATE ROUTE, CHARGE PER PERSON

N2600.41



AIR FARE CHARGE FOR SPECIFIED ROUTES SINGLE JOURNEY

N35400.00



JOURNEY BY MOTORCYCLE (OKADA) PER DROP

N398.65



WATER TRANSPORT: WATER WAY PASSENGER TRANSPORTATION

N905.10

YoY % & MoM %



BUS JOURNEY WITHIN CITY, PER DROP CONSTANT ROUTE

YoY % = 76.52 MoM % = 0.95



BUS JOURNEY INTERCITY, STATE ROUTE, CHARGE PER PERSON

YoY % = 42.26 MoM % = 1.92



AIR FARE CHARGE FOR SPECIFIED ROUTES SINGLE JOURNEY

YoY % = 5.97 MoM % = 0.28



JOURNEY BY MOTORCYCLE (OKADA) PER DROP

YoY % = 90.57 MoM % = 0.39



WATER TRANSPORT: WATER WAY PASSENGER TRANSPORTATION

YoY % = 38.01 MoM % = 3.69

Average Transport Fare by Categories -Lagos State



MAY 2021



BUS JOURNEY WITHIN CITY, PER DROP CONSTANT ROUTE

N450.28



BUS JOURNEY INTERCITY, STATE ROUTE, CHARGE PER PERSON

N3570.64



AIR FARE CHARGE FOR SPECIFIED ROUTES SINGLE JOURNEY

N38500.00



JOURNEY BY MOTORCYCLE (OKADA) PER DROP

N450.17



WATER TRANSPORT: WATER WAY PASSENGER TRANSPORTATION

N810.30

APRIL 2021



BUS JOURNEY WITHIN CITY, PER DROP CONSTANT ROUTE

N451.03



BUS JOURNEY INTERCITY, STATE ROUTE, CHARGE PER PERSON

N3500.20



AIR FARE CHARGE FOR SPECIFIED ROUTES SINGLE JOURNEY

N38400.00



JOURNEY BY MOTORCYCLE (OKADA) PER DROP

N435.21



WATER TRANSPORT: WATER WAY PASSENGER TRANSPORTATION

N800.00

YoY % & MoM %



BUS JOURNEY WITHIN CITY, PER DROP CONSTANT ROUTE

YoY % = 40.71 MoM % = -0.17



BUS JOURNEY INTERCITY, STATE ROUTE, CHARGE PER PERSON

YoY % = 45.74 MoM % = 2.01



AIR FARE CHARGE FOR SPECIFIED ROUTES SINGLE JOURNEY

YoY % = 14.58 MoM % = 0.26



JOURNEY BY MOTORCYCLE (OKADA) PER DROP

YoY % = 86.02 MoM % = 3.44



WATER TRANSPORT: WATER WAY PASSENGER TRANSPORTATION

YoY % = 43.67 MoM % = 1.29

Average Transport Fare by Categories -Nasarawa State



MAY 2021



BUS JOURNEY WITHIN CITY, PER DROP CONSTANT ROUTE

N505.10



BUS JOURNEY INTERCITY, STATE ROUTE, CHARGE PER PERSON

N2387.24



AIR FARE CHARGE FOR SPECIFIED ROUTES SINGLE JOURNEY

N35600.00



JOURNEY BY MOTORCYCLE (OKADA) PER DROP

N300.04



WATER TRANSPORT: WATER WAY PASSENGER TRANSPORTATION

N647.55

APRIL 2021



BUS JOURNEY WITHIN CITY, PER DROP CONSTANT ROUTE

N500.23



BUS JOURNEY INTERCITY, STATE ROUTE, CHARGE PER PERSON

N2340.10



AIR FARE CHARGE FOR SPECIFIED ROUTES SINGLE JOURNEY

N35700.00



JOURNEY BY MOTORCYCLE (OKADA) PER DROP

N297.14



WATER TRANSPORT: WATER WAY PASSENGER TRANSPORTATION

N643.26

YoY % & MoM %



BUS JOURNEY WITHIN CITY, PER DROP CONSTANT ROUTE

YoY % = 68.37 MoM % = 0.97



BUS JOURNEY INTERCITY, STATE ROUTE, CHARGE PER PERSON

YoY % = 35.10 MoM % = 2.01



AIR FARE CHARGE FOR SPECIFIED ROUTES SINGLE JOURNEY

YoY % = 39.06 MoM % = -0.28



JOURNEY BY MOTORCYCLE (OKADA) PER DROP

YoY % = 88.70 MoM % = 0.98



WATER TRANSPORT: WATER WAY PASSENGER TRANSPORTATION

YoY % = 33.24 MoM % = 0.67

Average Transport Fare by Categories -Niger State



MAY 2021



BUS JOURNEY WITHIN CITY, PER DROP CONSTANT ROUTE

N420.67



BUS JOURNEY INTERCITY, STATE ROUTE, CHARGE PER PERSON

N2274.36



AIR FARE CHARGE FOR SPECIFIED ROUTES SINGLE JOURNEY

N36500.00



JOURNEY BY MOTORCYCLE (OKADA) PER DROP

N169.20



WATER TRANSPORT: WATER WAY PASSENGER TRANSPORTATION

N378.43

APRIL 2021



BUS JOURNEY WITHIN CITY, PER DROP CONSTANT ROUTE

N410.25



BUS JOURNEY INTERCITY, STATE ROUTE, CHARGE PER PERSON

N2255.07



AIR FARE CHARGE FOR SPECIFIED ROUTES SINGLE JOURNEY

N36700.00



JOURNEY BY MOTORCYCLE (OKADA) PER DROP

N160.20



WATER TRANSPORT: WATER WAY PASSENGER TRANSPORTATION

N370.02

YoY % & MoM %



BUS JOURNEY WITHIN CITY, PER DROP CONSTANT ROUTE

YoY % = 112.46 MoM % = 2.54



BUS JOURNEY INTERCITY, STATE ROUTE, CHARGE PER PERSON

YoY % = 30.71 MoM % =0.86



AIR FARE CHARGE FOR SPECIFIED ROUTES SINGLE JOURNEY

YoY % = 15.87 MoM % = -0.54



JOURNEY BY MOTORCYCLE (OKADA) PER DROP

YoY % = 61.14 MoM % = 5.62



WATER TRANSPORT: WATER WAY PASSENGER TRANSPORTATION

YoY % = 51.37 MoM % = 2.27

Average Transport Fare by Categories -Ogun State



MAY 2021



BUS JOURNEY WITHIN CITY, PER DROP CONSTANT ROUTE

N370.80



BUS JOURNEY INTERCITY, STATE ROUTE, CHARGE PER PERSON

N2254.10



AIR FARE CHARGE FOR SPECIFIED ROUTES SINGLE JOURNEY

N36000.00



JOURNEY BY MOTORCYCLE (OKADA) PER DROP

N197.43



WATER TRANSPORT: WATER WAY PASSENGER TRANSPORTATION

N985.45

APRIL 2021



BUS JOURNEY WITHIN CITY, PER DROP CONSTANT ROUTE

N364.25



BUS JOURNEY INTERCITY, STATE ROUTE, CHARGE PER PERSON

N2214.60



AIR FARE CHARGE FOR SPECIFIED ROUTES SINGLE JOURNEY

N35600.00



JOURNEY BY MOTORCYCLE (OKADA) PER DROP

N190.75



WATER TRANSPORT: WATER WAY PASSENGER TRANSPORTATION

N1000.00

YoY % & MoM %



BUS JOURNEY WITHIN CITY, PER DROP CONSTANT ROUTE

YoY % = 98.29 MoM % = 1.80



BUS JOURNEY INTERCITY, STATE ROUTE, CHARGE PER PERSON

YoY % = 74.74 MoM % = 1.78



AIR FARE CHARGE FOR SPECIFIED ROUTES SINGLE JOURNEY

YoY % = 16.13 MoM % = 1.12



JOURNEY BY MOTORCYCLE (OKADA) PER DROP

YoY % = -8.60 MoM % = 3.50



WATER TRANSPORT: WATER WAY PASSENGER TRANSPORTATION

YoY % = 15.94 MoM % = -1.46

Average Transport Fare by Categories -Ondo State



MAY 2021



BUS JOURNEY WITHIN CITY, PER DROP CONSTANT ROUTE

N473.82



BUS JOURNEY INTERCITY, STATE ROUTE, CHARGE PER PERSON

N2755.04



AIR FARE CHARGE FOR SPECIFIED ROUTES SINGLE JOURNEY

N36500.00



JOURNEY BY MOTORCYCLE (OKADA) PER DROP

N394.60



WATER TRANSPORT: WATER WAY PASSENGER TRANSPORTATION

N870.05

APRIL 2021



BUS JOURNEY WITHIN CITY, PER DROP CONSTANT ROUTE

N436.25



BUS JOURNEY INTERCITY, STATE ROUTE, CHARGE PER PERSON

N2625.13



AIR FARE CHARGE FOR SPECIFIED ROUTES SINGLE JOURNEY

N36400.00



JOURNEY BY MOTORCYCLE (OKADA) PER DROP

N390.70



WATER TRANSPORT: WATER WAY PASSENGER TRANSPORTATION

N850.09

YoY % & MoM %



BUS JOURNEY WITHIN CITY, PER DROP CONSTANT ROUTE

YoY % = 115.37 MoM % = 8.61



BUS JOURNEY INTERCITY, STATE ROUTE, CHARGE PER PERSON

YoY % = 23.54 MoM % = 4.95



AIR FARE CHARGE FOR SPECIFIED ROUTES SINGLE JOURNEY

YoY % = 14.06 MoM % = 0.27



JOURNEY BY MOTORCYCLE (OKADA) PER DROP

YoY % = 67.91 MoM % = 1.00



WATER TRANSPORT: WATER WAY PASSENGER TRANSPORTATION

YoY % = 24.29 MoM % = 2.35

Average Transport Fare by Categories -Osun State



MAY 2021



BUS JOURNEY WITHIN CITY, PER DROP CONSTANT ROUTE

N346.25



BUS JOURNEY INTERCITY, STATE ROUTE, CHARGE PER PERSON

N1997.43



AIR FARE CHARGE FOR SPECIFIED ROUTES SINGLE JOURNEY

N36000.00



JOURNEY BY MOTORCYCLE (OKADA) PER DROP

N275.12



WATER TRANSPORT: WATER WAY PASSENGER TRANSPORTATION

N668.20

APRIL 2021



BUS JOURNEY WITHIN CITY, PER DROP CONSTANT ROUTE

N340.28



BUS JOURNEY INTERCITY, STATE ROUTE, CHARGE PER PERSON

N1980.24



AIR FARE CHARGE FOR SPECIFIED ROUTES SINGLE JOURNEY

N35650.00



JOURNEY BY MOTORCYCLE (OKADA) PER DROP

N260.35



WATER TRANSPORT: WATER WAY PASSENGER TRANSPORTATION

N660.15

YoY % & MoM %



BUS JOURNEY WITHIN CITY, PER DROP CONSTANT ROUTE

YoY % = 86.16 MoM % = 1.75



BUS JOURNEY INTERCITY, STATE ROUTE, CHARGE PER PERSON

YoY % = 60.18 MoM % = 0.87



AIR FARE CHARGE FOR SPECIFIED ROUTES SINGLE JOURNEY

YoY % = 40.08 MoM % = 0.98



JOURNEY BY MOTORCYCLE (OKADA) PER DROP

YoY % = 53.70 MoM % = 5.67



WATER TRANSPORT: WATER WAY PASSENGER TRANSPORTATION

YoY % = 33.64 MoM % = 1.22

Average Transport Fare by Categories -Oyo State



MAY 2021



BUS JOURNEY WITHIN CITY, PER DROP CONSTANT ROUTE

N202.15



BUS JOURNEY INTERCITY, STATE ROUTE, CHARGE PER PERSON

N2700.22



AIR FARE CHARGE FOR SPECIFIED ROUTES SINGLE JOURNEY

N36400.00



JOURNEY BY MOTORCYCLE (OKADA) PER DROP

N278.54



WATER TRANSPORT: WATER WAY PASSENGER TRANSPORTATION

N650.06

APRIL 2021



BUS JOURNEY WITHIN CITY, PER DROP CONSTANT ROUTE

N200.07



BUS JOURNEY INTERCITY, STATE ROUTE, CHARGE PER PERSON

N2670.30



AIR FARE CHARGE FOR SPECIFIED ROUTES SINGLE JOURNEY

N36250.00



JOURNEY BY MOTORCYCLE (OKADA) PER DROP

N270.16



WATER TRANSPORT: WATER WAY PASSENGER TRANSPORTATION

N605.22

YoY % & MoM %



BUS JOURNEY WITHIN CITY, PER DROP CONSTANT ROUTE

YoY % = -10.95 MoM % = 1.04



BUS JOURNEY INTERCITY, STATE ROUTE, CHARGE PER PERSON

YoY % = 54.30 MoM % = 1.12



AIR FARE CHARGE FOR SPECIFIED ROUTES SINGLE JOURNEY

YoY % = 41.28 MoM % = 0.41



JOURNEY BY MOTORCYCLE (OKADA) PER DROP

YoY % = 190.15 MoM % = 3.10



WATER TRANSPORT: WATER WAY PASSENGER TRANSPORTATION

YoY % = 30.01 MoM % = 7.41

Average Transport Fare by Categories -Plateau State



MAY 2021



BUS JOURNEY WITHIN CITY, PER DROP CONSTANT ROUTE

N467.22



BUS JOURNEY INTERCITY, STATE ROUTE, CHARGE PER PERSON

N3286.34



AIR FARE CHARGE FOR SPECIFIED ROUTES SINGLE JOURNEY

N36800.00



JOURNEY BY MOTORCYCLE (OKADA) PER DROP

N325.07



WATER TRANSPORT: WATER WAY PASSENGER TRANSPORTATION

N650.30

APRIL 2021



BUS JOURNEY WITHIN CITY, PER DROP CONSTANT ROUTE

N435.20



BUS JOURNEY INTERCITY, STATE ROUTE, CHARGE PER PERSON

N3230.06



AIR FARE CHARGE FOR SPECIFIED ROUTES SINGLE JOURNEY

N36500.00



JOURNEY BY MOTORCYCLE (OKADA) PER DROP

N300.00



WATER TRANSPORT: WATER WAY PASSENGER TRANSPORTATION

N655.30

YoY % & MoM %



BUS JOURNEY WITHIN CITY, PER DROP CONSTANT ROUTE

YoY % = 88.40 MoM % = 7.36



BUS JOURNEY INTERCITY, STATE ROUTE, CHARGE PER PERSON

YoY % = 39.84 MoM % = 1.74



AIR FARE CHARGE FOR SPECIFIED ROUTES SINGLE JOURNEY

YoY % = 31.90 MoM % = 0.82



JOURNEY BY MOTORCYCLE (OKADA) PER DROP

YoY % = 170.89 MoM % = 8.36



WATER TRANSPORT: WATER WAY PASSENGER TRANSPORTATION

YoY % = 66.74 MoM % = -0.76

Average Transport Fare by Categories -Rivers State



MAY 2021



BUS JOURNEY WITHIN CITY, PER DROP CONSTANT ROUTE

N290.67



BUS JOURNEY INTERCITY, STATE ROUTE, CHARGE PER PERSON

N2153.10



AIR FARE CHARGE FOR SPECIFIED ROUTES SINGLE JOURNEY

N38500.00



JOURNEY BY MOTORCYCLE (OKADA) PER DROP

N420.07



WATER TRANSPORT: WATER WAY PASSENGER TRANSPORTATION

N2295.25

APRIL 2021



BUS JOURNEY WITHIN CITY, PER DROP CONSTANT ROUTE

N276.20



BUS JOURNEY INTERCITY, STATE ROUTE, CHARGE PER PERSON

N2130.45



AIR FARE CHARGE FOR SPECIFIED ROUTES SINGLE JOURNEY

N38350.00



JOURNEY BY MOTORCYCLE (OKADA) PER DROP

N430.21



WATER TRANSPORT: WATER WAY PASSENGER TRANSPORTATION

N2300.00

YoY % & MoM %



BUS JOURNEY WITHIN CITY, PER DROP CONSTANT ROUTE

YoY % = 85.14 MoM % = 5.24



BUS JOURNEY INTERCITY, STATE ROUTE, CHARGE PER PERSON

YoY % = 23.74 MoM % = 1.06



AIR FARE CHARGE FOR SPECIFIED ROUTES SINGLE JOURNEY

YoY % = 10.00 MoM % = 0.39



JOURNEY BY MOTORCYCLE (OKADA) PER DROP

YoY % = 64.73 MoM % = -2.36



WATER TRANSPORT: WATER WAY PASSENGER TRANSPORTATION

YoY % = 24.74 MoM % = -0.21

Average Transport Fare by Categories -Sokoto State



MAY 2021



BUS JOURNEY WITHIN CITY, PER DROP CONSTANT ROUTE

N359.30



BUS JOURNEY INTERCITY, STATE ROUTE, CHARGE PER PERSON

N3370.24



AIR FARE CHARGE FOR SPECIFIED ROUTES SINGLE JOURNEY

N33600.00



JOURNEY BY MOTORCYCLE (OKADA) PER DROP

N170.15



WATER TRANSPORT: WATER WAY PASSENGER TRANSPORTATION

N718.34

APRIL 2021



BUS JOURNEY WITHIN CITY, PER DROP CONSTANT ROUTE

N325.20



BUS JOURNEY INTERCITY, STATE ROUTE, CHARGE PER PERSON

N3340.30



AIR FARE CHARGE FOR SPECIFIED ROUTES SINGLE JOURNEY

N33500.00



JOURNEY BY MOTORCYCLE (OKADA) PER DROP

N168.40



WATER TRANSPORT: WATER WAY PASSENGER TRANSPORTATION

N723.60

YoY % & MoM %



BUS JOURNEY WITHIN CITY, PER DROP CONSTANT ROUTE

YoY % = 119.09 MoM % = 10.49



BUS JOURNEY INTERCITY, STATE ROUTE, CHARGE PER PERSON

YoY % = 49.13 MoM % = 0.90



AIR FARE CHARGE FOR SPECIFIED ROUTES SINGLE JOURNEY

YoY % = 49.33 MoM % = 0.30



JOURNEY BY MOTORCYCLE (OKADA) PER DROP

YoY % = 70.15 MoM % = 1.04



WATER TRANSPORT: WATER WAY PASSENGER TRANSPORTATION

YoY % = 45.12 MoM % = -0.73

Average Transport Fare by Categories -Taraba State



MAY 2021



BUS JOURNEY WITHIN CITY, PER DROP CONSTANT ROUTE

N520.38



BUS JOURNEY INTERCITY, STATE ROUTE, CHARGE PER PERSON

N2470.10



AIR FARE CHARGE FOR SPECIFIED ROUTES SINGLE JOURNEY

N35800.00



JOURNEY BY MOTORCYCLE (OKADA) PER DROP

N445.17



WATER TRANSPORT: WATER WAY PASSENGER TRANSPORTATION

N375.60

APRIL 2021



BUS JOURNEY WITHIN CITY, PER DROP CONSTANT ROUTE

N500.07



BUS JOURNEY INTERCITY, STATE ROUTE, CHARGE PER PERSON

N2352.15



AIR FARE CHARGE FOR SPECIFIED ROUTES SINGLE JOURNEY

N35700.00



JOURNEY BY MOTORCYCLE (OKADA) PER DROP

N430.55



WATER TRANSPORT: WATER WAY PASSENGER TRANSPORTATION

N369.22

YoY % & MoM %



BUS JOURNEY WITHIN CITY, PER DROP CONSTANT ROUTE

YoY % = 100.15 MoM % = 4.06



BUS JOURNEY INTERCITY, STATE ROUTE, CHARGE PER PERSON

YoY % = 30.01 MoM % = 5.01



AIR FARE CHARGE FOR SPECIFIED ROUTES SINGLE JOURNEY

YoY % = 32.59 MoM % = 0.28



JOURNEY BY MOTORCYCLE (OKADA) PER DROP

YoY % = 139.34 MoM % = 3.40



WATER TRANSPORT: WATER WAY PASSENGER TRANSPORTATION

YoY % = 15.93 MoM % = 1.73

Average Transport Fare by Categories-Yobe State



MAY 2021



BUS JOURNEY WITHIN CITY, PER DROP CONSTANT ROUTE

N406.20



BUS JOURNEY INTERCITY, STATE ROUTE, CHARGE PER PERSON

N2008.70



AIR FARE CHARGE FOR SPECIFIED ROUTES SINGLE JOURNEY

N37400.00



JOURNEY BY MOTORCYCLE (OKADA) PER DROP

N450.10



WATER TRANSPORT: WATER WAY PASSENGER TRANSPORTATION

N500.00

APRIL 2021



BUS JOURNEY WITHIN CITY, PER DROP CONSTANT ROUTE

N397.55



BUS JOURNEY INTERCITY, STATE ROUTE, CHARGE PER PERSON

N2000.10



AIR FARE CHARGE FOR SPECIFIED ROUTES SINGLE JOURNEY

N37250.00



JOURNEY BY MOTORCYCLE (OKADA) PER DROP

N455.02



WATER TRANSPORT: WATER WAY PASSENGER TRANSPORTATION

N500.00

YoY % & MoM %



BUS JOURNEY WITHIN CITY, PER DROP CONSTANT ROUTE

YoY % = 118.39 MoM % = 2.18



BUS JOURNEY INTERCITY, STATE ROUTE, CHARGE PER PERSON

YoY % = 49.35 MoM % = 0.43



AIR FARE CHARGE FOR SPECIFIED ROUTES SINGLE JOURNEY

YoY % = 19.87 MoM % = 0.40



JOURNEY BY MOTORCYCLE (OKADA) PER DROP

YoY % = 100.94 MoM % = -1.08



WATER TRANSPORT: WATER WAY PASSENGER TRANSPORTATION

YoY % = 28.87 MoM % = 0.00

Average Transport Fare by Categories -Zamfara State



MAY 2021



BUS JOURNEY WITHIN CITY, PER DROP CONSTANT ROUTE

N643.10



BUS JOURNEY INTERCITY, STATE ROUTE, CHARGE PER PERSON

N1975.24



AIR FARE CHARGE FOR SPECIFIED ROUTES SINGLE JOURNEY

N36500.00



JOURNEY BY MOTORCYCLE (OKADA) PER DROP

N200.00



WATER TRANSPORT: WATER WAY PASSENGER TRANSPORTATION

N655.07

APRIL 2021



BUS JOURNEY WITHIN CITY, PER DROP CONSTANT ROUTE

N620.35



BUS JOURNEY INTERCITY, STATE ROUTE, CHARGE PER PERSON

N1937.60



AIR FARE CHARGE FOR SPECIFIED ROUTES SINGLE JOURNEY

N36450.00



JOURNEY BY MOTORCYCLE (OKADA) PER DROP

N200.00



WATER TRANSPORT: WATER WAY PASSENGER TRANSPORTATION

N654.12

YoY % & MoM %



BUS JOURNEY WITHIN CITY, PER DROP CONSTANT ROUTE

YoY % = 47.84 MoM % = 3.67



BUS JOURNEY INTERCITY, STATE ROUTE, CHARGE PER PERSON

YoY % = 55.53 MoM % = 1.94



AIR FARE CHARGE FOR SPECIFIED ROUTES SINGLE JOURNEY

YoY % = 12.31 MoM % = 0.14



JOURNEY BY MOTORCYCLE (OKADA) PER DROP

YoY % = 85.19 MoM % = 0.00



WATER TRANSPORT: WATER WAY PASSENGER TRANSPORTATION

YoY % = 69.27 MoM % = 0.15

METHODOLOGY

Field work is done solely by over 700 NBS Staff in all States of the federation supported by supervisors who are monitored by internal and external observers.

Prices are collected across all the 774 local governments across all States and the FCT from over 10,000 respondents and locations and reflect actual fare households state they actually paid for those services.

The average of all these fares is then reported for each state and the average for the country is the average for the state.

NBS audit team subsequently conducts randomly selected verification of fares recorded.

ACKNOWLEDGEMENTS/CONTACTS

Acknowledgements

We acknowledge our technical partners, Proshare in the design, concept and production of this publication.



Contact Us

@nigerianstat

- **F** NBSNigeria
- www.nigerianstat.gov.ng

- Head Office Address
 Plot 762, Independence Avenue, Central
 Business District, FCT, Abuja Nigeria.
- +234 803 386 5388
- feedback@nigerianstat.gov.ng