

Report Date: December 2017

Data Source: National Bureau of Statistics



Contents

Executive Summary	1
Average Transport Fare Across States	
-States Bus Journey Within City, Per Drop Constant Route	2
-States Bus Journey Intercity, State Route, Charge per person	3
-Air Fare Charge for Specified Routes Single Journey	4
-Journey by Motorcycle (Okada) Per Drop	5
-Waterway Passenger Transport	
Average Transport Fare by Categories - All States	
Abia	7
Abuja	
Adamawa	
Akwa Ibom	10
Anambra	
Bauchi	12
Bayelsa	13
Benue	
Borno	
Cross River	
Delta	
Ebonyi	
Edo	
Ekiti	20
Enugu	
Gombe	
lmo	23
Jigawa	
Kaduna	
Kano	
Katsina	
Kebbi	28
Kogi	29
Kwara	
Lagos	
Nassarawa Nigor	
Niger	
Ogun	
Ondo Osun	
Oyo	
Plateau	
Rivers	
Sokoto	
Taraba	
Yobe	
Zamfara	
Methodology	4.4
Methodology	44
Acknowledgment and Contact	45

Executive Summary

The Transport fare watch report for November 2017 covers the following categories namely bus journey within the city per drop constant route; bus journey intercity, state route, charge per person; air fare charge for specified routes single journey; journey by motorcycle (Okada) per drop; and water way passenger transport.

Average fare paid by commuters for bus journey within the city increased by 7.51% month-on-month and 18.89% year-on-year to N138.19 in November 2017 from N128.54 in October 2017.

States with highest bus journey fare within city in November 2017 were Abuja FCT (N362.50), Cross River (N214.29) and Adamawa (N206.66) while States with lowest bus journey fare within city in November 2017 were Katsina (N76.66), Borno (N75.73) and Ogun (N70.72).

Average fare paid by commuters for bus journey intercity increased by 14.78% month-on-month and 2.04% year-on-year to N1,505.00 in November 2017 from N1,474.90 in October 2017.

States with highest bus journey fare intercity in November 2017 were Abuja FCT (N4500.00), Adamawa (N2,947.75) and Benue (N2,410.00) while States with lowest bus journey fare within city in November 2017 were Bayelsa (N9,33.33), Katsina (N898.27) and Kano (N795.45).

Average fare paid by air passengers for specified routes single journey decreased by -0.09% month-on-month and 20.11% year-on-year to N32,492.56 in November 2017 from N32,520.66 in October 2017.

States with highest air fare in November 2017 were Abuja FCT (N49,000.00), Edo & Jigawa (N40,000.00) and Akwa Ibom & Delta (N37,000.00) while States with lowest air fare in November 2017 were Osun (N26,749.88), Katsina (N26,000.00) and Kogi (N25,000.00).

Average fare paid by commuters for journey by motorcycle per drop increased by 1.33% month-on-month and increased by 2.90% year-on-year to N96.77 in November 2017 from N95.50 in October 2017.

States with highest journey fare by motorcycle per drop in November 2017 were Rivers (N188.46), Edo (N165.55) and Akwa Ibom (N160.95) while states with lowest journey fare by motorcycle per drop in November 2017 were Ekiti (N52.01), Katsina (N51.42) and Niger (N51.00).

Average fare paid by passengers for water way passenger transport increased by 2.29% month-on-month and 4.57% year-on-year to N595.51 in November 2017 from N582.20 in October 2017.

States with highest fare by water way passenger transport in November 2017 were Bayelsa (N2,150.00), Rivers (N1,750.00) and Delta (N1,650.00) while states with lowest fare by water way passenger transport in November 2017 were Kebbi (N236.73), Gombe (N173.48) and Borno (N145.61).

Average Transport Fare Across States
-Bus Journey Within City, Per Drop Constant Route

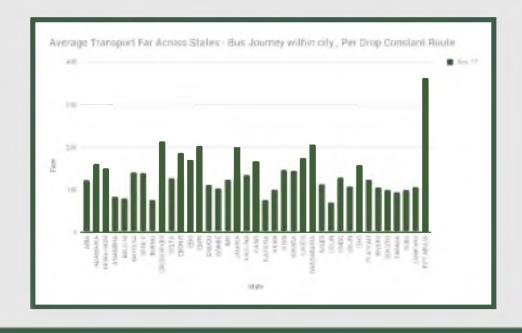




STATES WITH THE HIGHEST AVERAGE PRICES IN NOVEMBER 2017

	Nov-17	YoY %	MoM %
ABUJA FCT	N362.50	45.00	53.69
CROSS RIVER	N214.29	-2.04	-13.04
NASSARAWA	N206.66	79.14	42.52

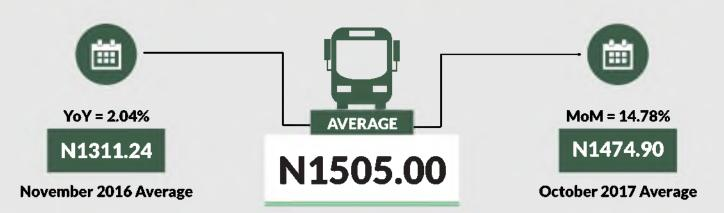
	Oct-17	YoY %	МоМ %
KATSINA	N76.66	-67.15	11.91
BORNO	N75.73	0.97	8.18
BORNO	N/3./3		6.16
OGUN	N70.72	-48.21	9.55



Average Transport Fare Across States

-Bus Journey Intercity, State Route, Charge Per Person

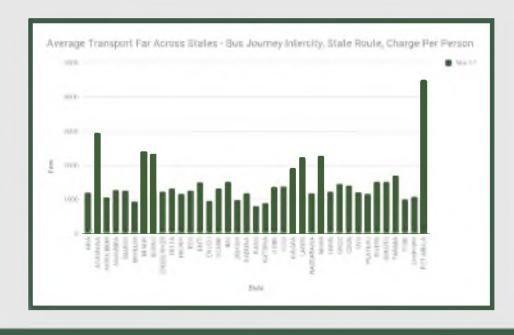




STATES WITH THE HIGHEST AVERAGE PRICES IN NOVEMBER 2017

	Nov-17	YoY %	MoM %
ABUJA FCT	N4500.00	-10.00	-3.23
ADAMAWA	N2947.75	103.16	17.91
BENUE	N2410.00	20.50	8.56

	Oct-17	YoY %	МоМ %
BAYELSA	N933.33	-6.67	-6.67
KATSINA	N898.27	40.91	-1.41
		4.55	0.70
KANO	N795.45	1.55	-9.79



Average Transport Fare Across States
-Air Fare Charge For Specified Routes Single Journey

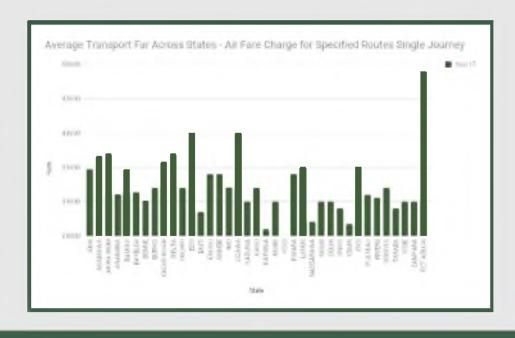




STATES WITH THE HIGHEST AVERAGE PRICES IN NOVEMBER 2017


	Nov-17	YoY%	МоМ%
ABUJA FCT	N49000.00	92.77	8.89
EDO	N40000.00	0.00	1.27
JIGAWA	N40000.00	0.00	-1.36

	Nov-17	YoY%	МоМ%
OSUN	N26749.88	10.99	-2.73
KATSINA	N26000.00	38.60	8.33
KOGI	N25000.00	35.88	-0.31



Average Transport Fare Across States -Journey by Motorcycle (Okada) Per Drop

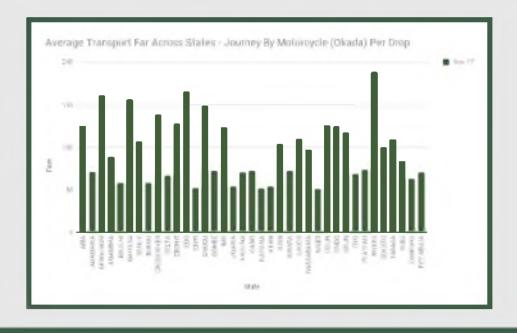




STATES WITH THE HIGHEST AVERAGE PRICES IN NOVEMBER 2017

AKWA IBOM	N160.95	-0.95	4.76
EDO	N165.55	8.74	3.47
RIVERS	N188.46	25.38	10.70
	Nov-17	YoY%	МоМ%

	Nov-17	YoY%	МоМ%
EKITI	N52.01	-20.44	2.50
KATSINA	N51.42	-20.12	-0.25
NIGER	N51.00	-24.50	1.78



Average Transport Fare Across States - Waterway Passenger Transport

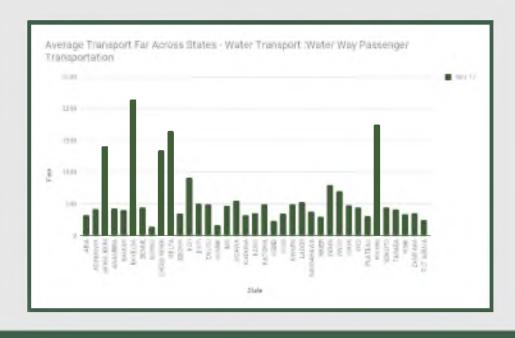




STATES WITH THE HIGHEST AVERAGE PRICES IN NOVEMBER 2017

	Nov-17	YoY%	МоМ%
BAYELSA	N2150.00	-5.11	7.50
RIVERS	N1750.00	1.31	0.00
DELTA	N1650.00	9.04	15.79

	Nov-17	YoY%	МоМ%
KEBBI	N236.73	0.74	-3.38
GOMBE	N173.48	15.65	-1.18
DODNO	NIAE 74	20.47	2.02
BORNO	N145.61	20.67	-2.93



Average Transport Fare by Categories -Abia State



NOVEMBER 2017



BUS JOURNEY WITHIN CITY, PER DROP CONSTANT ROUTE

N122.22



BUS JOURNEY INTERCITY, STATE ROUTE, CHARGE PER PERSON

N1,202.88



AIR FARE CHARGE FOR SPECIFIED ROUTES SINGLE JOURNEY

N34,700.00



JOURNEY BY MOTORCYCLE (OKADA) PER DROP

N125.00



WATER TRANSPORT: WATER WAY PASSENGER TRANSPORTATION

N329.20

OCTOBER 2017



BUS JOURNEY WITHIN CITY, PER DROP CONSTANT ROUTE

N116.25



BUS JOURNEY INTERCITY, STATE ROUTE, CHARGE PER PERSON

N1,362.50



AIR FARE CHARGE FOR SPECIFIED ROUTES SINGLE JOURNEY

N34,700.00



JOURNEY BY MOTORCYCLE (OKADA) PER DROP

N124.62



WATER TRANSPORT: WATER WAY PASSENGER TRANSPORTATION

N320.00

YoY % & MoM %



BUS JOURNEY WITHIN CITY, PER DROP CONSTANT ROUTE

YoY % = -4.94 MoM % = 5.14



BUS JOURNEY
INTERCITY,
STATE ROUTE,
CHARGE PER PERSON

YoY % = 195.44 MoM % = -11.72



AIR FARE CHARGE FOR SPECIFIED ROUTES SINGLE JOURNEY

YoY % = 47.58 MoM % = 0.00



JOURNEY BY MOTORCYCLE (OKADA) PER DROP

YoY % = -3.43 MoM % = 0.31



WATER TRANSPORT: WATER WAY PASSENGER TRANSPORTATION

YoY % = -10.75

MoM % = 2.88

Average Transport Fare by Categories -Abuja FCT



NOVEMBER 2017



BUS JOURNEY WITHIN CITY, PER DROP CONSTANT ROUTE

N362.50



BUS JOURNEY
INTERCITY,
STATE ROUTE,
CHARGE PER PERSON

N4500.00



AIR FARE CHARGE FOR SPECIFIED ROUTES SINGLE JOURNEY

N49000.00



JOURNEY BY MOTORCYCLE (OKADA) PER DROP

N70.25



WATER TRANSPORT: WATER WAY PASSENGER TRANSPORTATION

N249.04

OCTOBER 2017



BUS JOURNEY WITHIN CITY, PER DROP CONSTANT ROUTE

N235.86



BUS JOURNEY INTERCITY, STATE ROUTE, CHARGE PER PERSON

N4650.00



AIR FARE CHARGE FOR SPECIFIED ROUTES SINGLE JOURNEY

N45000.00



JOURNEY BY MOTORCYCLE (OKADA) PER DROP

N75.00



WATER TRANSPORT: WATER WAY PASSENGER TRANSPORTATION

N250.55

YoY % & MoM %



BUS JOURNEY WITHIN CITY, PER DROP CONSTANT ROUTE

YoY % = 45.00 MoM % = 53.69



BUS JOURNEY
INTERCITY,
STATE ROUTE,
CHARGE PER PERSON

YoY % = -10.00 MoM % = -3.23



AIR FARE CHARGE FOR SPECIFIED ROUTES SINGLE JOURNEY

YoY % = 92.77 MoM % = 8.89



JOURNEY BY MOTORCYCLE (OKADA) PER DROP

YoY % = -17.35 MoM % = -6.33



WATER TRANSPORT: WATER WAY PASSENGER TRANSPORTATION

YoY % = 65.68

MoM % = -0.60

Average Transport Fare by Categories -Adamawa State



NOVEMBER 2017



BUS JOURNEY WITHIN CITY, PER DROP CONSTANT ROUTE

N160.78



BUS JOURNEY INTERCITY, STATE ROUTE, CHARGE PER PERSON

N2947.75



AIR FARE CHARGE FOR SPECIFIED ROUTES SINGLE JOURNEY

N36597.31



JOURNEY BY MOTORCYCLE (OKADA) PER DROP

N70.72



WATER TRANSPORT: WATER WAY PASSENGER TRANSPORTATION

N421.24

OCTOBER 2017



BUS JOURNEY WITHIN CITY, PER DROP CONSTANT ROUTE

N150.00



BUS JOURNEY INTERCITY, STATE ROUTE, CHARGE PER PERSON

N2500.00



AIR FARE CHARGE FOR SPECIFIED ROUTES SINGLE JOURNEY

N37500.00



JOURNEY BY MOTORCYCLE (OKADA) PER DROP

N70.00



WATER TRANSPORT: WATER WAY PASSENGER TRANSPORTATION

N430.00

YoY % & MoM %



BUS JOURNEY WITHIN CITY, PER DROP CONSTANT ROUTE

YoY % = 60.78 MoM % = 7.19



BUS JOURNEY INTERCITY, STATE ROUTE, CHARGE PER PERSON

YoY % = 103.16 MoM % =17.91



AIR FARE CHARGE FOR SPECIFIED ROUTES SINGLE JOURNEY

YoY % = 40.76 MoM % = -2.41



JOURNEY BY MOTORCYCLE (OKADA) PER DROP

YoY % = 1.03 MoM % = 1.03



WATER TRANSPORT: WATER WAY PASSENGER TRANSPORTATION

YoY % = -12.94

MoM% = -2.04

Average Transport Fare by Categories -Akwa Ibom State



NOVEMBER 2017



BUS JOURNEY WITHIN CITY, PER DROP CONSTANT ROUTE

N150.00



BUS JOURNEY
INTERCITY,
STATE ROUTE,
CHARGE PER PERSON

N1065.89



AIR FARE CHARGE FOR SPECIFIED ROUTES SINGLE JOURNEY

N37000.00



JOURNEY BY MOTORCYCLE (OKADA) PER DROP

N160.95



WATER TRANSPORT: WATER WAY PASSENGER TRANSPORTATION

N1406.40

OCTOBER 2017



BUS JOURNEY WITHIN CITY, PER DROP CONSTANT ROUTE

N136.67



BUS JOURNEY INTERCITY, STATE ROUTE, CHARGE PER PERSON

N1078.57



AIR FARE CHARGE FOR SPECIFIED ROUTES SINGLE JOURNEY

N37000.00



JOURNEY BY MOTORCYCLE (OKADA) PER DROP

N153.64



WATER TRANSPORT: WATER WAY PASSENGER TRANSPORTATION

N1350.00

YoY % & MoM %



BUS JOURNEY WITHIN CITY, PER DROP CONSTANT ROUTE

YoY % = 0.00 MoM % = 9.76



BUS JOURNEY
INTERCITY,
STATE ROUTE,
CHARGE PER PERSON

YoY % = 28.42 MoM % = -1.18



AIR FARE CHARGE FOR SPECIFIED ROUTES SINGLE JOURNEY

YoY % = 37.04 MoM % = 0.00



JOURNEY BY MOTORCYCLE (OKADA) PER DROP

YoY % =-0.95 MoM % = 4.76



WATER TRANSPORT: WATER WAY PASSENGER TRANSPORTATION

YoY % = 40.64 MoM % = 4.18

Average Transport Fare by Categories - Anambra State



NOVEMBER 2017



BUS JOURNEY WITHIN CITY, PER DROP CONSTANT ROUTE

N83.33



BUS JOURNEY INTERCITY, STATE ROUTE, CHARGE PER PERSON

N1280.78



AIR FARE CHARGE FOR SPECIFIED ROUTES SINGLE JOURNEY

N31053.16



JOURNEY BY MOTORCYCLE (OKADA) PER DROP

N88.66



WATER TRANSPORT: WATER WAY PASSENGER TRANSPORTATION

N431.04

OCTOBER 2017



BUS JOURNEY WITHIN CITY, PER DROP CONSTANT ROUTE

N85.88



BUS JOURNEY INTERCITY, STATE ROUTE, CHARGE PER PERSON

N1268.00



AIR FARE CHARGE FOR SPECIFIED ROUTES SINGLE JOURNEY

N31000.00



JOURNEY BY MOTORCYCLE (OKADA) PER DROP

N90.71



WATER TRANSPORT: WATER WAY PASSENGER TRANSPORTATION

N420.00

YoY % & MoM %



BUS JOURNEY WITHIN CITY, PER DROP CONSTANT ROUTE

YoY % = -12.98 MoM % = -2.97



BUS JOURNEY
INTERCITY,
STATE ROUTE,
CHARGE PER PERSON

YoY % = 58.86 MoM % = 1.01



AIR FARE CHARGE FOR SPECIFIED ROUTES SINGLE JOURNEY

YoY % = 13.95 MoM % = 0.17



JOURNEY BY MOTORCYCLE (OKADA) PER DROP

YoY % = -11.45 MoM % = -2.26



WATER TRANSPORT: WATER WAY PASSENGER TRANSPORTATION

YoY % = -10.64

MoM % = 2.63

Average Transport Fare by Categories -Bauchi State



NOVEMBER 2017



BUS JOURNEY WITHIN CITY, PER DROP CONSTANT ROUTE

N80.00



BUS JOURNEY
INTERCITY,
STATE ROUTE,
CHARGE PER PERSON

N1257.14



AIR FARE CHARGE FOR SPECIFIED ROUTES SINGLE JOURNEY

N34746.70



JOURNEY BY MOTORCYCLE (OKADA) PER DROP

N58.14



WATER TRANSPORT: WATER WAY PASSENGER TRANSPORTATION

N406.31

OCTOBER 2017



BUS JOURNEY WITHIN CITY, PER DROP CONSTANT ROUTE

N100.00



BUS JOURNEY INTERCITY, STATE ROUTE, CHARGE PER PERSON

N1200.00



AIR FARE CHARGE FOR SPECIFIED ROUTES SINGLE JOURNEY

N35000.00



JOURNEY BY MOTORCYCLE (OKADA) PER DROP

N66.67



WATER TRANSPORT: WATER WAY PASSENGER TRANSPORTATION

N400.75

YoY % & MoM %



BUS JOURNEY WITHIN CITY, PER DROP CONSTANT ROUTE

YoY % = 6.67 MoM % = -20.00



BUS JOURNEY
INTERCITY,
STATE ROUTE,
CHARGE PER PERSON

YoY % = 73.40 MoM % = 4.76



AIR FARE CHARGE FOR SPECIFIED ROUTES SINGLE JOURNEY

YoY % = 36.98 MoM % = -0.72



JOURNEY BY MOTORCYCLE (OKADA) PER DROP

YoY % = -22.48 MoM % = -12.79



WATER TRANSPORT: WATER WAY PASSENGER TRANSPORTATION

YoY % = 1.58

MoM % = 1.39

Average Transport Fare by Categories -Bayelsa State



NOVEMBER 2017



BUS JOURNEY WITHIN CITY, PER DROP CONSTANT ROUTE

N141.25



BUS JOURNEY
INTERCITY,
STATE ROUTE,
CHARGE PER PERSON

N933.33



AIR FARE CHARGE FOR SPECIFIED ROUTES SINGLE JOURNEY

N31400.00



JOURNEY BY MOTORCYCLE (OKADA) PER DROP

N156.25



WATER TRANSPORT: WATER WAY PASSENGER TRANSPORTATION

N2150.00

OCTOBER 2017



BUS JOURNEY WITHIN CITY, PER DROP CONSTANT ROUTE

N150.00



BUS JOURNEY INTERCITY, STATE ROUTE, CHARGE PER PERSON

N1000.00



AIR FARE CHARGE FOR SPECIFIED ROUTES SINGLE JOURNEY

N32000.00



JOURNEY BY MOTORCYCLE (OKADA) PER DROP

N160.40



WATER TRANSPORT: WATER WAY PASSENGER TRANSPORTATION

N2000.00

YoY % & MoM %



BUS JOURNEY WITHIN CITY, PER DROP CONSTANT ROUTE

YoY % = 2.17 MoM % = -5.83



BUS JOURNEY
INTERCITY,
STATE ROUTE,
CHARGE PER PERSON

YoY % = -6.67 MoM % = -6.67



AIR FARE CHARGE FOR SPECIFIED ROUTES SINGLE JOURNEY

YoY % = 23.62 MoM % = -1.88



JOURNEY BY MOTORCYCLE (OKADA) PER DROP

YoY % = 25.84 MoM % = -2.59



WATER TRANSPORT: WATER WAY PASSENGER TRANSPORTATION

YoY % = -5.11

MoM % = 7.50

Average Transport Fare by Categories -Benue State



NOVEMBER 2017



BUS JOURNEY WITHIN CITY, PER DROP CONSTANT ROUTE

N139.50



BUS JOURNEY
INTERCITY,
STATE ROUTE,
CHARGE PER PERSON

N2410.00



AIR FARE CHARGE FOR SPECIFIED ROUTES SINGLE JOURNEY

N30176.59



JOURNEY BY MOTORCYCLE (OKADA) PER DROP

N106.67



WATER TRANSPORT: WATER WAY PASSENGER TRANSPORTATION

N450.00

OCTOBER 2017



BUS JOURNEY WITHIN CITY, PER DROP CONSTANT ROUTE

N136.67



BUS JOURNEY INTERCITY, STATE ROUTE, CHARGE PER PERSON

N2220.00



AIR FARE CHARGE FOR SPECIFIED ROUTES SINGLE JOURNEY

N30850.00



JOURNEY BY MOTORCYCLE (OKADA) PER DROP

N85.50



WATER TRANSPORT: WATER WAY PASSENGER TRANSPORTATION

N485.00

YoY % & MoM %



BUS JOURNEY WITHIN CITY, PER DROP CONSTANT ROUTE

YoY % = 25.05 MoM % = 2.07



BUS JOURNEY
INTERCITY,
STATE ROUTE,
CHARGE PER PERSON

YoY % = 20.50 MoM % = 8.56



AIR FARE CHARGE FOR SPECIFIED ROUTES SINGLE JOURNEY

YoY % = 4.74 MoM % = -2.18



JOURNEY BY MOTORCYCLE (OKADA) PER DROP

YoY % = -10.78 MoM % = 24.76



WATER TRANSPORT: WATER WAY PASSENGER TRANSPORTATION

YoY % = 0.00

MoM % = -7.22

Average Transport Fare by Categories -Borno State



NOVEMBER 2017



BUS JOURNEY WITHIN CITY, PER DROP CONSTANT ROUTE

N75.73



BUS JOURNEY INTERCITY, STATE ROUTE, CHARGE PER PERSON

N2338.46



AIR FARE CHARGE FOR SPECIFIED ROUTES SINGLE JOURNEY

N32000.00



JOURNEY BY MOTORCYCLE (OKADA) PER DROP

N58.00



WATER TRANSPORT: WATER WAY PASSENGER TRANSPORTATION

N145.61

OCTOBER 2017



BUS JOURNEY WITHIN CITY, PER DROP CONSTANT ROUTE

N70.00



BUS JOURNEY INTERCITY, STATE ROUTE, CHARGE PER PERSON

N2244.62



AIR FARE CHARGE FOR SPECIFIED ROUTES SINGLE JOURNEY

N35400.00



JOURNEY BY MOTORCYCLE (OKADA) PER DROP

N60.00



WATER TRANSPORT: WATER WAY PASSENGER TRANSPORTATION

N150.00

YoY % & MoM %



BUS JOURNEY WITHIN CITY, PER DROP CONSTANT ROUTE

YoY % = 0.97 MoM <u>% = 8.18</u>



BUS JOURNEY INTERCITY, STATE ROUTE, CHARGE PER PERSON

YoY % = 55.90 MoM % = 4.18



AIR FARE CHARGE FOR SPECIFIED ROUTES SINGLE JOURNEY

YoY % = -8.57 MoM % = -9.60



JOURNEY BY MOTORCYCLE (OKADA) PER DROP

YoY % = -22.67 MoM % = -3.33



WATER TRANSPORT: WATER WAY PASSENGER TRANSPORTATION

YoY % = 20.67

MoM % = -2.93

Average Transport Fare by Categories -Cross River State



NOVEMBER 2017



BUS JOURNEY WITHIN CITY, PER DROP CONSTANT ROUTE

N214.29



BUS JOURNEY INTERCITY, STATE ROUTE, CHARGE PER PERSON

N1230.77



AIR FARE CHARGE FOR SPECIFIED ROUTES SINGLE JOURNEY

N35800.00



JOURNEY BY MOTORCYCLE (OKADA) PER DROP

N138.57



WATER TRANSPORT: WATER WAY PASSENGER TRANSPORTATION

N1345.71

OCTOBER 2017



BUS JOURNEY WITHIN CITY, PER DROP CONSTANT ROUTE

N246.43



BUS JOURNEY INTERCITY, STATE ROUTE, CHARGE PER PERSON

N1247.62



AIR FARE CHARGE FOR SPECIFIED ROUTES SINGLE JOURNEY

N36000.00



JOURNEY BY MOTORCYCLE (OKADA) PER DROP

N144.21



WATER TRANSPORT: WATER WAY PASSENGER TRANSPORTATION

N1410.00

YoY % & MoM %



BUS JOURNEY WITHIN CITY, PER DROP CONSTANT ROUTE

YoY % = -2.04 MoM % = -13.04



BUS JOURNEY
INTERCITY,
STATE ROUTE,
CHARGE PER PERSON

YoY % = -6.50 MoM % = -1.35



AIR FARE CHARGE FOR SPECIFIED ROUTES SINGLE JOURNEY

YoY % = 29.59 MoM % = -0.56



JOURNEY BY MOTORCYCLE (OKADA) PER DROP

YoY % = 14.68 MoM % = -3.91



WATER TRANSPORT: WATER WAY PASSENGER TRANSPORTATION

YoY % = -27.88

MoM % = -4.56

Average Transport Fare by Categories -Delta State



NOVEMBER 2017



BUS JOURNEY WITHIN CITY, PER DROP CONSTANT ROUTE

N127.50



BUS JOURNEY INTERCITY, STATE ROUTE, CHARGE PER PERSON

N1323.08



AIR FARE CHARGE FOR SPECIFIED ROUTES SINGLE JOURNEY

N37000.00



JOURNEY BY MOTORCYCLE (OKADA) PER DROP

N66.67



WATER TRANSPORT: WATER WAY PASSENGER TRANSPORTATION

N1650.00

OCTOBER 2017



BUS JOURNEY WITHIN CITY, PER DROP CONSTANT ROUTE

N102.17



BUS JOURNEY INTERCITY, STATE ROUTE, CHARGE PER PERSON

N1371.43



AIR FARE CHARGE FOR SPECIFIED ROUTES SINGLE JOURNEY

N37000.00



JOURNEY BY MOTORCYCLE (OKADA) PER DROP

N66.15



WATER TRANSPORT: WATER WAY PASSENGER TRANSPORTATION

N1425.00

YoY % & MoM %



BUS JOURNEY WITHIN CITY, PER DROP CONSTANT ROUTE

YoY % = -31.61 MoM % = 24.80



BUS JOURNEY INTERCITY, STATE ROUTE, CHARGE PER PERSON

YoY % = 20.28 MoM % = -3.53



AIR FARE CHARGE FOR SPECIFIED ROUTES SINGLE JOURNEY

YoY % = 5.71 MoM % = 0.00



JOURNEY BY MOTORCYCLE (OKADA) PER DROP

YoY % = -26.27 MoM % = 0.78



WATER TRANSPORT: WATER WAY PASSENGER TRANSPORTATION

YoY % = 9.04

MoM % = 15.79

Average Transport Fare by Categories -Ebonyi State



NOVEMBER 2017



BUS JOURNEY WITHIN CITY, PER DROP CONSTANT ROUTE

N185.32



BUS JOURNEY INTERCITY, STATE ROUTE, CHARGE PER PERSON

N1164.44



AIR FARE CHARGE FOR SPECIFIED ROUTES SINGLE JOURNEY

N32000.00



JOURNEY BY MOTORCYCLE (OKADA) PER DROP

N127.51



WATER TRANSPORT: WATER WAY PASSENGER TRANSPORTATION

N348.24

OCTOBER 2017



BUS JOURNEY WITHIN CITY, PER DROP CONSTANT ROUTE

N180.00



BUS JOURNEY INTERCITY, STATE ROUTE, CHARGE PER PERSON

N1142.86



AIR FARE CHARGE FOR SPECIFIED ROUTES SINGLE JOURNEY

N32500.00



JOURNEY BY MOTORCYCLE (OKADA) PER DROP

N120.00



WATER TRANSPORT: WATER WAY PASSENGER TRANSPORTATION

N340.00

YoY % & MoM %



BUS JOURNEY WITHIN CITY, PER DROP CONSTANT ROUTE

YoY % = 76.08 MoM % = 2.96



BUS JOURNEY INTERCITY, STATE ROUTE, CHARGE PER PERSON

> YoY % = 60.50 MoM <u>% = 1.89</u>



AIR FARE CHARGE FOR SPECIFIED ROUTES SINGLE JOURNEY

YoY % = 20.75 MoM % = -1.54



JOURNEY BY MOTORCYCLE (OKADA) PER DROP

YoY % = 19.13 MoM % = 6.26



WATER TRANSPORT: WATER WAY PASSENGER TRANSPORTATION

YoY % = -7.35

MoM % = 2.42

Average Transport Fare by Categories -Edo State



NOVEMBER 2017



BUS JOURNEY WITHIN CITY, PER DROP CONSTANT ROUTE

N169.48



BUS JOURNEY INTERCITY, STATE ROUTE, CHARGE PER PERSON

N1258.10



AIR FARE CHARGE FOR SPECIFIED ROUTES SINGLE JOURNEY

N40000.00



JOURNEY BY MOTORCYCLE (OKADA) PER DROP

N165.55



WATER TRANSPORT: WATER WAY PASSENGER TRANSPORTATION

N916.21

OCTOBER 2017



BUS JOURNEY WITHIN CITY, PER DROP CONSTANT ROUTE

N160.00



BUS JOURNEY INTERCITY, STATE ROUTE, CHARGE PER PERSON

N1156.25



AIR FARE CHARGE FOR SPECIFIED ROUTES SINGLE JOURNEY

N39500.00



JOURNEY BY MOTORCYCLE (OKADA) PER DROP

N160.00



WATER TRANSPORT: WATER WAY PASSENGER TRANSPORTATION

N925.00

YoY % & MoM %



BUS JOURNEY WITHIN CITY, PER DROP CONSTANT ROUTE

YoY % = 41.23 MoM % = 5.92



BUS JOURNEY
INTERCITY,
STATE ROUTE,
CHARGE PER PERSON

YoY % = 32.33 MoM % = 8.81



AIR FARE CHARGE FOR SPECIFIED ROUTES SINGLE JOURNEY

YoY % = 0.00 MoM % = 1.27



JOURNEY BY MOTORCYCLE (OKADA) PER DROP

YoY % = 8.74 MoM % = 3.47



WATER TRANSPORT: WATER WAY PASSENGER TRANSPORTATION

YoY % = 17.11 MoM % = -0.95

Average Transport Fare by Categories -Ekiti State



NOVEMBER 2017



BUS JOURNEY WITHIN CITY, PER DROP CONSTANT ROUTE

N203.01



BUS JOURNEY INTERCITY, STATE ROUTE, CHARGE PER PERSON

N1496.25



AIR FARE CHARGE FOR SPECIFIED ROUTES SINGLE JOURNEY

N28485.00



JOURNEY BY MOTORCYCLE (OKADA) PER DROP

N52.01



WATER TRANSPORT: WATER WAY PASSENGER TRANSPORTATION

N510.00

OCTOBER 2017



BUS JOURNEY WITHIN CITY, PER DROP CONSTANT ROUTE

N202.50



BUS JOURNEY INTERCITY, STATE ROUTE, CHARGE PER PERSON

N1425.00



AIR FARE CHARGE FOR SPECIFIED ROUTES SINGLE JOURNEY

N27000.00



JOURNEY BY MOTORCYCLE (OKADA) PER DROP

N50.74



WATER TRANSPORT: WATER WAY PASSENGER TRANSPORTATION

N500.00

YoY % & MoM %



BUS JOURNEY WITHIN CITY, PER DROP CONSTANT ROUTE

YoY % = 101.75 MoM % = 0.25



BUS JOURNEY
INTERCITY,
STATE ROUTE,
CHARGE PER PERSON

YoY % = 5.42 MoM % = 5.00



AIR FARE CHARGE FOR SPECIFIED ROUTES SINGLE JOURNEY

YoY % = 24.83 MoM % = 5.50



JOURNEY BY MOTORCYCLE (OKADA) PER DROP

YoY % = -20.44 MoM % = 2.50



WATER TRANSPORT: WATER WAY PASSENGER TRANSPORTATION

YoY % = 5.73

MoM % = 2.00

Average Transport Fare by Categories -Enugu State



NOVEMBER 2017



BUS JOURNEY WITHIN CITY, PER DROP CONSTANT ROUTE

N111.17



BUS JOURNEY INTERCITY, STATE ROUTE, CHARGE PER PERSON

N947.22



AIR FARE CHARGE FOR SPECIFIED ROUTES SINGLE JOURNEY

N34000.00



JOURNEY BY MOTORCYCLE (OKADA) PER DROP

N148.94



WATER TRANSPORT: WATER WAY PASSENGER TRANSPORTATION

N500.00

OCTOBER 2017



BUS JOURNEY WITHIN CITY, PER DROP CONSTANT ROUTE

N96.52



BUS JOURNEY INTERCITY, STATE ROUTE, CHARGE PER PERSON

N1086.11



AIR FARE CHARGE FOR SPECIFIED ROUTES SINGLE JOURNEY

N34500.00



JOURNEY BY MOTORCYCLE (OKADA) PER DROP

N136.50



WATER TRANSPORT: WATER WAY PASSENGER TRANSPORTATION

N510.55

YoY % & MoM %



BUS JOURNEY WITHIN CITY, PER DROP CONSTANT ROUTE

YoY % = 0.95 MoM % = 15.18



BUS JOURNEY
INTERCITY,
STATE ROUTE,
CHARGE PER PERSON

YoY % = -8.21 MoM % = -12.79



AIR FARE CHARGE FOR SPECIFIED ROUTES SINGLE JOURNEY

YoY % = 44.68 MoM % = -1.45



JOURNEY BY MOTORCYCLE (OKADA) PER DROP

YoY % = 23.83 MoM % = 9.11



WATER TRANSPORT: WATER WAY PASSENGER TRANSPORTATION

YoY % = 3.65

MoM % = -2.07

Average Transport Fare by Categories -Gombe State



NOVEMBER 2017



BUS JOURNEY WITHIN CITY, PER DROP CONSTANT ROUTE

N102.54



BUS JOURNEY
INTERCITY,
STATE ROUTE,
CHARGE PER PERSON

N1324.02



AIR FARE CHARGE FOR SPECIFIED ROUTES SINGLE JOURNEY

N34000.00



JOURNEY BY MOTORCYCLE (OKADA) PER DROP

N72.50



WATER TRANSPORT: WATER WAY PASSENGER TRANSPORTATION

N173.48

OCTOBER 2017



BUS JOURNEY WITHIN CITY, PER DROP CONSTANT ROUTE

N118.75



BUS JOURNEY INTERCITY, STATE ROUTE, CHARGE PER PERSON

N1244.44



AIR FARE CHARGE FOR SPECIFIED ROUTES SINGLE JOURNEY

N34000.00



JOURNEY BY MOTORCYCLE (OKADA) PER DROP

N76.36



WATER TRANSPORT: WATER WAY PASSENGER TRANSPORTATION

N175.55

YoY % & MoM %



BUS JOURNEY WITHIN CITY, PER DROP CONSTANT ROUTE

YoY % = 35.56 MoM % = -13.52



BUS JOURNEY INTERCITY, STATE ROUTE, CHARGE PER PERSON

YoY % = -1.56 MoM % = 6.39



AIR FARE CHARGE FOR SPECIFIED ROUTES SINGLE JOURNEY

YoY % = 5.58 MoM % = 0.00



JOURNEY BY MOTORCYCLE (OKADA) PER DROP

YoY % = -2.03 MoM % = -5.06



WATER TRANSPORT: WATER WAY PASSENGER TRANSPORTATION

YoY % = 15.65

MoM % = -1.18

Average Transport Fare by Categories -Imo State



NOVEMBER 2017



BUS JOURNEY WITHIN CITY, PER DROP CONSTANT ROUTE

N123.52



BUS JOURNEY INTERCITY, STATE ROUTE, CHARGE PER PERSON

N1518.75



AIR FARE CHARGE FOR SPECIFIED ROUTES SINGLE JOURNEY

N32014.68



JOURNEY BY MOTORCYCLE (OKADA) PER DROP

N123.33



WATER TRANSPORT: WATER WAY PASSENGER TRANSPORTATION

N475.35

OCTOBER 2017



BUS JOURNEY WITHIN CITY, PER DROP CONSTANT ROUTE

N118.75



BUS JOURNEY INTERCITY, STATE ROUTE, CHARGE PER PERSON

N1440.00



AIR FARE CHARGE FOR SPECIFIED ROUTES SINGLE JOURNEY

N32501.00



JOURNEY BY MOTORCYCLE (OKADA) PER DROP

N124.12



WATER TRANSPORT: WATER WAY PASSENGER TRANSPORTATION

N455.00

YoY % & MoM %



BUS JOURNEY WITHIN CITY, PER DROP CONSTANT ROUTE

YoY % = 3.04 MoM % = 4.02



BUS JOURNEY
INTERCITY,
STATE ROUTE,
CHARGE PER PERSON

YoY % = 50.44 MoM % = 5.47



AIR FARE CHARGE FOR SPECIFIED ROUTES SINGLE JOURNEY

YoY % = 42.18 MoM % = -1.50



JOURNEY BY MOTORCYCLE (OKADA) PER DROP

YoY % = -6.06 MoM % = -0.63



WATER TRANSPORT: WATER WAY PASSENGER TRANSPORTATION

YoY % = -4.41

MoM % = 4.47

Average Transport Fare by Categories - Jigawa State



NOVEMBER 2017



BUS JOURNEY WITHIN CITY, PER DROP CONSTANT ROUTE

N200.00



BUS JOURNEY INTERCITY, STATE ROUTE, CHARGE PER PERSON

N991.67



AIR FARE CHARGE FOR SPECIFIED ROUTES SINGLE JOURNEY

N40000.00



JOURNEY BY MOTORCYCLE (OKADA) PER DROP

N54.28



WATER TRANSPORT: WATER WAY PASSENGER TRANSPORTATION

N557.58

OCTOBER 2017



BUS JOURNEY WITHIN CITY, PER DROP CONSTANT ROUTE

N141.67



BUS JOURNEY INTERCITY, STATE ROUTE, CHARGE PER PERSON

N1028.57



AIR FARE CHARGE FOR SPECIFIED ROUTES SINGLE JOURNEY

N40550.00



JOURNEY BY MOTORCYCLE (OKADA) PER DROP

N62.67



WATER TRANSPORT: WATER WAY PASSENGER TRANSPORTATION

N520.00

YoY % & MoM %



BUS JOURNEY WITHIN CITY, PER DROP CONSTANT ROUTE

YoY % = 53.85 MoM % = 41.18



BUS JOURNEY INTERCITY, STATE ROUTE, CHARGE PER PERSON

YoY % = 32.59 MoM % = -3.59



AIR FARE CHARGE FOR SPECIFIED ROUTES SINGLE JOURNEY

YoY % = 0.00 MoM % = -1.36



JOURNEY BY MOTORCYCLE (OKADA) PER DROP

YoY % = -24.26 MoM % = -13.38



WATER TRANSPORT: WATER WAY PASSENGER TRANSPORTATION

YoY % = 10.58

MoM % = 7.23

Average Transport Fare by Categories -Kaduna State



NOVEMBER 2017



BUS JOURNEY WITHIN CITY, PER DROP CONSTANT ROUTE

N134.67



BUS JOURNEY INTERCITY, STATE ROUTE, CHARGE PER PERSON

N1178.91



AIR FARE CHARGE FOR SPECIFIED ROUTES SINGLE JOURNEY

N30000.00



JOURNEY BY MOTORCYCLE (OKADA) PER DROP

N70.25



WATER TRANSPORT: WATER WAY PASSENGER TRANSPORTATION

N326.10

OCTOBER 2017



BUS JOURNEY WITHIN CITY, PER DROP CONSTANT ROUTE

N120.00



BUS JOURNEY INTERCITY, STATE ROUTE, CHARGE PER PERSON

N1025.00



AIR FARE CHARGE FOR SPECIFIED ROUTES SINGLE JOURNEY

N30000.00



JOURNEY BY MOTORCYCLE (OKADA) PER DROP

N76.36



WATER TRANSPORT: WATER WAY PASSENGER TRANSPORTATION

N320.25

YoY % & MoM %



BUS JOURNEY WITHIN CITY, PER DROP CONSTANT ROUTE

YoY % = -12.17 MoM % = 12.22



BUS JOURNEY
INTERCITY,
STATE ROUTE,
CHARGE PER PERSON

YoY % = 24.83 MoM % = 15.02



AIR FARE CHARGE FOR SPECIFIED ROUTES SINGLE JOURNEY

YoY % = 28.98 MoM % = 0.00



JOURNEY BY MOTORCYCLE (OKADA) PER DROP

YoY % = 3.49 MoM % = -8.01



WATER TRANSPORT: WATER WAY PASSENGER TRANSPORTATION

YoY % = 29.02

MoM % = 1.83

Average Transport Fare by Categories -Kano State



NOVEMBER 2017



BUS JOURNEY WITHIN CITY, PER DROP CONSTANT ROUTE

N167.50



BUS JOURNEY
INTERCITY,
STATE ROUTE,
CHARGE PER PERSON

N795.45



AIR FARE CHARGE FOR SPECIFIED ROUTES SINGLE JOURNEY

N32000.00



JOURNEY BY MOTORCYCLE (OKADA) PER DROP

N72.30



WATER TRANSPORT: WATER WAY PASSENGER TRANSPORTATION

N360.00

OCTOBER 2017



BUS JOURNEY WITHIN CITY, PER DROP CONSTANT ROUTE

N175.00



BUS JOURNEY INTERCITY, STATE ROUTE, CHARGE PER PERSON

N881.82



AIR FARE CHARGE FOR SPECIFIED ROUTES SINGLE JOURNEY

N32000.00



JOURNEY BY MOTORCYCLE (OKADA) PER DROP

N80.00



WATER TRANSPORT: WATER WAY PASSENGER TRANSPORTATION

N365.55

YoY % & MoM %



BUS JOURNEY WITHIN CITY, PER DROP CONSTANT ROUTE

YoY % = 50.00 MoM % = -4.29



BUS JOURNEY
INTERCITY,
STATE ROUTE,
CHARGE PER PERSON

YoY % = 1.55 MoM % =-9.79



AIR FARE CHARGE FOR SPECIFIED ROUTES SINGLE JOURNEY

YoY % = 26.66 MoM % = 0.00



JOURNEY BY MOTORCYCLE (OKADA) PER DROP

YoY % = 15.26 MoM % = -9.63



WATER TRANSPORT: WATER WAY PASSENGER TRANSPORTATION

YoY % = -5.85

MoM % = -1.52

Average Transport Fare by Categories -Katsina State



NOVEMBER 2017



BUS JOURNEY WITHIN CITY, PER DROP CONSTANT ROUTE

N76.66



BUS JOURNEY INTERCITY, STATE ROUTE, CHARGE PER PERSON

N898.27



AIR FARE CHARGE FOR SPECIFIED ROUTES SINGLE JOURNEY

N26000.00



JOURNEY BY MOTORCYCLE (OKADA) PER DROP

N51.42



WATER TRANSPORT: WATER WAY PASSENGER TRANSPORTATION

N501.00

OCTOBER 2017



BUS JOURNEY WITHIN CITY, PER DROP CONSTANT ROUTE

N68.50



BUS JOURNEY INTERCITY, STATE ROUTE, CHARGE PER PERSON

N911.11



AIR FARE CHARGE FOR SPECIFIED ROUTES SINGLE JOURNEY

N24000.00



JOURNEY BY MOTORCYCLE (OKADA) PER DROP

N51.55



WATER TRANSPORT: WATER WAY PASSENGER TRANSPORTATION

N492.55

YoY % & MoM %



BUS JOURNEY WITHIN CITY, PER DROP CONSTANT ROUTE

YoY % = -67.15 MoM % = 11.91



BUS JOURNEY
INTERCITY,
STATE ROUTE,
CHARGE PER PERSON

YoY % = 40.91 MoM % =-1.41



AIR FARE CHARGE FOR SPECIFIED ROUTES SINGLE JOURNEY

YoY % = 38.60 MoM % = 8.33



JOURNEY BY MOTORCYCLE (OKADA) PER DROP

YoY % = -20.12 MoM % = -0.25



WATER TRANSPORT: WATER WAY PASSENGER TRANSPORTATION

YoY % = 3.86

MoM % = 1.72

Average Transport Fare by Categories -Kebbi State



NOVEMBER 2017



BUS JOURNEY WITHIN CITY, PER DROP CONSTANT ROUTE

N100.58



BUS JOURNEY
INTERCITY,
STATE ROUTE,
CHARGE PER PERSON

N1371.05



AIR FARE CHARGE FOR SPECIFIED ROUTES SINGLE JOURNEY

N30000.00



JOURNEY BY MOTORCYCLE (OKADA) PER DROP

N53.75



WATER TRANSPORT: WATER WAY PASSENGER TRANSPORTATION

N236.73

OCTOBER 2017



BUS JOURNEY WITHIN CITY, PER DROP CONSTANT ROUTE

N97.88



BUS JOURNEY INTERCITY, STATE ROUTE, CHARGE PER PERSON

N1300.00



AIR FARE CHARGE FOR SPECIFIED ROUTES SINGLE JOURNEY

N30000.00



JOURNEY BY MOTORCYCLE (OKADA) PER DROP

N58.00



WATER TRANSPORT: WATER WAY PASSENGER TRANSPORTATION

N245.00

YoY % & MoM %



BUS JOURNEY WITHIN CITY, PER DROP CONSTANT ROUTE

YoY % = 29.78

MoM % = 2.76



BUS JOURNEY
INTERCITY,
STATE ROUTE,
CHARGE PER PERSON

YoY % = 34.86 MoM <u>% = 5.47</u>



AIR FARE CHARGE FOR SPECIFIED ROUTES SINGLE JOURNEY

YoY % = 59.49 MoM % = 0.00



JOURNEY BY MOTORCYCLE (OKADA) PER DROP

YoY % = -24.41 MoM % = -7.33



WATER TRANSPORT: WATER WAY PASSENGER TRANSPORTATION

YoY % = 0.74

MoM % = -3.38

Average Transport Fare by Categories -Kogi State



NOVEMBER 2017



BUS JOURNEY WITHIN CITY, PER DROP CONSTANT ROUTE

N146.66



BUS JOURNEY
INTERCITY,
STATE ROUTE,
CHARGE PER PERSON

N1381.42



AIR FARE CHARGE FOR SPECIFIED ROUTES SINGLE JOURNEY

N25000.00



JOURNEY BY MOTORCYCLE (OKADA) PER DROP

N103.75



WATER TRANSPORT: WATER WAY PASSENGER TRANSPORTATION

N350.00

OCTOBER 2017



BUS JOURNEY WITHIN CITY, PER DROP CONSTANT ROUTE

N125.00



BUS JOURNEY INTERCITY, STATE ROUTE, CHARGE PER PERSON

N1466.67



AIR FARE CHARGE FOR SPECIFIED ROUTES SINGLE JOURNEY

N25078.57



JOURNEY BY MOTORCYCLE (OKADA) PER DROP

N95.00



WATER TRANSPORT: WATER WAY PASSENGER TRANSPORTATION

N350.00

YoY % & MoM %



BUS JOURNEY WITHIN CITY, PER DROP CONSTANT ROUTE

YoY % = 179.62 MoM % = 17.33



BUS JOURNEY
INTERCITY,
STATE ROUTE,
CHARGE PER PERSON

YoY % = -15.65 MoM % = -5.81



AIR FARE CHARGE FOR SPECIFIED ROUTES SINGLE JOURNEY

YoY % = 35.88 MoM % = -0.31



JOURNEY BY MOTORCYCLE (OKADA) PER DROP

YoY % = 16.20 MoM % = 9.21



WATER TRANSPORT: WATER WAY PASSENGER TRANSPORTATION

YoY % = 16.74 MoM % = 0.00

Average Transport Fare by Categories -Kwara State



NOVEMBER 2017



BUS JOURNEY WITHIN CITY, PER DROP CONSTANT ROUTE

N145.00



BUS JOURNEY INTERCITY, STATE ROUTE, CHARGE PER PERSON

N1905.00



AIR FARE CHARGE FOR SPECIFIED ROUTES SINGLE JOURNEY

N34000.00



JOURNEY BY MOTORCYCLE (OKADA) PER DROP

N72.50



WATER TRANSPORT: WATER WAY PASSENGER TRANSPORTATION

N500.00

OCTOBER 2017



BUS JOURNEY WITHIN CITY, PER DROP CONSTANT ROUTE

N156.67



BUS JOURNEY INTERCITY, STATE ROUTE, CHARGE PER PERSON

N1828.57



AIR FARE CHARGE FOR SPECIFIED ROUTES SINGLE JOURNEY

N35000.00



JOURNEY BY MOTORCYCLE (OKADA) PER DROP

N65.00



WATER TRANSPORT: WATER WAY PASSENGER TRANSPORTATION

N500.00

YoY % & MoM %



BUS JOURNEY WITHIN CITY, PER DROP CONSTANT ROUTE

YoY % = 45.00 MoM % = -7.45



BUS JOURNEY
INTERCITY,
STATE ROUTE,
CHARGE PER PERSON

YoY % = 26.99 MoM % = 4.18



AIR FARE CHARGE FOR SPECIFIED ROUTES SINGLE JOURNEY

YoY % = 36.00 MoM % = -2.86



JOURNEY BY MOTORCYCLE (OKADA) PER DROP

YoY % = -11.74 MoM % = 11.54



WATER TRANSPORT: WATER WAY PASSENGER TRANSPORTATION

YoY % = 38.14

MoM % = 0.00

Average Transport Fare by Categories -Lagos State



NOVEMBER 2017



BUS JOURNEY WITHIN CITY, PER DROP CONSTANT ROUTE

N174.66



BUS JOURNEY
INTERCITY,
STATE ROUTE,
CHARGE PER PERSON

N2235.71



AIR FARE CHARGE FOR SPECIFIED ROUTES SINGLE JOURNEY

N35000.00



JOURNEY BY MOTORCYCLE (OKADA) PER DROP

N110.00



WATER TRANSPORT: WATER WAY PASSENGER TRANSPORTATION

N535.00

OCTOBER 2017



BUS JOURNEY WITHIN CITY, PER DROP CONSTANT ROUTE

N170.55



BUS JOURNEY INTERCITY, STATE ROUTE, CHARGE PER PERSON

N2304.87



AIR FARE CHARGE FOR SPECIFIED ROUTES SINGLE JOURNEY

N35800.00



JOURNEY BY MOTORCYCLE (OKADA) PER DROP

N125.45



WATER TRANSPORT: WATER WAY PASSENGER TRANSPORTATION

N522.44

YoY % & MoM %



BUS JOURNEY WITHIN CITY, PER DROP CONSTANT ROUTE

YoY % = 3.66 MoM % = 2.41



BUS JOURNEY
INTERCITY,
STATE ROUTE,
CHARGE PER PERSON

YoY % = 22.88 MoM % = -3.00



AIR FARE CHARGE FOR SPECIFIED ROUTES SINGLE JOURNEY

YoY % = 21.59 MoM % = -2.23



JOURNEY BY MOTORCYCLE (OKADA) PER DROP

YoY % = 18.46 MoM % = -12.32



WATER TRANSPORT: WATER WAY PASSENGER TRANSPORTATION

YoY % = 18.89

MoM % = 2.40

Average Transport Fare by Categories -Nasarawa State



NOVEMBER 2017



BUS JOURNEY WITHIN CITY, PER DROP CONSTANT ROUTE

N206.66



BUS JOURNEY INTERCITY, STATE ROUTE, CHARGE PER PERSON

N1185.00



AIR FARE CHARGE FOR SPECIFIED ROUTES SINGLE JOURNEY

N27000.00



JOURNEY BY MOTORCYCLE (OKADA) PER DROP

N97.33



WATER TRANSPORT: WATER WAY PASSENGER TRANSPORTATION

N380.00

OCTOBER 2017



BUS JOURNEY WITHIN CITY, PER DROP CONSTANT ROUTE

N145.00



BUS JOURNEY INTERCITY, STATE ROUTE, CHARGE PER PERSON

N1170.00



AIR FARE CHARGE FOR SPECIFIED ROUTES SINGLE JOURNEY

N27580.00



JOURNEY BY MOTORCYCLE (OKADA) PER DROP

N70.83



WATER TRANSPORT: WATER WAY PASSENGER TRANSPORTATION

N380.00

YoY % & MoM %



BUS JOURNEY WITHIN CITY, PER DROP CONSTANT ROUTE

YoY % = 79.14 MoM <u>% = 42.52</u>



BUS JOURNEY INTERCITY, STATE ROUTE, CHARGE PER PERSON

YoY % = 57.82 MoM % = 1.28



AIR FARE CHARGE FOR SPECIFIED ROUTES SINGLE JOURNEY

YoY % = 10.20 MoM % = -2.10



JOURNEY BY MOTORCYCLE (OKADA) PER DROP

YoY % = 10.89 MoM % = 37.41



WATER TRANSPORT: WATER WAY PASSENGER TRANSPORTATION

YoY % = -21.39

MoM % = 0.00

Average Transport Fare by Categories -Niger State



NOVEMBER 2017



BUS JOURNEY WITHIN CITY, PER DROP CONSTANT ROUTE

N113.33



BUS JOURNEY INTERCITY, STATE ROUTE, CHARGE PER PERSON

N2270.00



AIR FARE CHARGE FOR SPECIFIED ROUTES SINGLE JOURNEY

N30000.00



JOURNEY BY MOTORCYCLE (OKADA) PER DROP

N51.00



WATER TRANSPORT: WATER WAY PASSENGER TRANSPORTATION

N304.64

OCTOBER 2017



BUS JOURNEY WITHIN CITY, PER DROP CONSTANT ROUTE

N100.55



BUS JOURNEY INTERCITY, STATE ROUTE, CHARGE PER PERSON

N2200.00



AIR FARE CHARGE FOR SPECIFIED ROUTES SINGLE JOURNEY

N30500.00



JOURNEY BY MOTORCYCLE (OKADA) PER DROP

N50.11



WATER TRANSPORT: WATER WAY PASSENGER TRANSPORTATION

N320.00

YoY % & MoM %



BUS JOURNEY WITHIN CITY, PER DROP CONSTANT ROUTE

YoY % = 13.33 MoM % = 12.71



BUS JOURNEY INTERCITY, STATE ROUTE, CHARGE PER PERSON

YoY % = 16.88 MoM % = 3.18



AIR FARE CHARGE FOR SPECIFIED ROUTES SINGLE JOURNEY

YoY % = 42.66 MoM % = -1.64



JOURNEY BY MOTORCYCLE (OKADA) PER DROP

YoY % = -24.50 MoM % = 1.78



WATER TRANSPORT: WATER WAY PASSENGER TRANSPORTATION

YoY % = 10.52

MoM % = -4.80

Average Transport Fare by Categories -Ogun State



NOVEMBER 2017



BUS JOURNEY WITHIN CITY, PER DROP CONSTANT ROUTE

N70.72



BUS JOURNEY INTERCITY, STATE ROUTE, CHARGE PER PERSON

N1230.76



AIR FARE CHARGE FOR SPECIFIED ROUTES SINGLE JOURNEY

N30000.00



JOURNEY BY MOTORCYCLE (OKADA) PER DROP

N125.62



WATER TRANSPORT: WATER WAY PASSENGER TRANSPORTATION

N800.00

OCTOBER 2017



BUS JOURNEY WITHIN CITY, PER DROP CONSTANT ROUTE

N64.55



BUS JOURNEY INTERCITY, STATE ROUTE, CHARGE PER PERSON

N1251.78



AIR FARE CHARGE FOR SPECIFIED ROUTES SINGLE JOURNEY

N30000.00



JOURNEY BY MOTORCYCLE (OKADA) PER DROP

N117.55



WATER TRANSPORT: WATER WAY PASSENGER TRANSPORTATION

N750.57

YoY % & MoM %



BUS JOURNEY WITHIN CITY, PER DROP CONSTANT ROUTE

YoY % = -48.21 MoM % = 9.55



BUS JOURNEY
INTERCITY,
STATE ROUTE,
CHARGE PER PERSON

YoY % = -8.83 MoM % = -1.68



AIR FARE CHARGE FOR SPECIFIED ROUTES SINGLE JOURNEY

YoY % = 20.86 MoM % = 0.00



JOURNEY BY MOTORCYCLE (OKADA) PER DROP

YoY % = 53.46 MoM % = 6.87



WATER TRANSPORT: WATER WAY PASSENGER TRANSPORTATION

YoY % = 61.34

MoM % = 6.59

Average Transport Fare by Categories -Ondo State



NOVEMBER 2017



BUS JOURNEY WITHIN CITY, PER DROP CONSTANT ROUTE

N128.18



BUS JOURNEY INTERCITY, STATE ROUTE, CHARGE PER PERSON

N1460.00



AIR FARE CHARGE FOR SPECIFIED ROUTES SINGLE JOURNEY

N29000.00



JOURNEY BY MOTORCYCLE (OKADA) PER DROP

N124.28



WATER TRANSPORT: WATER WAY PASSENGER TRANSPORTATION

N700.00

OCTOBER 2017



BUS JOURNEY WITHIN CITY, PER DROP CONSTANT ROUTE

N115.55



BUS JOURNEY INTERCITY, STATE ROUTE, CHARGE PER PERSON

N1372.00



AIR FARE CHARGE FOR SPECIFIED ROUTES SINGLE JOURNEY

N29000.00



JOURNEY BY MOTORCYCLE (OKADA) PER DROP

N138.24



WATER TRANSPORT: WATER WAY PASSENGER TRANSPORTATION

N650.00

YoY % & MoM %



BUS JOURNEY WITHIN CITY, PER DROP CONSTANT ROUTE

YoY % = 18.44 MoM % = 10.93



BUS JOURNEY
INTERCITY,
STATE ROUTE,
CHARGE PER PERSON

YoY % = -12.97 MoM % = 6.41



AIR FARE CHARGE FOR SPECIFIED ROUTES SINGLE JOURNEY

YoY % = 10.15 MoM % = 0.00



JOURNEY BY MOTORCYCLE (OKADA) PER DROP

YoY % = 24.28 MoM % = -10.10



WATER TRANSPORT: WATER WAY PASSENGER TRANSPORTATION

YoY % = 31.49 MoM % = 7.69

Average Transport Fare by Categories -Osun State



NOVEMBER 2017



BUS JOURNEY WITHIN CITY, PER DROP CONSTANT ROUTE

N107.39



BUS JOURNEY
INTERCITY,
STATE ROUTE,
CHARGE PER PERSON

N1404.80



AIR FARE CHARGE FOR SPECIFIED ROUTES SINGLE JOURNEY

N26749.88



JOURNEY BY MOTORCYCLE (OKADA) PER DROP

N117.45



WATER TRANSPORT: WATER WAY PASSENGER TRANSPORTATION

N484.66

OCTOBER 2017



BUS JOURNEY WITHIN CITY, PER DROP CONSTANT ROUTE

N105.88



BUS JOURNEY INTERCITY, STATE ROUTE, CHARGE PER PERSON

N1342.00



AIR FARE CHARGE FOR SPECIFIED ROUTES SINGLE JOURNEY

N27500.00



JOURNEY BY MOTORCYCLE (OKADA) PER DROP

N115.44



WATER TRANSPORT: WATER WAY PASSENGER TRANSPORTATION

N480.00

YoY % & MoM %



BUS JOURNEY WITHIN CITY, PER DROP CONSTANT ROUTE

YoY % = 7.12 MoM % = 1.43



BUS JOURNEY
INTERCITY,
STATE ROUTE,
CHARGE PER PERSON

YoY % = -8.71 MoM % = 4.68



AIR FARE CHARGE FOR SPECIFIED ROUTES SINGLE JOURNEY

YoY % = 10.99 MoM % =-2.73



JOURNEY BY MOTORCYCLE (OKADA) PER DROP

YoY % = -1.11 MoM % = 1.74



WATER TRANSPORT: WATER WAY PASSENGER TRANSPORTATION

YoY % = 0.47 MoM % = 0.97

Average Transport Fare by Categories -Oyo State



NOVEMBER 2017



BUS JOURNEY WITHIN CITY, PER DROP CONSTANT ROUTE

N158.33



BUS JOURNEY INTERCITY, STATE ROUTE, CHARGE PER PERSON

N1213.33



AIR FARE CHARGE FOR SPECIFIED ROUTES SINGLE JOURNEY

N35000.00



JOURNEY BY MOTORCYCLE (OKADA) PER DROP

N68.75



WATER TRANSPORT: WATER WAY PASSENGER TRANSPORTATION

N449.95

OCTOBER 2017



BUS JOURNEY WITHIN CITY, PER DROP CONSTANT ROUTE

N150.44



BUS JOURNEY INTERCITY, STATE ROUTE, CHARGE PER PERSON

N1200.00



AIR FARE CHARGE FOR SPECIFIED ROUTES SINGLE JOURNEY

N35000.00



JOURNEY BY MOTORCYCLE (OKADA) PER DROP

N71.44



WATER TRANSPORT: WATER WAY PASSENGER TRANSPORTATION

N435.50

YoY % & MoM %



BUS JOURNEY WITHIN CITY, PER DROP CONSTANT ROUTE

YoY % = 33.29 MoM % = 5.24



BUS JOURNEY INTERCITY, STATE ROUTE, CHARGE PER PERSON

> YoY % = 5.48 MoM % = 1.11



AIR FARE CHARGE FOR SPECIFIED ROUTES SINGLE JOURNEY

YoY % = 16.67 MoM % = 0.00



JOURNEY BY MOTORCYCLE (OKADA) PER DROP

YoY % = -6.06 MoM % = -3.77



WATER TRANSPORT: WATER WAY PASSENGER TRANSPORTATION

YoY % = -6.53

MoM % = 3.32

Average Transport Fare by Categories -Plateau State



NOVEMBER 2017



BUS JOURNEY WITHIN CITY, PER DROP CONSTANT ROUTE

N123.63



BUS JOURNEY
INTERCITY,
STATE ROUTE,
CHARGE PER PERSON

N1160.00



AIR FARE CHARGE FOR SPECIFIED ROUTES SINGLE JOURNEY

N31000.00



JOURNEY BY MOTORCYCLE (OKADA) PER DROP

N73.63



WATER TRANSPORT: WATER WAY PASSENGER TRANSPORTATION

N312.47

OCTOBER 2017



BUS JOURNEY WITHIN CITY, PER DROP CONSTANT ROUTE

N117.78



BUS JOURNEY INTERCITY, STATE ROUTE, CHARGE PER PERSON

N1087.50



AIR FARE CHARGE FOR SPECIFIED ROUTES SINGLE JOURNEY

N31000.00



JOURNEY BY MOTORCYCLE (OKADA) PER DROP

N70.00



WATER TRANSPORT: WATER WAY PASSENGER TRANSPORTATION

N308.00

YoY % & MoM %



BUS JOURNEY WITHIN CITY, PER DROP CONSTANT ROUTE

YoY % = 5.97 MoM % = 4.97



BUS JOURNEY
INTERCITY,
STATE ROUTE,
CHARGE PER PERSON

YoY % = 3.09 MoM % = 6.67



AIR FARE CHARGE FOR SPECIFIED ROUTES SINGLE JOURNEY

YoY % = 28.60 MoM % = 0.00



JOURNEY BY MOTORCYCLE (OKADA) PER DROP

YoY % = -10.21 MoM % = 5.19



WATER TRANSPORT: WATER WAY PASSENGER TRANSPORTATION

YoY % = 33.53

MoM % = 1.45

Average Transport Fare by Categories -Rivers State



NOVEMBER 2017



BUS JOURNEY WITHIN CITY, PER DROP CONSTANT ROUTE

N105.00



BUS JOURNEY INTERCITY, STATE ROUTE, CHARGE PER PERSON

N1516.66



AIR FARE CHARGE FOR SPECIFIED ROUTES SINGLE JOURNEY

N30500.65



JOURNEY BY MOTORCYCLE (OKADA) PER DROP

N188.46



WATER TRANSPORT: WATER WAY PASSENGER TRANSPORTATION

N1750.00

OCTOBER 2017



BUS JOURNEY WITHIN CITY, PER DROP CONSTANT ROUTE

N104.55



BUS JOURNEY INTERCITY, STATE ROUTE, CHARGE PER PERSON

N1345.55



AIR FARE CHARGE FOR SPECIFIED ROUTES SINGLE JOURNEY

N30250.00



JOURNEY BY MOTORCYCLE (OKADA) PER DROP

N170.25



WATER TRANSPORT: WATER WAY PASSENGER TRANSPORTATION

N1750.00

YoY % & MoM %



BUS JOURNEY WITHIN CITY, PER DROP CONSTANT ROUTE

YoY % = -0.64 MoM % = 0.43



BUS JOURNEY INTERCITY, STATE ROUTE, CHARGE PER PERSON

YoY % = -18.03 MoM % = 12.72



AIR FARE CHARGE FOR SPECIFIED ROUTES SINGLE JOURNEY

YoY % = 24.61 MoM % = 0.83



JOURNEY BY MOTORCYCLE (OKADA) PER DROP

YoY % = 25.38 MoM % = 10.70



WATER TRANSPORT: WATER WAY PASSENGER TRANSPORTATION

YoY % = 1.31 MoM % = 0.00

Average Transport Fare by Categories -Sokoto State



NOVEMBER 2017



BUS JOURNEY WITHIN CITY, PER DROP CONSTANT ROUTE

N100.00



BUS JOURNEY
INTERCITY,
STATE ROUTE,
CHARGE PER PERSON

N1516.66



AIR FARE CHARGE FOR SPECIFIED ROUTES SINGLE JOURNEY

N32000.00



JOURNEY BY MOTORCYCLE (OKADA) PER DROP

N100.00



WATER TRANSPORT: WATER WAY PASSENGER TRANSPORTATION

N450.00

OCTOBER 2017



BUS JOURNEY WITHIN CITY, PER DROP CONSTANT ROUTE

N100.22



BUS JOURNEY INTERCITY, STATE ROUTE, CHARGE PER PERSON

N1650.55



AIR FARE CHARGE FOR SPECIFIED ROUTES SINGLE JOURNEY

N30000.00



JOURNEY BY MOTORCYCLE (OKADA) PER DROP

N100.55



WATER TRANSPORT: WATER WAY PASSENGER TRANSPORTATION

N482.55

YoY % & MoM %



BUS JOURNEY WITHIN CITY, PER DROP CONSTANT ROUTE

YoY % = 25.00 MoM % = -0.22



BUS JOURNEY
INTERCITY,
STATE ROUTE,
CHARGE PER PERSON

YoY % = -3.73 MoM % = -8.11



AIR FARE CHARGE FOR SPECIFIED ROUTES SINGLE JOURNEY

YoY % = 18.52 MoM % = 6.67



JOURNEY BY MOTORCYCLE (OKADA) PER DROP

YoY % = 10.27 MoM % = -0.55



WATER TRANSPORT: WATER WAY PASSENGER TRANSPORTATION

YoY % = -6.71

MoM % = -6.75

Average Transport Fare by Categories -Taraba State



NOVEMBER 2017



BUS JOURNEY WITHIN CITY, PER DROP CONSTANT ROUTE

N95.00



BUS JOURNEY INTERCITY, STATE ROUTE, CHARGE PER PERSON

N1700.00



AIR FARE CHARGE FOR SPECIFIED ROUTES SINGLE JOURNEY

N29000.00



JOURNEY BY MOTORCYCLE (OKADA) PER DROP

N109.09



WATER TRANSPORT: WATER WAY PASSENGER TRANSPORTATION

N420.00

OCTOBER 2017



BUS JOURNEY WITHIN CITY, PER DROP CONSTANT ROUTE

N100.00



BUS JOURNEY INTERCITY, STATE ROUTE, CHARGE PER PERSON

N1483.33



AIR FARE CHARGE FOR SPECIFIED ROUTES SINGLE JOURNEY

N29000.00



JOURNEY BY MOTORCYCLE (OKADA) PER DROP

N113.33



WATER TRANSPORT: WATER WAY PASSENGER TRANSPORTATION

N450.86

YoY % & MoM %



BUS JOURNEY WITHIN CITY, PER DROP CONSTANT ROUTE

YoY % = 26.67 MoM % = -5.00



BUS JOURNEY
INTERCITY,
STATE ROUTE,
CHARGE PER PERSON

YoY % = 13.32 MoM % = 14.61



AIR FARE CHARGE FOR SPECIFIED ROUTES SINGLE JOURNEY

YoY % = -17.14 MoM % = 0.00



JOURNEY BY MOTORCYCLE (OKADA) PER DROP

YoY % = 10.48 MoM % = -3.74



WATER TRANSPORT: WATER WAY PASSENGER TRANSPORTATION

YoY % = 9.78

MoM % = -6.84

Average Transport Fare by Categories -Yobe State



NOVEMBER 2017



BUS JOURNEY WITHIN CITY, PER DROP CONSTANT ROUTE

N100.00



BUS JOURNEY
INTERCITY,
STATE ROUTE,
CHARGE PER PERSON

N1000.00



AIR FARE CHARGE FOR SPECIFIED ROUTES SINGLE JOURNEY

N30000.65



JOURNEY BY MOTORCYCLE (OKADA) PER DROP

N83.59



WATER TRANSPORT: WATER WAY PASSENGER TRANSPORTATION

N345.51

OCTOBER 2017



BUS JOURNEY WITHIN CITY, PER DROP CONSTANT ROUTE

N89.22



BUS JOURNEY INTERCITY, STATE ROUTE, CHARGE PER PERSON

N1009.00



AIR FARE CHARGE FOR SPECIFIED ROUTES SINGLE JOURNEY

N29000.00



JOURNEY BY MOTORCYCLE (OKADA) PER DROP

N76.96



WATER TRANSPORT: WATER WAY PASSENGER TRANSPORTATION

N340.00

YoY % & MoM %



BUS JOURNEY WITHIN CITY, PER DROP CONSTANT ROUTE

YoY % = 65.78 MoM % = 12.08



BUS JOURNEY
INTERCITY,
STATE ROUTE,
CHARGE PER PERSON

YoY % = -16.67 MoM % =-0.89



AIR FARE CHARGE FOR SPECIFIED ROUTES SINGLE JOURNEY

YoY % = 18.29 MoM % = 3.45



JOURNEY BY MOTORCYCLE (OKADA) PER DROP

YoY % = 65.79 MoM % = 8.62



WATER TRANSPORT: WATER WAY PASSENGER TRANSPORTATION

YoY % = -0.01

MoM % = 1.62

Average Transport Fare by Categories -Zamfara State



NOVEMBER 2017



BUS JOURNEY WITHIN CITY, PER DROP CONSTANT ROUTE

N107.00



BUS JOURNEY INTERCITY, STATE ROUTE, CHARGE PER PERSON

N1071.42



AIR FARE CHARGE FOR SPECIFIED ROUTES SINGLE JOURNEY

N30000.00



JOURNEY BY MOTORCYCLE (OKADA) PER DROP

N63.33



WATER TRANSPORT: WATER WAY PASSENGER TRANSPORTATION

N362.50

OCTOBER 2017



BUS JOURNEY WITHIN CITY, PER DROP CONSTANT ROUTE

N100.89



BUS JOURNEY INTERCITY, STATE ROUTE, CHARGE PER PERSON

N1075.65



AIR FARE CHARGE FOR SPECIFIED ROUTES SINGLE JOURNEY

N30000.00



JOURNEY BY MOTORCYCLE (OKADA) PER DROP

N60.00



WATER TRANSPORT: WATER WAY PASSENGER TRANSPORTATION

N330.55

YoY % & MoM %



BUS JOURNEY WITHIN CITY, PER DROP CONSTANT ROUTE

YoY % = 80.56 MoM % = 6.06



BUS JOURNEY
INTERCITY,
STATE ROUTE,
CHARGE PER PERSON

YoY % = -6.85 MoM % =-0.39



AIR FARE CHARGE FOR SPECIFIED ROUTES SINGLE JOURNEY

YoY % = 31.47 MoM % = 0.00



JOURNEY BY MOTORCYCLE (OKADA) PER DROP

YoY % = -14.20 MoM % = 5.55



WATER TRANSPORT: WATER WAY PASSENGER TRANSPORTATION

YoY % = 17.36 MoM % = 9.67

Methodology

Field work is done solely by over 700 NBS Staff in all States of the federation supported by supervisors who are monitored by internal and external observers.

Fuel Prices are collected across all the 774 local governments across all States and the FCT from over 10,000 respondents and locations and reflect actual prices households state they actually bought those fuels together with the prices reportedly sold by the fuel suppliers.

The average of all these prices is then reported for each state and the average for the country is the average for the state.

NBS audit team subsequently conducts randomly selected verification of prices recorded.

Acknowledgements/Contacts

Acknowledgements

We acknowledge our technical partners, Proshare in the design, concept and production of this publication.



Contact Us

🄰 @nigerianstat

NBSNigeria

www.nigerianstat.gov.ng

- Head Office Address Plot 762, Independence Avenue, Central Business District, FCT, Abuja Nigeria.
- +234 803 386 5388
- feedback@nigerianstat.gov.ng