

Report Date: December 2018

Data Source: National Bureau of Statistics (NBS)

Contents

Executive Summary	1
Average Transport Fare Across States	
-States Bus Journey Within City, Per Drop Constant Route	2
-States Bus Journey Intercity, State Route, Charge per person	3
-Air Fare Charge for Specified Routes Single Journey	4
-Journey by Motorcycle (Okada) Per Drop	5
-Waterway Passenger Transport	6
Average Transport Fare by Categories - All States	
Abia	7
Abuja	
Adamawa	
Akwa Ibom	10
Anambra	11
Bauchi	12
Bayelsa	
Benue	
Borno	
Cross River	
Delta	
Ebonyi	
Edo Flia:	
Ekiti	
Enugu Gombe	
Imo	23
Kaduna	25
Kano	
Katsina	
Kebbi	
Kogi	
Kwara	30
Lagos	31
Nassarawa	32
Niger	
Ogun	
Ondo	
Osun	
Oyo	
Plateau	
Rivers	
Sokoto Taraha	
Taraba Vohe	
Yobe Zamfara	
Zalliata	43
Mothodology	
Methodology	44
Acknowledgment and Contact	45

Executive Summary

The Transport fare watch report for November 2018 covers the following categories namely bus journey within the city per drop constant route; bus journey intercity, state route, charge per person; air fare charge for specified routes single journey; journey by motorcycle (Okada) per drop; and water way passenger transport.

Average fare paid by commuters for bus journey within the city decreased by -0.39% month-on-month and increased by 39. 27% year-on-year to N192.46 in November 2018 from N193.21 in October 2018. States with highest bus journey fare within city were Abuja FCT (N395.00), Cross River (N320.00) and Kebbi (N280.00) while States with lowest bus journey fare within city were Rivers (N110.00), Anambra (N110.00) and Bauchi (N100.00).

Average fare paid by commuters for bus journey intercity decreased by -1.54% month-on-month and increased by 18.95% year-on-year to N1,790.14 in November 2018 from N1,818.12 in October 2018. States with highest bus journey fare intercity were Abuja FCT (N4,500.00), Plateau (N3,000.00) and Borno (N2,850.00) while States with lowest bus journey fare within city were Enugu (N1,185.00), Edo (N1,100.00) and Abia (N1,000.00).

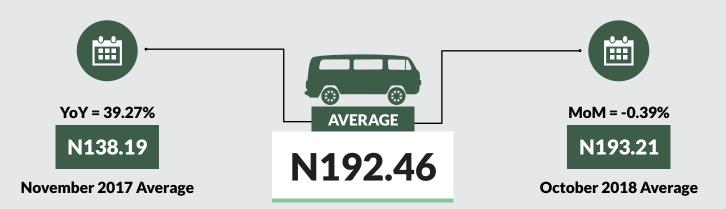
Average fare paid by air passengers for specified routes single journey increased by 2.12% month-on-month and by 0.96% year-on-year to N32,804.05 in November 2018 from N32,122.76 in October 2018. States with highest air fare were Lagos (N40,500.00), Abuja FCT (N38,500.00) and Jigawa (N38,500.00) while States with lowest air fare were Oyo (N25,000.00), Taraba (N25,500.00), and Osun (N25,500.00).

Average fare paid by commuters for journey by motorcycle per drop decreased by -6.03% month-on-month and increased by 25.82% year-on-year to N121.76 in November 2018 from N129.56 in October 2018. States with highest journey fare by motorcycle per drop were Ogun (N220.00), Ondo (N210.00) and Bayelsa (N200.00) while states with lowest journey fare by motorcycle per drop were Adamawa (N50.00) Zamfara (N60.00) and Niger (N60.00).

Average fare paid by passengers for water way passenger transport decreased by 6.83% month-on-month and -5.44% year-on-year to N563.11 in November 2018 from N604.36 in October 2018. States with highest fare by water way passenger transport were Bayelsa (N2,150.00), Rivers (N1,700.00) and Delta (N1,560.00) while states with lowest fare by water way passenger transport were Borno (N110.00), Niger (N200.00) and Kebbi (N200.00).

Average Transport Fare Across States -Bus Journey Within City, Per Drop Constant Route

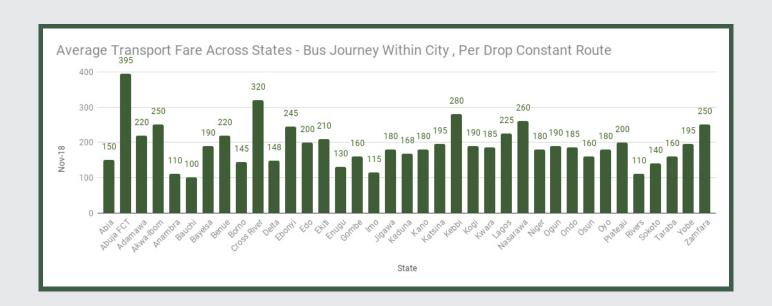




STATES WITH THE HIGHEST AVERAGE PRICES IN NOVEMBER 2018

	Nov-18	YoY %	MoM %
ABUJA FCT	N395.00	8.97%	-1.25%
CROSS RIVER	N320.00	49.33%	-1.75%
KEBBI	N280.00	178.39%	21.74%

	Nov-18	YoY %	MoM %
ANAMBRA	N110.00	32.01%	5.77%
RIVERS	N110.00	4.76%	-17.82%
BAUCHI	N100.00	25.00%	-16.67%



Average Transport Fare Across States

-Bus Journey Intercity, State Route, Charge Per Person

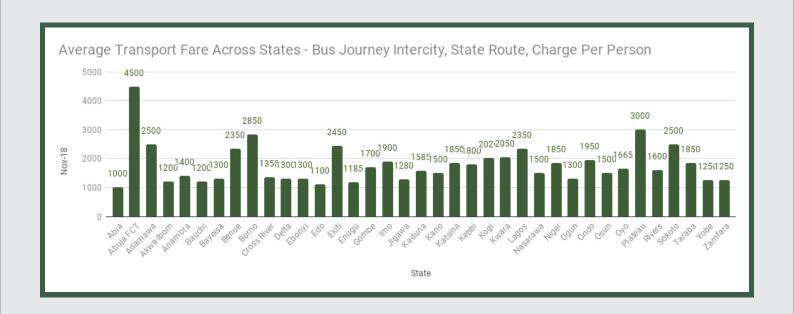




STATES WITH THE HIGHEST AVERAGE PRICES IN NOVEMBER 2018

	Nov-18	YoY %	MoM %
ABUJA FCT	N4500.00	0.00%	-3.57%
PLATEAU	N3000.00	158.62%	35.40%
BORNO	N2850.00	21.88%	1.79%

	Nov-18	YoY %	MoM %
ENUGU	N1200.00	11.52%	0.54%
EDO	N1150.00	-8.06%	-4.24%
ABIA	N1150.00	-2.54%	4.55%



Average Transport Fare Across States -Air Fare Charge For Specified Routes Single Journey

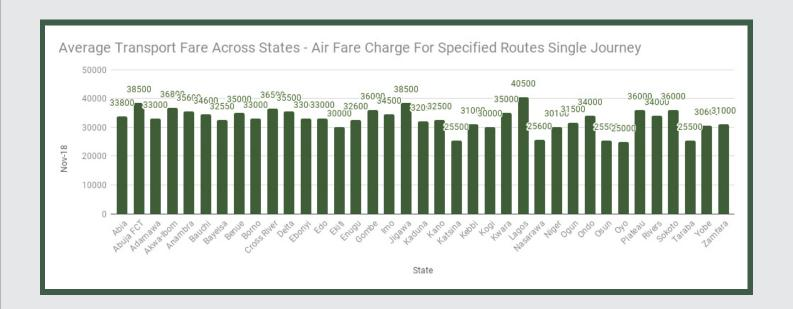




STATES WITH THE HIGHEST AVERAGE PRICES IN NOVEMBER 2018


	Nov-18	YoY%	MoM%
LAGOS	N40,500.00	15.71%	1.25%
ABUJA FCT	N38,500.00	-21.43%	-1.28%
JIGAWA	N38,500.00	-3.75%	-1.28%

	Nov-18	YoY%	МоМ%
OSUN	N25,500.00	-4.67%	2.00%
TARABA	N25,500.00	-12.07%	2.00%
ОУО	N25,000.00	-28.57%	4.17%



Average Transport Fare Across States -Journey by Motorcycle (Okada) Per Drop





STATES WITH THE HIGHEST AVERAGE PRICES IN NOVEMBER 2018

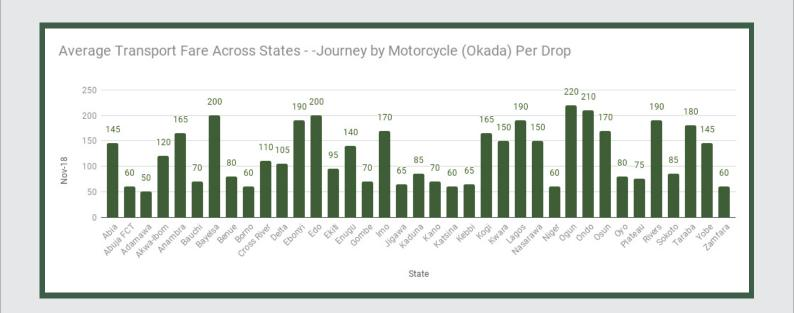
Nov-18 YoY% MoM%

OGUN N220.00 75.13% 4.47%

ONDO N210.00 68.97% 0.76%

BAYELSA N200.00 28.00% 25.00%

	Nov-18	YoY%	MoM%
NIGER	N60.00	17.65%	-29.41%
ZAMFARA	N60.00	-5.26%	-38.24%
ADAMAWA	N50.00	-29.30%	-28.57%



Average Transport Fare Across States-Waterway Passenger Transport

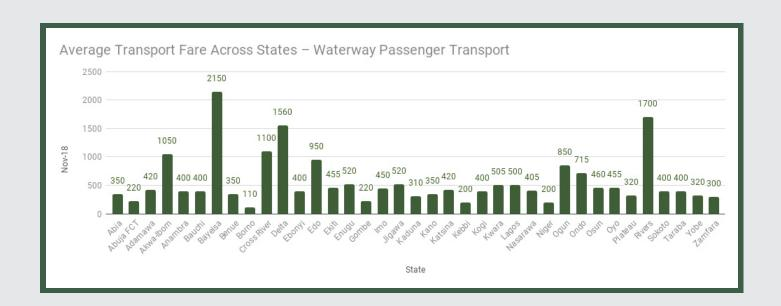




STATES WITH THE HIGHEST AVERAGE PRICES IN NOVEMBER 2018

	Nov-18	YoY%	MoM%
BAYELSA	N2150.00	0.00%	1.18%
RIVERS	N1700.00	-2.86%	2.00%
DELTA	N1560.00	-5.45%	0.11%

	Nov-18	YoY%	MoM%
KEBBI	N200.00	-15.52%	-21.57%
NIGER	N200.00	-34.35%	-31.03%
BORNO	N110.00	-24.46%	-26.67%



Average Transport Fare by Categories -Abia State



NOVEMBER 2018



BUS JOURNEY WITHIN CITY, PER DROP CONSTANT ROUTE

N150.00



BUS JOURNEY INTERCITY, STATE ROUTE, CHARGE PER PERSON

N1000.00



AIR FARE CHARGE FOR SPECIFIED ROUTES SINGLE JOURNEY

N33800.00



JOURNEY BY MOTORCYCLE (OKADA) PER DROP

N145.00



WATER TRANSPORT: WATER WAY PASSENGER TRANSPORTATION

N350.00

OCTOBER 2018



BUS JOURNEY WITHIN CITY, PER DROP CONSTANT ROUTE

N113.85



BUS JOURNEY INTERCITY, STATE ROUTE, CHARGE PER PERSON

N1507.14



AIR FARE CHARGE FOR SPECIFIED ROUTES SINGLE JOURNEY

N33650.00



JOURNEY BY MOTORCYCLE (OKADA) PER DROP

N125.38



WATER TRANSPORT: WATER WAY PASSENGER TRANSPORTATION

N350.00

YoY % & MoM %



BUS JOURNEY WITHIN CITY, PER DROP CONSTANT ROUTE

YoY % = 22.7 MoM % = 31.8



BUS JOURNEY INTERCITY, STATE ROUTE, CHARGE PER PERSON

YoY % = -16.9 MoM % = -33.6



AIR FARE CHARGE FOR SPECIFIED ROUTES SINGLE JOURNEY

YoY % = -2.6 MoM % = 0.4



JOURNEY BY MOTORCYCLE (OKADA) PER DROP

YoY % = 16.0 MoM % = 15.6



WATER TRANSPORT: WATER WAY PASSENGER TRANSPORTATION

> YoY % = 6.3 MoM % = 0.0

Average Transport Fare by Categories -Abuja FCT



NOVEMBER 2018



BUS JOURNEY WITHIN CITY, PER DROP CONSTANT ROUTE

N395.00



BUS JOURNEY INTERCITY, STATE ROUTE, CHARGE PER PERSON

N4500.00



AIR FARE CHARGE FOR SPECIFIED ROUTES SINGLE JOURNEY

N38500.00



JOURNEY BY MOTORCYCLE (OKADA) PER DROP

N60.00



WATER TRANSPORT: WATER WAY PASSENGER TRANSPORTATION

N220.00

OCTOBER 2018



BUS JOURNEY WITHIN CITY, PER DROP CONSTANT ROUTE

N400.00



BUS JOURNEY INTERCITY, STATE ROUTE, CHARGE PER PERSON

N4666.67



AIR FARE CHARGE FOR SPECIFIED ROUTES SINGLE JOURNEY

N39000.00



JOURNEY BY MOTORCYCLE (OKADA) PER DROP

N55.00



WATER TRANSPORT: WATER WAY PASSENGER TRANSPORTATION

N200.00

YoY % & MoM %



BUS JOURNEY WITHIN CITY, PER DROP CONSTANT ROUTE

YoY % = 9.0 MoM % = -1.3



BUS JOURNEY INTERCITY, STATE ROUTE, CHARGE PER PERSON

> YoY % = 0.0 MoM % = -3.6



AIR FARE CHARGE FOR SPECIFIED ROUTES SINGLE JOURNEY

YoY % = -21.4 MoM % = -1.3



JOURNEY BY MOTORCYCLE (OKADA) PER DROP

YoY % = -14.6 MoM % = 9.1



WATER TRANSPORT: WATER WAY PASSENGER TRANSPORTATION

YoY % = -11.7 MoM % = 10.0

Average Transport Fare by Categories -Adamawa State



NOVEMBER 2018



BUS JOURNEY WITHIN CITY, PER DROP CONSTANT ROUTE

N220.00



BUS JOURNEY INTERCITY, STATE ROUTE, CHARGE PER PERSON

N2500.00



AIR FARE CHARGE FOR SPECIFIED ROUTES SINGLE JOURNEY

N33000.00



JOURNEY BY MOTORCYCLE (OKADA) PER DROP

N50.00



WATER TRANSPORT: WATER WAY PASSENGER TRANSPORTATION

N420.00

OCTOBER 2018



BUS JOURNEY WITHIN CITY, PER DROP CONSTANT ROUTE

N200.00



BUS JOURNEY INTERCITY, STATE ROUTE, CHARGE PER PERSON

N2328.57



AIR FARE CHARGE FOR SPECIFIED ROUTES SINGLE JOURNEY

N32500.00



JOURNEY BY MOTORCYCLE (OKADA) PER DROP

N50.00



WATER TRANSPORT: WATER WAY PASSENGER TRANSPORTATION

N400.00

YoY % & MoM %



BUS JOURNEY WITHIN CITY, PER DROP CONSTANT ROUTE

YoY % = 36.8 MoM % = 10.0



BUS JOURNEY INTERCITY, STATE ROUTE, CHARGE PER PERSON

> YoY % = -15.2 MoM % = 7.4



AIR FARE CHARGE FOR SPECIFIED ROUTES SINGLE JOURNEY

YoY % = -9.8 MoM % = 1.5



JOURNEY BY MOTORCYCLE (OKADA) PER DROP

YoY % = -29.3 MoM % = 0.0



WATER TRANSPORT: WATER WAY PASSENGER TRANSPORTATION

YoY % = -0.3

MoM % = 5.0

Average Transport Fare by Categories -Akwa Ibom State



NOVEMBER 2018



BUS JOURNEY WITHIN CITY, PER DROP CONSTANT ROUTE

N233.33



BUS JOURNEY INTERCITY, STATE ROUTE, CHARGE PER PERSON

N1350.65



AIR FARE CHARGE FOR SPECIFIED ROUTES SINGLE JOURNEY

N37000.00



JOURNEY BY MOTORCYCLE (OKADA) PER DROP

N101.82



WATER TRANSPORT: WATER WAY PASSENGER TRANSPORTATION

N1066.67

OCTOBER 2018



BUS JOURNEY WITHIN CITY, PER DROP CONSTANT ROUTE

N250.00



BUS JOURNEY INTERCITY, STATE ROUTE, CHARGE PER PERSON

N1200.00



AIR FARE CHARGE FOR SPECIFIED ROUTES SINGLE JOURNEY

N36800.00



JOURNEY BY MOTORCYCLE (OKADA) PER DROP

N120.00



WATER TRANSPORT: WATER WAY PASSENGER TRANSPORTATION

N1050.00

YoY % & MoM %



BUS JOURNEY WITHIN CITY, PER DROP CONSTANT ROUTE

YoY % = 66.7 MoM % = 7.1



BUS JOURNEY INTERCITY, STATE ROUTE, CHARGE PER PERSON

YoY % = 12.6 MoM % = -11.2



AIR FARE CHARGE FOR SPECIFIED ROUTES SINGLE JOURNEY

YoY % = -0.5 MoM % = -0.5



JOURNEY BY MOTORCYCLE (OKADA) PER DROP

YoY % = -25.4 MoM % = 17.9



WATER TRANSPORT: WATER WAY PASSENGER TRANSPORTATION

YoY % = -25.3

MoM % = -1.6

Average Transport Fare by Categories-Anambra State



NOVEMBER 2018



BUS JOURNEY WITHIN CITY, PER DROP CONSTANT ROUTE

N110.00



BUS JOURNEY INTERCITY, STATE ROUTE, CHARGE PER PERSON

N1400.00



AIR FARE CHARGE FOR SPECIFIED ROUTES SINGLE JOURNEY

N35600.00



JOURNEY BY MOTORCYCLE (OKADA) PER DROP

N165.00



WATER TRANSPORT: WATER WAY PASSENGER TRANSPORTATION

N400.00

OCTOBER 2018



BUS JOURNEY WITHIN CITY, PER DROP CONSTANT ROUTE

N104.00



BUS JOURNEY INTERCITY, STATE ROUTE, CHARGE PER PERSON

N1440.00



AIR FARE CHARGE FOR SPECIFIED ROUTES SINGLE JOURNEY

N35500.00



JOURNEY BY MOTORCYCLE (OKADA) PER DROP

N177.27



WATER TRANSPORT: WATER WAY PASSENGER TRANSPORTATION

N400.00

YoY % & MoM %



BUS JOURNEY WITHIN CITY, PER DROP CONSTANT ROUTE

YoY % = 32.0 MoM % = 5.8



BUS JOURNEY INTERCITY, STATE ROUTE, CHARGE PER PERSON

> YoY % = 9.3 MoM % = -2.8



AIR FARE CHARGE FOR SPECIFIED ROUTES SINGLE JOURNEY

YoY % = 14.6 MoM % = 0.3



JOURNEY BY MOTORCYCLE (OKADA) PER DROP

YoY % = 86.1 MoM % = -6.9



WATER TRANSPORT: WATER WAY PASSENGER TRANSPORTATION

YoY % = -7.2

MoM % = 0.0

Average Transport Fare by Categories -Bauchi State



NOVEMBER 2018



BUS JOURNEY WITHIN CITY, PER DROP CONSTANT ROUTE

N100.00



BUS JOURNEY INTERCITY, STATE ROUTE, CHARGE PER PERSON

N1200.00



AIR FARE CHARGE FOR SPECIFIED ROUTES SINGLE JOURNEY

N34600.00



JOURNEY BY MOTORCYCLE (OKADA) PER DROP

N70.00



WATER TRANSPORT: WATER WAY PASSENGER TRANSPORTATION

N400.00

OCTOBER 2018



BUS JOURNEY WITHIN CITY, PER DROP CONSTANT ROUTE

N96.67



BUS JOURNEY INTERCITY, STATE ROUTE, CHARGE PER PERSON

N1157.14



AIR FARE CHARGE FOR SPECIFIED ROUTES SINGLE JOURNEY

N34500.00



JOURNEY BY MOTORCYCLE (OKADA) PER DROP

N65.00



WATER TRANSPORT: WATER WAY PASSENGER TRANSPORTATION

N400.00

YoY % & MoM %



BUS JOURNEY WITHIN CITY, PER DROP CONSTANT ROUTE

YoY % = 25.0 MoM % = 3.4



BUS JOURNEY INTERCITY, STATE ROUTE, CHARGE PER PERSON

> YoY % = -4.5 MoM % = 3.7



AIR FARE CHARGE FOR SPECIFIED ROUTES SINGLE JOURNEY

YoY % = -0.4 MoM % = 0.3



JOURNEY BY MOTORCYCLE (OKADA) PER DROP

YoY % = 20.4 MoM % = 7.7



WATER TRANSPORT: WATER WAY PASSENGER TRANSPORTATION

YoY % = -1.6

MoM % = 0.0

Average Transport Fare by Categories -Bayelsa State



NOVEMBER 2018



BUS JOURNEY WITHIN CITY, PER DROP CONSTANT ROUTE

N190.00



BUS JOURNEY INTERCITY, STATE ROUTE, CHARGE PER PERSON

N1300.00



AIR FARE CHARGE FOR SPECIFIED ROUTES SINGLE JOURNEY

N32550.00



JOURNEY BY MOTORCYCLE (OKADA) PER DROP

N200.00



WATER TRANSPORT: WATER WAY PASSENGER TRANSPORTATION

N2150.00

OCTOBER 2018



BUS JOURNEY WITHIN CITY, PER DROP CONSTANT ROUTE

N200.00



BUS JOURNEY INTERCITY, STATE ROUTE, CHARGE PER PERSON

N1233.33



AIR FARE CHARGE FOR SPECIFIED ROUTES SINGLE JOURNEY

N32500.00



JOURNEY BY MOTORCYCLE (OKADA) PER DROP

N200.00



WATER TRANSPORT: WATER WAY PASSENGER TRANSPORTATION

N2125.00

YoY % & MoM %



BUS JOURNEY WITHIN CITY, PER DROP CONSTANT ROUTE

YoY % = 34.5 MoM % = -5.0



BUS JOURNEY INTERCITY, STATE ROUTE, CHARGE PER PERSON

> YoY % = 39.3 MoM % = 5.4



AIR FARE CHARGE FOR SPECIFIED ROUTES SINGLE JOURNEY

YoY % = 3.7 MoM % = 0.2



JOURNEY BY MOTORCYCLE (OKADA) PER DROP

YoY % = 28.0 MoM % = 0.0



WATER TRANSPORT: WATER WAY PASSENGER TRANSPORTATION

YoY % = 0.0 MoM % = 1.2

Average Transport Fare by Categories -Benue State



NOVEMBER 2018



BUS JOURNEY WITHIN CITY, PER DROP CONSTANT ROUTE

N220.00



BUS JOURNEY INTERCITY, STATE ROUTE, CHARGE PER PERSON

N2350.00



AIR FARE CHARGE FOR SPECIFIED ROUTES SINGLE JOURNEY

N35000.00



JOURNEY BY MOTORCYCLE (OKADA) PER DROP

N80.00



WATER TRANSPORT: WATER WAY PASSENGER TRANSPORTATION

N350.00

OCTOBER 2018



BUS JOURNEY WITHIN CITY, PER DROP CONSTANT ROUTE

N210.00



BUS JOURNEY INTERCITY, STATE ROUTE, CHARGE PER PERSON

N2400.00



AIR FARE CHARGE FOR SPECIFIED ROUTES SINGLE JOURNEY

N35000.00



JOURNEY BY MOTORCYCLE (OKADA) PER DROP

N70.00



WATER TRANSPORT: WATER WAY PASSENGER TRANSPORTATION

N350.00

YoY % & MoM %



BUS JOURNEY WITHIN CITY, PER DROP CONSTANT ROUTE

YoY % = 57.7 MoM % = 4.8



BUS JOURNEY INTERCITY, STATE ROUTE, CHARGE PER PERSON

> YoY % = -2.5 MoM % = -2.1



AIR FARE CHARGE FOR SPECIFIED ROUTES SINGLE JOURNEY

YoY % = 16.0 MoM % = 0.0



JOURNEY BY MOTORCYCLE (OKADA) PER DROP

YoY % = -25.0 MoM % = 14.3



WATER TRANSPORT: WATER WAY PASSENGER TRANSPORTATION

YoY % = -22.2

MoM % = 0.0

Average Transport Fare by Categories-Borno State



NOVEMBER 2018



BUS JOURNEY WITHIN CITY, PER DROP CONSTANT ROUTE

N145.00



BUS JOURNEY INTERCITY, STATE ROUTE, CHARGE PER PERSON

N2850.00



AIR FARE CHARGE FOR SPECIFIED ROUTES SINGLE JOURNEY

N33000.00



JOURNEY BY MOTORCYCLE (OKADA) PER DROP

N60.00



WATER TRANSPORT: WATER WAY PASSENGER TRANSPORTATION

N110.00

OCTOBER 2018



BUS JOURNEY WITHIN CITY, PER DROP CONSTANT ROUTE

N149.00



BUS JOURNEY INTERCITY, STATE ROUTE, CHARGE PER PERSON

N2800.00



AIR FARE CHARGE FOR SPECIFIED ROUTES SINGLE JOURNEY

N33000.00



JOURNEY BY MOTORCYCLE (OKADA) PER DROP

N50.00



WATER TRANSPORT: WATER WAY PASSENGER TRANSPORTATION

N100.00

YoY % & MoM %



BUS JOURNEY WITHIN CITY, PER DROP CONSTANT ROUTE

YoY % = 91.5 MoM % = -2.7



BUS JOURNEY INTERCITY, STATE ROUTE, CHARGE PER PERSON

> YoY % = 21.9 MoM % = 1.8



AIR FARE CHARGE FOR SPECIFIED ROUTES SINGLE JOURNEY

YoY % = 3.1 MoM % = 0.0



JOURNEY BY MOTORCYCLE (OKADA) PER DROP

YoY % = 3.4 MoM % = 20.0



WATER TRANSPORT: WATER WAY PASSENGER TRANSPORTATION

YoY % = -24.5

MoM % = 10.0

Average Transport Fare by Categories-Cross River State



NOVEMBER 2018



BUS JOURNEY WITHIN CITY, PER DROP CONSTANT ROUTE

N320.00



BUS JOURNEY INTERCITY, STATE ROUTE, CHARGE PER PERSON

N1350.00



AIR FARE CHARGE FOR SPECIFIED ROUTES SINGLE JOURNEY

N36500.00



JOURNEY BY MOTORCYCLE (OKADA) PER DROP

N110.00



WATER TRANSPORT: WATER WAY PASSENGER TRANSPORTATION

N1100.00

OCTOBER 2018



BUS JOURNEY WITHIN CITY, PER DROP CONSTANT ROUTE

N335.71



BUS JOURNEY INTERCITY, STATE ROUTE, CHARGE PER PERSON

N1315.79



AIR FARE CHARGE FOR SPECIFIED ROUTES SINGLE JOURNEY

N36425.00



JOURNEY BY MOTORCYCLE (OKADA) PER DROP

N113.16



WATER TRANSPORT: WATER WAY PASSENGER TRANSPORTATION

N1050.00

YoY % & MoM %



BUS JOURNEY WITHIN CITY, PER DROP CONSTANT ROUTE

YoY % = 49.3 MoM % = -4.7



BUS JOURNEY INTERCITY, STATE ROUTE, CHARGE PER PERSON

> YoY % = 9.7 MoM % = 2.6



AIR FARE CHARGE FOR SPECIFIED ROUTES SINGLE JOURNEY

YoY % = 2.0 MoM % = 0.2



JOURNEY BY MOTORCYCLE (OKADA) PER DROP

YoY % = -20.6 MoM % = -2.8



WATER TRANSPORT: WATER WAY PASSENGER TRANSPORTATION

YoY % = -18.3

MoM % = 4.8

Average Transport Fare by Categories-Delta State



NOVEMBER 2018



BUS JOURNEY WITHIN CITY, PER DROP CONSTANT ROUTE

N148.00



BUS JOURNEY INTERCITY, STATE ROUTE, CHARGE PER PERSON

N1300.00



AIR FARE CHARGE FOR SPECIFIED ROUTES SINGLE JOURNEY

N35500.00



JOURNEY BY MOTORCYCLE (OKADA) PER DROP

N105.00



WATER TRANSPORT: WATER WAY PASSENGER TRANSPORTATION

N1560.00

OCTOBER 2018



BUS JOURNEY WITHIN CITY, PER DROP CONSTANT ROUTE

N146.25



BUS JOURNEY INTERCITY, STATE ROUTE, CHARGE PER PERSON

N1220.83



AIR FARE CHARGE FOR SPECIFIED ROUTES SINGLE JOURNEY

N35000.00



JOURNEY BY MOTORCYCLE (OKADA) PER DROP

N107.27



WATER TRANSPORT: WATER WAY PASSENGER TRANSPORTATION

N1558.33

YoY % & MoM %



BUS JOURNEY WITHIN CITY, PER DROP CONSTANT ROUTE

YoY % = 16.1 MoM % = 1.2



BUS JOURNEY INTERCITY, STATE ROUTE, CHARGE PER PERSON

> YoY % = -1.7 MoM % = 6.5



AIR FARE CHARGE FOR SPECIFIED ROUTES SINGLE JOURNEY

YoY % = -4.1 MoM % = 1.4



JOURNEY BY MOTORCYCLE (OKADA) PER DROP

YoY % = 57.5 MoM % = -2.1



WATER TRANSPORT: WATER WAY PASSENGER TRANSPORTATION

YoY % = -5.5

MoM % = 0.1

Average Transport Fare by Categories -Ebonyi State



NOVEMBER 2018



BUS JOURNEY WITHIN CITY, PER DROP CONSTANT ROUTE

N245.00



BUS JOURNEY INTERCITY, STATE ROUTE, CHARGE PER PERSON

N1300.00



AIR FARE CHARGE FOR SPECIFIED ROUTES SINGLE JOURNEY

N33000.00



JOURNEY BY MOTORCYCLE (OKADA) PER DROP

N190.00



WATER TRANSPORT: WATER WAY PASSENGER TRANSPORTATION

N400.00

OCTOBER 2018



BUS JOURNEY WITHIN CITY, PER DROP CONSTANT ROUTE

N244.00



BUS JOURNEY INTERCITY, STATE ROUTE, CHARGE PER PERSON

N1514.29



AIR FARE CHARGE FOR SPECIFIED ROUTES SINGLE JOURNEY

N32000.00



JOURNEY BY MOTORCYCLE (OKADA) PER DROP

N188.57



WATER TRANSPORT: WATER WAY PASSENGER TRANSPORTATION

N400.00

YoY % & MoM %



BUS JOURNEY WITHIN CITY, PER DROP CONSTANT ROUTE

YoY % = 32.2 MoM % = 0.4



BUS JOURNEY INTERCITY, STATE ROUTE, CHARGE PER PERSON

YoY % = 11.6 MoM % = -14.2



AIR FARE CHARGE FOR SPECIFIED ROUTES SINGLE JOURNEY

YoY % = 3.1 MoM % = 3.1



JOURNEY BY MOTORCYCLE (OKADA) PER DROP

YoY % = 49.0 MoM % = 0.8



WATER TRANSPORT: WATER WAY PASSENGER TRANSPORTATION

YoY % = 14.9

MoM % = 0.0

Average Transport Fare by Categories -Edo State



NOVEMBER 2018



BUS JOURNEY WITHIN CITY, PER DROP CONSTANT ROUTE

N200.00



BUS JOURNEY INTERCITY, STATE ROUTE, CHARGE PER PERSON

N1100.00



AIR FARE CHARGE FOR SPECIFIED ROUTES SINGLE JOURNEY

N33000.00



JOURNEY BY MOTORCYCLE (OKADA) PER DROP

N200.00



WATER TRANSPORT: WATER WAY PASSENGER TRANSPORTATION

N950.00

OCTOBER 2018



BUS JOURNEY WITHIN CITY, PER DROP CONSTANT ROUTE

N198.00



BUS JOURNEY INTERCITY, STATE ROUTE, CHARGE PER PERSON

N1091.67



AIR FARE CHARGE FOR SPECIFIED ROUTES SINGLE JOURNEY

N33500.00



JOURNEY BY MOTORCYCLE (OKADA) PER DROP

N196.67



WATER TRANSPORT: WATER WAY PASSENGER TRANSPORTATION

N933.33

YoY % & MoM %



BUS JOURNEY WITHIN CITY, PER DROP CONSTANT ROUTE

YoY % = 18.0 MoM % = 1.0



BUS JOURNEY
INTERCITY,
STATE ROUTE,
CHARGE PER PERSON

YoY % = -12.6 MoM % = 0.8



AIR FARE CHARGE FOR SPECIFIED ROUTES SINGLE JOURNEY

YoY % = -17.5 MoM % = -1.5



JOURNEY BY MOTORCYCLE (OKADA) PER DROP

YoY % = 20.8 MoM % = 1.7



WATER TRANSPORT: WATER WAY PASSENGER TRANSPORTATION

YoY % = 3.7

MoM % = 1.8

Average Transport Fare by Categories-Ekiti State



NOVEMBER 2018



BUS JOURNEY WITHIN CITY, PER DROP CONSTANT ROUTE

N210.00



BUS JOURNEY INTERCITY, STATE ROUTE, CHARGE PER PERSON

N2450.00



AIR FARE CHARGE FOR SPECIFIED ROUTES SINGLE JOURNEY

N30000.00



JOURNEY BY MOTORCYCLE (OKADA) PER DROP

N95.00



WATER TRANSPORT: WATER WAY PASSENGER TRANSPORTATION

N455.00

OCTOBER 2018



BUS JOURNEY WITHIN CITY, PER DROP CONSTANT ROUTE

N208.33



BUS JOURNEY INTERCITY, STATE ROUTE, CHARGE PER PERSON

N2500.00



AIR FARE CHARGE FOR SPECIFIED ROUTES SINGLE JOURNEY

N29000.00



JOURNEY BY MOTORCYCLE (OKADA) PER DROP

N92.00



WATER TRANSPORT: WATER WAY PASSENGER TRANSPORTATION

N450.00

YoY % & MoM %



BUS JOURNEY WITHIN CITY, PER DROP CONSTANT ROUTE

YoY % = 3.4 MoM % = 0.8



BUS JOURNEY INTERCITY, STATE ROUTE, CHARGE PER PERSON

> YoY % = 63.7 MoM % = -2.0



AIR FARE CHARGE FOR SPECIFIED ROUTES SINGLE JOURNEY

YoY % = 5.3 MoM % = 3.4



JOURNEY BY MOTORCYCLE (OKADA) PER DROP

YoY % = 82.7 MoM % = 3.3



WATER TRANSPORT: WATER WAY PASSENGER TRANSPORTATION

YoY % = -10.8

MoM % = 1.1

Average Transport Fare by Categories -Enugu State



NOVEMBER 2018



BUS JOURNEY WITHIN CITY, PER DROP CONSTANT ROUTE

N130.00



BUS JOURNEY INTERCITY, STATE ROUTE, CHARGE PER PERSON

N1185.00



AIR FARE CHARGE FOR SPECIFIED ROUTES SINGLE JOURNEY

N32600.00



JOURNEY BY MOTORCYCLE (OKADA) PER DROP

N140.00



WATER TRANSPORT: WATER WAY PASSENGER TRANSPORTATION

N520.00

OCTOBER 2018



BUS JOURNEY WITHIN CITY, PER DROP CONSTANT ROUTE

N120.00



BUS JOURNEY INTERCITY, STATE ROUTE, CHARGE PER PERSON

N1177.50



AIR FARE CHARGE FOR SPECIFIED ROUTES SINGLE JOURNEY

N32500.00



JOURNEY BY MOTORCYCLE (OKADA) PER DROP

N131.36



WATER TRANSPORT: WATER WAY PASSENGER TRANSPORTATION

N500.00

YoY % & MoM %



BUS JOURNEY WITHIN CITY, PER DROP CONSTANT ROUTE

YoY % = 16.9 MoM % = 8.3



BUS JOURNEY
INTERCITY,
STATE ROUTE,
CHARGE PER PERSON

YoY % = 25.1 MoM % = 0.6



AIR FARE CHARGE FOR SPECIFIED ROUTES SINGLE JOURNEY

YoY % = -4.1 MoM % = 0.3



JOURNEY BY MOTORCYCLE (OKADA) PER DROP

YoY % = -6.0 MoM % = 6.6



WATER TRANSPORT: WATER WAY PASSENGER TRANSPORTATION

YoY % = 4.0

MoM % = 4.0

Average Transport Fare by Categories-Gombe State



NOVEMBER 2018



BUS JOURNEY WITHIN CITY, PER DROP CONSTANT ROUTE

N160.00



BUS JOURNEY INTERCITY, STATE ROUTE, CHARGE PER PERSON

N1700.00



AIR FARE CHARGE FOR SPECIFIED ROUTES SINGLE JOURNEY

N36000.00



JOURNEY BY MOTORCYCLE (OKADA) PER DROP

N70.00



WATER TRANSPORT: WATER WAY PASSENGER TRANSPORTATION

N220.00

OCTOBER 2018



BUS JOURNEY WITHIN CITY, PER DROP CONSTANT ROUTE

N156.25



BUS JOURNEY INTERCITY, STATE ROUTE, CHARGE PER PERSON

N1787.50



AIR FARE CHARGE FOR SPECIFIED ROUTES SINGLE JOURNEY

N36500.00



JOURNEY BY MOTORCYCLE (OKADA) PER DROP

N66.25



WATER TRANSPORT: WATER WAY PASSENGER TRANSPORTATION

N200.00

YoY % & MoM %



BUS JOURNEY WITHIN CITY, PER DROP CONSTANT ROUTE

YoY % = 56.0 MoM % = 2.4



BUS JOURNEY INTERCITY, STATE ROUTE, CHARGE PER PERSON

> YoY % = 28.4 MoM % = -4.9



AIR FARE CHARGE FOR SPECIFIED ROUTES SINGLE JOURNEY

YoY % = 5.9 MoM % = -1.4



JOURNEY BY MOTORCYCLE (OKADA) PER DROP

YoY % = -3.4 MoM % = 5.7



WATER TRANSPORT: WATER WAY PASSENGER TRANSPORTATION

YoY % = 26.8

MoM % = 10.0

Average Transport Fare by Categories-Imo State



NOVEMBER 2018



BUS JOURNEY WITHIN CITY, PER DROP CONSTANT ROUTE

N115.00



BUS JOURNEY INTERCITY, STATE ROUTE, CHARGE PER PERSON

N1900.00



AIR FARE CHARGE FOR SPECIFIED ROUTES SINGLE JOURNEY

N34500.00



JOURNEY BY MOTORCYCLE (OKADA) PER DROP

N170.00



WATER TRANSPORT: WATER WAY PASSENGER TRANSPORTATION

N450.00

OCTOBER 2018



BUS JOURNEY WITHIN CITY, PER DROP CONSTANT ROUTE

N108.10



BUS JOURNEY INTERCITY, STATE ROUTE, CHARGE PER PERSON

N1850.32



AIR FARE CHARGE FOR SPECIFIED ROUTES SINGLE JOURNEY

N34150.00



JOURNEY BY MOTORCYCLE (OKADA) PER DROP

N168.42



WATER TRANSPORT: WATER WAY PASSENGER TRANSPORTATION

N450.00

YoY % & MoM %



BUS JOURNEY WITHIN CITY, PER DROP CONSTANT ROUTE

YoY % = -6.9 MoM % = 6.4



BUS JOURNEY INTERCITY, STATE ROUTE, CHARGE PER PERSON

> YoY % = 25.1 MoM % = 2.7



AIR FARE CHARGE FOR SPECIFIED ROUTES SINGLE JOURNEY

YoY % = 7.8 MoM % = 1.0



JOURNEY BY MOTORCYCLE (OKADA) PER DROP

YoY % = 37.8 MoM % = 0.9



WATER TRANSPORT: WATER WAY PASSENGER TRANSPORTATION

YoY % = -5.3

MoM % = 0.0

Average Transport Fare by Categories -Jigawa State



NOVEMBER 2018



BUS JOURNEY WITHIN CITY, PER DROP CONSTANT ROUTE

N180.00



BUS JOURNEY INTERCITY, STATE ROUTE, CHARGE PER PERSON

N1280.00



AIR FARE CHARGE FOR SPECIFIED ROUTES SINGLE JOURNEY

N38500.00



JOURNEY BY MOTORCYCLE (OKADA) PER DROP

N65.00



WATER TRANSPORT: WATER WAY PASSENGER TRANSPORTATION

N520.00

OCTOBER 2018



BUS JOURNEY WITHIN CITY, PER DROP CONSTANT ROUTE

N177.50



BUS JOURNEY INTERCITY, STATE ROUTE, CHARGE PER PERSON

N1263.64



AIR FARE CHARGE FOR SPECIFIED ROUTES SINGLE JOURNEY

N39000.00



JOURNEY BY MOTORCYCLE (OKADA) PER DROP

N63.75



WATER TRANSPORT: WATER WAY PASSENGER TRANSPORTATION

N500.00

YoY % & MoM %



BUS JOURNEY WITHIN CITY, PER DROP CONSTANT ROUTE

YoY % = -10.0 MoM % = 1.4



BUS JOURNEY INTERCITY, STATE ROUTE, CHARGE PER PERSON

> YoY % = 29.1 MoM % = 1.3



AIR FARE CHARGE FOR SPECIFIED ROUTES SINGLE JOURNEY

YoY % = -3.8 MoM % = -1.3



JOURNEY BY MOTORCYCLE (OKADA) PER DROP

YoY % = 19.7 MoM % = 2.0



WATER TRANSPORT: WATER WAY PASSENGER TRANSPORTATION

YoY % = -6.7

MoM % = 4.0

Average Transport Fare by Categories -Kaduna State



NOVEMBER 2018



BUS JOURNEY WITHIN CITY, PER DROP CONSTANT ROUTE

N165.00



BUS JOURNEY INTERCITY, STATE ROUTE, CHARGE PER PERSON

N1579.17



AIR FARE CHARGE FOR SPECIFIED ROUTES SINGLE JOURNEY

N32000.00



JOURNEY BY MOTORCYCLE (OKADA) PER DROP

N82.00



WATER TRANSPORT: WATER WAY PASSENGER TRANSPORTATION

N300.00

OCTOBER 2018



BUS JOURNEY WITHIN CITY, PER DROP CONSTANT ROUTE

N168.00



BUS JOURNEY INTERCITY, STATE ROUTE, CHARGE PER PERSON

N1585.00



AIR FARE CHARGE FOR SPECIFIED ROUTES SINGLE JOURNEY

N32000.00



JOURNEY BY MOTORCYCLE (OKADA) PER DROP

N85.00



WATER TRANSPORT: WATER WAY PASSENGER TRANSPORTATION

N310.00

YoY % & MoM %



BUS JOURNEY WITHIN CITY, PER DROP CONSTANT ROUTE

YoY % = 24.8 MoM % = 1.8



BUS JOURNEY INTERCITY, STATE ROUTE, CHARGE PER PERSON

> YoY % = 34.4 MoM % = 0.4



AIR FARE CHARGE FOR SPECIFIED ROUTES SINGLE JOURNEY

YoY % = 6.7 MoM % = 0.0



JOURNEY BY MOTORCYCLE (OKADA) PER DROP

YoY % = 21.0 MoM % = 3.7



WATER TRANSPORT: WATER WAY PASSENGER TRANSPORTATION

YoY % = -4.9

MoM % = 3.3

Average Transport Fare by Categories -Kano State



NOVEMBER 2018



BUS JOURNEY WITHIN CITY, PER DROP CONSTANT ROUTE

N180.00



BUS JOURNEY INTERCITY, STATE ROUTE, CHARGE PER PERSON

N1500.00



AIR FARE CHARGE FOR SPECIFIED ROUTES SINGLE JOURNEY

N32500.00



JOURNEY BY MOTORCYCLE (OKADA) PER DROP

N70.00



WATER TRANSPORT: WATER WAY PASSENGER TRANSPORTATION

N350.00

OCTOBER 2018



BUS JOURNEY WITHIN CITY, PER DROP CONSTANT ROUTE

N178.57



BUS JOURNEY INTERCITY, STATE ROUTE, CHARGE PER PERSON

N1490.00



AIR FARE CHARGE FOR SPECIFIED ROUTES SINGLE JOURNEY

N33000.00



JOURNEY BY MOTORCYCLE (OKADA) PER DROP

N67.00



WATER TRANSPORT: WATER WAY PASSENGER TRANSPORTATION

N350.00

YoY % & MoM %



BUS JOURNEY WITHIN CITY, PER DROP CONSTANT ROUTE

YoY % = 7.5 MoM % = 0.8



BUS JOURNEY INTERCITY, STATE ROUTE, CHARGE PER PERSON

> YoY % = 88.6 MoM % = 0.7



AIR FARE CHARGE FOR SPECIFIED ROUTES SINGLE JOURNEY

YoY % = 1.6 MoM % = -1.5



JOURNEY BY MOTORCYCLE (OKADA) PER DROP

YoY % = -3.2 MoM % = 4.5



WATER TRANSPORT: WATER WAY PASSENGER TRANSPORTATION

YoY % = -2.8

MoM % = 0.0

Average Transport Fare by Categories -Katsina State



NOVEMBER 2018



BUS JOURNEY WITHIN CITY, PER DROP CONSTANT ROUTE

N195.00



BUS JOURNEY INTERCITY, STATE ROUTE, CHARGE PER PERSON

N1850.00



AIR FARE CHARGE FOR SPECIFIED ROUTES SINGLE JOURNEY

N25500.00



JOURNEY BY MOTORCYCLE (OKADA) PER DROP

N60.00



WATER TRANSPORT: WATER WAY PASSENGER TRANSPORTATION

N420.00

OCTOBER 2018



BUS JOURNEY WITHIN CITY, PER DROP CONSTANT ROUTE

N193.33



BUS JOURNEY INTERCITY, STATE ROUTE, CHARGE PER PERSON

N1844.44



AIR FARE CHARGE FOR SPECIFIED ROUTES SINGLE JOURNEY

N25000.00



JOURNEY BY MOTORCYCLE (OKADA) PER DROP

N55.00



WATER TRANSPORT: WATER WAY PASSENGER TRANSPORTATION

N400.00

YoY % & MoM %



BUS JOURNEY WITHIN CITY, PER DROP CONSTANT ROUTE

YoY % = 154.4 MoM % = 0.9



BUS JOURNEY INTERCITY, STATE ROUTE, CHARGE PER PERSON

YoY % = 106.0MoM % = 0.3



AIR FARE CHARGE FOR SPECIFIED ROUTES SINGLE JOURNEY

YoY % = -1.9 MoM % = 2.0



JOURNEY BY MOTORCYCLE (OKADA) PER DROP

YoY % = 16.7 MoM % = 9.1



WATER TRANSPORT: WATER WAY PASSENGER TRANSPORTATION

YoY % = -16.2

MoM % = 5.0

Average Transport Fare by Categories -Kebbi State



NOVEMBER 2018



BUS JOURNEY WITHIN CITY, PER DROP CONSTANT ROUTE

N280.00



BUS JOURNEY INTERCITY, STATE ROUTE, CHARGE PER PERSON

N1800.00



AIR FARE CHARGE FOR SPECIFIED ROUTES SINGLE JOURNEY

N31000.00



JOURNEY BY MOTORCYCLE (OKADA) PER DROP

N65.00



WATER TRANSPORT: WATER WAY PASSENGER TRANSPORTATION

N200.00

OCTOBER 2018



BUS JOURNEY WITHIN CITY, PER DROP CONSTANT ROUTE

N300.00



BUS JOURNEY INTERCITY, STATE ROUTE, CHARGE PER PERSON

N1900.00



AIR FARE CHARGE FOR SPECIFIED ROUTES SINGLE JOURNEY

N30500.00



JOURNEY BY MOTORCYCLE (OKADA) PER DROP

N62.14



WATER TRANSPORT: WATER WAY PASSENGER TRANSPORTATION

N200.00

YoY % & MoM %



BUS JOURNEY WITHIN CITY, PER DROP CONSTANT ROUTE

YoY % = 178.4 MoM % = -6.7



BUS JOURNEY INTERCITY, STATE ROUTE, CHARGE PER PERSON

> YoY % = 31.3 MoM % = -5.3



AIR FARE CHARGE FOR SPECIFIED ROUTES SINGLE JOURNEY

YoY % = 3.3 MoM % = 1.6



JOURNEY BY MOTORCYCLE (OKADA) PER DROP

YoY % = 20.9 MoM % = 4.6



WATER TRANSPORT: WATER WAY PASSENGER TRANSPORTATION

YoY % = -15.5

MoM % = 0.0

Average Transport Fare by Categories-Kogi State



NOVEMBER 2018



BUS JOURNEY WITHIN CITY, PER DROP CONSTANT ROUTE

N190.00



BUS JOURNEY INTERCITY, STATE ROUTE, CHARGE PER PERSON

N2020.00



AIR FARE CHARGE FOR SPECIFIED ROUTES SINGLE JOURNEY

N30000.00



JOURNEY BY MOTORCYCLE (OKADA) PER DROP

N165.00



WATER TRANSPORT: WATER WAY PASSENGER TRANSPORTATION

N400.00

OCTOBER 2018



BUS JOURNEY WITHIN CITY, PER DROP CONSTANT ROUTE

N200.00



BUS JOURNEY INTERCITY, STATE ROUTE, CHARGE PER PERSON

N2000.00



AIR FARE CHARGE FOR SPECIFIED ROUTES SINGLE JOURNEY

N30000.00



JOURNEY BY MOTORCYCLE (OKADA) PER DROP

N162.50



WATER TRANSPORT: WATER WAY PASSENGER TRANSPORTATION

N400.00

YoY % & MoM %



BUS JOURNEY WITHIN CITY, PER DROP CONSTANT ROUTE

YoY % = 29.6 MoM % = -5.0



BUS JOURNEY INTERCITY, STATE ROUTE, CHARGE PER PERSON

> YoY % = 46.2 MoM % = 1.0



AIR FARE CHARGE FOR SPECIFIED ROUTES SINGLE JOURNEY

YoY % = 20.0 MoM % = 0.0



JOURNEY BY MOTORCYCLE (OKADA) PER DROP

YoY % = 59.0 MoM % = 1.5



WATER TRANSPORT: WATER WAY PASSENGER TRANSPORTATION

YoY % = 14.3

MoM % = 0.0

Average Transport Fare by Categories -Kwara State



NOVEMBER 2018



BUS JOURNEY WITHIN CITY, PER DROP CONSTANT ROUTE

N185.00



BUS JOURNEY INTERCITY, STATE ROUTE, CHARGE PER PERSON

N2050.00



AIR FARE CHARGE FOR SPECIFIED ROUTES SINGLE JOURNEY

N35000.00



JOURNEY BY MOTORCYCLE (OKADA) PER DROP

N150.00



WATER TRANSPORT: WATER WAY PASSENGER TRANSPORTATION

N505.00

OCTOBER 2018



BUS JOURNEY WITHIN CITY, PER DROP CONSTANT ROUTE

N200.00



BUS JOURNEY INTERCITY, STATE ROUTE, CHARGE PER PERSON

N2002.86



AIR FARE CHARGE FOR SPECIFIED ROUTES SINGLE JOURNEY

N38000.00



JOURNEY BY MOTORCYCLE (OKADA) PER DROP

N150.00



WATER TRANSPORT: WATER WAY PASSENGER TRANSPORTATION

N500.00

YoY % & MoM %



BUS JOURNEY WITHIN CITY, PER DROP CONSTANT ROUTE

YoY % = 27.6 MoM % = -7.5



BUS JOURNEY INTERCITY, STATE ROUTE, CHARGE PER PERSON

> YoY % = 7.6 MoM % = 2.4



AIR FARE CHARGE FOR SPECIFIED ROUTES SINGLE JOURNEY

YoY % = 2.9 MoM % = -7.9



JOURNEY BY MOTORCYCLE (OKADA) PER DROP

YoY % = 106.9 MoM % = 0.0



WATER TRANSPORT: WATER WAY PASSENGER TRANSPORTATION

YoY % = 1.0

MoM % = 1.0

Average Transport Fare by Categories-Lagos State



NOVEMBER 2018



BUS JOURNEY WITHIN CITY, PER DROP CONSTANT ROUTE

N225.00



BUS JOURNEY INTERCITY, STATE ROUTE, CHARGE PER PERSON

N2350.00



AIR FARE CHARGE FOR SPECIFIED ROUTES SINGLE JOURNEY

N40500.00



JOURNEY BY MOTORCYCLE (OKADA) PER DROP

N190.00



WATER TRANSPORT: WATER WAY PASSENGER TRANSPORTATION

N500.00

OCTOBER 2018



BUS JOURNEY WITHIN CITY, PER DROP CONSTANT ROUTE

N221.43



BUS JOURNEY INTERCITY, STATE ROUTE, CHARGE PER PERSON

N2345.45



AIR FARE CHARGE FOR SPECIFIED ROUTES SINGLE JOURNEY

N40000.00



JOURNEY BY MOTORCYCLE (OKADA) PER DROP

N188.18



WATER TRANSPORT: WATER WAY PASSENGER TRANSPORTATION

N500.00

YoY % & MoM %



BUS JOURNEY WITHIN CITY, PER DROP CONSTANT ROUTE

YoY % = 28.8 MoM % = 1.6



BUS JOURNEY INTERCITY, STATE ROUTE, CHARGE PER PERSON

> YoY % = 5.1 MoM % = 0.2



AIR FARE CHARGE FOR SPECIFIED ROUTES SINGLE JOURNEY

YoY % = 15.7 MoM % = 1.3



JOURNEY BY MOTORCYCLE (OKADA) PER DROP

YoY % = 72.7 MoM % = 1.0



WATER TRANSPORT: WATER WAY PASSENGER TRANSPORTATION

YoY % = -6.5

MoM % = 0.0

Average Transport Fare by Categories -Nasarawa State



NOVEMBER 2018



BUS JOURNEY WITHIN CITY, PER DROP CONSTANT ROUTE

N260.00



BUS JOURNEY INTERCITY, STATE ROUTE, CHARGE PER PERSON

N1500.00



AIR FARE CHARGE FOR SPECIFIED ROUTES SINGLE JOURNEY

N25600.00



JOURNEY BY MOTORCYCLE (OKADA) PER DROP

N150.00



WATER TRANSPORT: WATER WAY PASSENGER TRANSPORTATION

N405.00

OCTOBER 2018



BUS JOURNEY WITHIN CITY, PER DROP CONSTANT ROUTE

N270.00



BUS JOURNEY INTERCITY, STATE ROUTE, CHARGE PER PERSON

N1500.00



AIR FARE CHARGE FOR SPECIFIED ROUTES SINGLE JOURNEY

N25500.00



JOURNEY BY MOTORCYCLE (OKADA) PER DROP

N151.43



WATER TRANSPORT: WATER WAY PASSENGER TRANSPORTATION

N400.00

YoY % & MoM %



BUS JOURNEY WITHIN CITY, PER DROP CONSTANT ROUTE

YoY % = 25.8 MoM % = -3.7



BUS JOURNEY INTERCITY, STATE ROUTE, CHARGE PER PERSON

> YoY % = 26.6 MoM % = 0.0



AIR FARE CHARGE FOR SPECIFIED ROUTES SINGLE JOURNEY

YoY % = -5.2 MoM % = 0.4



JOURNEY BY MOTORCYCLE (OKADA) PER DROP

YoY % = 54.1 MoM % = -0.9



WATER TRANSPORT: WATER WAY PASSENGER TRANSPORTATION

YoY % = 6.6 MoM % = 1.3

Average Transport Fare by Categories-Niger State



NOVEMBER 2018



BUS JOURNEY WITHIN CITY, PER DROP CONSTANT ROUTE

N180.00



BUS JOURNEY INTERCITY, STATE ROUTE, CHARGE PER PERSON

N1850.00



AIR FARE CHARGE FOR SPECIFIED ROUTES SINGLE JOURNEY

N30100.00



JOURNEY BY MOTORCYCLE (OKADA) PER DROP

N60.00



WATER TRANSPORT: WATER WAY PASSENGER TRANSPORTATION

N200.00

OCTOBER 2018



BUS JOURNEY WITHIN CITY, PER DROP CONSTANT ROUTE

N200.00



BUS JOURNEY INTERCITY, STATE ROUTE, CHARGE PER PERSON

N1787.50



AIR FARE CHARGE FOR SPECIFIED ROUTES SINGLE JOURNEY

N30000.00



JOURNEY BY MOTORCYCLE (OKADA) PER DROP

N55.00



WATER TRANSPORT: WATER WAY PASSENGER TRANSPORTATION

N200.00

YoY % & MoM %



BUS JOURNEY WITHIN CITY, PER DROP CONSTANT ROUTE

YoY % = 58.8 MoM % = -10.0



BUS JOURNEY INTERCITY, STATE ROUTE, CHARGE PER PERSON

> YoY % = -18.5 MoM % = 3.5



AIR FARE CHARGE FOR SPECIFIED ROUTES SINGLE JOURNEY

YoY % = 0.3 MoM % = 0.3



JOURNEY BY MOTORCYCLE (OKADA) PER DROP

YoY % = 17.6 MoM % = 9.1



WATER TRANSPORT: WATER WAY PASSENGER TRANSPORTATION

YoY % = -34.3

MoM % = 0.0

Average Transport Fare by Categories -Ogun State



NOVEMBER 2018



BUS JOURNEY WITHIN CITY, PER DROP CONSTANT ROUTE

N190.00



BUS JOURNEY INTERCITY, STATE ROUTE, CHARGE PER PERSON

N1300.00



AIR FARE CHARGE FOR SPECIFIED ROUTES SINGLE JOURNEY

N31500.00



JOURNEY BY MOTORCYCLE (OKADA) PER DROP

N220.00



WATER TRANSPORT: WATER WAY PASSENGER TRANSPORTATION

N850.00

OCTOBER 2018



BUS JOURNEY WITHIN CITY, PER DROP CONSTANT ROUTE

N200.00



BUS JOURNEY INTERCITY, STATE ROUTE, CHARGE PER PERSON

N1300.00



AIR FARE CHARGE FOR SPECIFIED ROUTES SINGLE JOURNEY

N31000.00



JOURNEY BY MOTORCYCLE (OKADA) PER DROP

N210.59



WATER TRANSPORT: WATER WAY PASSENGER TRANSPORTATION

N860.00

YoY % & MoM %



BUS JOURNEY WITHIN CITY, PER DROP CONSTANT ROUTE

YoY % = 168.7 MoM % = -5.0



BUS JOURNEY INTERCITY, STATE ROUTE, CHARGE PER PERSON

> YoY % = 5.6 MoM % = 0.0



AIR FARE CHARGE FOR SPECIFIED ROUTES SINGLE JOURNEY

YoY % = 5.0 MoM % = 1.6



JOURNEY BY MOTORCYCLE (OKADA) PER DROP

YoY % = 75.1 MoM % = 4.5



WATER TRANSPORT: WATER WAY PASSENGER TRANSPORTATION

YoY % = 6.3

MoM % = -1.2

Average Transport Fare by Categories-Ondo State



NOVEMBER 2018



BUS JOURNEY WITHIN CITY, PER DROP CONSTANT ROUTE

N185.00



BUS JOURNEY INTERCITY, STATE ROUTE, CHARGE PER PERSON

N1950.00



AIR FARE CHARGE FOR SPECIFIED ROUTES SINGLE JOURNEY

N34000.00



JOURNEY BY MOTORCYCLE (OKADA) PER DROP

N210.00



WATER TRANSPORT: WATER WAY PASSENGER TRANSPORTATION

N715.00

OCTOBER 2018



BUS JOURNEY WITHIN CITY, PER DROP CONSTANT ROUTE

N180.00



BUS JOURNEY INTERCITY, STATE ROUTE, CHARGE PER PERSON

N1901.67



AIR FARE CHARGE FOR SPECIFIED ROUTES SINGLE JOURNEY

N34000.00



JOURNEY BY MOTORCYCLE (OKADA) PER DROP

N208.42



WATER TRANSPORT: WATER WAY PASSENGER TRANSPORTATION

N700.00

YoY % & MoM %



BUS JOURNEY WITHIN CITY, PER DROP CONSTANT ROUTE

YoY % = 44.3 MoM % = 2.8



BUS JOURNEY INTERCITY, STATE ROUTE, CHARGE PER PERSON

> YoY % = 33.6 MoM % = 2.5



AIR FARE CHARGE FOR SPECIFIED ROUTES SINGLE JOURNEY

YoY % = 17.2 MoM % = 0.0



JOURNEY BY MOTORCYCLE (OKADA) PER DROP

YoY % = 69.0 MoM % = 0.8



WATER TRANSPORT: WATER WAY PASSENGER TRANSPORTATION

YoY % = 2.1

MoM % = 2.1

Average Transport Fare by Categories -Osun State



NOVEMBER 2018



BUS JOURNEY WITHIN CITY, PER DROP CONSTANT ROUTE

N160.00



BUS JOURNEY INTERCITY, STATE ROUTE, CHARGE PER PERSON

N1500.00



AIR FARE CHARGE FOR SPECIFIED ROUTES SINGLE JOURNEY

N25500.00



JOURNEY BY MOTORCYCLE (OKADA) PER DROP

N170.00



WATER TRANSPORT: WATER WAY PASSENGER TRANSPORTATION

N460.00

OCTOBER 2018



BUS JOURNEY WITHIN CITY, PER DROP CONSTANT ROUTE

N158.33



BUS JOURNEY INTERCITY, STATE ROUTE, CHARGE PER PERSON

N1500.00



AIR FARE CHARGE FOR SPECIFIED ROUTES SINGLE JOURNEY

N25000.00



JOURNEY BY MOTORCYCLE (OKADA) PER DROP

N165.63



WATER TRANSPORT: WATER WAY PASSENGER TRANSPORTATION

N450.00

YoY % & MoM %



BUS JOURNEY WITHIN CITY, PER DROP CONSTANT ROUTE

YoY % = 49.0 MoM % = 1.1



BUS JOURNEY INTERCITY, STATE ROUTE, CHARGE PER PERSON

> YoY % = 6.8 MoM % = 0.0



AIR FARE CHARGE FOR SPECIFIED ROUTES SINGLE JOURNEY

YoY % = -4.7 MoM % = 2.0



JOURNEY BY MOTORCYCLE (OKADA) PER DROP

YoY % = 44.7 MoM % = 2.6



WATER TRANSPORT: WATER WAY PASSENGER TRANSPORTATION

YoY % = -5.1

MoM % = 2.2

Average Transport Fare by Categories-Oyo State



NOVEMBER 2018



BUS JOURNEY WITHIN CITY, PER DROP CONSTANT ROUTE

N180.00



BUS JOURNEY INTERCITY, STATE ROUTE, CHARGE PER PERSON

N1665.00



AIR FARE CHARGE FOR SPECIFIED ROUTES SINGLE JOURNEY

N25000.00



JOURNEY BY MOTORCYCLE (OKADA) PER DROP

N80.00



WATER TRANSPORT: WATER WAY PASSENGER TRANSPORTATION

N455.00

OCTOBER 2018



BUS JOURNEY WITHIN CITY, PER DROP CONSTANT ROUTE

N182.86



BUS JOURNEY INTERCITY, STATE ROUTE, CHARGE PER PERSON

N1661.11



AIR FARE CHARGE FOR SPECIFIED ROUTES SINGLE JOURNEY

N25000.00



JOURNEY BY MOTORCYCLE (OKADA) PER DROP

N76.19



WATER TRANSPORT: WATER WAY PASSENGER TRANSPORTATION

N450.00

YoY % & MoM %



BUS JOURNEY WITHIN CITY, PER DROP CONSTANT ROUTE

YoY % = 13.7 MoM % = -1.6



BUS JOURNEY INTERCITY, STATE ROUTE, CHARGE PER PERSON

> YoY % = 37.2 MoM % = 0.2



AIR FARE CHARGE FOR SPECIFIED ROUTES SINGLE JOURNEY

YoY % = -28.6 MoM % = 0.0



JOURNEY BY MOTORCYCLE (OKADA) PER DROP

YoY % = 16.4 MoM % = 5.0



WATER TRANSPORT: WATER WAY PASSENGER TRANSPORTATION

YoY % = 1.1 MoM % = 1.1

Average Transport Fare by Categories -Plateau State



NOVEMBER 2018



BUS JOURNEY WITHIN CITY, PER DROP CONSTANT ROUTE

N200.00



BUS JOURNEY INTERCITY, STATE ROUTE, CHARGE PER PERSON

N3000.00



AIR FARE CHARGE FOR SPECIFIED ROUTES SINGLE JOURNEY

N36000.00



JOURNEY BY MOTORCYCLE (OKADA) PER DROP

N75.00



WATER TRANSPORT: WATER WAY PASSENGER TRANSPORTATION

N320.00

OCTOBER 2018



BUS JOURNEY WITHIN CITY, PER DROP CONSTANT ROUTE

N224.00



BUS JOURNEY INTERCITY, STATE ROUTE, CHARGE PER PERSON

N3940.63



AIR FARE CHARGE FOR SPECIFIED ROUTES SINGLE JOURNEY

N28600.00



JOURNEY BY MOTORCYCLE (OKADA) PER DROP

N74.38



WATER TRANSPORT: WATER WAY PASSENGER TRANSPORTATION

N300.00

YoY % & MoM %



BUS JOURNEY WITHIN CITY, PER DROP CONSTANT ROUTE

YoY % = 61.8 MoM % = -10.7



BUS JOURNEY INTERCITY, STATE ROUTE, CHARGE PER PERSON

YoY % = 158.6 MoM % = -23.9



AIR FARE CHARGE FOR SPECIFIED ROUTES SINGLE JOURNEY

YoY % = 16.1 MoM % = 25.9



JOURNEY BY MOTORCYCLE (OKADA) PER DROP

YoY % = 1.9 MoM % = 0.8



WATER TRANSPORT: WATER WAY PASSENGER TRANSPORTATION

YoY % = 2.4

MoM % = 6.7

Average Transport Fare by Categories-Rivers State



NOVEMBER 2018



BUS JOURNEY WITHIN CITY, PER DROP CONSTANT ROUTE

N110.00



BUS JOURNEY INTERCITY, STATE ROUTE, CHARGE PER PERSON

N1600.00



AIR FARE CHARGE FOR SPECIFIED ROUTES SINGLE JOURNEY

N34000.00



JOURNEY BY MOTORCYCLE (OKADA) PER DROP

N190.00



WATER TRANSPORT: WATER WAY PASSENGER TRANSPORTATION

N1700.00

OCTOBER 2018



BUS JOURNEY WITHIN CITY, PER DROP CONSTANT ROUTE

N103.85



BUS JOURNEY INTERCITY, STATE ROUTE, CHARGE PER PERSON

N1506.25



AIR FARE CHARGE FOR SPECIFIED ROUTES SINGLE JOURNEY

N34000.00



JOURNEY BY MOTORCYCLE (OKADA) PER DROP

N200.00



WATER TRANSPORT: WATER WAY PASSENGER TRANSPORTATION

N1666.67

YoY % & MoM %



BUS JOURNEY WITHIN CITY, PER DROP CONSTANT ROUTE

YoY % = 4.8 MoM % = 5.9



BUS JOURNEY INTERCITY, STATE ROUTE, CHARGE PER PERSON

> YoY % = 5.5 MoM % = 6.2



AIR FARE CHARGE FOR SPECIFIED ROUTES SINGLE JOURNEY

YoY % = 11.5 MoM % = 0.0



JOURNEY BY MOTORCYCLE (OKADA) PER DROP

YoY % = 0.8 MoM % = -5.0



WATER TRANSPORT: WATER WAY PASSENGER TRANSPORTATION

YoY % = -2.9

MoM % = 2.0

Average Transport Fare by Categories-Sokoto State



NOVEMBER 2018



BUS JOURNEY WITHIN CITY, PER DROP CONSTANT ROUTE

N140.00



BUS JOURNEY INTERCITY, STATE ROUTE, CHARGE PER PERSON

N2500.00



AIR FARE CHARGE FOR SPECIFIED ROUTES SINGLE JOURNEY

N36000.00



JOURNEY BY MOTORCYCLE (OKADA) PER DROP

N85.00



WATER TRANSPORT: WATER WAY PASSENGER TRANSPORTATION

N400.00

OCTOBER 2018



BUS JOURNEY WITHIN CITY, PER DROP CONSTANT ROUTE

N138.00



BUS JOURNEY INTERCITY, STATE ROUTE, CHARGE PER PERSON

N2666.67



AIR FARE CHARGE FOR SPECIFIED ROUTES SINGLE JOURNEY

N36000.00



JOURNEY BY MOTORCYCLE (OKADA) PER DROP

N84.00



WATER TRANSPORT: WATER WAY PASSENGER TRANSPORTATION

N400.00

YoY % & MoM %



BUS JOURNEY WITHIN CITY, PER DROP CONSTANT ROUTE

YoY % = 40.0 MoM % = 1.4



BUS JOURNEY INTERCITY, STATE ROUTE, CHARGE PER PERSON

> YoY % = 64.8 MoM % = -6.3



AIR FARE CHARGE FOR SPECIFIED ROUTES SINGLE JOURNEY

YoY % = 12.5 MoM % = 0.0



JOURNEY BY MOTORCYCLE (OKADA) PER DROP

YoY % = -15.0 MoM % = 1.2



WATER TRANSPORT: WATER WAY PASSENGER TRANSPORTATION

YoY % = -11.1 MoM % = 0.0

Average Transport Fare by Categories -Taraba State



NOVEMBER 2018



BUS JOURNEY WITHIN CITY, PER DROP CONSTANT ROUTE

N160.00



BUS JOURNEY INTERCITY, STATE ROUTE, CHARGE PER PERSON

N1850.00



AIR FARE CHARGE FOR SPECIFIED ROUTES SINGLE JOURNEY

N25500.00



JOURNEY BY MOTORCYCLE (OKADA) PER DROP

N180.00



WATER TRANSPORT: WATER WAY PASSENGER TRANSPORTATION

N400.00

OCTOBER 2018



BUS JOURNEY WITHIN CITY, PER DROP CONSTANT ROUTE

N150.00



BUS JOURNEY INTERCITY, STATE ROUTE, CHARGE PER PERSON

N1822.22



AIR FARE CHARGE FOR SPECIFIED ROUTES SINGLE JOURNEY

N25000.00



JOURNEY BY MOTORCYCLE (OKADA) PER DROP

N184.55



WATER TRANSPORT: WATER WAY PASSENGER TRANSPORTATION

N400.00

YoY % & MoM %



BUS JOURNEY WITHIN CITY, PER DROP CONSTANT ROUTE

YoY % = 68.4 MoM % = 6.7



BUS JOURNEY INTERCITY, STATE ROUTE, CHARGE PER PERSON

> YoY % = 8.8 MoM % = 1.5



AIR FARE CHARGE FOR SPECIFIED ROUTES SINGLE JOURNEY

YoY % = -12.1 MoM % = 2.0



JOURNEY BY MOTORCYCLE (OKADA) PER DROP

YoY % = 65.0 MoM % = -2.5



WATER TRANSPORT: WATER WAY PASSENGER TRANSPORTATION

YoY % = -4.8

MoM % = 0.0

Average Transport Fare by Categories -Yobe State



NOVEMBER 2018



BUS JOURNEY WITHIN CITY, PER DROP CONSTANT ROUTE

N195.00



BUS JOURNEY INTERCITY, STATE ROUTE, CHARGE PER PERSON

N1250.00



AIR FARE CHARGE FOR SPECIFIED ROUTES SINGLE JOURNEY

N30600.00



JOURNEY BY MOTORCYCLE (OKADA) PER DROP

N145.00



WATER TRANSPORT: WATER WAY PASSENGER TRANSPORTATION

N320.00

OCTOBER 2018



BUS JOURNEY WITHIN CITY, PER DROP CONSTANT ROUTE

N200.00



BUS JOURNEY INTERCITY, STATE ROUTE, CHARGE PER PERSON

N1150.00



AIR FARE CHARGE FOR SPECIFIED ROUTES SINGLE JOURNEY

N30500.00



JOURNEY BY MOTORCYCLE (OKADA) PER DROP

N140.00



WATER TRANSPORT: WATER WAY PASSENGER TRANSPORTATION

N300.00

YoY % & MoM %



BUS JOURNEY WITHIN CITY, PER DROP CONSTANT ROUTE

YoY % = 95.0 MoM % = -2.5



BUS JOURNEY INTERCITY, STATE ROUTE, CHARGE PER PERSON

> YoY % = 25.0 MoM % = 8.7



AIR FARE CHARGE FOR SPECIFIED ROUTES SINGLE JOURNEY

YoY % = 2.0 MoM % = 0.3



JOURNEY BY MOTORCYCLE (OKADA) PER DROP

YoY % = 73.5 MoM % = 3.6



WATER TRANSPORT: WATER WAY PASSENGER TRANSPORTATION

YoY % = -7.4

MoM % = 6.7

Average Transport Fare by Categories -Zamfara State



NOVEMBER 2018



BUS JOURNEY WITHIN CITY, PER DROP CONSTANT ROUTE

N250.00



BUS JOURNEY INTERCITY, STATE ROUTE, CHARGE PER PERSON

N1250.00



AIR FARE CHARGE FOR SPECIFIED ROUTES SINGLE JOURNEY

N31000.00



JOURNEY BY MOTORCYCLE (OKADA) PER DROP

N60.00



WATER TRANSPORT: WATER WAY PASSENGER TRANSPORTATION

N300.00

OCTOBER 2018



BUS JOURNEY WITHIN CITY, PER DROP CONSTANT ROUTE

N258.33



BUS JOURNEY INTERCITY, STATE ROUTE, CHARGE PER PERSON

N1291.67



AIR FARE CHARGE FOR SPECIFIED ROUTES SINGLE JOURNEY

N30500.00



JOURNEY BY MOTORCYCLE (OKADA) PER DROP

N47.14



WATER TRANSPORT: WATER WAY PASSENGER TRANSPORTATION

N300.00

YoY % & MoM %



BUS JOURNEY WITHIN CITY, PER DROP CONSTANT ROUTE

YoY % = 133.6 MoM % = -3.2



BUS JOURNEY INTERCITY, STATE ROUTE, CHARGE PER PERSON

> YoY % = 16.7 MoM % = -3.2



AIR FARE CHARGE FOR SPECIFIED ROUTES SINGLE JOURNEY

YoY % = 3.3 MoM % = 1.6



JOURNEY BY MOTORCYCLE (OKADA) PER DROP

YoY % = -5.3 MoM % = 27.3



WATER TRANSPORT: WATER WAY PASSENGER TRANSPORTATION

YoY % = -17.2

MoM % = 0.0

Methodology

Field work is done solely by over 700 NBS Staff in all States of the federation supported by supervisors who are monitored by internal and external observers.

Fuel Prices are collected across all the 774 local governments across all States and the FCT from over 10,000 respondents and locations and reflect actual prices households state they actually bought those fuels together with the prices reportedly sold by the fuel suppliers.

The average of all these prices is then reported for each state and the average for the country is the average for the state.

NBS audit team subsequently conducts randomly selected verification of prices recorded.

Acknowledgements/Contacts

Acknowledgements

We acknowledge our technical partners, Proshare in the design, concept and production of this publication.



Contact Us

@nigerianstat

f NBSNigeria

www.nigerianstat.gov.ng

Head Office Address

Plot 762,IndependenceAvenue,Central Business District,FCT, Abuja Nigeria.

- +234 803 386 5388
- feedback@nigerianstat.gov.ng