

Transport Fare Watch

(NOVEMBER 2020)

Report Date: December 2020

Data Source: National Bureau of Statistics (NBS)

CONTENTS

Executive Summary	1
Average Transport Fare Across States	
-States Bus Journey Within City, Per Drop Constant Route	2
-States Bus Journey Intercity, State Route, Charge per person	3
-Air Fare Charge for Specified Routes Single Journey	4
-Journey by Motorcycle (Okada) Per Drop	5
-Waterway Passenger Transport	6
Average Transport Fare by Categories - All States	
Abia	7
Abuja	
Adamawa ·····	
Akwa Ibom · · · · · · · · · · · · · · · · · · ·	
Anambra	
Bayelsa ·····	13
Benue ·····	
Borno Cross River	
Ebonyi	
Edo	19
Ekiti	
	21
Gombe	
Imo	
Jigawa	24
Kaduna ·····	
Kano	
Katsina ·····	27
Kebbi	
Kogi·····	
Kwara ·····	30
Lagos · · · · · · · · · · · · · · · · · · ·	31
Nassarawa ·····	
Niger ·····	33
Ogun ······	34 35
Olido Osun	36
Osun Oyo ·····	37
Plateau ·····	38
Rivers	39
Sokoto	40
Taraba ·····	41
Yobe	42
Zamfara ·····	
Methodology	44
Acknowledgment and Contact	45

EXECUTIVE SUMMARY

The Transport fare Watch report for November 2020 covers the following categories namely bus journey within the city per drop constant route; bus journey intercity, state route, charge per person; air fare charge for specified routes single journey; journey by motorcycle (Okada) per drop; and water way passenger transport.

Average fare paid by commuters for bus journey within the city increased by 3.61% month-on-month and by 73.84% year-on-year to N333.86 in November 2020 from N322.22 in October 2020. States with highest bus journey fare within city were Zamfara (N595.22), Bauchi (N510.65) and Nasarawa (N438.45) while States with lowest bus journey fare within city were Abia (N195.24), Borno (N213.21) and Kebbi (N220.30).

Average fare paid by commuters for bus journey intercity increased by 1.39% month-on-month and by 36.38% year-on-year to N2,240.66 in November 2020 from N2,209.84 in October 2020. States with highest bus journey fare intercity were Abuja FCT (N4,380.40), Lagos (N3,100.00) and Sokoto (N3,100.00) while States with lowest bus journey fare within city were Bayelsa (N1,500.10), Enugu (N1,597.10) and Bauchi (N1,642.12).

Average fare paid by air passengers for specified routes single journey increased by 0.13% month-onmonth and by 18.47% year-on-year to N36,301.74 in November 2020 from N36,256.08 in October 2020. States with highest air fare were Anambra/ Cross River (N38,500.00), Lagos (N38,400.00), Jigawa (N38,260.00) while States with lowest air fare were Akwa Ibom (N32,500.00), Sokoto (N33,200.00), and Gombe (N34,550.00).

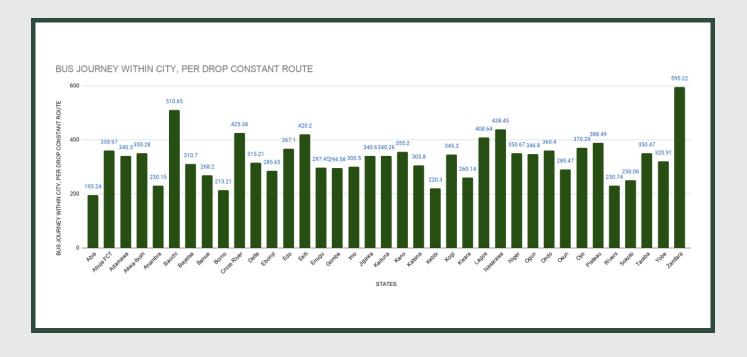
Average fare paid by commuters for journey by motorcycle per drop increased by 4.31% month-on-month and by 90.66% year-on-year to N239.36 in November 2020 from N229.46 in October 2020. States with highest journey fare by motorcycle per drop were Kogi (N390.15), Taraba (N360.40) and Rivers (N355.00) while states with lowest journey fare by motorcycle per drop were Adamawa (N75.99), Katsina (N110.40) and Kebbi (N140.28).

Average fare paid by passengers for water way passenger transport increased by 0.86% month-on-month and by 35.39% year-on-year to N756.84 in November 2020 from N750.42 in October 2020. States with highest fare by water way passenger transport were Delta (N2,294.23), Bayelsa (N2,215.65) and Rivers (N2,185.10) while states with lowest fare by water way passenger transport were Borno (N229.10), Gombe (N280.10) and Kebbi (N300.00).

TRANSPORT FARE WATCH - NOVEMBER 2020	
Average Transport Fare Across States -Bus Journey Within City , Per Drop Constant Route	



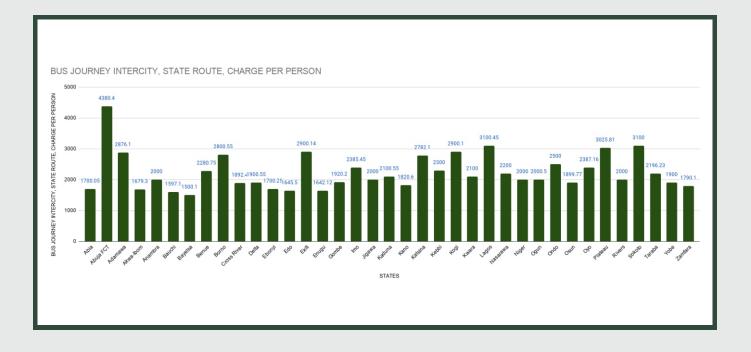
STATES WITH THE HIGHEST AVERAGE PRICES IN NOVEMBER 2020		SI	ATES WITH T PRICES IN	THE LOWEST NOVEMBER			
	Nov - 20	YoY %	MoM %		Nov - 20	YoY %	MoM %
ZAMFARA	N595.22	81.47%	1.69%	ABIA	N195.24	33.73%	1.63%
BAUCHI	N510.65	391.01%	1.16%	BORNO	N213.21	30.01%	2.43%
BAUCHI	C0.01 CN	391.01%	1.10%	BORNO	N213.21	30.01%	2.43%
NASARAWA	N438.45	77.51%	3.86%	KEBBI	N220.30	-14.94%	7.22%





YoY = 36.38%		MoM = 1.39%
N1643.00	N2240.66	N2209.84
NOVEMBER 2019 Average	112240.00	OCTOBER 2020 Average

STATES WITH THE HIGHEST AVERAGE PRICES IN NOVEMBER 2020		ST	ATES WITH T PRICES IN	HE LOWEST			
	Nov - 20	YoY %	MoM %		Nov - 20	YoY %	MoM %
ABUJA FCT	N4380.40	4.89%	0.10%	BAYELSA	N1500.10	50.31%	1.80%
LAGOS	N3100.45	35.39%	0.88%	BAUCHI	N1597.10	66.36%	2.35%
ѕокото	N3100.00	63.67%	1.47%	ENUGU	N1642.12	71.05%	5.26%





N36,301.74

NOVEMBER 2019 Average

N30,641.35

STATES WITH THE HIGHEST AVERAGE PRICES IN NOVEMBER 2020
--

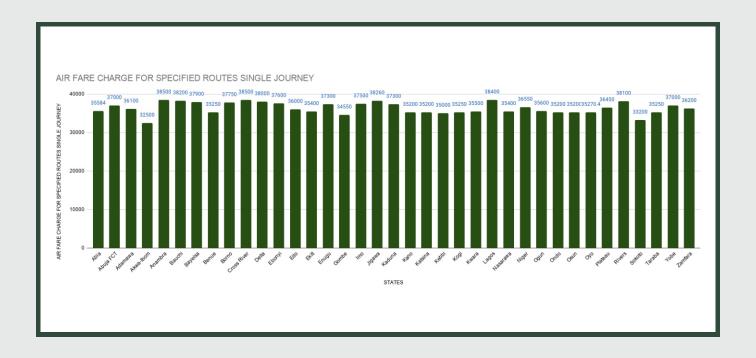
	Nov - 20	ΥοΥ%	ΜοΜ%
ANAMBRA	N38500.00	14.62%	0.00%
CROSS RIVER	N38500.00	21.57%	0.10%
LAGOS	N38400.00	14.80%	0.52%

STATES WITH THE LOWEST AVERAGE PRICES IN NOVEMBER 2020

N36,256.08

OCTOBER 2020 Average

	Nov - 20	ΥοΥ%	MoM%
AKWA- IBOM	N32500.00	17.75%	-0.76%
ѕокото	N33200.00	31.38%	-0.15%
GOMBE	N34550.00	31.37%	-0.72%

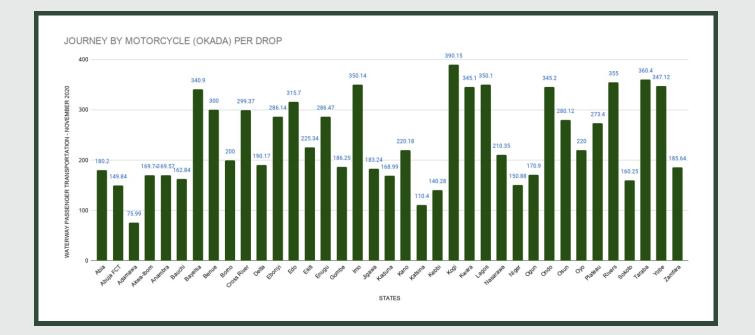


Average Transport Fare Across States -Journey by Motorcycle (Okada) Per Drop



·		
YoY = 90.66%	AVERAGE	MoM = 4.31%
N125.54	N239.36	N229.46
NOVEMBER 2019 Average	11237.30	OCTOBER 2020 Average

	STATES WITH THE HIGHEST AVERAGE PRICES IN NOVEMBER 2020		ST		THE LOWEST NOVEMBER		
	Nov - 20	ΥοΥ%	MoM%		Nov - 20	ΥοΥ%	MoM%
KOGI	N390.15	96.06%	4.75%	ADAMAWA	N75.99	26.65%	-3.19%
		04.04%	0.5 (0)		1440.40	(7.07%)	0.05%
TARAB/	N360.40	96.94%	9.56%	KATSINA	N110.40	67.27%	3.95%
RIVERS	N355.00	61.36%	0.72%	KEBBI	N140.28	106.29%	3.34%

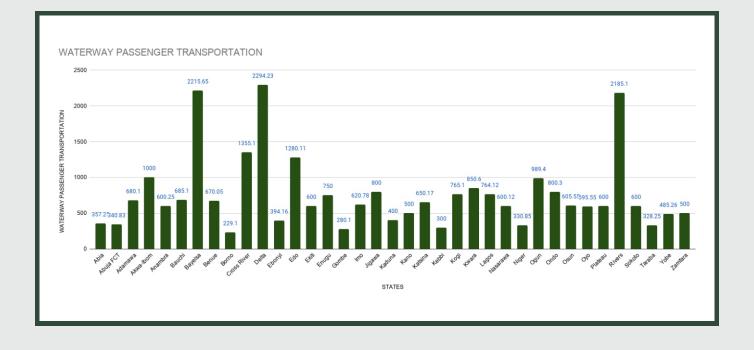


Average Transport Fare Across States -Waterway Passenger Transport



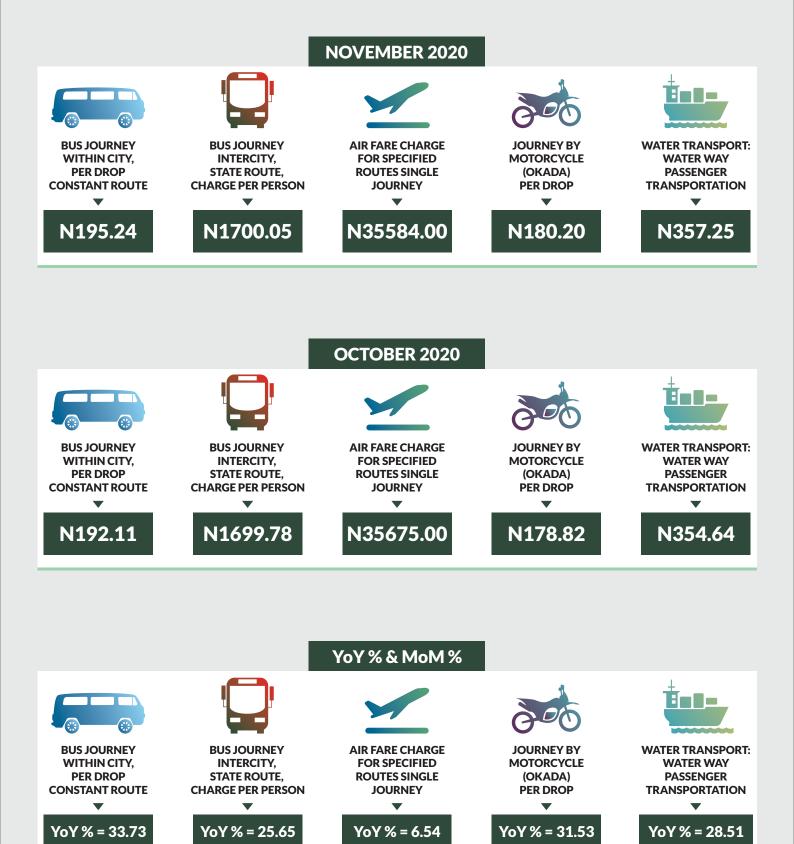
YoY = 35.39%	AVERAGE	MoM = 0.86%
N559.00	N756.84	N750.42
NOVEMBER 2019 Average	11/ 30.04	OCTOBER 2020 Average

STATES WITH THE HIGHEST AVERAGE PRICES IN NOVEMBER 2020			STATES WITH THE LOWEST AVE PRICES IN NOVEMBER 2020				
	Nov - 20	ΥοΥ%	MoM%		Nov - 20	ΥοΥ%	MoM%
DELTA	N2294.23	24.01%	1.46%	BORNO	N229.10	73.56%	1.73%
BAYELSA	N2215.65	20.42%	-1.56%	GOMBE	N280.10	47.42%	3.57%
RIVERS	N2185.10	21.66%	0.45%	KEBBI	N300.00	32.16%	-3.49%



Average Transport Fare by Categories -Abia State





MoM % = -0.26

MoM % = 0.77

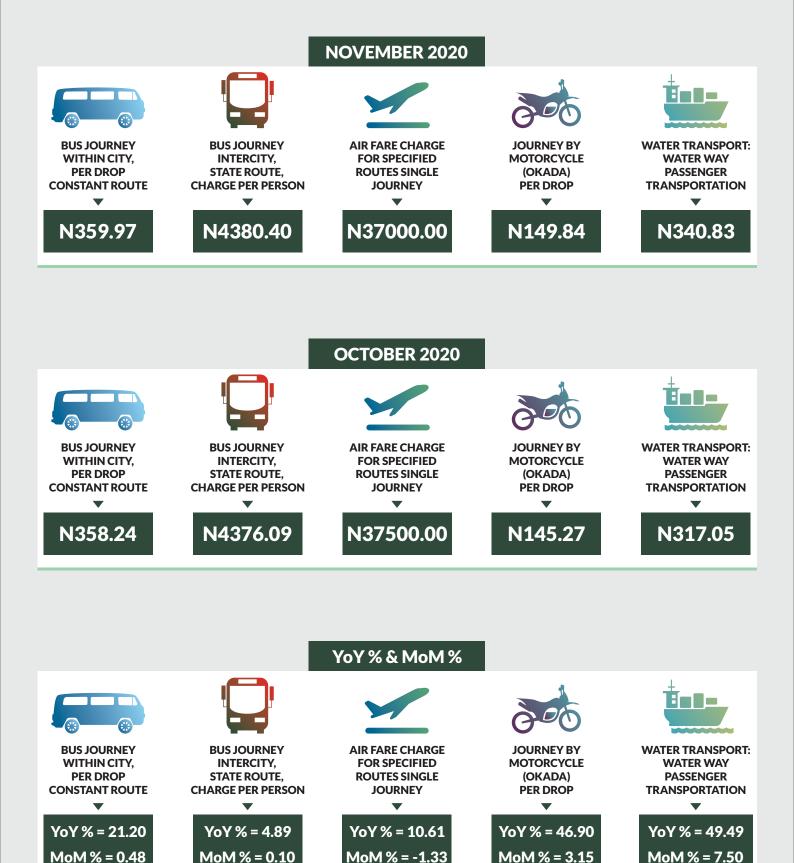
MoM % = 0.02

MoM % = 1.63

MoM % = 0.74

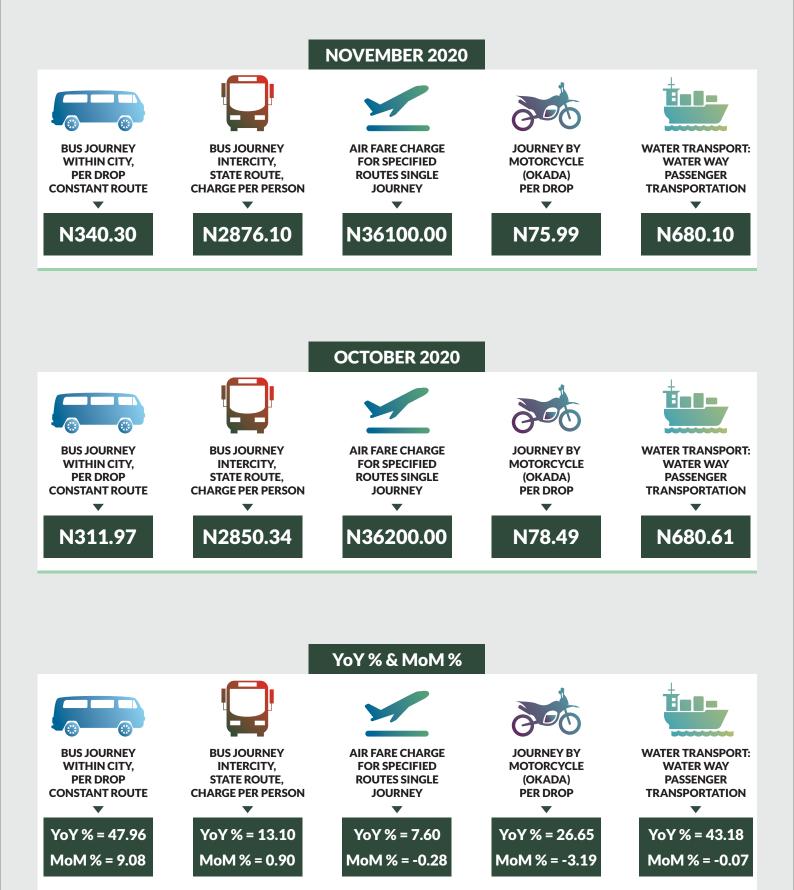
Average Transport Fare by Categories -FCT Abuja





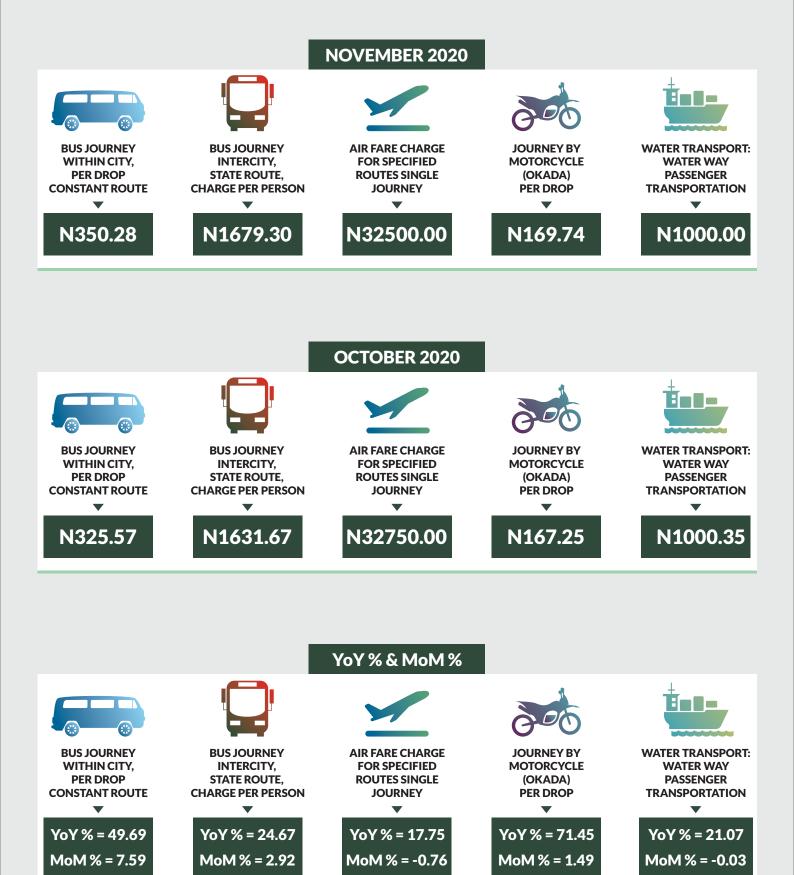
Average Transport Fare by Categories -Adamawa State





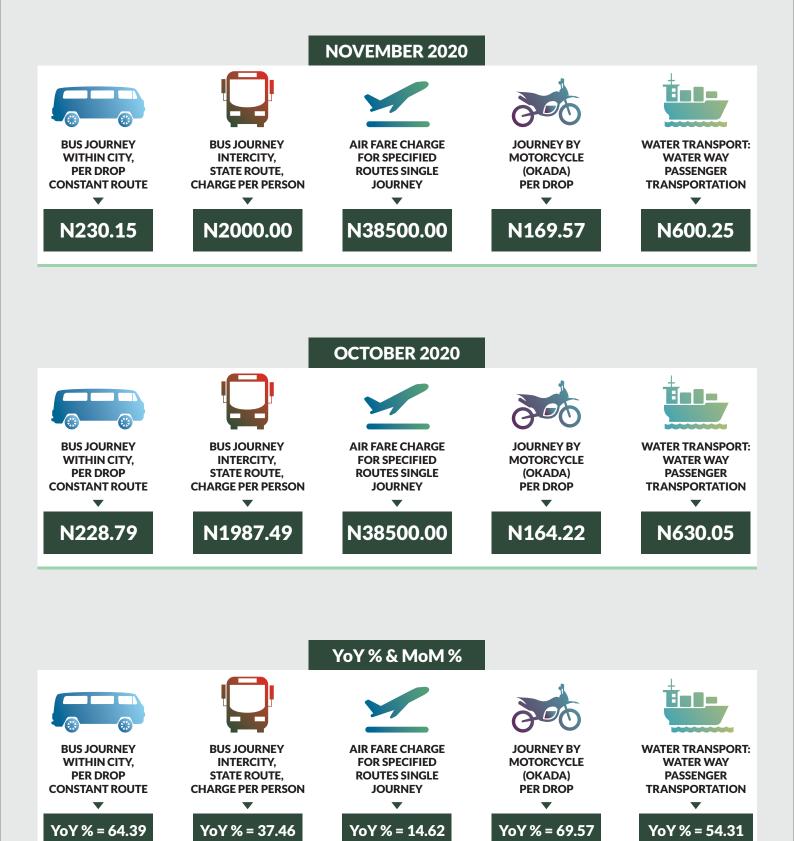
Average Transport Fare by Categories -Akwa Ibom State





Average Transport Fare by Categories -Anambra State





MoM % = 0.00

MoM % = 3.26

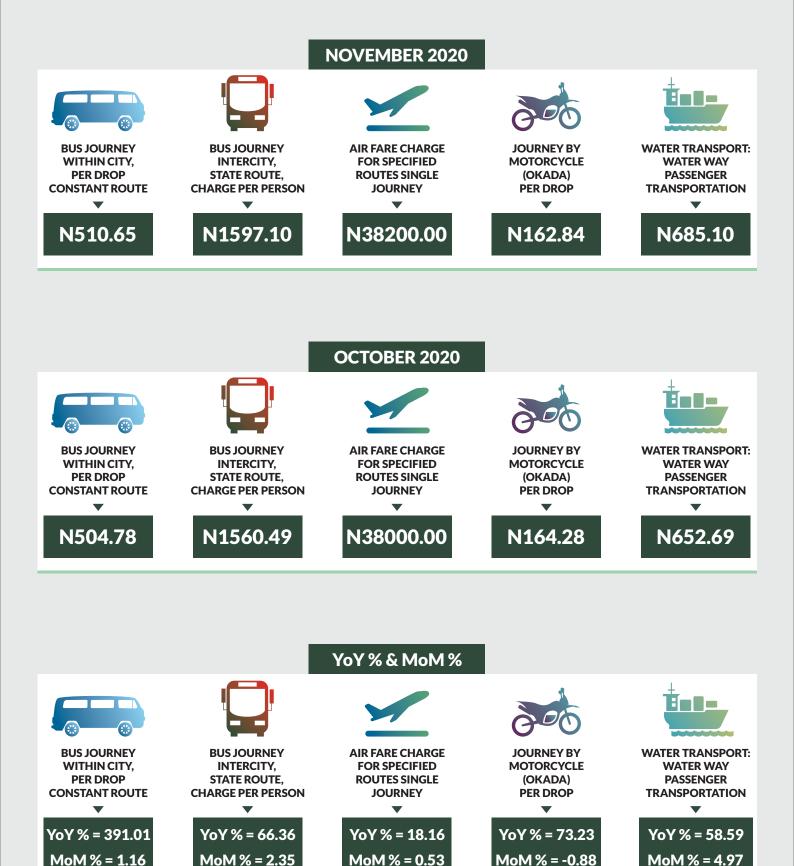
MoM % = 0.63

MoM % = 0.59

MoM % = -4.73

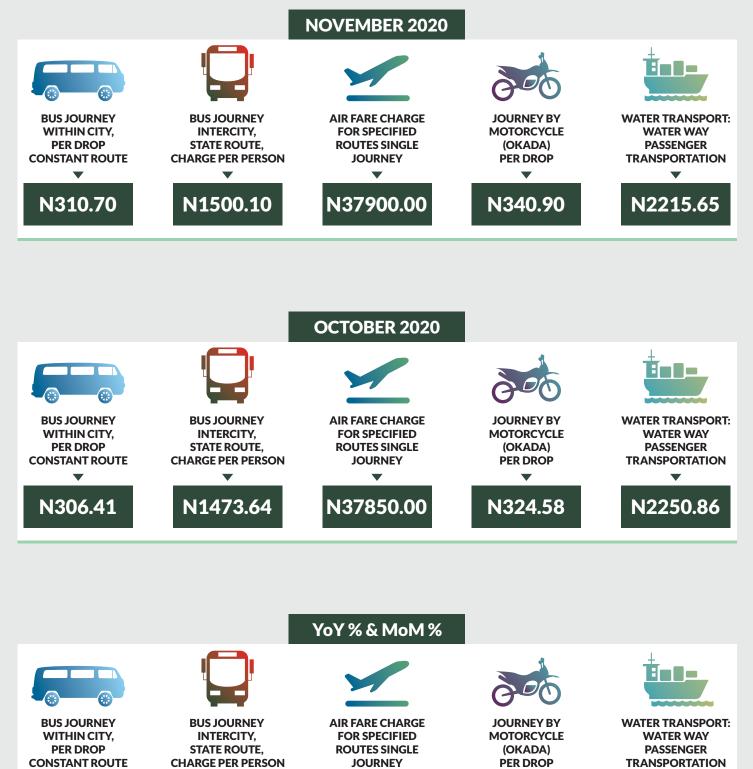
Average Transport Fare by Categories -Bauchi State





Average Transport Fare by Categories -Bayelsa State





YoY % = 17.70

MoM % = 0.13

YoY % = 89.39

MoM % = 5.03



 $\mathbf{\nabla}$

YoY % = 50.31

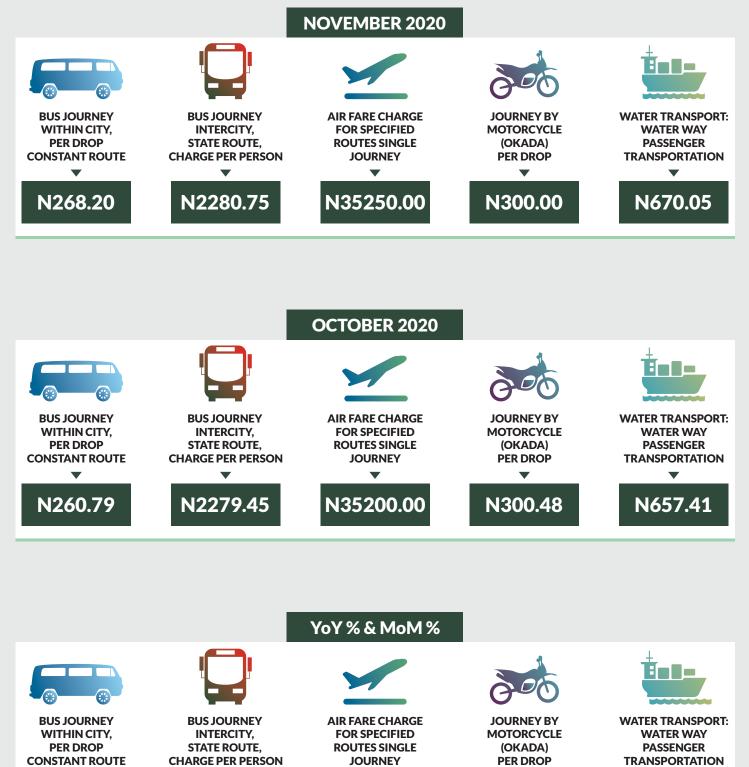
MoM % = 1.80

YoY % = 20.42

MoM % = -1.56

Average Transport Fare by Categories -Benue State





YoY % = 9.27

MoM % = 0.14

YoY % = 200.00

MoM % = -0.16



 $\mathbf{\nabla}$

YoY % = 10.72

MoM % = 0.06

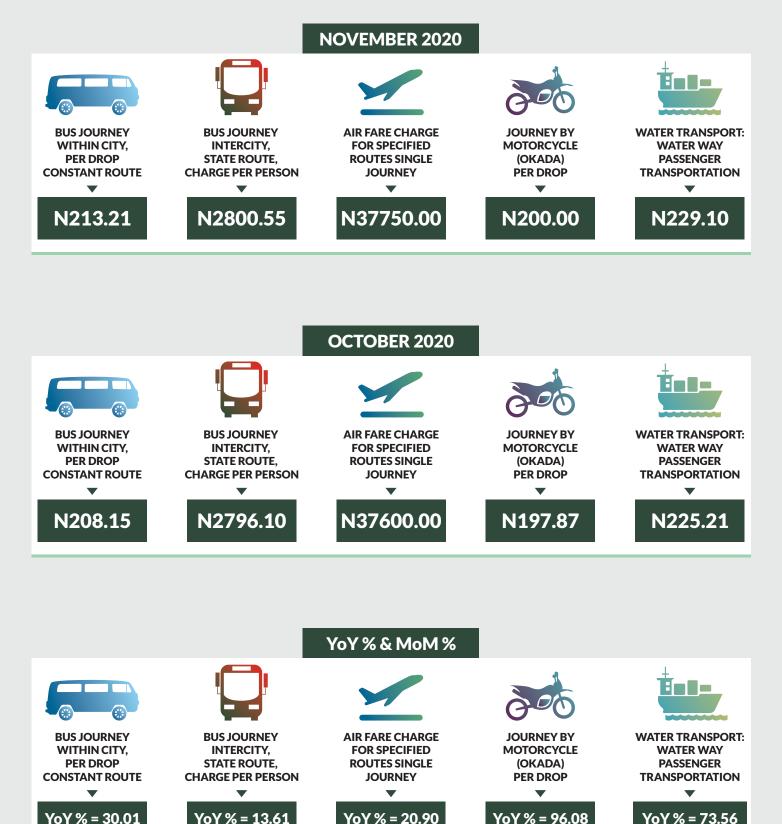
14

YoY % = 40.47

MoM % = 1.92

Average Transport Fare by Categories -Borno State





MoM % = 0.40

MoM % = 1.08

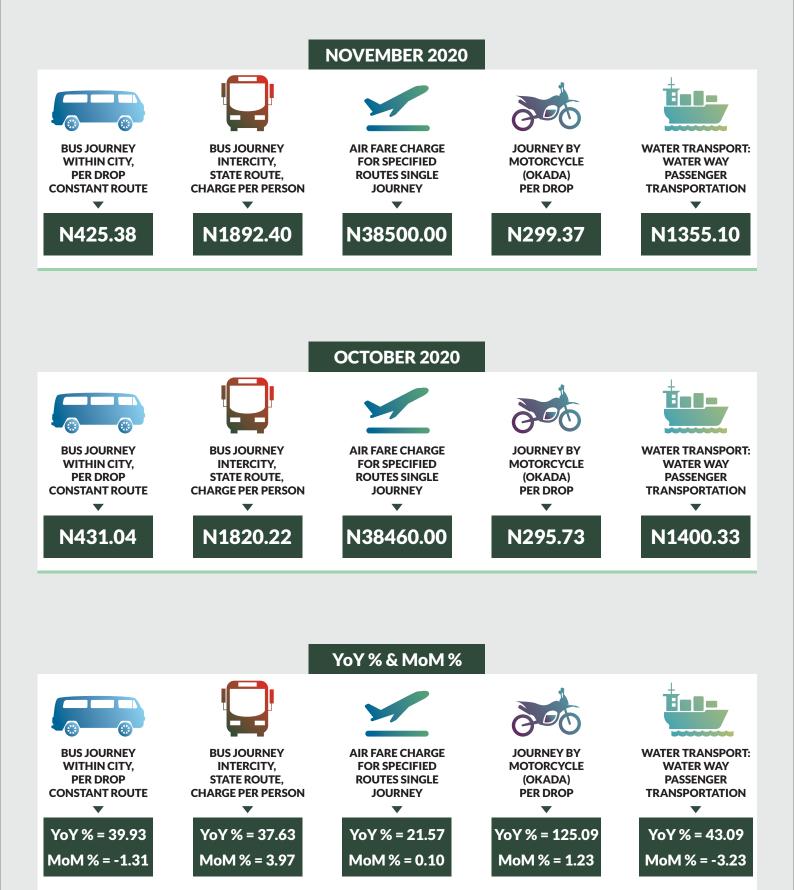
YoY % = 30.01 MoM % = 2.43

MoM % = 0.16

MoM % = 1.73

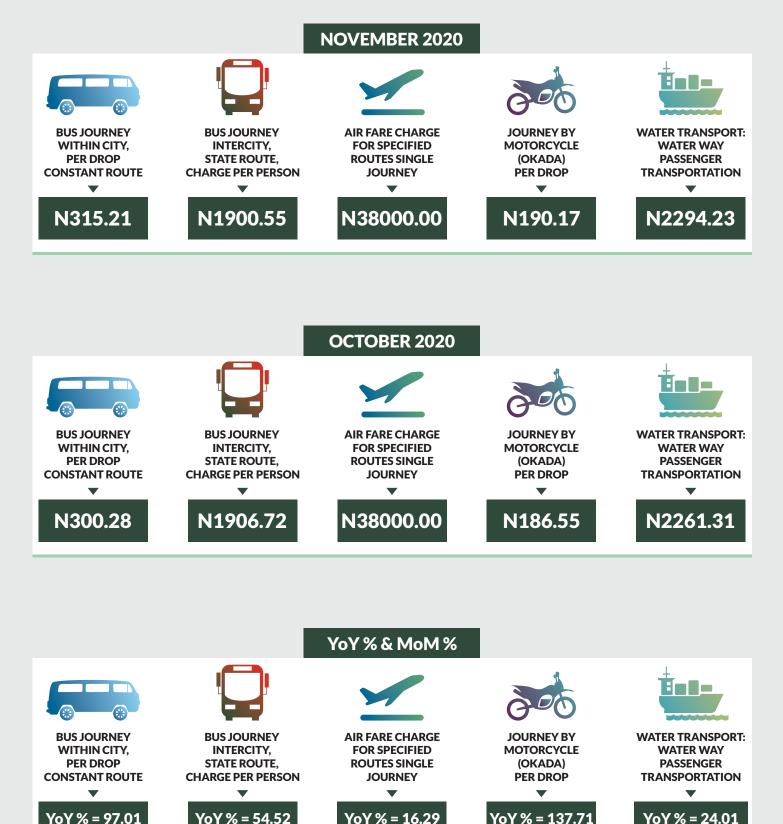
Average Transport Fare by Categories -Cross river State





Average Transport Fare by Categories -Delta State





MoM % = 0.00

MoM % = 1.94

YoY % = 97.01 MoM % = 4.97

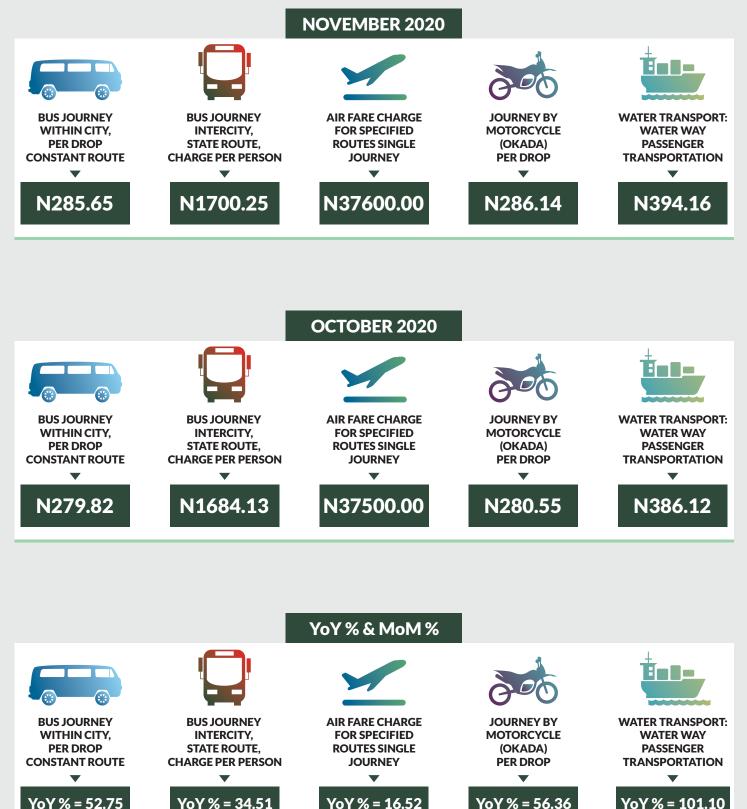
MoM % = -0.32

17

MoM % = 1.46

Average Transport Fare by Categories -Ebonyi State





MoM % = 0.27

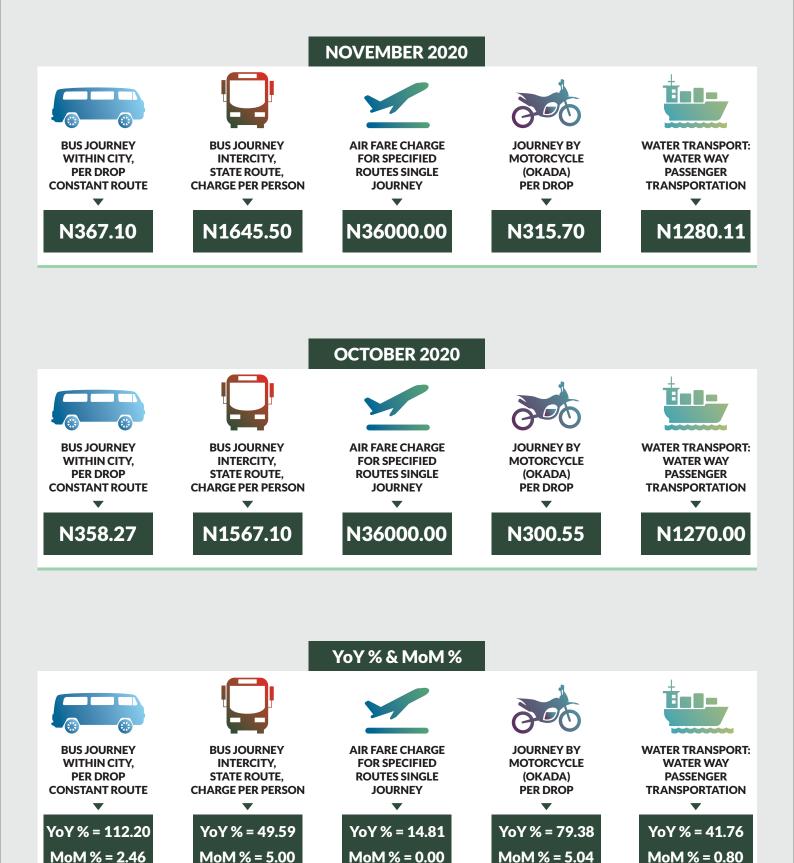
MoM % = 1.99

MoM % = 2.08

MoM % = 2.08

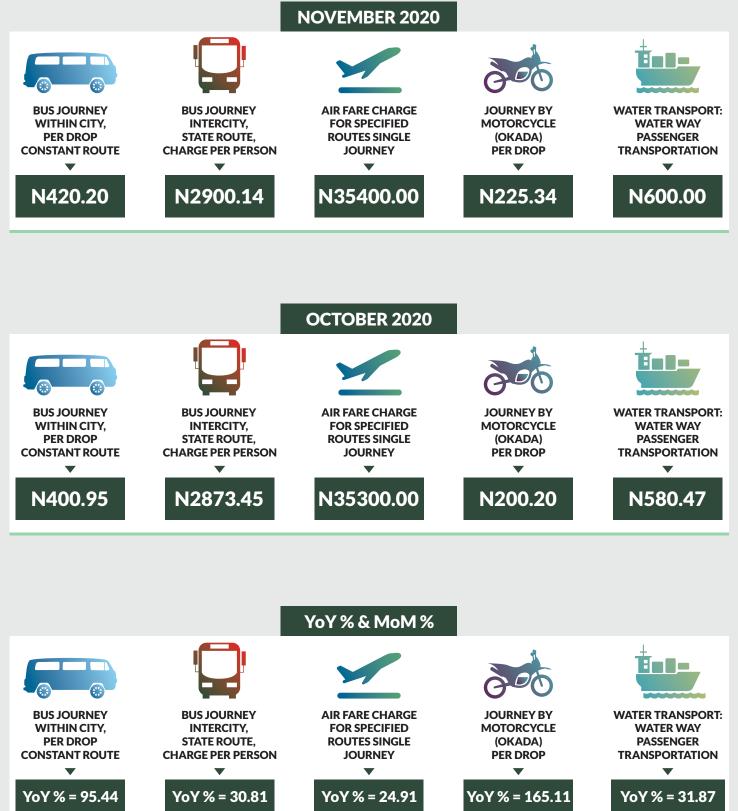
Average Transport Fare by Categories -Edo State





Average Transport Fare by Categories -Ekiti State





MoM % = 0.28

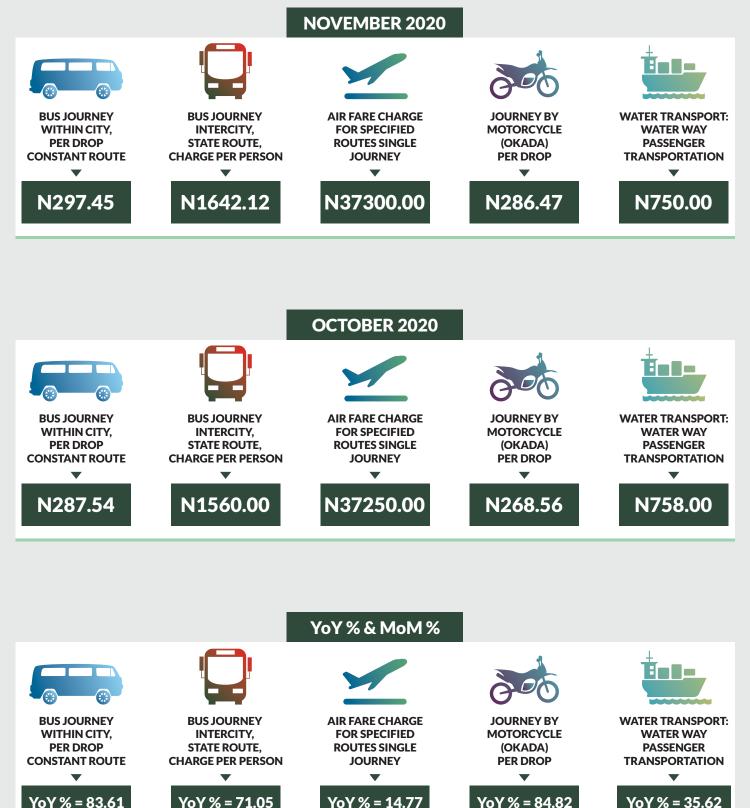
MoM % = 12.56

MoM % = 0.93

MoM % = 4.80

Average Transport Fare by Categories -Enugu State





MoM % = 0.13

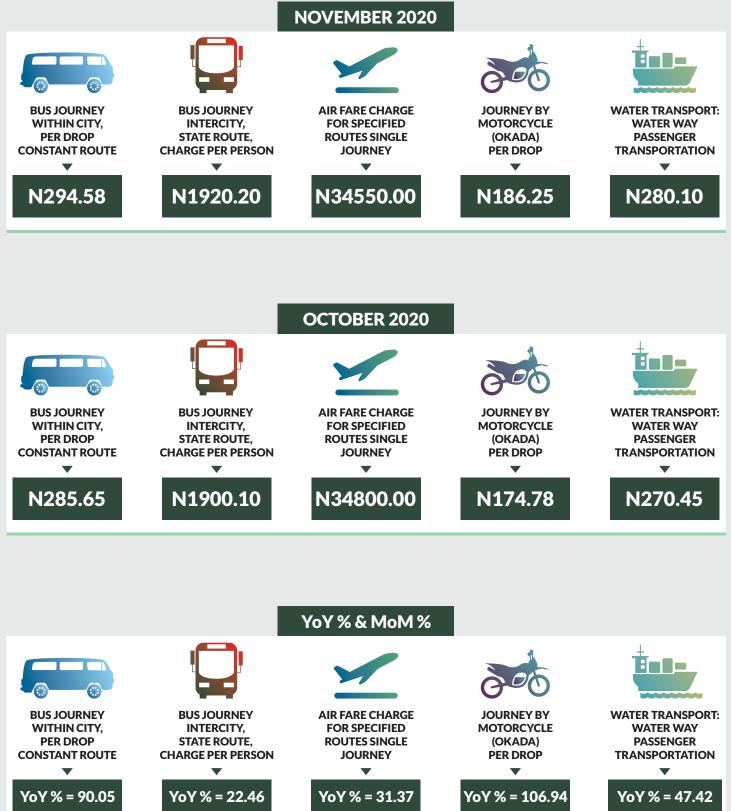
MoM % = 6.67

MoM % = 5.26

MoM % = -1.06

Average Transport Fare by Categories -Gombe State





MoM % = -0.72

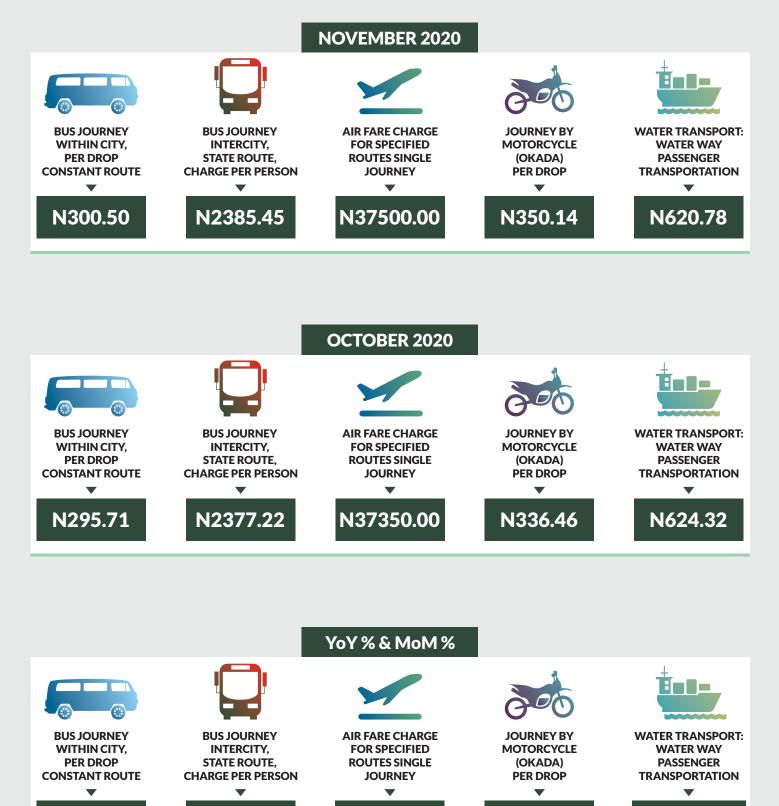
MoM % = 6.56

MoM % = 1.06

MoM % = 3.13

Average Transport Fare by Categories -Imo State





YoY % = 15.53

MoM % = 0.40

YoY % = 105.96

MoM % = 4.07

YoY % = 93.87 MoM % = 1.62

Transport Fare Watch - November 2020

YoY % = 51.94

MoM % = 0.35

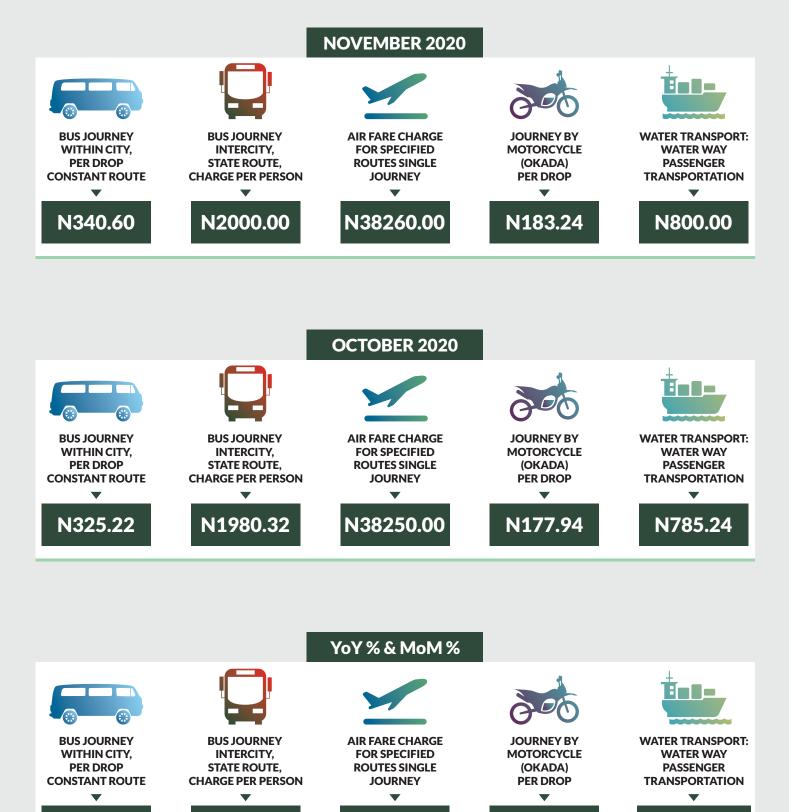
23

YoY % = 37.34

MoM % = -0.57

Average Transport Fare by Categories -Jigawa State





YoY % = 8.55

MoM % = 0.03

YoY % = 186.31

MoM % = 2.98

YoY % = 116.94 MoM % = 4.73

Transport Fare Watch - November 2020

YoY % = 43.68

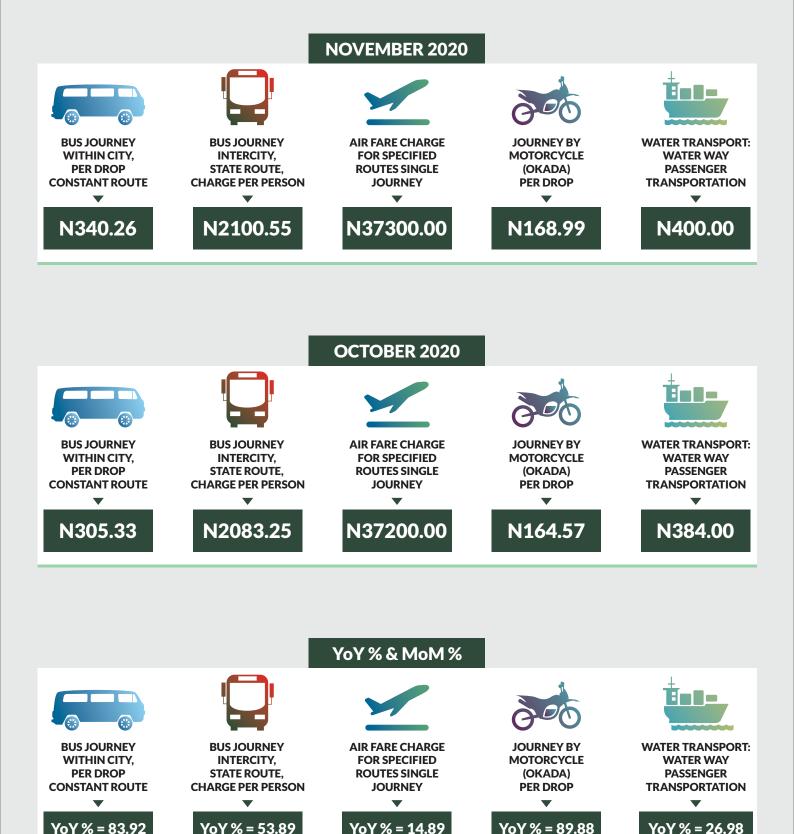
MoM % = 0.99

YoY % = 55.64

MoM % = 1.88

Average Transport Fare by Categories -Kaduna State





MoM % = 0.27

MoM % = 2.69

YoY % = 83.92 MoM <u>% = 11.44</u>

Transport Fare Watch - November 2020

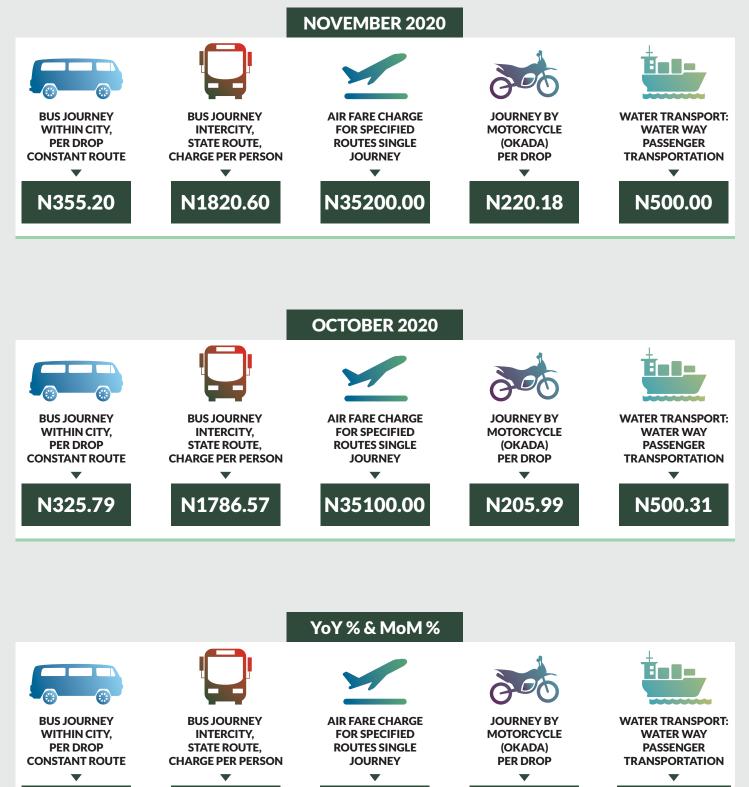
MoM % = 0.83

25

MoM % = 4.17

Average Transport Fare by Categories -Kano State



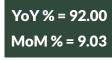


YoY % = 38.75

MoM % = 0.28

YoY % = 159.04

MoM % = 6.89



YoY % = 75.39

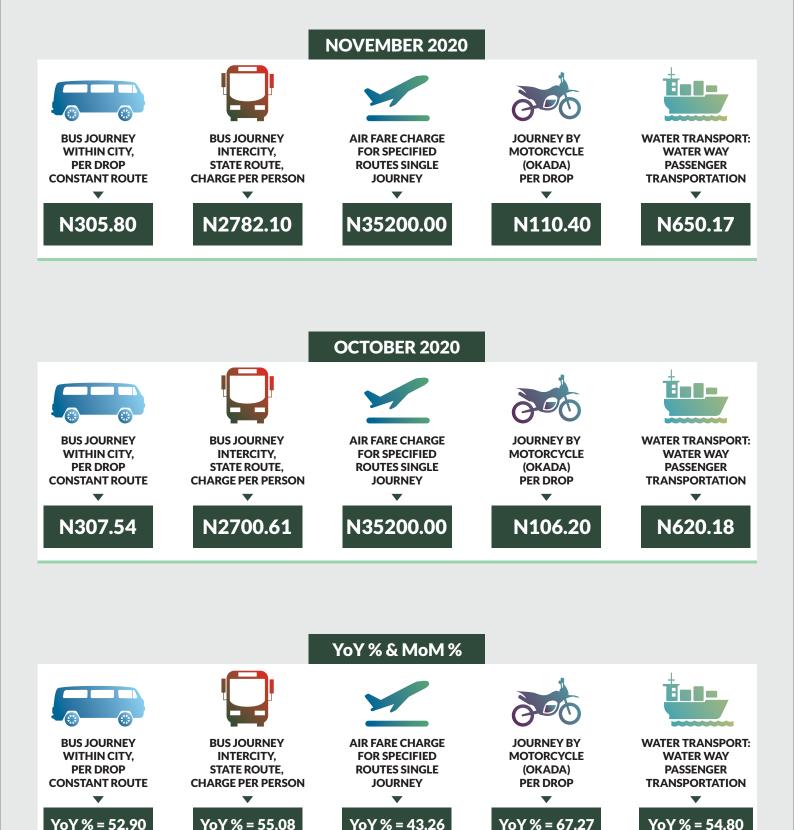
MoM % = 1.90

YoY % = 42.86

MoM % = -0.06

Average Transport Fare by Categories -Katsina State





MoM % = 0.00

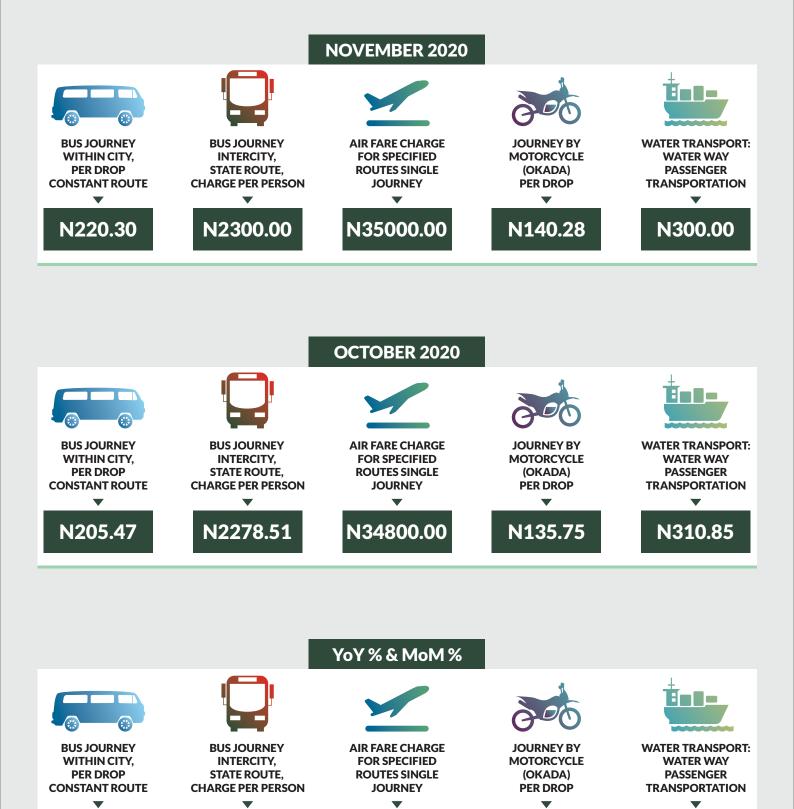
MoM % = 3.95

MoM % = 3.02

MoM% = 4.84

Average Transport Fare by Categories -Kebbi State





YoY % = 8.19

MoM % = 0.57

YoY % = 106.29

MoM % = 3.34

YoY % = 30.68

MoM % = 0.94

YoY % = -14.94

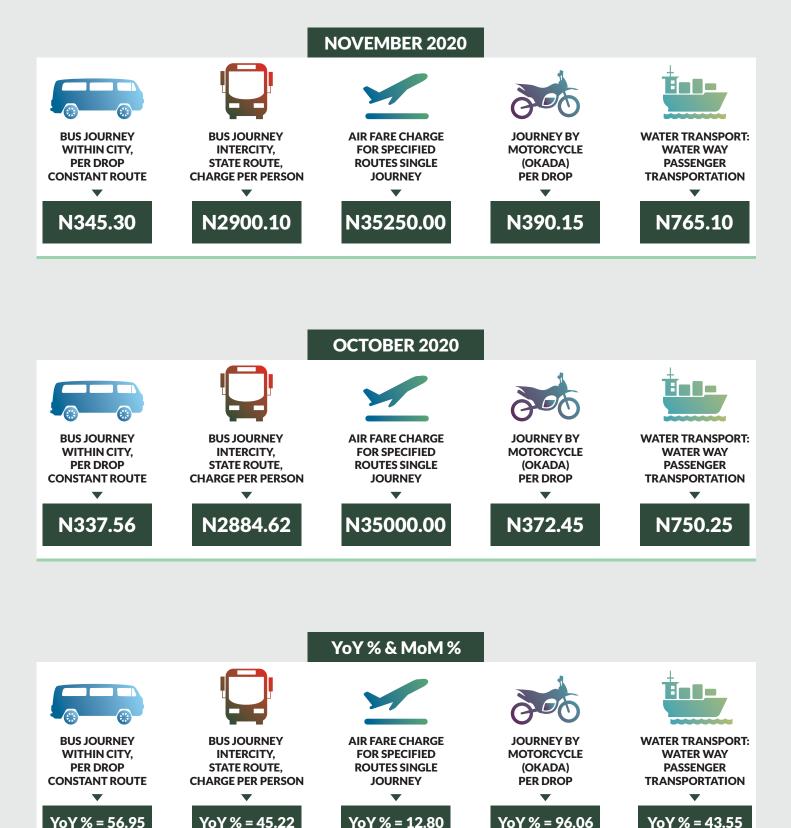
MoM % = 7.22

YoY % = 32.16

MoM % = -3.49

Average Transport Fare by Categories -Kogi State





MoM % = 0.71

YoY % = 45.22

MoM % = 0.54

YoY % = 43.55

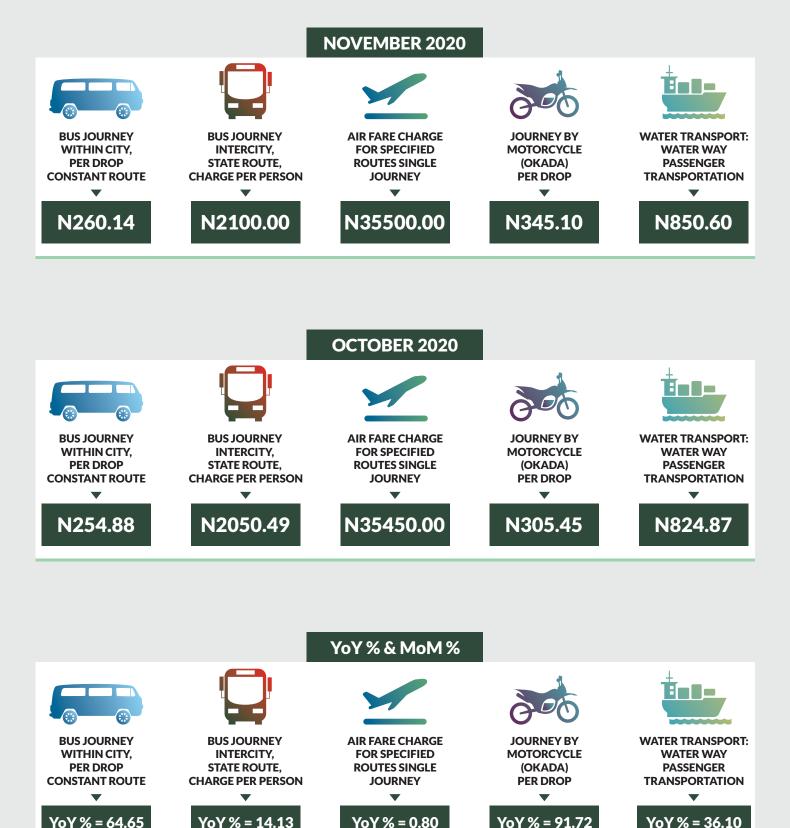
MoM % = 1.98

YoY % = 96.06

MoM % = 4.75

Average Transport Fare by Categories -Kwara State





MoM % = 0.14

MoM % = 12.98

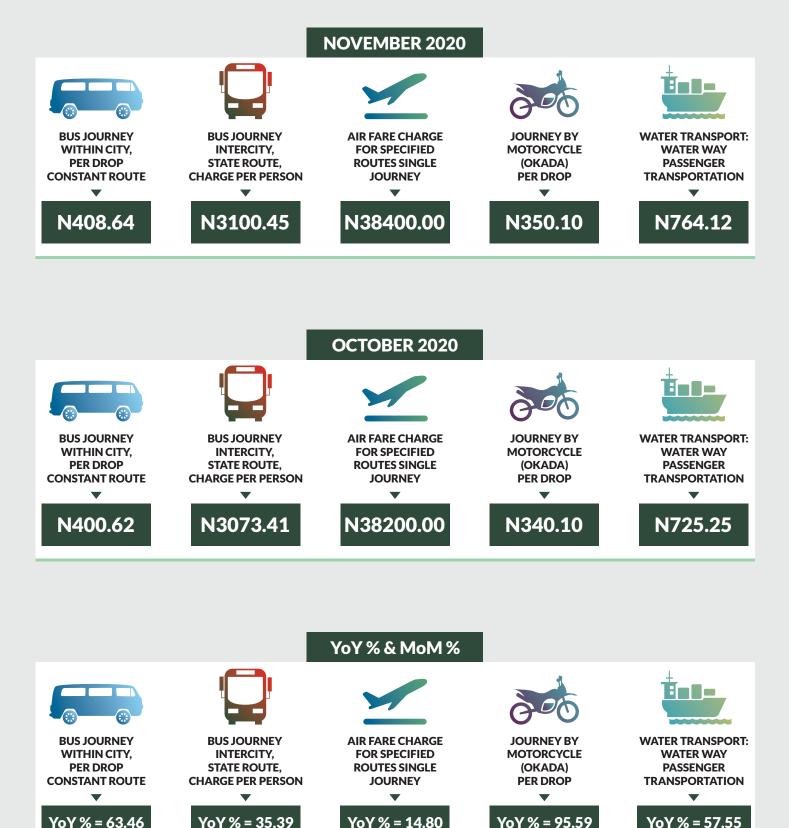
YoY % = 64.65 MoM <u>% = 2.06</u>

MoM % = 2.41

MoM % = 3.12

Average Transport Fare by Categories -Lagos State





MoM % = 0.52

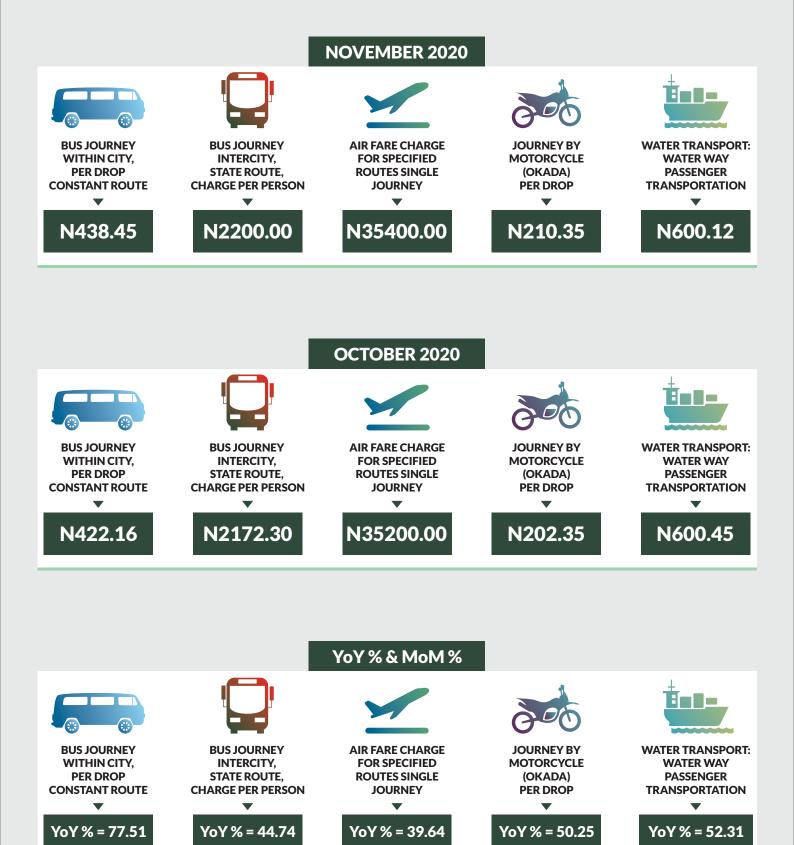
MoM % = 2.94

MoM % = 0.88

MoM % = 5.36

Average Transport Fare by Categories -Nasarawa State





MoM % = 0.57

MoM % = 3.95

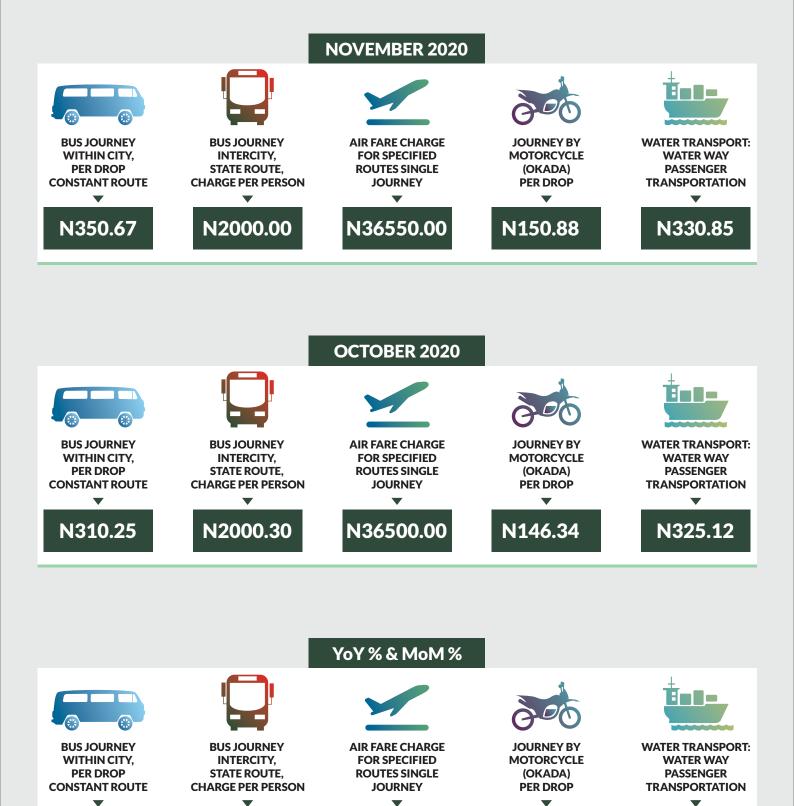
MoM % = 1.28

MoM % = 3.86

MoM % = -0.05

Average Transport Fare by Categories -Niger State





YoY % = 19.84

MoM % = 0.14

YoY % = 77.51

MoM % = 3.10

YoY % = 29.62

MoM % = -0.01

YoY % = 119.17

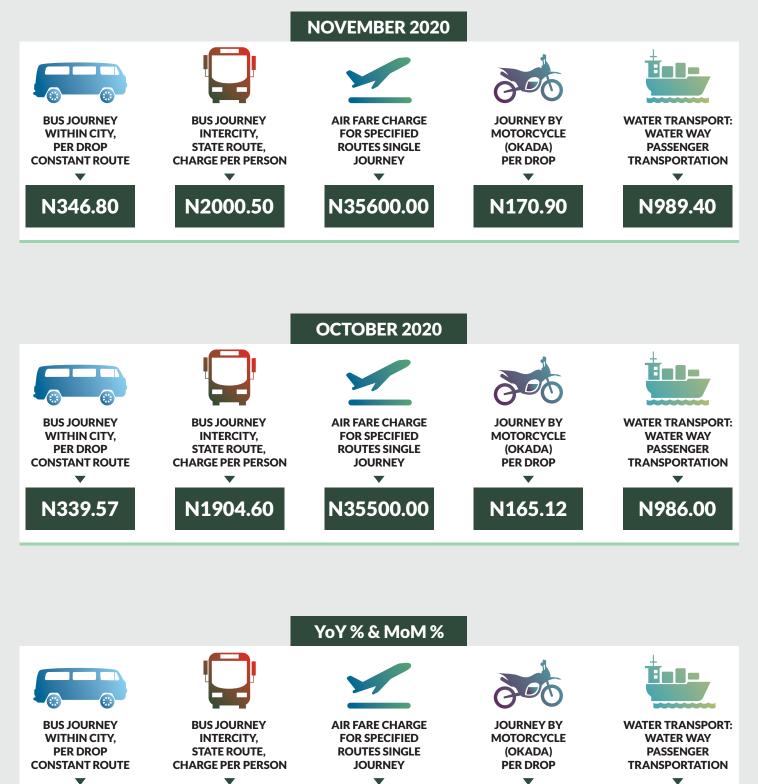
MoM % = 13.03

YoY % = 59.06

MoM % = 1.76

Average Transport Fare by Categories -Ogun State



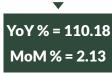


YoY % = 16.15

MoM % = 0.28

YoY % = -12.81

MoM % = 3.50



YoY % = 72.75

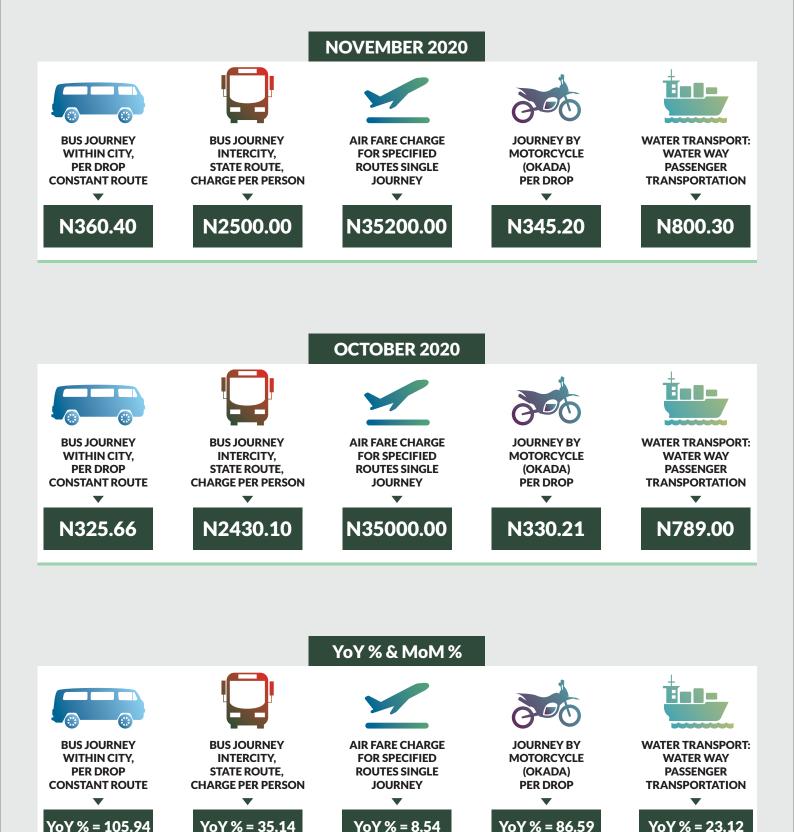
MoM % = 5.04

YoY % = 20.66

MoM % = 0.34

Average Transport Fare by Categories -Ondo State





MoM % = 0.57

MoM % = 4.54

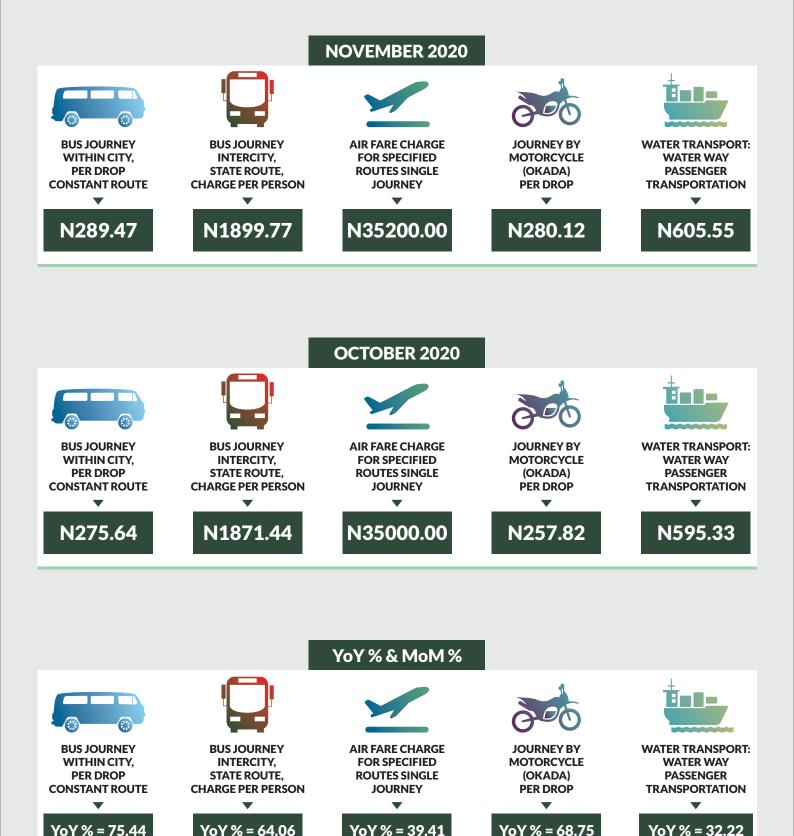
MoM<u>% = 10.67</u>

MoM % = 2.88

MoM % = 1.43

Average Transport Fare by Categories -Osun State





MoM % = 0.57

MoM % = 8.65

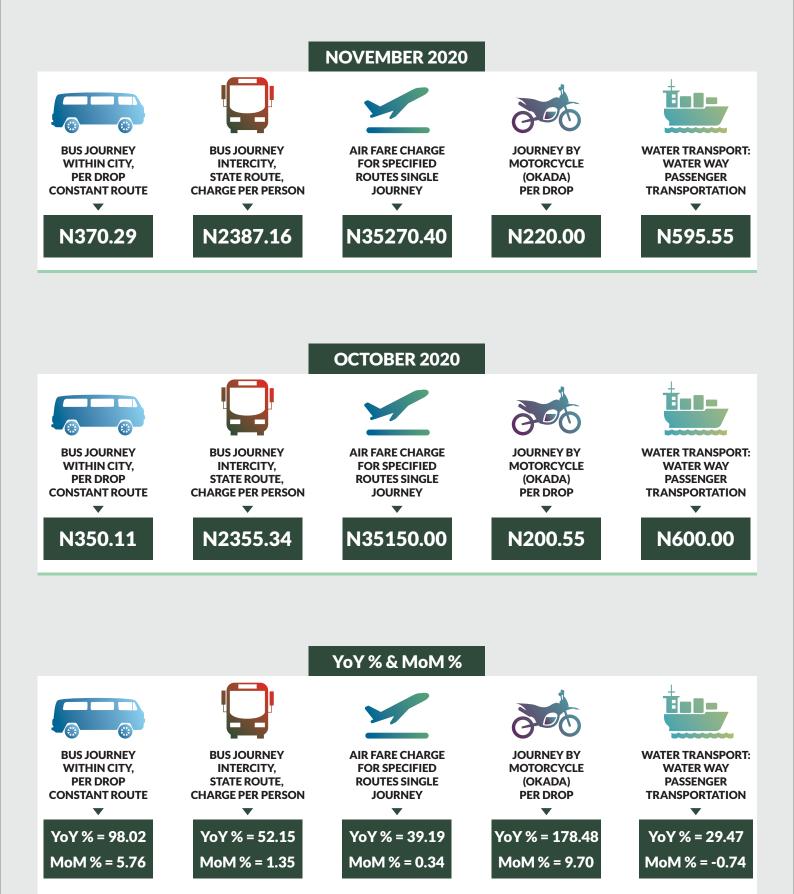
MoM % = 1.51

MoM % = 5.02

MoM % = 1.72

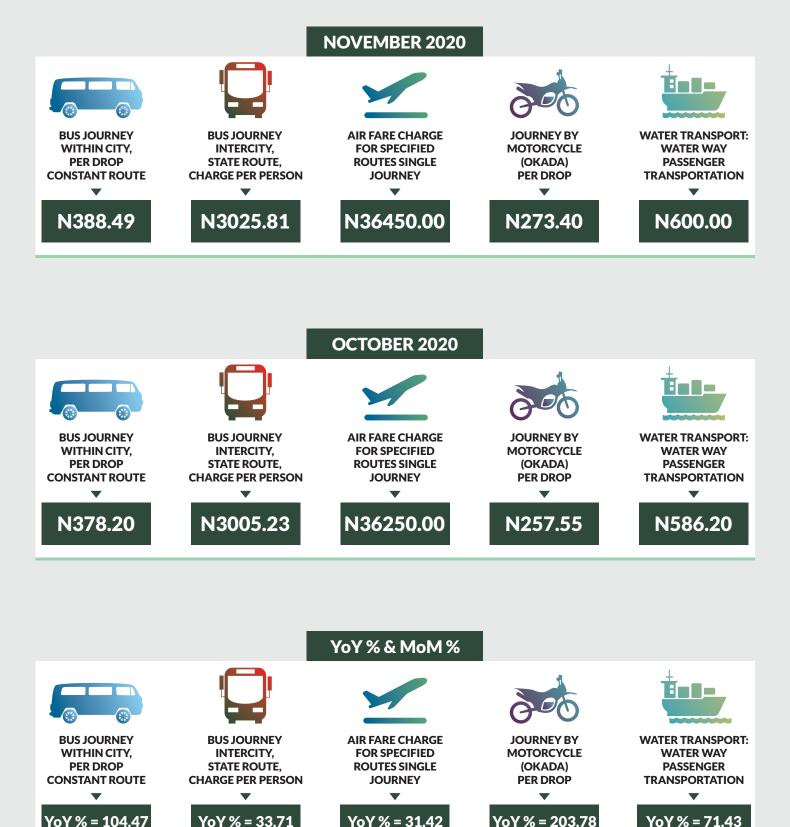
Average Transport Fare by Categories -Oyo State





Average Transport Fare by Categories -Plateau State





MoM % = 0.55

MoM % = 6.15

YoY % = 104.47 MoM % = 2.72

Transport Fare Watch - November 2020

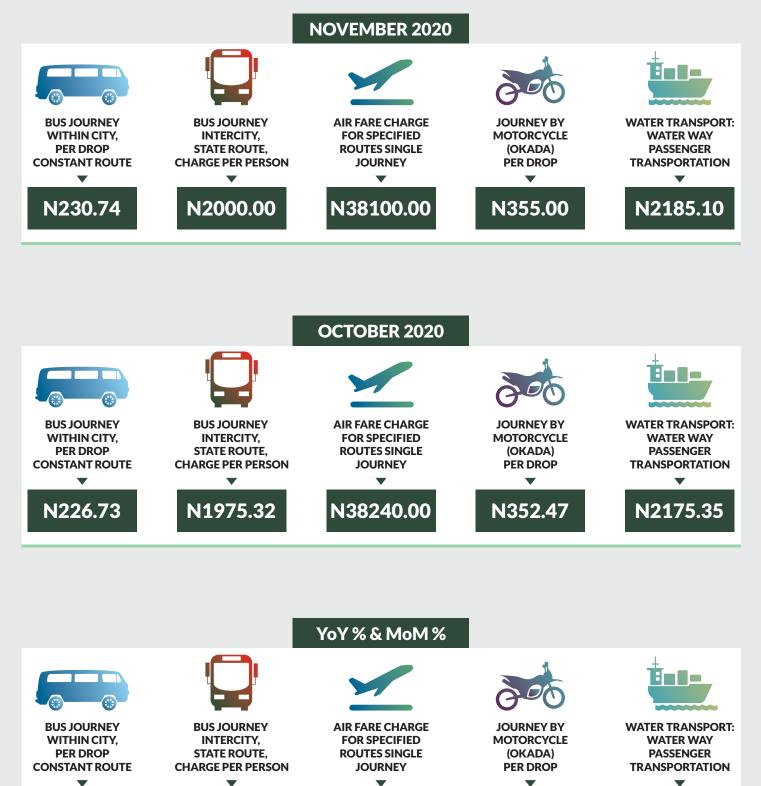
MoM % = 0.68

38

MoM % = 2.35

Average Transport Fare by Categories -Rivers State





YoY % = 8.09

MoM % = -0.37

YoY % = 61.36

MoM % = 0.72



YoY % = 30.38

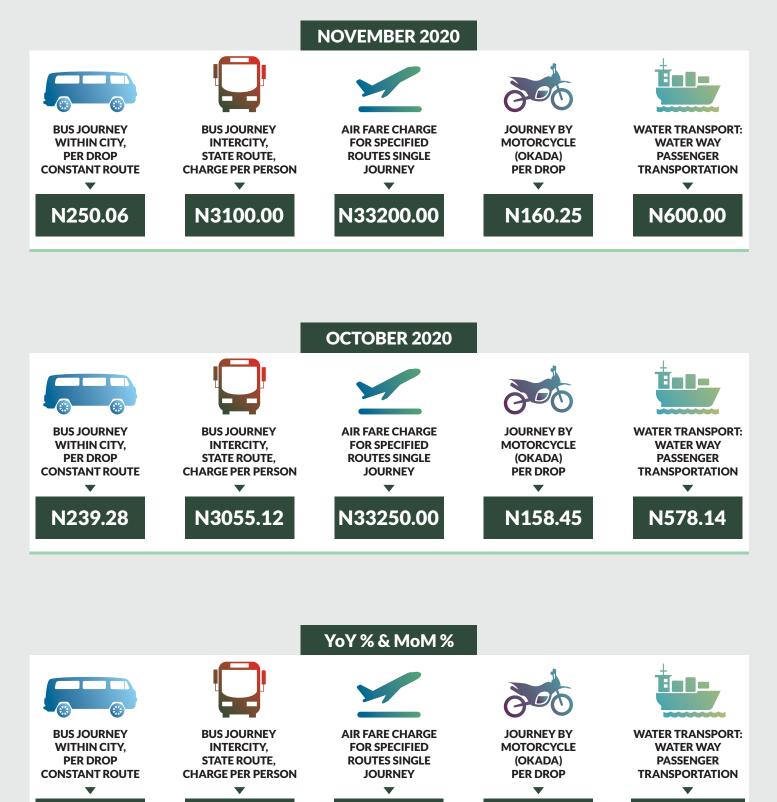
MoM % = 1.25

YoY % = 21.66

MoM % = 0.45

Average Transport Fare by Categories -Sokoto State





YoY % = 31.38

MoM % = -0.15

YoY % = 78.06

MoM % = 1.14

YoY % = 79.90 MoM % = 4.51

Transport Fare Watch - November 2020

YoY % = 63.67

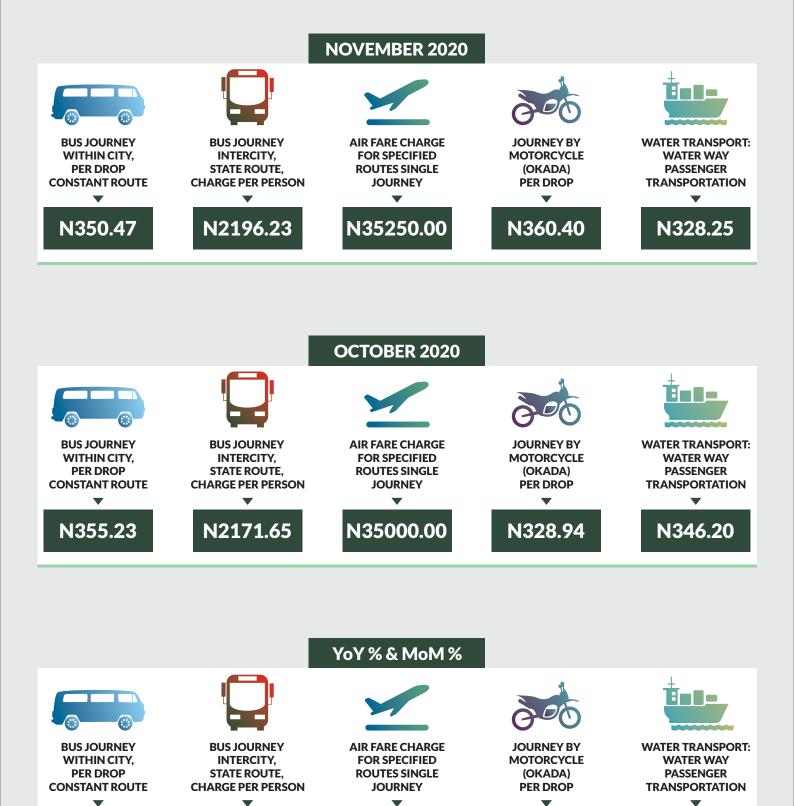
MoM % = 1.47

YoY % = 39.53

MoM % = 3.78

Average Transport Fare by Categories -Taraba State





YoY % = 34.29

MoM % = 0.71

YoY % = 96.94

MoM % = 9.56

YoY % = 25.14

MoM % = 1.13

YoY % = 52.38

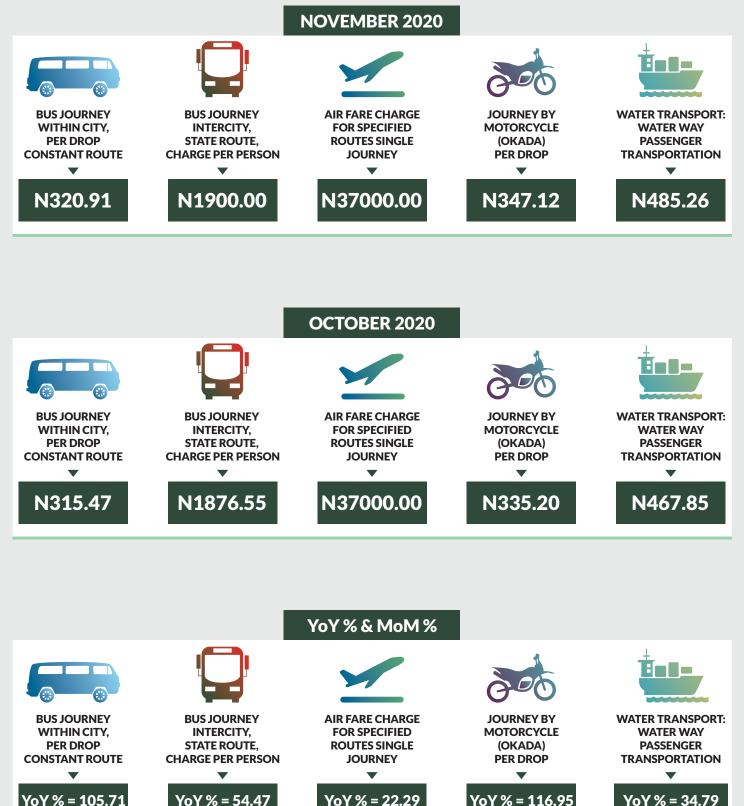
MoM % = -1.34

YoY % = -4.30

MoM % = -5.18

Average Transport Fare by Categories -Yobe State





MoM % = 0.00

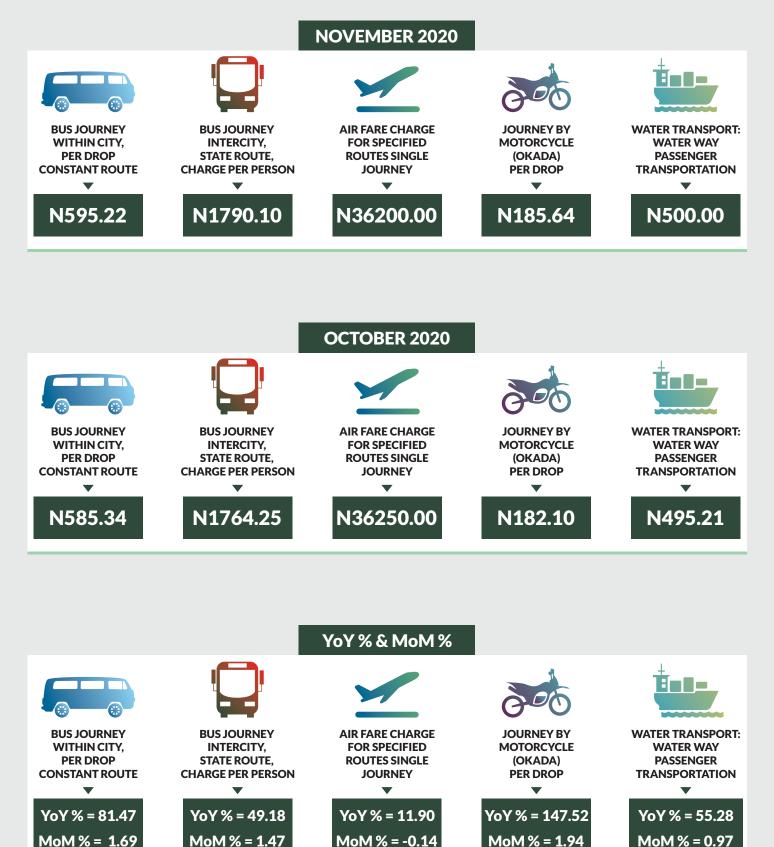
MoM % = 3.56

MoM % = 1.25

MoM % = 3.72

Average Transport Fare by Categories -Zamfara State





METHODOLOGY

Field work is done solely by over 700 NBS Staff in all States of the federation supported by supervisors who are monitored by internal and external observers.

Prices are collected across all the 774 local governments across all States and the FCT from over 10,000 respondents and locations and reflect actual prices households state they actually bought those fuels together with the prices reportedly sold by the fuel suppliers.

The average of all these prices is then reported for each state and the average for the country is the average for the state.

NBS audit team subsequently conducts randomly selected verification of prices recorded.

ACKNOWLEDGEMENTS/CONTACTS

Acknowledgements

We acknowledge our technical partners, Proshare in the design, concept and production of this publication.

proshare

